

# **BNP** Paribas Arbitrage Issuance B.V.

(incorporated in The Netherlands)
(as Issuer)

# **BNP Paribas**

(incorporated in France)
(as Guarantor)

# Warrant and Certificate Programme

WARRANT AND CERTIFICATE PROGRAMME DATED 5 JULY 2016	p.2
FIRST SUPPLEMENT DATED 18 AUGUST 2016	p.424
SECOND SUPPLEMENT DATED 7 OCTOBER 2016	p.439
THIRD SUPPLEMENT DATED 18 NOVEMBER 2016	p.452
FOURTH SUPPLEMENT DATED 14 MARCH 2017	p.466



# **BNP Paribas Arbitrage Issuance B.V.**

(incorporated in The Netherlands)
(as Issuer)

### **BNP Paribas**

(incorporated in France)
(as Issuer and Guarantor)

#### **Warrant and Certificate Programme**

This document (the "Base Prospectus") constitutes a base prospectus in respect of the Programme (as defined below). Any Securities (as defined below) issued on or after the date of this Base Prospectus are issued subject to the provisions herein. This does not affect any Securities issued before the date of this Base Prospectus. This Base Prospectus constitutes a base prospectus for the purposes of Article 5.4 of Directive 2003/71/EC (the "Prospectus Directive") (as amended and includes any relevant implementing measure in a relevant Member State of the European Economic Area).

This Base Prospectus supersedes and replaces the Base Prospectus dated 24 August 2015 and any supplement thereto.

Application has been made to the Authority for the Financial Markets ("AFM") in the Netherlands for approval of this Base Prospectus in its capacity as competent authority. Upon such approval, application may be made for securities issued under the Programme during a period of 12 months from the date of this Base Prospectus to be listed and/or admitted to trading on Euronext Paris and/or a Regulated Market (as defined below) in another Member State of the European Economic Area. Euronext Paris is a regulated market for the purposes of the Markets in Financial Instruments Directive 2004/39/EC (each such regulated market being a "Regulated Market"). Reference in this Base Prospectus to Securities being "listed" (and all related references) shall mean that such Securities have been admitted to trading on Euronext Paris or, as the case may be, a Regulated Market or on such other or further stock exchange(s) as the relevant Issuer may decide. Each Issuer may also issue unlisted Securities. The applicable Final Terms (as defined below) will specify whether or not Securities are to be listed and admitted to trading and, if so, the relevant Regulated Market.

The requirement to publish a prospectus under the Prospectus Directive only applies to Securities which are to be admitted to trading on a regulated market in the European Economic Area and/or offered to the public in the European Economic Area other than in circumstances where an exemption is available under Article 3.2 of the Prospectus Directive (as implemented in the relevant Member State(s)).

Each Issuer may issue Securities for which no prospectus is required to be published under the Prospectus Directive ("Exempt Securities") under this Base Prospectus. See "Exempt Securities" in the "General Description of the Programme and Payout Methodology" section below. The AFM has neither approved nor reviewed information contained in this Base Prospectus in connection with Exempt Securities.

Under the terms of the Warrant and Certificate Programme (the "Programme"), each of BNP Paribas Arbitrage Issuance B.V. ("BNPP B.V.") and BNP Paribas ("BNPP") (the "Issuers" and each an "Issuer") may from time to time issue warrants ("Warrants") and certificates ("Certificates" and, together with the Warrants, the "Securities") of any kind including, but not limited to, Securities relating to a specified index or a basket of indices, a specified share, global depositary receipt ("GDR") or American depositary receipt ("ADR") or a basket of shares, ADRs and/or GDRs, a specified debt instrument or basket of debt instruments, a specified commodity or commodity index, a basket of commodities and/or commodity indices, a specified currency or a basket of currencies, a specified futures contract or basket of futures contracts, open end Certificates ("Open End Certificates") and open end turbo Certificates ("OET Certificates") and any other types of Securities including hybrid Securities whereby the underlying asset(s) may be any combination of such indices, shares, commodities, currencies or future contracts. Each issue of Securities will be issued on the terms set out herein which are relevant to such Securities under "Terms and Conditions of the Securities" in respect of the Securities (the "Conditions" or the "Conditions"). Notice of, inter alia, the specific designation of the Securities, the aggregate nominal amount or number and type of the Securities, the date of issue of the Securities, the issue price, the underlying asset, index, fund, reference entity or other item(s) to which the Securities relate, the exercise period or date (in the case of Warrants), the redemption date (in the case of Certificates), whether they are redeemable in instalments (in the case of Certificates), exercisable (on one or more exercise dates) (in the case of Certificates) and certain other terms relating to the offering and sale of the Securities will be set out in a final terms document (the "Final Terms") which may be issued for more than one series of Securities and will be filed with the AFM. It is specified that interest bearing Securities may only be issued as Exempt Securities.

Securities are governed by French law. Securities issued by BNPP B.V. are unsecured and will be guaranteed by BNP Paribas (in such capacity, the "Guarantor") pursuant to a *garantie*, (the "Guarantee"), the form of which is set out herein. Each of BNPP B.V. and BNPP has a right of substitution as set out herein.

Each issue of Securities will entitle the holder thereof on due exercise (in the case of Warrants) or on the Instalment Date(s) and/or the Redemption Date (in the case of Certificates) (or, in the case of Multiple Exercise Certificates, each Exercise Settlement Date) either to receive a cash amount (if any) calculated in accordance with the relevant terms or to receive physical delivery of the underlying assets (against payment of a specified sum in the case of Warrants), all as set forth herein and in the applicable Final Terms.

Capitalised terms used in this Base Prospectus shall, unless otherwise defined, have the meanings set forth in the Conditions.

Prospective purchasers of Securities should ensure that they understand the nature of the relevant Securities and the extent of their exposure to risks and that they consider the suitability of the relevant Securities as an investment in the light of their own circumstances and financial condition. Securities involve a high degree of risk and potential investors should be prepared to sustain a total loss of the purchase price of their Securities. See "Risk Factors" on pages 53 to 77.

In particular, the Securities and the Guarantee have not been or will not be registered under the U.S. Securities Act of 1933, as amended (the "Securities Act"), and trading in the Securities has not been authorised by the United States Commodity Futures Trading Commission (the "CFTC") under the U.S. Commodity Exchange Act (the "CEA"). Under U.S. law, neither the Securities, nor any rights over them, may at any time be offered, sold, resold, traded or delivered directly or indirectly in the United States or to, or on behalf of or for the benefit of, U.S. Persons (as defined herein) and any offer, sale, resale, trading or delivery carried out directly or indirectly in the United States, or to, or on behalf of or for the benefit of, U.S. Persons, will be null and void. For a description of certain further restrictions on the offering and sale of the Securities and on the distribution of the Base Prospectus, see the section below entitled "Offering and Sale".

The Issuers have requested the AFM to provide the competent authorities in Belgium, France and Luxembourg with a certificate of approval attesting that the Base Prospectus has been drawn up in accordance with the Financial Supervision Act (*Wet op het financiael toezicht*) which implements the Prospectus Directive.

Securities may be issued in dematerialised bearer form (*au porteur*), recorded in the books of Euroclear France, a subsidiary of Euroclear Bank S.A./N.V. ("Euroclear France") (acting as central depositary) which will credit the accounts of the Account Holders (as defined in the Terms and Conditions below including Euroclear Bank S.A./N.V. and the depositary bank for Clearstream Banking, société anonyme). Securities mays also be issued in bearer form (*au porteur*) recorded in the books of Euroclear Netherlands, a subsidiary of Euroclear Bank S.A./N.V. ("Euroclear Netherlands").

BNPP's long-term credit ratings are A with a stable outlook (Standard & Poor's Credit Market Services France SAS ("Standard & Poor's")), A1 with a stable outlook (Moody's Investors Service Ltd. ("Moody's")), A+ with a stable outlook (Fitch France S.A.S. ("Fitch France")) and AA (low) with a stable outlook (DBRS Limited ("DBRS")) and BNPP's short-term credit ratings are A-1 (Standard & Poor's Credit Market Services France SAS), P-1 (Moody's Investors Service Ltd.), F1 (Fitch France S.A.S.) and R-1 (middle) (DBRS). BNPP B.V.'s long-term credit ratings are A with a stable outlook (Standard & Poor's) and BNPP B.V.'s short term credit ratings are A-1 (Standard & Poor's). Each of Standard & Poor's, Moody's, Fitch France and DBRS is established in the European Union and is registered under the Regulation (EC) No. 1060/2009 (as amended) (the "CRA Regulation"). As such each of Standard & Poor's, Moody's, Fitch France and DBRS is included in the list of credit rating agencies published by the European Securities and Markets Authority on its website (at <a href="https://www.esma.europa.eu/supervision/credit-rating-agencies/risk">https://www.esma.europa.eu/supervision/credit-rating-agencies/risk</a>) in accordance with the CRA Regulation. Securities issued under the Programme may be rated or unrated. A security rating is not a recommendation to buy, sell or hold securities and may be subject to suspension, reduction or withdrawal at any time by the assigning rating agency. Please also refer to "Credit Ratings may not Reflect all Risks" in the Risk Factors section of this Base Prospectus.

This Base Prospectus (together with supplements to this Base Prospectus from time to time (each a "Supplement" and together the "Supplements") comprises a base prospectus for the purposes of Article 5.4 of Directive 2003/71/EC (the "Prospectus Directive") (as amended and includes any relevant implementing measure in a relevant Member State of the European Economic Area). In relation to each separate issue of Securities, the final offer price and the amount of such Securities will be determined by the relevant Issuer and the relevant manager in accordance with prevailing market conditions at the time of the issue of the Securities and will be set out in the relevant Final Terms.

In accordance with Article 16.2 of the Prospectus Directive, investors who have already agreed to purchase or subscribe for Securities before this Base Prospectus is published have the right, exercisable within two (2) working days after the publication of this Base Prospectus, to withdraw their acceptances. Investors should be aware, however, that the law of the jurisdiction in which they have accepted an offer of Securities may provide for a longer time limit.

No person is or has been authorised to give any information or to make any representation not contained in or not consistent with this document or any other information supplied in connection with the Programme or the Securities and, if given or made, such information or representation must not be relied upon as having been authorised by BNPP B.V. or BNPP or any manager of an issue of Securities (as applicable to such issue of Securities, each a "Manager"). This document does not constitute, and may not be used for the purposes of, an offer or solicitation by anyone in any jurisdiction in which such offer or solicitation is not authorised or to any person to whom it is unlawful to make such offer or solicitation and no action is being taken to permit an offering of the Securities or the distribution of this document in any jurisdiction where any such action is required.

This document is to be read and construed in conjunction with all documents which are deemed to be incorporated herein by reference (see "Documents Incorporated by Reference" below).

Warrants create options exercisable by the relevant holder or which will be automatically exercised as provided herein. There is no obligation on the relevant Issuer to pay any amount or deliver any asset to any holder of a Warrant unless the relevant holder duly exercises such Warrant or such Warrants are automatically exercised and, where applicable, an Exercise Notice is duly delivered. The Warrants will be exercisable in the manner set forth herein and in the applicable Final Terms. In certain instances, the holder of a Warrant will be required to certify, *inter alia* (in accordance with the provisions outlined in Condition 22 of "*Terms and Conditions of the Securities*" below), that it is not a U.S. person or exercising such Warrant on behalf of a U.S. person (as defined in Regulation S). Certificates shall be redeemed on each instalment date and/or the redemption date by payment of one or more Cash Settlement Amount(s) (in the case of Cash Settled Securities) and/or by delivery of the Entitlement (in the case of Physical Delivery Securities). In order to receive the Entitlement, the holder of a Security will be required to submit an Asset Transfer Notice and in certain circumstances to certify, *inter alia* (in accordance with the provisions outlined in Condition 30.2(a) of "*Terms and Conditions of the Securities*" in the case of Certificates), that it is not a U.S. person or acting on behalf of a U.S. person.

The Securities of each issue may be sold by the relevant Issuer and/or any Manager at such time and at such prices as the relevant Issuer and/or the Manager(s) may select. There is no obligation upon the relevant Issuer or any Manager to sell all of the Securities of any issue. The Securities of any issue may be offered or sold from time to time in one or more transactions in the over-the-counter market or otherwise at prevailing market prices or in negotiated transactions, at the discretion of the relevant Issuer.

Subject to the restrictions set forth herein, each Issuer shall have complete discretion as to what type of Securities it issues and when.

No Manager has independently verified the information contained herein. Accordingly, no representation, warranty or undertaking, express or implied, is made and no responsibility is accepted by any Manager as to the accuracy or completeness of the information contained in this Base Prospectus or any other information provided by BNPP B.V. and/or BNPP. The Manager(s) accept(s) no liability in relation to the information contained in this Base Prospectus or any other information provided by BNPP B.V. and/or BNPP in connection with the Programme.

Neither this Base Prospectus nor any other information supplied in connection with the Programme or any Securities (a) is intended to provide the basis of any credit or other evaluation or (b) should be considered as a recommendation by BNPP B.V. or BNPP or any Manager that any recipient of this Base Prospectus or any other information supplied in connection with the Programme or any Securities should purchase any Securities. Each investor contemplating purchasing any Securities should make its own independent investigation of the financial condition and affairs, and its own appraisal of the creditworthiness, of BNPP B.V. and/or BNPP. Neither this Base Prospectus nor any other information supplied in connection with the Programme or the issue of any Securities constitutes an offer or an invitation by or on behalf of BNPP B.V., BNPP or the Managers or any other person to subscribe for or to purchase any Securities.

The delivery of this Base Prospectus does not at any time imply that the information contained herein concerning BNPP B.V. or BNPP is correct at any time subsequent to the date hereof or that any other information supplied in connection with the Programme is correct as of any time subsequent to the date indicated in the document containing the same. No Manager undertakes to review the financial condition or affairs of BNPP B.V. or BNPP during the life of the Programme. Investors should review, *inter alia*, the most recently published audited annual non-consolidated financial statements and interim financial statements of BNPP B.V. and/or the most recently published audited annual consolidated financial statements, unaudited semi-annual interim consolidated financial statements and quarterly financial results of BNPP, as applicable, when deciding whether or not to purchase any Securities.

#### FORWARD-LOOKING STATEMENTS

The BNPP 2015 Registration Document and the BNPP 2014 Registration Document (as defined in the "Documents Incorporated by Reference" section below) and the other documents incorporated by reference (such sections being the "BNP Paribas Disclosure"), contain forward-looking statements. BNP Paribas, BNPP B.V. and the BNP Paribas Group (being BNP Paribas together with its consolidated subsidiaries, the "Group") may also make forward-looking statements in their audited annual financial statements, in their interim financial statements, in their offering circulars, in press releases and other written materials and in oral statements made by their officers, directors or employees to third parties. Statements that are not historical facts, including statements about BNPP, BNPP B.V. or the Group's beliefs and expectations, are forward-looking statements. These statements are based on current plans, estimates and projections, and therefore undue reliance should not be placed on them. Forward-looking statements speak only as of the date they are made, and BNPP, BNPP B.V., and the Group undertake no obligation to update publicly any of them in light of new information or future events.

#### PRESENTATION OF FINANCIAL INFORMATION

Most of the financial data presented, or incorporated by reference, in this Base Prospectus are presented in euros.

The audited consolidated financial statements of BNPP for the years ended 31 December 2014 and 31 December 2015 have been prepared in accordance with international financial reporting standards ("**IFRS**"), as adopted by the European Union. In making an investment decision, investors must rely upon their own examination of the BNP Paribas Group, the terms of any offering and the financial information. The Group's fiscal year ends on 31 December and references in each registration document incorporated by reference (including any update to any registration document) herein to any specific fiscal year are to the 12-month period ended 31 December of such year. Due to rounding, the numbers presented throughout the BNP Paribas Disclosure and in the table under the heading "Capitalisation of BNPP and the BNP Paribas Group" in the General Information section below may not add up precisely, and percentages may not reflect precisely absolute figures.

### TABLE OF CONTENTS

	Page
FORWARD-LOOKING STATEMENTS	5
PRESENTATION OF FINANCIAL INFORMATION	6
SUMMARY IN RELATION TO THIS BASE PROSPECTUS	8
RISK FACTORS	54
IMPORTANT INFORMATION RELATING TO NON-EXEMPT OFFERS OF SECURITIES	79
RESPONSIBILITY STATEMENT	85
DOCUMENTS INCORPORATED BY REFERENCE	
GENERAL DESCRIPTION OF THE PROGRAMME AND PAYOUT METHODOLOGY UNDER	THIS
BASE PROSPECTUS	92
[FORM OF FINAL TERMS]	94
TERMS AND CONDITIONS OF THE SECURITIES	126
ANNEX 1 Additional Terms and Conditions for Payouts	204
ANNEX 2 Additional Terms and Conditions for Index Securities	242
ANNEX 3 Additional Terms and Conditions for Share Securities	
ANNEX 4 Additional Terms and Conditions for Debt Securities	279
ANNEX 5 Additional Terms and Conditions for Commodity Securities	286
ANNEX 6 Additional Terms and Conditions for Currency Securities	295
ANNEX 7 Additional Terms and Conditions for Futures Securities	299
ANNEX 8 Additional Terms and Conditions for OET Certificates	303
USE OF PROCEEDS	
DESCRIPTION OF BNPP INDICES	312
FORM OF THE GUARANTEE	
DESCRIPTION OF BNPP B.V	
DESCRIPTION OF BNPP	373
BOOK-ENTRY CLEARANCE SYSTEMS	
BOOK-ENTRY SYSTEMS	375
TAXATION	376
BELGIAN TAXATION	
FRENCH TAXATION	381
LUXEMBOURG TAXATION	
NETHERLANDS TAXATION	
FOREIGN ACCOUNT TAX COMPLIANCE ACT	
HIRING INCENTIVES TO RESTORE EMPLOYMENT ACT	
OTHER TAXATION	
OFFERING AND SALE	
GENERAL INFORMATION	
INDEX OF DEFINED TERMS IN RESPECT OF THE SECURITIES	403

#### SUMMARY IN RELATION TO THIS BASE PROSPECTUS

Summaries are made up of disclosure requirements known as "Elements". These Elements are numbered in Sections A - E (A.1 - E.7). This Summary contains all the Elements required to be included in a summary for this type of Securities, Issuer and Guarantor. Because some Elements are not required to be addressed, there may be gaps in the numbering sequence of the Elements. Even though an Element may be required to be inserted in the summary because of the type of Securities, Issuer and Guarantor, it is possible that no relevant information can be given regarding the Element. In this case a short description of the Element should be included in the summary explaining why it is not applicable.

Section A - Introduction and warnings

Flament	Titla	
A.1	Warning that the summary should be read as an introduction and provision as to claims	<ul> <li>This summary should be read as an introduction to the Base Prospectus and the applicable Final Terms. In this summary, unless otherwise specified and except as used in the first paragraph of Element D.3, "Base Prospectus" means the Base Prospectus of BNPP B.V. and BNPP dated 5 July 2016 as supplemented from time to time. In the first paragraph of Element D.3, "Base Prospectus" means the Base Prospectus of BNPP B.V. and BNPP dated 5 July 2016.</li> <li>Any decision to invest in any Securities should be based on a consideration of this Base Prospectus as a whole, including any documents incorporated by reference and the applicable Final Terms.</li> <li>Where a claim relating to information contained in the Base Prospectus and the applicable Final Terms is brought before a court in a Member State of the European Economic Area, the plaintiff may, under the national legislation of the Member State where the claim is brought, be required to bear the costs of translating the Base Prospectus and the applicable Final Terms before the legal proceedings are initiated.</li> <li>No civil liability will attach to the Issuer or the Guarantor (if applicable) in any such Member State solely on the basis of this summary, including any translation hereof, unless it is misleading, inaccurate or inconsistent when read together with the other parts of this Base Prospectus and the applicable Final Terms or, following the implementation of the relevant provisions of Directive 2010/73/EU in the relevant Member State, it does not provide, when read together with the other parts of this Base Prospectus and the applicable Final Terms, key information in order to aid investors when considering whether to invest in the Securities.</li> </ul>
A.2	Consent as to use the Base	Certain issues of Securities with an issue price or Notional Amount of less than EUR100,000 (or its equivalent in any other currency) may be offered in

Element	Title	
	Prospectus, period of validity and	circumstances where there is no exemption from the obligation under the Prospectus Directive to publish a prospectus. Any such offer is referred to as a "Non-exempt Offer".
	other conditions attached	Issue Specific Summary  [Not applicable, the Securities are not being offered to the public as part of a Non-exempt Offer.]
		[Consent: The Securities are offered in circumstances where a prospectus is required to be published under the Prospectus Directive (a "Non-exempt Offer"). Subject to the conditions set out below, the Issuer consents to the use of the Base Prospectus in connection with a Non-exempt Offer of Securities by the Managers[, [names of specific financial intermediaries listed in final terms,] [and] [each financial intermediary whose name is published on BNPP's websites (www.produitsdebourse.bnpparibas.fr; www.bnpparibasmarkets.be; www.bnpparibasmarkets.nl) and identified as an Authorised Offeror in respect of the relevant Non-exempt Offer] [and any financial intermediary which is authorised to make such offers under applicable legislation implementing the Markets in Financial Instruments Directive (Directive 2004/39/EC) and publishes on its website the following statement (with the information in square brackets being completed with the relevant information):  "We, [insert legal name of financial intermediary], refer to the offer of [insert title of relevant Securities] (the "Securities") described in the Final Terms dated [insert date] (the "Final Terms) published by [BNP Paribas Arbitrage Issuance B.V.]/[BNP Paribas] (the "Issuer"). In consideration of the Issuer offering to grant its consent to our use of the Base Prospectus (as defined in the Final Terms) in connection with the offer of the Securities in [specify Member State(s)] during the Offer Period and subject to the other conditions to such consent, each as specified in the Base Prospectus, we hereby accept the offer by the Issuer in accordance with the Authorised Offeror Terms (as specified in the Base Prospectus accordingly."]
		Offer period: The Issuer's consent referred to above is given for Non-exempt Offers of Securities during [offer period for the issue to be specified here] (the "Offer Period").
		Conditions to consent: The conditions to the Issuer's consent [(in addition to the conditions referred to above)] are that such consent (a) is only valid during the Offer Period and (b) only extends to the use of the Base Prospectus to make Non-exempt Offers of the relevant Tranche of Securities in [specify each Relevant Member State in which the particular Tranche of Securities can be offered].
		AN INVESTOR INTENDING TO PURCHASE OR PURCHASING ANY SECURITIES IN A NON-EXEMPT OFFER FROM AN AUTHORISED OFFEROR WILL DO SO, AND OFFERS AND SALES OF SUCH

Element	Title	
		SECURITIES TO AN INVESTOR BY SUCH AUTHORISED
		OFFEROR WILL BE MADE, IN ACCORDANCE WITH THE TERMS
		AND CONDITIONS OF THE OFFER IN PLACE BETWEEN SUCH
		AUTHORISED OFFEROR AND SUCH INVESTOR INCLUDING
		ARRANGEMENTS IN RELATION TO PRICE, ALLOCATIONS,
		EXPENSES AND SETTLEMENT. THE RELEVANT INFORMATION
		WILL BE PROVIDED BY THE AUTHORISED OFFEROR AT THE
		TIME OF SUCH OFFER.]

Section B - Issuer and Guarantor

Element	Title	
B.1	Legal and commercial name of the Issuer	Securities may be issued under the Programme by BNP Paribas Arbitrage Issuance B.V. ("BNPP B.V.") or BNP Paribas ("BNPP" or the "Bank") (together the "Issuers" and each an "Issuer").
	Issuer	Issue Specific Summary
		[Insert where BNPP B.V. is the Issuer: BNP Paribas Arbitrage Issuance B.V. ("BNPP B.V." or the "Issuer").]
		[Insert where BNPP is the Issuer: BNP Paribas ("BNPP", the "Bank" or the "Issuer").]
B.2	Domicile/ legal	In respect of BNPP B.V.:
	form/ legislation/ country of incorporation	BNPP B.V. was incorporated in the Netherlands as a private company with limited liability under Dutch law having its registered office at Herengracht 595, 1017 CE Amsterdam, The Netherlands.
		In respect of BNPP:
		BNPP was incorporated in France as a <i>société anonyme</i> under French law and licensed as a bank having its head office at 16, boulevard des Italiens – 75009 Paris, France.
		Issue Specific Summary
		[Where BNPP B.V. is the Issuer, please insert the above-paragraph(s) related to BNPP B.V. and delete the above-paragraph(s) related to BNPP. Where BNPP is the Issuer, please insert the above-paragraph(s) related to BNPP and delete the above-paragraph(s) related to BNPP B.V.]
B.4b	Trend	In respect of BNPP B.V.:
information	information	BNPP B.V. is dependent upon BNPP. BNPP B.V. is a wholly owned subsidiary of BNPP specifically involved in the issuance of securities such as Warrants or Certificates or other obligations which are developed, setup and sold to investors by other companies in the BNPP Group (including BNPP). The securities are hedged by acquiring hedging instruments from BNP Paribas and BNP Paribas entities as described in Element D.2 below. As a consequence, the Trend Information described with respect to BNPP shall also apply to BNPP B.V.
		In respect of BNPP:
		Macroeconomic environment.
		Macroeconomic and market conditions affect BNPP's results. The nature of BNPP's business makes it particularly sensitive to macroeconomic and market

Element	Title	
		conditions in Europe, which have been at times challenging and volatile in recent years.
		In 2015, the global economic activity remained sluggish. Activity slowed down in emerging countries, while a modest recovery continued in developed countries. The global outlook is still impacted by three major transitions: the slowing economic growth in China, the fall in prices of energy and other commodities, and the initial tightening of US monetary policy in a context of resilient internal recovery, while the central banks of several major developed countries are continuing to ease their monetary policies. For 2016, the IMF <sup>1</sup> is forecasting the progressive recovery of global economic activity but with low growth prospects on the medium term in developed and emerging countries
		In that context, two risks can be identified:
		Financial instability due to the vulnerability of emerging countries
		While the exposure of the BNP Paribas Group in emerging countries is limited, the vulnerability of these economies may generate disruptions in the global financial system that could affect the BNP Paribas Group and potentially alter its results.
		In numerous emerging economies, an increase in foreign currency commitments was observed in 2015, while the levels of indebtedness (both in foreign and local currencies) are already high. Moreover, the prospects of a progressive hike in key rates in the United States (first rate increase decided by the Federal Reserve in December 2015), as well as tightened financial volatility linked to the concerns regarding growth in emerging countries, have contributed to the stiffening of external financial conditions, capital outflows, further currency depreciations in numerous emerging countries and an increase in risks for banks. This could lead to the downgrading of sovereign ratings.
		Given the possible standardisation of risk premiums, there is a risk of global market disruptions (rise in risk premiums, erosion of confidence, decline in growth, postponement or slowdown in the harmonisation of monetary policies, drop in market liquidity, problem with the valuation of assets, shrinking of the credit offering, and chaotic de-leveraging) that would affect all banking institutions.
		Systemic risks related to economic conditions and market liquidity
		The continuation of a situation with exceptionally low interest rates could promote excessive risk-taking by certain financial players: increase in the maturity of loans and assets held, less stringent loan granting policies, increase in leverage financing.
		Some players (insurance companies, pension funds, asset managers, etc.)

 $^{\rm 1}$  See: IMF – October 2015 Financial Stability Report, Advanced Countries and January 2016 update

0092651-0000104 PA:16098519.21

Element	Title	
		entail an increasingly systemic dimension and in the event of market turbulence (linked for instance to a sudden rise in interest rates and/or a sharp price correction) they may decide to unwind large positions in an environment of relatively weak market liquidity.
		Such liquidity pressure could be exacerbated by the recent increase in the volume of assets under management placed with structures investing in illiquid assets.
		Laws and regulations applicable to financial institutions.
		Recent and future changes in the laws and regulations applicable to financial institutions may have a significant impact on BNPP. Measures that were recently adopted or which are (or whose application measures are) still in draft format, that have or are likely to have an impact on BNPP notably include:
		<ul> <li>the structural reforms comprising the French banking law of 26 July 2013 requiring that banks create subsidiaries for or segregate "speculative" proprietary operations from their traditional retail banking activities, the "Volcker rule" in the US which restricts proprietary transactions, sponsorship and investment in private equity funds and hedge funds by US and foreign banks, and expected potential changes in Europe;</li> </ul>
		<ul> <li>regulations governing capital: CRD IV/CRR, the international standard for total-loss absorbing capacity (TLAC) and BNPP's designation as a financial institution that is of systemic importance by the Financial Stability Board;</li> </ul>
		<ul> <li>the European Single Supervisory Mechanism and the ordinance of 6 November 2014;</li> </ul>
		<ul> <li>the Directive of 16 April 2014 related to deposit guarantee systems and its delegation and implementing decrees, the Directive of 15 May 2014 establishing a Bank Recovery and Resolution framework, the Single Resolution Mechanism establishing the Single Resolution Council and the Single Resolution Fund;</li> </ul>
		<ul> <li>the Final Rule by the US Federal Reserve imposing tighter prudential rules on the US transactions of large foreign banks, notably the obligation to create a separate intermediary holding company in the US (capitalised and subject to regulation) to house their US subsidiaries;</li> </ul>
		the new rules for the regulation of over-the-counter derivative activities pursuant to Title VII of the Dodd-Frank Wall Street Reform and Consumer Protection Act, notably margin requirements for uncleared derivative products and the derivatives of securities traded by swap dealers, major swap participants, security-based swap dealers and major security-based swap participants, and the rules of the US Securities and Exchange Commission which require the registration of banks and major swap participants active on derivatives markets and transparency and reporting on derivative transactions;

Element	Title	
		<ul> <li>the new MiFID and MiFIR, and European regulations governing the clearing of certain over-the-counter derivative products by centralised counterparties and the disclosure of securities financing transactions to centralised bodies.</li> </ul>
		Cyber risk.
		In recent years, financial institutions have been impacted by a number of cyber incidents, notably involving large-scale alterations of data which compromise the quality of financial information. This risk remains today and BNPP, like other banks, has taken measures to implement systems to deal with cyber attacks that could destroy or damage data and critical systems and hamper the smooth running of its operations. Moreover, the regulatory and supervisory authorities are taking initiatives to promote the exchange of information on cyber security and cyber criminality in order to improve the security of technological infrastructures and establish effective recovery plans after a cyber incident.
		Issue Specific Summary
		[Where BNPP B.V. is the Issuer, please insert the above-paragraph(s) related to BNPP B.V. and delete the above-paragraph(s) related to BNPP. Where BNPP is the Issuer, please insert the above-paragraph(s) related to BNPP and delete the above-paragraph(s) related to BNPP B.V.]
B.5	Description of	In respect of BNPP B.V.:
	the Group	BNPP B.V. is a wholly owned subsidiary of BNPP. BNP Paribas is the ultimate holding company of a group of companies and manages financial operations for those subsidiary companies (together the "BNPP Group").
		In respect of BNPP:
		BNPP is a European leading provider of banking and financial services and has four domestic retail banking markets in Europe, namely in Belgium, France, Italy and Luxembourg. It is present in 75 countries and has more than 189,000 employees, including close to 147,000 in Europe. BNPP is the parent company of the BNP Paribas Group (together the "BNPP Group").
		Issue Specific Summary
		[Where BNPP B.V. is the Issuer, please insert the above-paragraph(s) related to BNPP B.V. and delete the above-paragraph(s) related to BNPP. Where BNPP is the Issuer, please insert the above-paragraph(s) related to BNPP and delete the above-paragraph(s) related to BNPP B.V.]
B.9	Profit forecast or estimate	Not applicable, as there are no profit forecasts or estimates made in respect of the Issuer in the Base Prospectus to which this Summary relates.
B.10	Audit report	Not applicable, there are no qualifications in any audit report on the historical

Element	Title			
	qualifications	financial information included in the Ba	se Prospectus.	
		Issue Specific Summary		
		[Not applicable, there are no qualification financial information included in the Bathistorical financial information included following qualification(s): [describe qualification]	se Prospectus.][The	e audit report on the
B.12	Selected historica	l key financial information in relation to th	e Issuer:	
	In relation to BN	PP B.V.:		
	Comparative An	nual Financial Data – In EUR		
			31/12/2015	31/12/2014
			(audited)	(audited)
	Revenues		315,558	432,263
	Net income, Grou	p share	19,786	29,043
	Total balance shee	et	43,042,575,328	64,804,833,465
	Shareholders' equ	ity (Group share)	464,992	445,206
	In relation to BN	PP:		
	Comparative An	nual Financial Data – In millions of EU	R	
			31/12/2015	31/12/2014*
			(audited)	(audited)
	Revenues		42,938	39,168
	Cost of Risk		(3,797)	(3,705)
	Net income, Grou	p share	6,694	157
			31/12/2015	31/12/2014*
	Common Equity	Γier 1 ratio (Basel 3 fully loaded, CRD4)	10.9%	10.3%
			31/12/2015	31/12/2014*
			(audited)	(audited)
	Total consolidated	d balance sheet	1,994,193	2,077,758
	Consolidated loan	s and receivables due from customers	682,497	657,403
	Consolidated item	as due to customers	700,309	641,549

Element	Title			
	Shareholders' equi	ty (Group share)	96,269	89,458
	* Restated accordi	ng to the IFRIC 21 interpretation.		
	Comparative Inte	rim Financial Data – In millions of EU	R	
			1Q16 (unaudited)	1Q15 (unaudited)
	Revenues		10,844	11,065
	Cost of risk		(757)	(1,044)
	Net income, Group	share	1,814	1,648
	<u> </u>		31/03/2016	31/12/2015
	Common equity Ti	er 1 ratio (Basel 3 fully loaded, CRD4)	11.0%	10.9%
	Common equity 11	or Franco (Buser's runy routed, CRD 1)	31/03/2016 (unaudited)	31/12/2015 (audited)
	Total consolidated	halance sheet	2,121,021	1,994,193
		and receivables due from customers	691,620	682,497
	Consolidated items		710,173	700,309
	Shareholders' equit		98,549	96,269
	Statements of no significant or material adverse change			70,207
	In relation to BNPP B.V.:			
	There has been no significant change in the financial or trading position of BNPP B.V. since 31 December 2015. There has been no material adverse change in the prospects of BNPP B.V. since			NDD D W sings 21
	31 December 2015.			
	In relation to BNPP:			
	There has been no significant change in the financial or trading position of the BNPP Group since 31 December 2015 (being the end of the last financial period for which audited financial			=
	statements have be	een published). There has been no mater	ial adverse change	in the prospects of
		P Group since 31 December 2015 (being notial statements have been published).	the end of the last	ппанстаг регіод тог
	Issue Specific Sun	nmary		
	[Where BNPP B.V	is the Issuer, please insert the above-pa	aragraph(s) related	to BNPP B.V. and
	_	paragraph(s) related to BNPP. Where E s) related to BNPP and delete the above-p		=
B.13	Events impacting the	Not applicable, as at the date of this B Issuers' knowledge, there have not be	Sase Prospectus and	d to the best of the

Element	Title		
	Issuer's solvency	material extent relevant to the evaluation of the Issuer's solvency since 31 December 2015.	
		Issue Specific Summary	
		[Not applicable, as at the date of this Base Prospectus and to the best of the Issuer's knowledge there have not been any recent events which are to a material extent relevant to the evaluation of the Issuer's solvency since 31 December 2015.[specify any recent events which are to a material extent relevant to the evaluation of the Issuer's solvency].	
B.14	Dependence	In relation to BNPP B.V.:	
	upon other group entities	BNPP B.V. is dependent upon BNPP. BNPP B.V. is a wholly owned subsidiary of BNPP specifically involved in the issuance of securities such as Warrants or Certificates or other obligations which are developed, setup and sold to investors by other companies in the BNPP Group (including BNPP). The securities are hedged by acquiring hedging instruments from BNP Paribas and BNP Paribas entities as described in Element D.2 below.	
		In relation to BNPP:	
		BNPP is not dependent upon other members of the BNPP Group.	
		Issue Specific Summary	
		[Where BNPP B.V. is the Issuer, please insert the above-paragraph(s) related to BNPP B.V. and delete the above-paragraph(s) related to BNPP. Where BNPP is the Issuer, please insert the above-paragraph(s) related to BNPP and delete the above-paragraph(s) related to BNPP B.V.]	
B.15	Principal	In relation to BNPP B.V.:	
	activities	The principal activity of BNPP B.V. is to issue and/or acquire financial instruments of any nature and to enter into related agreements for the account of various entities within the BNPP Group.	
		In relation to BNPP:	
		BNPP holds key positions in its two main businesses:	
		Retail Banking and Services, which includes:	
		Domestic Markets, comprising:	
		• French Retail Banking (FRB),	
		BNL banca commerciale (BNL bc), Italian retail banking,	
		Belgian Retail Banking (BRB),	
		Other Domestic Markets activities, including	

Element	Title			
Ziement		Luxembourg Retail Banking (LRB);		
		International Financial Services, comprising:		
		• Europe-Mediterranean,		
		• BancWest,		
		Personal Finance,		
		• Insurance,		
		Wealth and Asset Management;		
		Corporate and Institutional Banking (CIB), which includes:		
		Corporate Banking,		
		Global Markets,		
		Securities Services.		
		Issue Specific Summary		
		[Where BNPP B.V. is the Issuer, please insert the above-paragraph(s) related to BNPP B.V. and delete the above-paragraph(s) related to BNPP. Where BNPP is the Issuer, please insert the above-paragraph(s) related to BNPP and delete the above-paragraph(s) related to BNPP B.V.]		
B.16	Controlling	In relation to BNPP B.V.:  BNP Paribas holds 100 per cent. of the share capital of the BNPP B.V.		
	shareholders			
		In relation to BNPP:		
		None of the existing shareholders controls, either directly or indirectly, BNPP. As at 31 December 2015, the main shareholders are Société Fédérale de Participations et d'Investissement ("SFPI") a public-interest <i>société anonyme</i> (public limited company) acting on behalf of the Belgian government holding 10.2 % of the share capital, BlackRock Inc. holding 5.1% of the share capital and Grand Duchy of Luxembourg holding 1.0% of the share capital. To BNPP's knowledge, no shareholder other than SFPI and BlackRock Inc. owns more than 5% of its capital or voting rights.		
		Issue Specific Summary		
		[Where BNPP B.V. is the Issuer, please insert the above-paragraph(s) related to BNPP B.V. and delete the above-paragraph(s) related to BNPP. Where BNPP is the Issuer, please insert the above-paragraph(s) related to BNPP and delete the above-paragraph(s) related to BNPP B.V.]		
B.17	Solicited credit ratings	BNPP B.V.'s long term credit ratings are A with a stable outlook (Standard & Poor's Credit Market Services France SAS) and BNPP B.V.'s short term credit		

Element	Title	
		ratings are A-1 (Standard & Poor's Credit Market Services France SAS).
		BNPP's long-term credit ratings are A with a stable outlook (Standard & Poor's Credit Market Services France SAS), A1 with a stable outlook (Moody's Investors Service Ltd.), A+ with a stable outlook (Fitch France S.A.S.) and AA (low) with a stable outlook (DBRS Limited) and BNPP's short-term credit ratings are A-1 (Standard & Poor's Credit Market Services France SAS), P-1 (Moody's Investors Service Ltd.), F1 (Fitch France S.A.S.) and R-1 (middle) (DBRS Limited).
		Securities issued under the Programme may be rated or unrated.
		A security rating is not a recommendation to buy, sell or hold securities and may be subject to suspension, reduction or withdrawal at any time by the assigning rating agency.
		Issue Specific Summary
		[Insert where BNPP B.V. is the Issuer:
		BNPP B.V.'s long term credit ratings are [A with a stable outlook (Standard & Poor's Credit Market Services France SAS)] and BNPP B.V.'s short term credit ratings are [A-1 (Standard & Poor's Credit Market Services France SAS)].]
		[Insert where BNPP is the Issuer:
		BNPP's long term credit ratings are [A with a stable outlook (Standard & Poor's Credit Market Services France SAS)], [A1 with a stable outlook (Moody's Investors Service Ltd.)], [A+ with a stable outlook (Fitch France S.A.S.)] and [AA (low) with a stable outlook (DBRS Limited)] and BNPP's short-term credit ratings are [A-1 (Standard & Poor's Credit Market Services France SAS)], [P-1 (Moody's Investors Service Ltd.)], [F1 (Fitch France S.A.S.)] and [R-1 (middle) (DBRS Limited)].]
		[The Securities [have [not] been/are expected to be] rated [[●] by [●]].
		A security rating is not a recommendation to buy, sell or hold securities and may be subject to suspension, reduction or withdrawal at any time by the assigning rating agency.]
B.18	Description of	In relation to BNPP B.V.:
	the Guarantee	The Securities issued by BNPP B.V. will be unconditionally and irrevocably guaranteed by BNP Paribas ("BNPP" or the "Guarantor") pursuant to a French law <i>garantie</i> executed by BNPP on 5 July 2016 (the "Guarantee").
		In the event of a bail-in of BNPP but not BNPP B.V., the obligations and/or amounts owed by BNPP under the guarantee shall be reduced to reflect any such modification or reduction applied to liabilities of BNPP resulting from the application of a bail-in of BNPP by any relevant regulator (including in a

Element	Title	
Liement	Title	situation where the guarantee itself is not the subject of such bail-in).
		The obligations under the Guarantee are direct unconditional, unsecured and unsubordinated obligations of BNPP and rank and will rank <i>pari passu</i> among themselves and at least <i>pari passu</i> with all other direct, unconditional, unsecured and unsubordinated indebtedness of BNPP (save for statutorily preferred exceptions).
		In relation to BNPP:
		Securities issued by BNPP are not guaranteed.
		Issue Specific Summary
		[Where BNPP B.V. is the Issuer, please insert the above-paragraph(s) related to BNPP B.V. and delete the above-paragraph(s) related to BNPP. Where BNPP is the Issuer, please insert the above-paragraph(s) related to BNPP and delete the above-paragraph(s) related to BNPP B.V.]
B.19	Information about the Guarantor	[If the Securities are issued by BNPP B.V., insert the Elements B.19/B.1 to B.19/B.17. If the Securities are issued by BNPP, delete the Elements B.19/B.1 to B.19/B.17.]
B.19/ B.1	Legal and commercial name of the Guarantor	BNP Paribas.
B.19/ B.2	Domicile/ legal form/ legislation/ country of incorporation	The Guarantor was incorporated in France as a <i>société anonyme</i> under French law and licensed as a bank having its head office at 16, boulevard des Italiens – 75009 Paris, France.
D 40/	_	Macroeconomic environment.
B.19/ B.4b	Trend information	Macroeconomic and market conditions affect BNPP's results. The nature of BNPP's business makes it particularly sensitive to macroeconomic and market conditions in Europe, which have been at times challenging and volatile in recent years.
		In 2015, the global economic activity remained sluggish. Activity slowed down in emerging countries, while modest recovery continued in developed countries. The global outlook is still impacted by three major transitions: the slowing economic growth in China, the fall in prices of energy and other commodities, and the initial tightening of US monetary policy in a context of resilient internal recovery, while the central banks of several major developed countries are continuing to ease their monetary policies. For 2016, the IMF <sup>2</sup> is forecasting the progressive recovery of global economic activity but with low growth prospects on the medium term in developed and emerging countries.

\_

 $<sup>^2</sup>$  See: IMF – October 2015 Financial Stability Report, Advanced Countries and January 2016 update

Element	Title	
		In that context, two risks can be identified:
		Financial instability due to the vulnerability of emerging countries
		While the exposure of the BNP Paribas Group in emerging countries is limited, the vulnerability of these economies may generate disruptions in the global financial system that could affect the BNP Paribas Group and potentially alter its results.
		In numerous emerging economies, an increase in foreign currency commitments was observed in 2015, while the levels of indebtedness (both in foreign and local currencies) are already high. Moreover, the prospects of a progressive hike in key rates in the United States (first rate increase decided by the Federal Reserve in December 2015), as well as tightened financial volatility linked to the concerns regarding growth in emerging countries, have contributed to the stiffening of external financial conditions, capital outflows, further currency depreciations in numerous emerging countries and an increase in risks for banks. This could lead to the downgrading of sovereign ratings.
		Given the possible standardisation of risk premiums, there is a risk of global market disruptions (rise in risk premiums, erosion of confidence, decline in growth, postponement or slowdown in the harmonisation of monetary policies, drop in market liquidity, problem with the valuation of assets, shrinking of the credit offering, and chaotic de-leveraging) that would affect all banking institutions.
		Systemic risks related to economic conditions and market liquidity
		The continuation of a situation with exceptionally low interest rates could promote excessive risk-taking by certain financial players: increase in the maturity of loans and assets held, less stringent loan granting policies, increase in leverage financing.
		Some players (insurance companies, pension funds, asset managers, etc.) entail an increasingly systemic dimension and in the event of market turbulence (linked for instance to a sudden rise in interest rates and/or a sharp price correction) they may decide to unwind large positions in an environment of relatively weak market liquidity.
		Such liquidity pressure could be exacerbated by the recent increase in the volume of assets under management placed with structures investing in illiquid assets.
		Laws and regulations applicable to financial institutions.
		Recent and future changes in the laws and regulations applicable to financial institutions may have a significant impact on BNPP. Measures that were recently adopted or which are (or whose application measures are) still in draft format, that have or are likely to have an impact on BNPP notably include:

Element	Title	
		<ul> <li>the structural reforms comprising the French banking law of 26 July 2013 requiring that banks create subsidiaries for or segregate "speculative" proprietary operations from their traditional retail banking activities, the "Volcker rule" in the US which restricts proprietary transactions, sponsorship and investment in private equity funds and hedge funds by US and foreign banks, and expected potential changes in Europe;</li> </ul>
		<ul> <li>regulations governing capital: CRD IV/CRR, the international standard for total-loss absorbing capacity (TLAC) and BNPP's designation as a financial institution that is of systemic importance by the Financial Stability Board;</li> </ul>
		<ul> <li>the European Single Supervisory Mechanism and the ordinance of 6 November 2014;</li> </ul>
		<ul> <li>the Directive of 16 April 2014 related to deposit guarantee systems and its delegation and implementing decrees, the Directive of 15 May 2014 establishing a Bank Recovery and Resolution framework, the Single Resolution Mechanism establishing the Single Resolution Council and the Single Resolution Fund;</li> </ul>
		<ul> <li>the Final Rule by the US Federal Reserve imposing tighter prudential rules on the US transactions of large foreign banks, notably the obligation to create a separate intermediary holding company in the US (capitalised and subject to regulation) to house their US subsidiaries;</li> </ul>
		the new rules for the regulation of over-the-counter derivative activities pursuant to Title VII of the Dodd-Frank Wall Street Reform and Consumer Protection Act, notably margin requirements for uncleared derivative products and the derivatives of securities traded by swap dealers, major swap participants, security-based swap dealers and major security-based swap participants, and the rules of the US Securities and Exchange Commission which require the registration of banks and major swap participants active on derivatives markets and transparency and reporting on derivative transactions;
		<ul> <li>the new MiFID and MiFIR, and European regulations governing the clearing of certain over-the-counter derivative products by centralised counterparties and the disclosure of securities financing transactions to centralised bodies.</li> </ul>
		Cyber risk.
		In recent years, financial institutions have been impacted by a number of cyber incidents, notably involving large-scale alterations of data which compromise the quality of financial information. This risk remains today and BNPP, like other banks, has taken measures to implement systems to deal with cyber attacks that could destroy or damage data and critical systems and hamper the smooth running of its operations. Moreover, the regulatory and supervisory authorities are taking initiatives to promote the exchange of

Element	Title				
		information on cyber security of technological i after a cyber incident.	urity and cyber criminality nfrastructures and establish	•	
B.19/B.5	Description of the Group	BNPP is a European leading provider of banking and financial services and has four domestic retail banking markets in Europe, namely in Belgium, France, Italy and Luxembourg. It is present in 75 countries and has more than 189,000 employees, including close to 147,000 in Europe. BNPP is the parent company of the BNP Paribas Group (together the "BNPP Group").			
B.19/B.9	Profit forecast or estimate		Not applicable, as there are no profit forecasts or estimates made in respect of the Guarantor in the Base Prospectus to which this Summary relates.		
B.19/ B.10	Audit report qualifications	* *	Not applicable, there are no qualifications in any audit report on the historical financial information included in the Base Prospectus.		
		Issue Specific Summary			
		financial information include the historical financial inf	no qualifications in any auded in the Base Prospecturormation included in the as(s): [describe qualification]	as.] / [The audit report on Base Prospectus contains	
B.19/ B.12	Selected historical key financial information in relation to the Guarantor:  Comparative Annual Financial Data - In millions of EUR				
			31/12/2015	31/12/2014*	
			(audited)	(audited)	
	Revenues		42,938	39,168	
	Cost of risk		(3,797)	(3,705)	
	Net income, Group	share	6,694	157	
			31/12/2015	31/12/2014*	
	Common Equity Tier 1 Ratio (Basel 3 fully loaded, CRD4)		10.9%	10.3%	
			31/12/2015	31/12/2014*	
			(audited)	(audited)	
	Total consolidated	balance sheet	1,994,193	2,077,758	
	Consolidated loans	s and receivables due from	682,497	657,403	
	Consolidated items	s due to customers	700,309	641,549	

Element	Title			
	Shareholders' equity (Group share)		96,269	89,458
	* Restated according to the IFRIC 21 interpretation.  Comparative Interim Financial Data – In millions of EUR			
	1Q16 1Q15 (unaudited) (unaudited)			1Q15 (unaudited)
	Revenues		10,844	11,065
	Cost of risk		(757)	(1,044)
	Net income, Group	share	1,814	1,648
			31/03/2016	31/12/2015
	Common equity T loaded, CRD4)	ier 1 ratio (Basel 3 fully	11.0%	10.9%
			31/03/2016 (unaudited)	31/12/2015 (audited)
	Total consolidated	balance sheet	2,121,021	1,994,193
	Consolidated loans and receivables due from customers		691,620	682,497
	Consolidated items due to customers		710,173	700,309
	Shareholders' equity (Group share)		98,549	96,269
	There has been no 31 December 20 statements have be BNPP or the BNP which audited fina Issue Specific Sun There has been no [31 December 20 statements have be BNPP or the BNP	significant change in the first 15 (being the end of the end published)]. There has the P Group since [31 December 15].	nancial or trading position last financial period for peen no material adverse c r 2015 (being the end of the published).  nancial or trading position last financial period for peen no material adverse c per 2015 (being the end of the published).	which audited financial hange in the prospects of the last financial period for of the BNPP Group since which audited financial thange in the prospects of
B.19/ B.13	Events impacting the Guarantor's solvency	Guarantor's knowledge, the	date of this Base Prospecthere have not been any recontrol the evaluation of the Guar	cent events which are to a

Element	Title		
		[Not applicable, as at the date of this Base Prospectus and to the best of the Guarantor's knowledge there have not been any recent events which are to a material extent relevant to the evaluation of the Guarantor's solvency since [31 December 2015]].  [specify any recent events which are to a material extent relevant to the evaluation of the Guarantor's solvency.]	
B.19/ B.14	Dependence upon other Group entities	BNPP is not dependent upon other members of the BNPP Group.	
B.19/ B.15	Principal activities	<ul> <li>BNP Paribas holds key positions in its two main businesses:</li> <li>Retail Banking and Services, which includes:</li> <li>Domestic Markets, comprising:</li> <li>French Retail Banking (FRB),</li> <li>BNL banca commerciale (BNL bc), Italian retail banking,</li> <li>Belgian Retail Banking (BRB),</li> <li>Other Domestic Markets activities, including Luxembourg Retail Banking (LRB);</li> <li>International Financial Services, comprising:</li> </ul>	
		<ul> <li>Europe-Mediterranean,</li> <li>BancWest,</li> <li>Personal Finance,</li> <li>Insurance,</li> <li>Wealth and Asset Management;</li> <li>Corporate and Institutional Banking (CIB), which includes:</li> <li>Corporate Banking,</li> <li>Global Markets,</li> <li>Securities Services.</li> </ul>	
B.19/ B.16	Controlling shareholders	None of the existing shareholders controls, either directly or indirectly, BNPP. As at 31 December 2015, the main shareholders are Société Fédérale de Participations et d'Investissement ("SFPI") a public-interest <i>société anonyme</i> (public limited company) acting on behalf of the Belgian government holding	

Element Title  10.2 % of the share capital, BlackRock Inc. holding 5.1% of the sand Grand Duchy of Luxembourg holding 1.0% of the share BNPP's knowledge, no shareholder other than SFPI and BlackRock more than 5% of its capital or voting rights.	-
and Grand Duchy of Luxembourg holding 1.0% of the share BNPP's knowledge, no shareholder other than SFPI and BlackRoc	-
	ck Inc. owns
B.19/ B.17  Solicited credit ratings  BNPP's long term credit ratings are A with a stable outlook (Standar Credit Market Services France SAS), A1 with a stable outlook (Investors Service Ltd.), A+ with a stable outlook (Fitch France S.A. (low) with a stable outlook (DBRS Limited) and BNPP's short-ratings are A-1 (Standard & Poor's Credit Market Services France (Moody's Investors Service Ltd.), F1 (Fitch France S.A.S.) and R (DBRS Limited).  A security rating is not a recommendation to buy, sell or hold se may be subject to suspension, reduction or withdrawal at any transport assigning rating agency.  Issue Specific Summary  BNPP's long term credit ratings are [A with a stable outlook (Poor's Credit Market Services France SAS)], [A1 with a stable (Moody's Investors Service Ltd.)], [A+ with a stable outlook (F.S.A.S.)] and [AA (low) with a stable outlook (DBRS Limited)] a short-term credit ratings are [A-1 (Standard & Poor's Credit Market France SAS)], [P-1 (Moody's Investors Service Ltd.)], [F1 (F.S.A.S.)] and [R-1 (middle) (DBRS Limited)].  A security rating is not a recommendation to buy, sell or hold se may be subject to suspension, reduction or withdrawal at any transport and the stable outlook of the stable outlook (DBRS Limited)].	ok (Moody's A.S.) and AA A.S.

# $Section \ C-Securities$

Element	Title	
C.1	Type and class of	The following types of Securities may be issued: warrants ("Warrants") and certificates ("Certificates" and, together with the Warrants, "Securities").
	Securities/ISIN	The ISIN, Common Code and Mnemonic Code in respect of a Series of Securities will be specified in the applicable Final Terms.
		If specified in the applicable Final Terms, the Securities will be consolidated and form a single series with such earlier Tranches as are specified in the applicable Final Terms.
		Securities may be cash settled ("Cash Settled Securities") or physically settled by delivery of assets ("Physically Settled Securities").
		Issue Specific Summary
		The Securities are [warrants ("Warrants")]/[certificates ("Certificates")] and are issued in Series.
		The Series Number of the Securities is [●].
		The Tranche number is [●].
		The ISIN is: [●].
		The Common Code is: [●].
		[The Mnemonic Code is: [●].]
		[The Securities will be consolidated and form a single series with [identify earlier Tranches] on the Issue Date.]
		The Securities are [cash settled Securities/physically settled Securities].
C.2	Currency	Subject to compliance with all applicable laws, regulations and directives, Securities may be issued in any currency.
		Issue Specific Summary
		The currency of this Series of Securities is [●] ("[●]").
C.5	Restrictions on free transferability	The Securities will be freely transferable, subject to the offering and selling restrictions in the United States, the European Economic Area, Belgium, France, the Netherlands and under the Prospectus Directive and the laws of any jurisdiction in which the relevant Securities are offered or sold.
C.8	Rights attaching to the Securities	Securities issued under the Programme will have terms and conditions relating to, among other matters:
		Status

Element	Title	
		The Securities constitute direct, unconditional, unsecured and unsubordinated obligations of the Issuer and rank and will rank <i>pari passu</i> among themselves and at least <i>pari passu</i> with all other direct, unconditional, unsecured and unsubordinated indebtedness of the Issuer (save for statutorily preferred exceptions).
		Taxation
		The Holder must pay all taxes, duties and/or expenses arising from the disposal, exercise and settlement or redemption of the Securities and/or the delivery or transfer of the Entitlement.
		The Issuer shall deduct from amounts payable or assets deliverable to Holders certain taxes and expenses not previously deducted from amounts paid or assets delivered to Holders, as the Calculation Agent determines are attributable to the Securities.
		Payments will be subject in all cases to (i) any fiscal or other laws and regulations applicable thereto in the place of payment, (ii) any withholding or deduction required pursuant to an agreement described in Section 1471(b) of the U.S. Internal Revenue Code of 1986 (the "Code") or otherwise imposed pursuant to Sections 1471 through 1474 of the Code, any regulations or agreements thereunder, any official interpretations thereof, or any law implementing an intergovernmental approach thereto and (iii) any withholding or deduction required pursuant to Section 871(m) of the Code.
		Negative pledge
		The terms of the Securities will not contain a negative pledge provision.
		Events of Default
		The terms of the Securities will not contain events of default.
		Meetings
		The terms of the Securities will contain provisions for calling meetings of holders of such Securities to consider matters affecting their interests generally. These provisions permit defined majorities to bind all holders, including holders who did not attend and vote at the relevant meeting and holders who voted in a manner contrary to the majority.
		The applicable Final Terms may specify that Holders will, in respect of all Tranches in any Series, be grouped automatically for the defence of their common interests in a <i>masse</i> (the " <b>Masse</b> ") or that Holders shall not be grouped in a Masse.
		Governing law
		The Securities, the Agency Agreement (as amended or supplemented from time to time) and the Guarantee are governed by, and construed in accordance

Element	Title	
		with, French law, and any action or proceeding in relation thereto shall be submitted to the jurisdiction of the competent courts in Paris within the jurisdiction of the Paris Court of Appeal ( <i>Cour d'Appel de Paris</i> ). BNPP B.V. elects domicile at the registered office of BNP Paribas currently located at 16, boulevard des Italiens, 75009 Paris.
		Issue Specific Summary
		Status
		The [Warrants/Certificates] constitute direct, unconditional, unsecured and unsubordinated obligations of the Issuer and rank and will rank <i>pari passu</i> among themselves and at least <i>pari passu</i> with all other direct, unconditional, unsecured and unsubordinated indebtedness of the Issuer (save for statutorily preferred exceptions).
		Taxation
		The Holder must pay all taxes, duties and/or expenses arising from the disposal, exercise and settlement or redemption of the Securities and/or the delivery or transfer of the Entitlement.
		The Issuer shall deduct from amounts payable or assets deliverable to Holders certain taxes and expenses not previously deducted from amounts paid or assets delivered to Holders, as the Calculation Agent determines are attributable to the Securities.
		Payments will be subject in all cases to (i) any fiscal or other laws and regulations applicable thereto in the place of payment, (ii) any withholding or deduction required pursuant to an agreement described in Section 1471(b) of the U.S. Internal Revenue Code of 1986 (the "Code") or otherwise imposed pursuant to Sections 1471 through 1474 of the Code, any regulations or agreements thereunder, any official interpretations thereof, or any law implementing an intergovernmental approach thereto and (iii) any withholding or deduction required pursuant to Section 871(m) of the Code.
		Negative pledge
		The terms of the Securities will not contain a negative pledge provision.
		Events of Default
		The terms of the Securities will not contain events of default.
		Meetings
		[The terms of the Securities will contain provisions for calling meetings of holders of such Securities to consider matters affecting their interests generally. These provisions permit defined majorities to bind all holders, including holders who did not attend and vote at the relevant meeting and holders who voted in a manner contrary to the majority.]

Element	Title	
		[The Holders will, in respect of all Tranches in any Series, be grouped automatically for the defence of their common interests in a <i>masse</i> (the "Masse").] / [The Holders shall not be grouped in a <i>masse</i> .]
		Governing law
		The Securities, the Agency Agreement (as amended or supplemented from time to time) and the Guarantee are governed by, and construed in accordance with, French law, and any action or proceeding in relation thereto shall be submitted to the jurisdiction of the competent courts in Paris within the jurisdiction of the Paris Court of Appeal ( <i>Cour d'Appel de Paris</i> ). BNPP B.V. elects domicile at the registered office of BNP Paribas currently located at 16, boulevard des Italiens, 75009 Paris.
C.9	Interest/	Interest
	Redemption	Warrants do not bear or pay interest. The Certificates do not bear or pay interest except in relation to SPS Payout Securities and Fixed Rate Interest. Certificates may be offered and sold at a discount to their nominal amount. The Issuer may issue interest bearing Exempt Securities.
		Redemption
		The terms under which Securities may be redeemed or exercised (including the maturity date, redemption date or exercise date and related settlement date and the amount payable or deliverable on redemption or exercise as well as any provisions relating to early redemption or cancellation) will be determined by the Issuer at the time of issue of the relevant Securities, specified in the applicable Final Terms and summarised in the relevant issue specific summary annexed to the applicable Final Terms.
		Securities may be cancelled or redeemed early if the performance of the Issuer's obligations under the Securities has become illegal or by reason of force majeure or act of state it becomes impossible or impracticable for the Issuer to perform its obligations under the Securities and/or any related hedging arrangements. If specified in the applicable Final Terms, Certificates may be redeemed early at the option of the Issuer or at the option of the Holders at the Optional Redemption Amount specified in the applicable Final Terms. The Optional Redemption Amount in respect of each Certificate shall be either (i) the Notional Amount multiplied by the percentage specified in the applicable Final Terms; or (ii) the following Put Payout (in the case of early redemption at the option of the Holders):
		Put Payouts
		Put Payout 2210
		Put Payout 2300
		Call Payouts

Element	Title	
		Call Payout 2300
		In the case of Securities linked to an Underlying Reference, the Securities may also be cancelled or redeemed early following the occurrence of certain disruption, adjustment, extraordinary or other events as summarised in the relevant issue specific summary annexed to the applicable Final Terms.
		Representative of Holders
		No representative of the Holders has been appointed by the Issuer if so specified in the applicable Final Terms.
		Please also refer to Element C.8 above for rights attaching to the Securities.
		Issue Specific Summary
		Interest
		[Insert in the case of Warrants or non-interest bearing Certificates] The Securities do not bear or pay interest [except in relation to SPS Payout Securities and Fixed Rate Interest] [insert in the case of Certificates sold at a discount to their nominal amount: and will be offered and sold at a discount to their nominal amount].
		[The Certificates [[bear/pay] interest [from their date of issue/from [●]] at [a structured rate calculated by reference to [insert underlying] (the "Underlying Reference(s)")] [a fixed rate of [●] per cent. per annum]. Interest will be paid [quarterly/semi-annually/annually] [in arrear] on [●] in each year. The first interest payment will be made on [●]. [The yield of the Certificates is [●] per cent.]
		[The interest rate is calculated as set out below: [Coupon Rate Payout 3000/1 – Digital Coupon] [Coupon Rate Payout 3000/2 – Snowball Digital Coupon].]
		Redemption
		Unless previously redeemed or cancelled, each Security will be redeemed on [●] [at [par]/[[●] per cent of its nominal amount]][as set out in Element C.18].
		[In the case of Warrants, insert: The Warrants may be cancelled if the performance of the Issuer's obligations under the Warrants has become illegal or by reason of force majeure or act of state it becomes impossible or impracticable for the Issuer to perform its obligations under the Warrants and/or any related hedging arrangements. [The Warrants may also be cancelled for [specify any other early cancellation provisions applicable to the Securities being issued] at [specify the cancellation amount and any maximum or minimum cancellation amounts, applicable to the Securities being issued].]  [In the case of Certificates, insert:

Element	Title	
		The Certificates may be redeemed early [at the option of the Issuer [or]][ at the option of the Holders] at the Optional Redemption Amount equal to:
		[specify Optional Redemption Amount]/
		[Put Payout 2210]
		(Description and formula to be inserted)
		[Put Payout 2300]
		(Description and formula to be inserted)
		[Call Payout 2300]
		(Description and formula to be inserted)
		[The Certificates may also be redeemed early for [specify any other early redemption option applicable to the Securities being issued] at [specify the early redemption amount and any maximum or minimum redemption amounts, applicable to the Securities being issued.].
		Representative of Holders
		[No representative of the Holders has been appointed by the Issuer.]
		[The names and addresses of the initial Representative of the Masse and its alternate are [●].] / [The Holders shall not be grouped in a Masse.]
		Please also refer to Element C.8 above for rights attaching to the Securities.
C.10	the interest	The Securities will not bear interest except in relation to SPS Payout Securities and Fixed Rate Interest. The Issuer may issue interest bearing Exempt Securities.
	payment	Issue Specific Summary
		[Not applicable][Payment of interest in respect of the Securities will be determined by reference to the performance of the Underlying Reference(s). Please also refer to Elements C.9 above and C.15 below].
C.11	Admission to Trading	Securities issued under the Programme may be admitted to trading on Euronext Paris, Euronext Amsterdam, Euronext Brussels or such other regulated market, organised market or other trading system specified in the applicable Final Terms, or may be issued on an unlisted basis.
		Issue Specific Summary
		[Application [has been][is expected to be] made by the Issuer (or on its behalf) for the Securities to be admitted to trading on [Euronext Paris]/[Euronext Amsterdam]/[Euronext Brussels]/[●].]

Element	Title	
		[The Securities are not intended to be admitted to trading on any market.]
C.15	How the value of the investment in the derivative securities is affected by the value of the underlying assets	The Securities will not bear interest except in relation to SPS Payout Securities and Fixed Rate Interest. The Issuer may issue interest bearing Exempt Securities.
		The amount payable or assets deliverable on redemption or settlement of the Securities may be calculated by reference to certain specified Underlying Reference(s) specified in the applicable Final Terms.
		Fluctuations in the exchange rate of a relevant currency may also affect the value of the Securities.
		See Element C.18 below.
		Issue Specific Summary
		The [amount payable][assets deliverable][in respect of interest] on [redemption][settlement] [is/are] calculated by reference to the Underlying Reference(s). See Element C.18 below.
		[Fluctuations in the exchange rate of a relevant currency may also affect the value of the Securities.]
C.16	Maturity of the derivative securities	The Exercise Date or Redemption Date of the Securities will be specified in the applicable Final Terms.
		Issue Specific Summary
		The [Exercise/Redemption] Date of the Securities is [●].
C.17	Settlement Procedure	Securities may be cash or physically settled.
		In certain circumstances the Issuer, the Holder or (if applicable) the Guarantor may vary settlement in respect of the Securities.
		Issue Specific Summary
		This Series of Securities is [cash/physically] settled.
		The Issuer [has/does not have] the option to vary settlement. [[The Holder may elect for settlement by way of cash payment or by way of physical delivery.]  [The Guarantor may vary settlement.]
C.18	Return on Derivative Securities	See Element C.8 above for the rights attaching to the Securities.
		Final Redemption - Certificates
		If the Securities are Certificates, unless previously redeemed or purchased and cancelled, each Security entitles its holder to receive from the Issuer on the Redemption Date:

Element	Title	
		(a) in the case of Cash Settled Certificates, a Cash Settlement Amount, being an amount equal to the Final Payout specified in the applicable Final Terms; or
		(b) in the case of Physically Settled Certificates, the Entitlement, being the quantity of the Relevant Assets specified in the applicable Final Terms equal to the Entitlement specified in the applicable Final Terms.
		Exercise and Settlement - Warrants
		If the Securities are Warrants, each Security entitles its holder, upon due exercise, to receive from the Issuer on the Settlement Date:
		(a) in the case of Cash Settled Warrants, a Cash Settlement Amount, being an amount equal to the Final Payout specified in the applicable Final Terms; or
		(b) in the case of Physically Settled Warrants, the Entitlement, being the quantity of the Relevant Assets specified in the applicable Final Terms equal to the Entitlement specified in the applicable Final Terms.
		Final Payouts
		ETS Final Payouts
		ETS Final Payout 1250/4
		ETS Final Payout 1320/1
		ETS Final Payout 2100
		ETS Final Payout 2200/1
		ETS Final Payout 2200/2
		ETS Final Payout 2210
		ETS Final Payout 2300
		SPS Final Payout 3000 – Reverse Convertible Securities
		SPS Final Payout 3001 – Vanilla Call Securities
		Entitlement Amounts
		If Rounding and Residual Amount is specified in the applicable Final Terms, the Entitlement Amount will be rounded down to the nearest unit of each Relevant Asset capable of being delivered and in lieu thereof the Issuer will pay an amount equal to the Rounding and Residual Amount.

Element	Title	
		Automatic Early Redemption/Exercise
		If an Automatic Early Redemption Event (in the case of Certificates) or an Automatic Early Expiration Event (in the case of Warrants), in each case as specified in the applicable Final Terms, occurs, the Securities will be (i) in the case of Certificates, redeemed early at the Automatic Early Redemption Amount on the Automatic Early Redemption Date or (ii) in the case of Warrants, cancelled at an amount equal to the Automatic Early Expiration Payout Amount on the Automatic Early Expiration Date.
		In the case of Certificates, the Automatic Early Redemption Amount will be equal to the Automatic Early Redemption Payout specified in the applicable Final Terms or, if not set out, an amount equal to the product of (i) the Notional Amount in respect of such Certificate and (ii) the relevant AER Rate specified in the applicable Final Terms relating to the Automatic Early Redemption Date.
		In the case of Warrants, the Automatic Early Expiration Payout Amount will be equal to the Automatic Early Redemption Payout specified in the applicable Final Terms.
		Automatic Early Redemption Payouts
		Automatic Early Redemption Payout 2200/1
		Automatic Early Redemption Payout 2200/2
		Automatic Early Redemption Payout 2210/1
		Automatic Early Redemption Payout 2210/2
		SPS Automatic Early Redemption Payout
		Issue Specific Summary
		See Element C.8 above for the rights attaching to the Securities.
		[If the Securities are Certificates, insert:
		Final Redemption
		Unless previously redeemed or purchased and cancelled, each Security entitles its holder to receive from the Issuer on the Redemption Date [Insert in the case of cash settled Certificates: a Cash Settlement Amount equal to:][Insert in the case of physically settled Certificates: the Entitlement, being the quantity of [specify relevant assets] (the "Relevant Assets") equal to:]]
		[If the Securities are Warrants, insert:
		Exercise and Settlement
		Each Security entitles its holder, upon due exercise, to receive from the Issuer

Element	Title	
Element	Title	on the Settlement Date [Insert in the case of cash settled Warrants: a Cash Settlement Amount equal to:][Insert in the case of physically settled Warrants: the Entitlement, being the quantity of [specify relevant assets] (the "Relevant Assets") equal to:]]
		Final Payouts
		ETS Final Payouts
		[ETS Final Payout 1250/4]
		(Description and formula to be inserted)
		[ETS Final Payout 1320/1]
		(Description and formula to be inserted)
		[ETS Final Payout 2100]
		(Description and formula to be inserted)
		[ETS Final Payout 2200/1]
		(Description and formula to be inserted)
		[ETS Final Payout 2200/2]
		(Description and formula to be inserted)
		[ETS Final Payout 2210]
		(Description and formula to be inserted)
		[ETS Final Payout 2300]
		(Description and formula to be inserted)
		[SPS Final Payout 3000 – Reverse Convertible Securities]
		(Description and formula to be inserted)
		[SPS Final Payout 3001 – Vanilla Call Securities]
		(Description and formula to be inserted)
		Entitlement Amount
		[Rounding and Residual Amount
		The Entitlement Amount will be rounded down to the nearest unit of each Relevant Asset capable of being delivered and in lieu thereof the Issuer will pay an amount equal to the Rounding and Residual Amount.]
		Automatic Early Redemption/Exercise

Element	Title	
		[Insert if Delivery of Worst-Performing Underlying or Delivery of Best- Performing Underlying is specified:
		[If the Securities are Certificates, insert: Automatic Early Redemption]/[If the Securities are Warrants, insert: Automatic Early Expiration]
		If [on any [Automatic Early Redemption Valuation Date][Automatic Early Expiration Valuation Date]][in respect of an [Automatic Early Redemption Valuation Period][Automatic Early Expiration Valuation Period] an [Automatic Early Redemption Event] [Automatic Early Expiration Event] occurs, the Securities will be [redeemed early] [cancelled] at [the Automatic Early Redemption Amount] [Automatic Early Expiration Payout Amount] on the [Automatic Early Redemption Date] [Automatic Early Expiration Date].
		[Insert in the case of Certificates: The Automatic Early Redemption Amount will be [equal to the product of [●] (the "Notional Amount") and [●] (the "AER Rate")]/[an amount equal to:]]
		[Insert in the case of Warrants: The Automatic Early Expiration Payout Amount will be equal to:]
		Automatic Early Redemption Payouts
		[Automatic Early Redemption Payout 2200/1]
		(Description and formula to be inserted)
		[Automatic Early Redemption Payout 2200/2]
		(Description and formula to be inserted)]
		[Automatic Early Redemption Payout 2210/1]
		(Description and formula to be inserted)
		[Automatic Early Redemption Payout 2210/2]
		(Description and formula to be inserted)
		[SPS Automatic Early Redemption Payout]
		(Description and formula to be inserted)
		[["Automatic Early Redemption Event"]["Automatic Early Expiration Event"] means the [insert in the case of a single Underlying: Underlying Reference Level][insert in the case of a Basket of Underlying References: the Basket Price] is [greater than][greater than or equal to][less than][less than or equal to] [insert Level][that at the Observation Time(s) on an Automatic Early Redemption Valuation Date the Observation Price is [less than or equal to][greater than or equal to] the applicable Security Threshold].
		[["Automatic Early Redemption Valuation Date"]/["Automatic Early

Element	Title	
		Expiration Valuation Date"] means [●], subject to adjustment.]
		[["Automatic Early Redemption Date"]/["Automatic Early Expiration Date"] means [●], subject to adjustment.]]
C.19	Final reference price of the Underlying	Where the amount payable or assets deliverable on redemption or settlement of the Securities is determined by reference to one or more Underlying Reference, the final reference price of the Underlying Reference will be determined in accordance with the valuation mechanics set out in Element C.18 above.
		Issue Specific Summary  [Not applicable, there is no final reference price of the Underlying.] [The final reference price of the underlying will be determined in accordance with the valuation mechanics set out in Element C.18 above]
C.20	Underlying Reference	One or more index, share, global depositary receipt ("GDR"), American depositary receipt ("ADR"), debt instrument, commodity and/or commodity index, currency, or futures contract.
		The Underlying Reference(s) in relation to a Tranche of Securities will be specified in the applicable Final Terms. The applicable Final Terms will specify where information on the Underlying Reference(s) can be obtained.
		Issue Specific Summary
		[Not applicable, there is no underlying]
		[The Underlying Reference specified in Element C.9 above. Information on the Underlying Reference can be obtained from [●].]

Section D - Risks

Element	Title	
D.2	Key risks regarding the Issuer [and the Guarantor]	Prospective purchasers of Securities issued under this Base Prospectus should be experienced with respect to options and options transactions and should understand the risks of transactions involving the Securities. An investment in Securities presents certain risks that should be taken into account before any investment decision is made. Certain risks may affect the Issuer's ability to fulfil its obligations under the Securities or the Guarantor's ability to perform its obligations under the Guarantee (in the case of Securities issued by BNPP B.V.), some of which are beyond its control. In particular, the Issuer (and the Guarantor, in the case of Securities issued by BNPP B.V.), together with the BNPP Group, are exposed to the risks associated with its activities, as described below:
		In relation to the Issuer
		In respect of BNPP B.V.:
		The main risks described above in relation to BNPP also represent the main risks for BNPP B.V., either as an individual entity or a company in the BNPP Group.
		Dependency Risk
		BNPP B.V. is an operating company. The assets of BNPP B.V. consist of the obligations of other BNPP Group entities. The ability of BNPP B.V. to meet its own obligations will depend on the ability of other BNPP Group entities to fulfil their obligations. In respect of securities it issues, the ability of BNPP B.V. to meet its obligations under such securities depends on the receipt by it of payments under certain hedging agreements that it enters with other BNPP Group entities. Consequently, Holders of BNPP B.V. securities will, subject to the provisions of the Guarantee issued by BNPP, be exposed to the ability of BNP Group entities to perform their obligations under such hedging agreements.
		Credit Risk
		BNPP B.V. has significant concentration of credit risks as all OTC contracts, option and swap agreements are acquired from its parent company and other BNPP Group entities and such credit risks amount to EUR 43.0 billion as at 31 December 2015.
		Liquidity Risk
		BNPP B.V. has significant liquidity risk exposure. To mitigate this exposure, BNPP B.V. entered into netting agreements with its parent company and other BNPP Group entities. The remaining risk amounts to EUR 7.5 million as at 31 December 2015.

Element	Title	
		In relation to the Issuer / Guarantor
		In respect of BNPP:
		There are certain factors that may affect BNPP's ability to fulfil its obligations under the Securities issued under this Base Prospectus [and the Guarantor's obligations under the Guarantee].
		Eleven main categories of risk are inherent in BNPP's activities:
		(1) Credit Risk - Credit risk is the potential that a bank borrower or counterparty will fail to meet its obligations in accordance with agreed terms. The probability of default and the expected recovery on the loan or receivable in the event of default are key components of the credit quality assessment;
		(2) Counterparty Credit Risk - Counterparty credit risk is the credit risk embedded in payment or transactions between counterparties. Those transactions include bilateral contracts such as over-the-counter (OTC) derivatives contracts which potentially expose the Bank to the risk of counterparty default, as well as contracts settled through clearing houses. The amount of this risk may vary over time in line with changing market parameters which then impacts the replacement value of the relevant transactions or portfolio;
		(3) Securitisation - Securitisation means a transaction or scheme, whereby the credit risk associated with an exposure or pool of exposures is tranched, having the following characteristics:
		<ul> <li>payments made in the transaction or scheme are dependent upon the performance of the exposure or pool of exposures;</li> </ul>
		• the subordination of tranches determines the distribution of losses during the life of the risk transfer.
		Any commitment (including derivatives and liquidity lines) granted to a securitisation operation must be treated as a securitisation exposure. Most of these commitments are held in the prudential banking book;
		(4) Market <i>Risk</i> - Market risk is the risk of incurring a loss of value due to adverse trends in market prices or parameters, whether directly observable or not.
		Observable market parameters include, but are not limited to, exchange rates, prices of securities and commodities (whether listed or obtained by reference to a similar asset), prices of derivatives, and other parameters that can be directly inferred from them, such as interest rates, credit spreads, volatilities and implied correlations or

Element	Title	
		other similar parameters.
		Non-observable factors are those based on working assumptions such as parameters contained in models or based on statistical or economic analyses, non-ascertainable in the market.
		In fixed income trading books, credit instruments are valued on the basis of bond yields and credit spreads, which represent market parameters in the same way as interest rates or foreign exchange rates. The credit risk arising on the issuer of the debt instrument is therefore a component of market risk known as issuer risk.
		Liquidity is an important component of market risk. In times of limited or no liquidity, instruments or goods may not be tradable or may not be tradable at their estimated value. This may arise, for example, due to low transaction volumes, legal restrictions or a strong imbalance between demand and supply for certain assets.
		The market risk related to banking activities encompasses the risk of loss on equity holdings on the one hand, and the interest rate and foreign exchange risks stemming from banking intermediation activities on the other hand;
		(5) Operational Risk - Operational risk is the risk of incurring a loss due to inadequate or failed internal processes, or due to external events, whether deliberate, accidental or natural occurrences. Management of operational risk is based on an analysis of the "cause – event – effect" chain.
		Internal processes giving rise to operational risk may involve employees and/or IT systems. External events include, but are not limited to floods, fire, earthquakes and terrorist attacks. Credit or market events such as default or fluctuations in value do not fall within the scope of operational risk.
		Operational risk encompasses fraud, human resources risks, legal risks, non-compliance risks, tax risks, information system risks, conduct risks (risks related to the provision of inappropriate financial services), risk related to failures in operating processes, including loan procedures or model risks, as well as any potential financial implications resulting from the management of reputation risks;
		(6) Compliance and Reputation Risk - Compliance risk as defined in French regulations as the risk of legal, administrative or disciplinary sanctions, of significant financial loss or reputational damage that a bank may suffer as a result of failure to comply with national or European laws and regulations, codes of conduct and standards of good practice applicable to banking and financial activities, or instructions given by an executive body, particularly in application of guidelines issued by a supervisory body.

Element	Title	
		By definition, this risk is a sub-category of operational risk. However, as certain implications of compliance risk involve more than a purely financial loss and may actually damage the institution's reputation, the Bank treats compliance risk separately.
		Reputation risk is the risk of damaging the trust placed in a corporation by its customers, counterparties, suppliers, employees, shareholders, supervisors and any other stakeholder whose trust is an essential condition for the corporation to carry out its day-to-day operations.
		Reputation risk is primarily contingent on all the other risks borne by the Bank;
		(7) Concentration Risk - Concentration risk and its corollary, diversification effects, are embedded within each risk, especially for credit, market and operational risks using the correlation parameters taken into account by the corresponding risk models.
		It is assessed at consolidated Group level and at financial conglomerate level;
		(8) Banking Book Interest Rate Risk - Banking book interest rate risk is the risk of incurring losses as a result of mismatches in interest rates, maturities and nature between assets and liabilities. For banking activities, this risk arises in non-trading portfolios and primarily relates to global interest rate risk;
		(9) Strategic and Business Risks - Strategic risk is the risk that the Bank's share price may fall because of its strategic decisions.
		Business risk is the risk of incurring an operating loss due to a change in the economic environment leading to a decline in revenue coupled with insufficient cost-elasticity.
		These two types of risk are monitored by the Board of directors;
		(10) <i>Liquidity Risk</i> - In accordance with regulations, the liquidity risk is defined <i>as</i> the risk that a bank will be unable to honour its commitments or unwind or settle a position due to the situation on the market or idiosyncratic factors, within a given time frame and at a reasonable price or cost; and
		(11) <i>Insurance Underwriting Risk</i> - Insurance underwriting risk corresponds to the risk of a financial loss caused by an adverse trend in insurance claims. Depending on the type of insurance business (life, personal risk or annuities), this risk may be statistical, macroeconomic or behavioural, or may be related to public health issues or natural disasters. It is not the main risk factor arising in the life insurance business, where financial risks are predominant.

Element	Title	
		(a) Difficult market and economic conditions have had and may continue to have a material adverse effect on the operating environment for financial institutions and hence on BNPP's financial condition, results of operations and cost of risk.
		(b) Due to the geographic scope of its activities, BNPP may be vulnerable to country or regional-specific political, macroeconomic and financial environments or circumstances.
		(c) BNPP's access to and cost of funding could be adversely affected by a resurgence of financial crises, worsening economic conditions, rating downgrades, increases in credit spreads or other factors.
		(d) Significant interest rate changes could adversely affect BNPP's revenues or profitability.
		(e) The prolonged low interest rate environment carries inherent systemic risks.
		(f) The soundness and conduct of other financial institutions and marke participants could adversely affect BNPP.
		(g) BNPP may incur significant losses on its trading and investmen activities due to market fluctuations and volatility.
		(h) BNPP may generate lower revenues from brokerage and other commission and fee-based businesses during market downturns.
		<ul> <li>(i) Protracted market declines can reduce liquidity in the markets making it harder to sell assets and possibly leading to material losses.</li> </ul>
		(j) Laws and regulations adopted in response to the global financial crisis may materially impact BNPP and the financial and economic environment in which it operates.
		(k) BNPP is subject to extensive and evolving regulatory regimes in the jurisdictions in which it operates.
		<ol> <li>BNPP may incur substantial fines and other administrative and criminal penalties for non-compliance with applicable laws and regulations.</li> </ol>
		(m) There are risks related to the implementation of BNPP's strategic plan.
		(n) BNPP may experience difficulties integrating acquired companies and may be unable to realize the benefits expected from its acquisitions.

Element	Title	
		(o) Intense competition by banking and non-banking operators could adversely affect BNPP's revenues and profitability.
		(p) A substantial increase in new provisions or a shortfall in the level of previously recorded provisions could adversely affect BNPP's results of operations and financial condition.
		(q) BNPP's risk management policies, procedures and methods may leave it exposed to unidentified or unanticipated risks, which could lead to material losses.
		(r) BNPP's hedging strategies may not prevent losses.
		(s) Adjustments to the carrying value of BNPP's securities and derivatives portfolios and BNPP's own debt could have an impact on its net income and shareholders' equity.
		(t) The expected changes in accounting principles relating to financial instruments may have an impact on BNPP's balance sheet and regulatory capital ratios and result in additional costs.
		(u) BNPP's competitive position could be harmed if its reputation is damaged.
		(v) An interruption in or a breach of BNPP's information systems may result in material losses of client or customer information, damage to BNPP's reputation and lead to financial losses.
		(w) Unforeseen external events may disrupt BNPP's operations and cause substantial losses and additional costs.
		Issue Specific Summary
		[Where BNPP B.V. is the Issuer, please insert the above-paragraph(s) related to BNPP B.V. as Issuer and insert the above-paragraph(s) related to BNPP as Guarantor. Where BNPP is the Issuer, please insert the above-paragraph(s) related to BNPP as Issuer and delete the above-paragraph(s) related to BNPP B.V. as Issuer.]
D.3	Key risks regarding the Securities	There are certain factors which are material for the purposes of assessing the market risks associated with Securities issued under the Programme, including that (i) Securities are unsecured obligations, (ii) Securities including leverage involve a higher level of risk and whenever there are losses on such Securities those losses may be higher than those of a similar security which is not leveraged; (iii) Bull and Bear Certificates (ETS Final Payout 2300) are designed for short term trading only because they are valued on the basis of their compounded daily performance; (iv) the trading price of the Securities is affected by a number of factors including, but not limited to, (in respect of Securities linked to an Underlying Reference) the price of the relevant

Element	Title	
		Underlying Reference(s), time to expiration or redemption and volatility and
		such factors mean that the trading price of the Securities may be below the
		Final Redemption Amount or Cash Settlement Amount or value of the
		Entitlement, (v) exposure to the Underlying Reference in many cases will be
		achieved by the relevant Issuer entering into hedging arrangements and, in respect of Securities linked to an Underlying Reference, potential investors are
		exposed to the performance of these hedging arrangements and events that may
		affect the hedging arrangements and consequently the occurrence of any of
		these events may affect the value of the Securities, (vi) that the Securities may
		have a minimum trading amount and if, following the transfer of any
		Securities, a Holder holds fewer Securities than the specified minimum trading
		amount, such Holder will not be permitted to transfer their remaining
		Securities prior to expiration or redemption, as applicable, without first
		purchasing enough additional Securities in order to hold the minimum trading
		amount, (vii) limitations on the exercise of Warrants may mean that a Holder is not able to exercise all the Warrants that it desires to exercise on a particular
		date where the Issuer has the option to limit the number of Warrants
		exercisable on any date or may be required to sell or purchase Warrants
		(incurring transaction costs in each case) in order to realise its investment
		where a minimum number of Warrants must be exercised, (viii) in the case of
		Warrants, changes in the Cash Settlement Amount during the time lag between
		a Holder giving instructions to exercise and determination of the Cash
		Settlement Amount could decrease the Cash Settlement Amount, (ix) if so indicated in the Final Terms the Issuer may, in good faith and in a
		commercially reasonable manner, elect to vary the settlement of the Securities,
		(x) Open End Certificates and OET Certificates do not have any pre-
		determined maturity and may be redeemed on any date determined by the
		relevant Issuer, acting in good faith and in a commercially reasonable manner
		and investment in such Open End Certificates and OET Certificates entails
		additional risks compared with other Certificates due to the fact that the
		redemption date cannot be determined by the investor, (xi) settlement may be
		postponed following the occurrence or existence of a Settlement Disruption Event and, in these circumstances, the Issuer may pay a Disruption Cash
		Settlement Price (which may be less than the fair market value of the
		Entitlement) in lieu of delivering the Entitlement, (xii) the occurrence of an
		additional disruption event or optional additional disruption event may lead to
		an adjustment to the Securities, cancellation (in the case of Warrants) or early
		redemption (in the case of Certificates) or may result in the amount payable on
		scheduled redemption being different from the amount expected to be paid at
		scheduled redemption and consequently the occurrence of an additional disruption event and/or optional additional disruption event may have an
		adverse effect on the value or liquidity of the Securities, (xiii) expenses and
		taxation may be payable in respect of the Securities, (xiv) the Securities may
		be cancelled (in the case of Warrants) or redeemed (in the case of Certificates)
		in the case of illegality or impracticability and such cancellation or redemption
		may result in an investor not realising a return on an investment in the
		Securities, (xv) the meetings of Holders provisions permit defined majorities to
	I	bind all Holders, (xvi) any judicial decision or change to an administrative

Element	Title	
		practice or change to French law, as applicable, after the date of the Base Prospectus could materially adversely impact the value of any Securities affected by it, (xvii) a reduction in the rating, if any, accorded to outstanding debt securities of the Issuer or Guarantor (if applicable) by a credit rating agency could result in a reduction in the trading value of the Securities, (xviii) certain conflicts of interest may arise (see Element E.4 below), (xix), the only means through which a Holder can realise value from the Security prior to its Exercise Date, Maturity Date or Redemption Date, as applicable, is to sell it at its then market price in an available secondary market and that there may be no secondary market for the Securities (which could mean that an investor has to exercise or wait until redemption of the Securities to realise a greater value than its trading value), (xx) an active secondary market may never be established or may be illiquid and this may adversely affect the value at which an investor may sell its Securities (investors may suffer a partial or total loss of the amount of their investment). For certain issues of Securities, BNP Paribas Arbitrage S.N.C. is required to act as market-maker. In those circumstances, BNP Paribas Arbitrage S.N.C. will endeavour to maintain a secondary market throughout the life of the Securities, subject to normal market conditions and will submit bid and offer prices to the market. The spread between bid and offer prices may change during the life of the Securities. However, during certain periods, it may be difficult, impractical or impossible for BNP Paribas Arbitrage S.N.C. to quote bid and offer prices, and during such periods, it may be difficult, impracticable or impossible to buy or sell these Securities. This may, for example, be due to adverse market conditions, volatile prices or large price fluctuations, a large marketplace being closed or restricted or experiencing technical problems such as an IT system failure or network disruption. In certa
		In addition, there are specific risks in relation to Securities which are linked to an Underlying Reference (including Hybrid Securities) and an investment in such Securities will entail significant risks not associated with an investment in a conventional debt security. Risk factors in relation to Underlying Reference linked Securities include: (i) in the case of Index Securities, exposure to one or more index, adjustment events and market disruption or failure to open of an exchange which may have an adverse effect on the value and liquidity of the Securities, (ii) in the case of Share Securities, exposure to one or more share, similar market risks to a direct equity investment, global depositary receipt ("GDR") or American depositary receipt ("ADR"), potential adjustment events

Element	Title	
		or extraordinary events affecting shares and market disruption or failure to open of an exchange which may have an adverse effect on the value and liquidity of the Securities, (iii) in the case of Debt Securities, exposure to a debt instrument, similar market risks to a direct debt instrument investment and market disruption, (iv) in the case of Debt Securities or Index Securities where Futures Price Valuation is applicable, exposure to a futures or options contract relating to a synthetic debt instrument (in the case of Debt Securities) or an index (in the case of Index Securities), similar market risks to a direct investment in such futures or options contract and market disruption, (v) in the case of Commodity Securities, exposure to one or more commodity and/or commodity index, similar market risks to a direct commodity investment, market disruption and adjustment events which may have an adverse effect on the value or liquidity of the Securities, delays to the determination of the final level of a commodity index resulting in delays to the payment of the Cash Settlement Amount, Redemption Amount, Final Redemption Amount, as applicable, (vi) in the case of Currency Securities, exposure to a currency, similar market risks to a direct currency investment and market disruption, (vii) in the case of Futures Securities, exposure to a futures contract, similar market risks to a direct futures contract investment, market disruption or failure to open of an exchange which may have an adverse effect on the value and liquidity of the Securities and (viii) that unless otherwise specified in the applicable Final Terms the Issuer will not provide post-issuance information in relation to the Underlying Reference.
		Furthermore there are specific risks in relation to Securities linked to an Underlying Reference from an emerging or developing market (including, without limitation, risks associated with political and economic uncertainty, adverse governmental policies, restrictions on foreign investment and currency convertibility, currency exchange rate fluctuations, possible lower levels of disclosure and regulation and uncertainties as to status, interpretation and applicable of laws, increased custodian costs and administrative difficulties and higher probability of the occurrence of a disruption or adjustment event). Securities traded in emerging or developing countries tend to be less liquid and the prices of such securities more volatile.
		In certain circumstances Holders may lose the entire value of their investment.
		In respect of an issue of Securities, further risks relevant to such Securities which are set out in the "Risk Factors" section of the Base Prospectus may be summarised in the relevant issue specific summary annexed to the applicable Final Terms.
		Issue Specific Summary
		[[There are certain factors which are material for the purposes of assessing the market risks associated with Securities issued under the Programme, including that Securities are unsecured obligations, [Securities including leverage involve a higher level of risk and whenever there are losses on such Securities those losses may be higher than those of a similar security which is not leveraged,]

Element	Title	
		[Bull and Bear Certificates (ETS Final Payout 2300) are designed for short
		term trading only because they are valued on the basis of their compounded
		daily performance,] [the trading price of the Securities is affected by a number
		of factors including, but not limited to, (in respect of Securities linked to an
		Underlying Reference) the price of the relevant Underlying Reference(s), time
		to expiration or redemption and volatility and such factors mean that the
		trading price of the Securities may be below the Final Redemption Amount or
		Cash Settlement Amount or value of the Entitlement,][exposure to the
		Underlying Reference in many cases will be achieved by the relevant Issuer entering into hedging arrangements and, in respect of Securities linked to an
		Underlying Reference, potential investors are exposed to the performance of
		these hedging arrangements and events that may affect the hedging
		arrangements and consequently the occurrence of any of these events may
		affect the value of the Securities,][that the Securities may have a minimum
		trading amount and if, following the transfer of any Securities, a Holder holds
		fewer Securities than the specified minimum trading amount, such Holder will
		not be permitted to transfer their remaining Securities prior to expiration or
		redemption, as applicable, without first purchasing enough additional
		Securities in order to hold the minimum trading amount,][limitations on the
		exercise of Warrants may mean that a Holder is not able to exercise all the
		Warrants that it desires to exercise on a particular date where the Issuer has the
		option to limit the number of Warrants exercisable on any date or may be required to sell or purchase Warrants (incurring transaction costs in each case)
		in order to realise its investment where a minimum number of Warrants must
		be exercised,][in the case of Warrants, changes in the Cash Settlement Amount
		during the time lag between a Holder giving instructions to exercise and
		determination of the Cash Settlement Amount could decrease the Cash
		Settlement Amount,][if so indicated in the Final Terms the Issuer may, in good
		faith and in a commercially reasonable manner, elect to vary the settlement of
		the Securities,][Open End Certificates and OET Certificates do not have any
		pre-determined maturity and may be redeemed on any date determined by the relevant Issuer, acting in good faith and in a commercially reasonable manner
		and investment in such Open End Certificates and OET Certificates entails
		additional risks compared with other Certificates due to the fact that the
		redemption date cannot be determined by the investor,][settlement may be
		postponed following the occurrence or existence of a Settlement Disruption
		Event and, in these circumstances, the Issuer may pay a Disruption Cash
		Settlement Price (which may be less than the fair market value of the
		Entitlement, in lieu of delivering the Entitlement,][the occurrence of an
		additional disruption event or optional additional disruption event may lead to
		an adjustment to the Securities, cancellation (in the case of Warrants) or early redemption (in the case of Certificates) or may result in the amount payable on
		scheduled redemption being different from the amount expected to be paid at
		scheduled redemption and consequently the occurrence of an additional
		disruption event and/or optional additional disruption event may have an
		adverse effect on the value or liquidity of the Securities,][expenses and
		taxation may be payable in respect of the Securities,][the Securities may be

Element	Title	
Element	Title	cancelled (in the case of Warrants) or redeemed (in the case of Certificates) in
		the case of illegality or impracticability and such cancellation or redemption
		may result in an investor not realising a return on an investment in the
		Securities,][the meetings of Holders provisions permit defined majorities to
		bind all Holders,][any judicial decision or change to an administrative practice
		or change to French law, as applicable, after the date of the Base Prospectus could materially adversely impact the value of any Securities affected by it,][a
		reduction in the rating, if any, accorded to outstanding debt securities of the
		Issuer or Guarantor (if applicable) by a credit rating agency could result in a
		reduction in the trading value of the Securities,][ certain conflicts of interest may arise (see Element E.4 below),][the only means through which a Holder
		can realise value from the Security prior to its Exercise Date, Maturity Date or
		Redemption Date, as applicable, is to sell it at its then market price in an
		available secondary market and that there may be no secondary market for the
		Securities (which could mean that an investor has to exercise or wait until
		redemption of the Securities to realise a greater value than its trading value)][,
		an active secondary market may never be established or may be illiquid and
		this may adversely affect the value at which an investor may sell its Securities (investors may suffer a partial or total loss of the amount of their investment)].
		[BNP Paribas Arbitrage S.N.C. is required to act as market-maker in respect of
		the Securities. BNP Paribas Arbitrage S.N.C. will endeavour to maintain a
		secondary market throughout the life of the Securities, subject to normal
		market conditions and will submit bid and offer prices to the market. The
		spread between bid and offer prices may change during the life of the
		Securities. However, during certain periods, it may be difficult, impractical or
		impossible for BNP Paribas Arbitrage S.N.C. to quote bid and offer prices, and during such periods, it may be difficult, impracticable or impossible to buy or
		sell these Securities. This may, for example, be due to adverse market
		conditions, volatile prices or large price fluctuations, a large marketplace being
		closed or restricted or experiencing technical problems such as an IT system
		failure or network disruption.] [At the commencement of the offer period, the
		[Knock-in Level] [Knock-out Level] will not be known but the Final Terms
		will specify an indicative range. Prospective investors are required to make
		their decision to purchase the Securities on the basis of that indicative range
		prior to the actual [Knock-in Level][Knock-out Level] which will apply to the Securities being notified to them. Notice of the actual rate, level or percentage,
		as applicable, will be published in the same manner as the publication of the
		Final Terms.]
		In addition, there are specific risks in relation to Securities which are linked to
		an Underlying Reference (including Hybrid Securities) and an investment in
		such Securities will entail significant risks not associated with an investment in
		a conventional debt security. Risk factors in relation to Underlying Reference
		linked Securities include: [Insert in the case of Index Securities: exposure to
		one or more index, adjustment events and market disruption or failure to open of an exchange which may have an adverse effect on the value and liquidity of the Securities][Insert in the case of Share Securities: exposure to one or more share, similar market risks to a direct equity investment, global depositary

Element	Title	
		receipt ("GDR") or American depositary receipt ("ADR"), potential adjustment events or extraordinary events affecting shares and market disruption or failure to open of an exchange which may have an adverse effect on the value and liquidity of the Securities] [Insert in the case of Debt Securities: exposure to a debt instrument, similar market risks to a direct debt instrument investment and market disruption][Insert in the case of Debt Securities or Index Securities where Futures Price Valuation is applicable: exposure to a futures or options contract relating to [Insert in the case of Debt Securities: a synthetic debt instrument] [Insert in the case of Commodity Securities: exposure to one or more commodity and/or commodity index, similar market risks to a direct commodity investment, market disruption and adjustment events which may have an adverse effect on the value or liquidity of the Securities, delays to the determination of the final level of a commodity index resulting in delays to the payment of the Cash Settlement Amount, Redemption Amount, Final Redemption Amount, as applicable][Insert in the case of Currency Securities: exposure to a currency, similar market risks to a direct currency investment and market disruption][Insert in the case of Futures Securities: exposure to a futures contract, similar market risks to a direct futures contract investment, market disruption or failure to open of an exchange which may have an adverse effect on the value and liquidity of the Securities]. Unless otherwise specified in the applicable Final Terms the Issuer will not provide post-issuance information in relation to the Underlying Reference.
		[Furthermore there are specific risks in relation to Securities linked to an Underlying Reference from an emerging or developing market (including, without limitation, risks associated with political and economic uncertainty, adverse governmental policies, restrictions on foreign investment and currency convertibility, currency exchange rate fluctuations, possible lower levels of disclosure and regulation and uncertainties as to status, interpretation and applicable of laws, increased custodian costs and administrative difficulties and higher probability of the occurrence of a disruption or adjustment event). Securities traded in emerging or developing countries tend to be less liquid and the prices of such securities more volatile.]  [In certain circumstances Holders may lose the entire value of their investment.]  [Summarise any further risks from the Risk Factors section of the Base Prospectus relevant to a specific issue of Securities.]

Element	Title	
		See Element D.3 above.
D.6	Risk warning	See Element D.5 above.
		In the event of the insolvency of an Issuer or if it is otherwise unable or unwilling to repay the Securities when repayment falls due, an investor may lose all or part of his investment in the Securities. If the Securities are guaranteed and the Guarantor is unable or unwilling to meet its obligations under the Guarantee when due, an investor may lose all or part of his investment in the Securities. In addition, in the case of Securities linked to an Underlying Reference, investors may lose all or part of their investment in the
		Securities as a result of the terms and conditions of those Securities.
		Issue Specific Summary
		[See Element D.3 above.]
		In the event of the insolvency of the Issuer or if it is otherwise unable or unwilling to repay the Securities when repayment falls due, an investor may lose all or part of his investment in the Securities.
		[Insert where BNPP B.V. is the Issuer: If the Guarantor is unable or unwilling to meet its obligations under the Guarantee when due, an investor may lose all or part of his investment in the Securities.]
		[In the case of Securities which are not principal protected insert: In addition, investors may lose all or part of their investment in the Securities as a result of the terms and conditions of the Securities.]

# Section E - Offer

Element	Title	
E.2b	Reasons for the offer and use of proceeds	The net proceeds from the issue of the Securities will become part of the general funds of the Issuer. Such proceeds may be used to maintain positions in options or futures contracts or other hedging instruments.
		Issue Specific Summary
		[The net proceeds from the issue of the Securities will become part of the general funds of the Issuer. Such proceeds may be used to maintain positions in options or futures contracts or other hedging instruments.] / [●].
E.3	Terms and conditions of	Under the programme, the Securities may be offered to the public in a Non-exempt Offer in Belgium, France, Luxembourg and the Netherlands.
	the offer	The terms and conditions of each offer of Securities will be determined by agreement between the Issuer and the relevant Managers at the time of issue and specified in the applicable Final Terms. An Investor intending to acquire or acquiring any Securities in a Non-exempt Offer from an Authorised Offeror will do so, and offers and sales of such Securities to an Investor by such Authorised Offeror will be made, in accordance with any terms and other arrangements in place between such Authorised Offeror and such Investor including as to price, allocations and settlement arrangements.
		Issue Specific Summary
		[This issue of Securities is being offered in a Non-exempt Offer in [specify particular country/ies].]
		The issue price of the Securities is [●] per cent. of their nominal amount.
E.4	Interest of natural and legal persons involved in the issue/offer	The relevant Managers may be paid fees in relation to any issue of Securities under the Programme. Any such Manager and its affiliates may also have engaged, and may in the future engage, in investment banking and/or commercial banking transactions with, and may perform other services for, the Issuer and the Guarantor (if any) and their affiliates in the ordinary course of business.
		Various entities within the BNPP Group (including the Issuers and Guarantor) and Affiliates may undertake different roles in connection with the Securities, including Issuer of the Securities, Calculation Agent of the Securities, issuer, sponsor or calculation agent of the Underlying Reference(s) and may also engage in trading activities (including hedging activities) relating to the Underlying Reference and other instruments or derivative products based on or relating to the Underlying Reference which may give rise to potential conflicts of interest.
		The Calculation Agent may be an Affiliate of the relevant Issuer or Guarantor (if any) and potential conflicts of interest may exist between the Calculation Agent and holders of the Securities.
		The Issuers, Guarantor and their Affiliates may also issue other derivative

Element	Title	
		instruments in respect of the Underlying Reference and may act as underwriter in connection with future offerings of shares or other securities relating to an issue of Securities or may act as financial adviser to certain companies or companies whose shares or other securities are included in a basket or in a commercial banking capacity for such companies.
		Issue Specific Summary
		[The Managers will be paid aggregate commissions equal to [•] per cent. of the [nominal amount] [issue price] of the Securities.] [Any Manager and its affiliates may also have engaged, and may in the future engage, in investment banking and/or commercial banking transactions with, and may perform other services for, the Issuer [and the Guarantor] and [its/their] affiliates in the ordinary course of business.]  [Other than as mentioned above,[ and save for [specify any other interest that is material],] so far as the Issuer is aware, no person involved in the issue of the Securities has an interest material to the offer, including conflicting
		interests.]]
E.7	Expenses charged to the investor by the Issuer	It is not anticipated that the Issuer will charge any expenses to investors in connection with any issue of Securities under the Programme.  *Issue Specific Summary**
		No expenses are being charged to an investor by the Issuer.

#### RISK FACTORS

Prospective purchasers of the Securities offered hereby should consider carefully, among other things and in light of their financial circumstances and investment objectives, all of the information in this Base Prospectus and, in particular, the risk factors set forth below (which each Issuer, in its reasonable opinion, believes represents or may represent the risk factors known to it which may affect such Issuer's ability to fulfil its obligations under the Securities) in making an investment decision. Investors may lose the value of their entire investment in certain circumstances.

Terms used in this section and not otherwise defined have the meanings given to them in the relevant Conditions.

### Risks Relating to BNPP and its Industry

See Chapter 5 ("Risks and Capital Adequacy", except pages 249 to 269) of the BNPP 2015 Registration Document (as defined below), which is incorporated by reference in this Base Prospectus and which discloses all material risks relating to BNPP's ability to fulfil its obligations under the Securities.

### Risk Factor Relating to BNPP B.V.

The main risks described above in relation to BNPP also represent the main risks for BNPP B.V., either as an individual entity or a company of the BNPP Group.

### Dependency Risk

BNPP B.V. is an operating company. The assets of BNPP B.V. consist of the obligations of other BNPP Group entities. The ability of BNPP B.V. to meet its own obligations will depend on the ability of other BNPP Group entities to fulfil their obligations. In respect of securities it issues, the ability of BNPP B.V. to meet its obligations under such securities depends on the receipt by it of payments under certain hedging agreements that it enters with other BNPP Group entities. Consequently, Holders of securities issued by BNPP B.V. will, subject to the provisions of the Guarantee issued by BNPP, be exposed to the ability of BNP Group entities to perform their obligations under such hedging agreements.

### Credit risk

BNPP B.V. has significant concentration of credit risks as all OTC contracts, option and swap agreements are acquired from its parent company and other BNPP Group entities and such credit risks amount to EUR 43.0 billion as at 31 December 2015.

### Liquidity risk

BNPP B.V. has significant liquidity risk exposure. To mitigate this exposure, BNPP B.V. entered into netting agreements with its parent company and other BNPP Group entities. The remaining risk amounts to EUR 7.5 million as at 31 December 2015.

### RISK FACTORS RELATING TO SECURITIES

## 1. General

The Securities involve a high degree of risk, which may include (in addition to the risks relating to the Issuer (including the default risk) and Guarantor's (if any) ability to fulfil their obligations under the Securities to investors) price risks associated with the Underlying Reference (as defined below), among others, interest rate, foreign exchange, inflation, correlation, time value and political risks. Prospective

purchasers of Securities should recognise that their Securities may expire worthless or be redeemed for no value. Purchasers should be prepared to sustain a total loss of the purchase price of their Securities. See "Certain Factors Affecting the Value and Trading Price of Securities" below. Prospective purchasers of Securities should be experienced with respect to options and option transactions, should understand the risks of transactions involving the relevant Securities and should reach an investment decision only after careful consideration, with their advisers, of the suitability of such Securities in light of their particular financial circumstances, the information set forth herein and the information regarding the relevant Securities and the particular underlying index (or basket of indices), share, GDR or ADR (or basket of shares, GDRs and/or ADRs), debt instrument (or baskets of debt instruments) commodity or commodity index (or basket of commodities and/or commodity indices), currency (or basket of currencies), futures contracts (or basket of futures contracts), as specified in the applicable Final Terms (such reference being the "Underlying Reference").

The exposure to the Underlying Reference in many cases will be achieved by the relevant Issuer entering into hedging arrangements. Potential investors should be aware that under the terms of Underlying Reference linked Securities they are exposed to the performance of these hedging arrangements and the events that may affect these hedging arrangements and consequently the occurrence of any of these events may affect the value of the Securities.

The risk of the loss of some or all of the purchase price of a Security on expiration or redemption means that, in order to recover and realise a return upon his or her investment, a purchaser of a Security must generally be correct about the direction, timing and magnitude of an anticipated change in the value of the Underlying Reference which may be specified in the applicable Final Terms. Assuming all other factors are held constant, the lower the value of a Security and the shorter the remaining term of a Warrant to expiration or a Certificate to redemption, the greater the risk that purchasers of such Securities will lose all or part of their investment. With respect to Certificates or European Style Warrants, the only means through which a Holder can realise value from the Warrant or Certificate, as the case may be, prior to its Exercise Date or Redemption Date in relation to such Warrant or Certificate, as the case may be, is to sell it at its then market price in an available secondary market. See "Possible Illiquidity of the Securities in the Secondary Market" below.

Fluctuations in the value of the relevant index or basket of indices will affect the value of Index Securities. Fluctuations in the price of the relevant share, GDR or ADR or value of the basket of shares, GDRs and/or ADRs will affect the value of Share Securities. Fluctuations in the rates of exchange between the relevant currencies will affect the value of Currency Securities. Fluctuations in the price or yield of the relevant debt instrument or value of the basket of debt instruments will affect the value of Debt Securities. Also, the character of the particular market on which a debt instrument is traded, the absence of last sale information and the limited availability of quotations for such debt instrument may make it difficult for many investors to obtain timely, accurate data for the price or yield of such debt instrument. Fluctuations in the value of the relevant commodity or commodity index or basket of commodities and/or commodity indices will affect the value of Commodity Securities. Fluctuations in the value of the relevant futures contracts or basket of futures contracts will affect the value of the Futures Securities. In the case of Hybrid Securities the Underlying Reference in respect of which is any combination of such indices, shares, GDRs, ADRs, debt instruments, commodities, currencies, futures contracts, underlying interest rate or any other asset class or type, fluctuations in the value of any one or more of such Underlying References will correspondingly affect the value of Hybrid Securities. Purchasers of Securities risk losing their entire investment if the value of the relevant Underlying Reference does not move in the anticipated direction.

Each Issuer may issue several issues of Securities relating to various Underlying References. However, no assurance can be given that the relevant Issuer will issue any Securities other than the Securities to which a particular Final Terms relates. At any given time, the number of Securities outstanding may be substantial. Securities provide opportunities for investment and pose risks to investors as a result of fluctuations in the value of the underlying investment. In general, certain of the risks associated with Warrants are similar to those generally applicable to other options or warrants of private corporate issuers. Securities on shares or debt instruments are priced primarily on the basis of the value of underlying securities, whilst Securities on currencies and commodities are priced primarily on the basis of present and expected values of the reference currency (or basket of currencies) or commodity (or basket of commodities) specified in the applicable Final Terms.

#### Claims Against the Underlying Reference

The Securities do not represent a claim against any Underlying Reference (or any issuer, sponsor, manager or other connected person in respect of an Underlying Reference) and Holders will not have any right of recourse under the Securities to any such Underlying Reference (or any issuer, sponsor, manager or other connected person in respect of an Underlying Reference). The Securities are not in any way sponsored, endorsed or promoted by any issuer, sponsor, manager or other connected person in respect of an Underlying Reference and such entities have no obligation to take into account the consequences of their actions on any Holders.

### Securities are Unsecured Obligations

The Securities are unsubordinated and unsecured obligations of the relevant Issuer and will rank *pari passu* with themselves. Each issue of Securities issued by BNPP B.V. will be guaranteed by BNPP pursuant to the Guarantee. The obligations of BNPP under the Guarantee are unsubordinated and unsecured obligations of BNPP and will rank *pari passu* with all its other present and future unsubordinated and unsecured obligations, subject as may from time to time be mandatory under French law.

### Certain Factors Affecting the Value and Trading Price of Securities

The trading price of the Securities is affected by a number of factors including, but not limited to, the price or level of the relevant Underlying Reference or Underlying References, the time to expiration or redemption of the Securities and the actual or implied volatility and the correlation risk of the relevant Underlying Reference or Underlying References. Such factors may mean that the trading price of the Securities is below the Cash Settlement Amount or the value of the Entitlement, as applicable.

Before exercising (in the case of Warrants) or selling Securities, Holders should carefully consider, among other things, (a) the trading price of the Securities, (b) the value and volatility of the Underlying Reference as specified in the applicable Final Terms, (c) the time remaining to expiration or redemption, as the case may be, (d) in the case of Cash Settled Securities, the probable range of Cash Settlement Amounts, (e) any change(s) in currency exchange rates, (f) the depth of the market or liquidity of the Underlying Reference as specified in the applicable Final Terms and (g) any related transaction costs.

## A Security's purchase price may not reflect its inherent value

Prospective investors in the Securities should be aware that the purchase price of a Security does not necessarily reflect its inherent value. Any difference between a Security's purchase price and its inherent value may be due to a number of different factors including, without limitation, prevailing market conditions and fees, discounts or commissions paid or accorded to the various parties involved

in structuring and/or distributing the Security. For further information prospective investors should refer to the party from whom they are purchasing the Securities. Prospective investors may also wish to seek an independent valuation of Securities prior to their purchase.

### Meetings of Holders

The Terms and Conditions of the Securities contain provisions for calling meetings of Holders to consider matters affecting their interests generally. These provisions permit defined majorities to bind all Holders including Holders who did not attend and vote at the relevant meeting and Holders who voted in a manner contrary to the majority. The holders of the Securities will, in certain circumstances, be grouped for the defence of their common interests in a separate legal entity called "Masse" (as defined in "Condition 9.4 Meetings of Holders").

The Final Redemption Amount, Cash Settlement Amount or the physical delivery of the Entitlement may be less than the Value of an Investment in the Securities

Each Holder may receive a Final Redemption Amount or Cash Settlement Amount, as applicable, and/or physical delivery of the Entitlement the aggregate value of which may be less than the value of the Holder's investment in the relevant Securities. In certain circumstances Holders may lose the entire value of their investment.

## Possible Illiquidity of the Securities in the Secondary Market

It is very difficult to predict the price at which Securities will trade in the secondary market or whether such market will be liquid or illiquid. The Issuer may, but is not obliged to, list Securities on a stock exchange. Also, to the extent Securities of a particular issue are exercised or redeemed, the number of Securities of such issue outstanding will decrease, resulting in a diminished liquidity for the remaining Securities of such issue. A decrease in the liquidity of an issue of Securities may cause, in turn, an increase in the volatility associated with the price of such issue of Securities.

Each Issuer and any manager of an issue of Securities (as applicable to such issue of Securities, each a "Manager") may, but is not so obliged, at any time purchase Securities at any price in the open market or by tender or private offer/treaty. Any Securities so purchased may be held or resold or surrendered for cancellation as further described herein. A Manager may be a market-maker for an issue of Securities but it is not obliged to and may cease to do so at any time. Even if a Manager is a market-maker for an issue of Securities, the secondary market for such Securities may be limited. In addition, Affiliates of each Issuer (including the relevant Manager as referred to above) may purchase Securities at the time of their initial distribution and from time to time thereafter.

For certain issues of Securities, BNP Paribas Arbitrage S.N.C. is required to act as market-maker. In those circumstances, BNP Paribas Arbitrage S.N.C. will endeavour to maintain a secondary market throughout the life of the Securities, subject to normal market conditions and will submit bid and offer prices to the market. The spread between bid and offer prices may change during the life of the Securities. However, during certain periods, it may be difficult, impractical or impossible for BNP Paribas Arbitrage S.N.C. to quote bid and offer prices, and during such periods, it may be difficult, impracticable or impossible to buy or sell these Securities. This may, for example, be due to adverse market conditions, volatile prices or large price fluctuations, a large marketplace being closed or restricted or experiencing technical problems such as an IT system failure or network disruption.

There may be no secondary market for the Securities and to the extent that an issue of Securities is or becomes illiquid, an investor may have to exercise or wait until redemption of such Securities, as applicable, to realise greater value than its then trading value.

## Minimum Trading Amount

Investors should note that the Securities may have a minimum trading amount. In such cases, if, following the transfer of any Securities, a Holder holds fewer Securities than the specified minimum trading amount, such Holder will not be permitted to transfer their remaining Securities prior to expiration or redemption, as applicable, without first purchasing enough additional Securities in order to hold the minimum trading amount.

### Potential Conflicts of Interest

Certain entities within the Group or its affiliates (including, if applicable, any Manager) may also engage in trading activities (including hedging activities) relating to the Underlying Reference or Reference Entity and other instruments or derivative products based on or relating to the Underlying Reference or Reference Entity of any Securities for their proprietary accounts or for other accounts under their management. BNPP B.V., BNPP and their Affiliates (including, if applicable, any Manager) may also issue other derivative instruments in respect of the Underlying Reference. BNPP B.V., BNPP and their Affiliates (including, if applicable, any Manager) may also act as underwriter in connection with future offerings of shares or other securities relating to an issue of Securities or may act as financial adviser to certain companies or companies whose shares or other securities are included in a basket or in a commercial banking capacity for such companies. In addition BNPP B.V., BNPP and their Affiliates (including, if applicable, any Manager) may act in a number of different capacities in relation to an underlying index, including, but not limited to, issuer of the constituents of the index, index sponsor or calculation agent. Such activities could present certain conflicts of interest, could influence the prices of such shares or other securities and could adversely affect the value of such Securities.

Because the Calculation Agent (as defined below) may be an Affiliate of the relevant Issuer or, if applicable, the Guarantor, potential conflicts of interest may exist between the Calculation Agent and holders of the Securities, including with respect to certain determinations and judgments that the Calculation Agent must make, in particular when such determinations are complex. The Calculation Agent is obligated to carry out its duties and functions as Calculation Agent in good faith and using its reasonable judgment however, subject to always acting only within the parameters allowed by the terms and conditions of the Securities, it has no responsibility to take investors' interests into account.

### Certain Considerations Regarding Purchasing Securities as Hedges

Prospective purchasers intending to purchase Securities to hedge against the market risk associated with investing in the Underlying Reference which may be specified in the applicable Final Terms should recognise the complexities of utilising Securities in this manner. For example, the value of the Securities may not exactly correlate with the value of the Underlying Reference which may be specified in the applicable Final Terms. Due to fluctuating supply and demand for the Securities, there is no assurance that their value will correlate with movements of the Underlying Reference which may be specified in the applicable Final Terms. For these reasons, among others, it may not be possible to purchase or liquidate securities in a portfolio at the prices used to calculate the value of any relevant Underlying Reference. In addition, in certain cases, the ability of Holders to use Securities for hedging may be restricted by the provisions of the Securities Act.

### Risk of Leveraged Exposure

Leverage involves the use of a number of financial techniques to increase the exposure to an Underlying Reference, and can therefore magnify both returns and losses. While the use of leverage allows for potential multiples of a return (assuming a return is achieved) when the Underlying

Reference moves in the anticipated direction, it will conversely magnify losses when the Underlying Reference moves against expectations. If the relevant Securities include leverage (such as OET Certificates), potential holders of such Securities should note that these Securities will involve a higher level of risk, and that whenever there are losses such losses may be higher than those of a similar security which is not leveraged. Investors should therefore only invest in leveraged Securities if they fully understand the effects of leverage.

### Credit Ratings may not Reflect all Risks

One or more independent credit rating agencies may assign credit ratings to the Issuer, the Guarantor (if applicable) or the Securities. The ratings may not reflect the potential impact of all risks related to structure, market, additional factors discussed above, and other factors that may affect the value of the Securities. A credit rating is not a recommendation to buy, sell or hold securities and may be revised or withdrawn by the rating agency at any time.

In general, European regulated investors are restricted under Regulation (EC) No. 1060/2009 (as amended) (the "CRA Regulation") from using credit ratings for regulatory purposes, unless such ratings are issued by a credit rating agency established in the EU and registered under the CRA Regulation (and such registration has not been withdrawn or suspended, subject to transactional provisions that apply in certain circumstances whilst the registration application is pending). Such general restriction will also apply in the case of credit ratings issued by non-EU credit rating agencies, unless the relevant credit ratings are endorsed by an EU-registered credit rating agency or the relevant non-EU rating agency is certified in accordance with the CRA Regulation (and such endorsement action or certification, as the case may be, has not been withdrawn or suspended). The list of registered and certified rating agencies published by the European Securities and Markets Authority ("ESMA") on its website in accordance with the CRA Regulation is not conclusive evidence of the status of the relevant rating agency included in such list, as there may be delays between certain supervisory measures being taken against a relevant rating agency and the publication of the updated ESMA list. Certain information with respect to the credit rating agencies and ratings is set out on the cover of this Base Prospectus.

## Effect of Credit Rating Reduction

The value of the Securities is expected to be affected, in part, by investors' general appraisal of the creditworthiness of the relevant Issuer and, if applicable, the Guarantor. Such perceptions are generally influenced by the ratings accorded to the outstanding securities of BNPP B.V. or BNPP by standard statistical rating services, such as Standard & Poor's Credit Market Services France SAS, Fitch France S.A.S., Moody's Investors Service Ltd. and DBRS. A reduction in the rating, if any, accorded to outstanding debt securities of BNPP B.V. or BNPP by one of these rating agencies could result in a reduction in the trading value of the Securities.

### Taxation

Potential purchasers and sellers of Securities should be aware that they may be required to pay stamp or taxes or documentary charges in accordance with the laws and practices of the country where the Securities are transferred and/or any asset(s) are delivered or in other countries.

## The proposed financial transactions tax (FTT)

On 14 February 2013, the European Commission published a proposal (the "Commission's Proposal") for a Directive for a common FTT in Belgium, Germany, Estonia, Greece, Spain, France, Italy, Austria,

Portugal, Slovenia and Slovakia (the "participating Member States"). Estonia has since stated that it will not participate.

The Commission's Proposal has very broad scope and could, if introduced, apply to certain dealings in the Securities (including secondary market transactions) in certain circumstances. Primary market transactions referred to in Article 5(c) of Regulation (EC) No 1287/2006 are exempt.

Under the Commission's Proposal the FTT could apply in certain circumstances to persons both within and outside of the participating Member States. Generally, it would apply to certain dealings in the Securities where at least one party is a financial institution, and at least one party is established in a participating Member State. A financial institution may be, or be deemed to be, "established" in a participating Member State in a broad range of circumstances, including (a) by transacting with a person established in a participating Member State or (b) where the financial instrument which is subject to the dealings is issued in a participating Member State.

However, the FTT proposal remains subject to negotiation between the participating Member States and the scope of any such tax is uncertain. Additional EU Member States may decide to participate.

Prospective holders of the Securities are advised to seek their own professional advice in relation to the FTT.

Hiring Incentives to Restore Employment Act withholding may affect payments on the Securities

The U.S. Hiring Incentives to Restore Employment Act (the "**HIRE Act**") imposes a 30% withholding tax on amounts attributable to U.S. source dividends that are paid or "deemed paid" under certain financial instruments if certain conditions are met. If an Issuer or any withholding agent determines that withholding is required, neither the Issuer nor any withholding agent will be required to pay any additional amounts with respect to amounts so withheld. Prospective investors should refer to the section "*Taxation – Hiring Incentives to Restore Employment Act*."

## EU Resolution and Recovery Directive

On 2 July 2014, Directive 2014/59/EU providing for the establishment of an EU-wide framework for the recovery and resolution of credit institutions and investment firms (the "Bank Recovery and Resolution Directive" or "BRRD") entered into force. The BRRD is designed to provide authorities with a credible set of tools to intervene sufficiently early and quickly in an unsound or failing institution so as to ensure the continuity of the institution's critical financial and economic functions, while minimising the impact of an institution's failure on the economy and financial system.

The BRRD provides that it will be applied by Member States from 1 January 2015, except for the general bail-in tool which is to be applied from 1 January 2016.

The BRRD contains four resolution tools and powers which may be used alone or in combination where the relevant resolution authority considers that (a) an institution is failing or likely to fail, (b) there is no reasonable prospect that any alternative private sector measures would prevent the failure of such institution within a reasonable timeframe, and (c) a resolution action is in the public interest: (i) sale of business —enables resolution authorities to direct the sale of the firm or the whole or part of its business on commercial terms without requiring the consent of the shareholders or complying with the procedural requirements that would otherwise apply; (ii) bridge institution — which enables resolution authorities to transfer all or part of the business of the firm to a "bridgebank" (a public controlled entity holding such business or part of a business with a view to reselling it); (iii) asset separation — which enables resolution authorities to transfer impaired or problem assets to one or more publicly owned

asset management vehicles to allow them to be managed with a view to maximising their value through eventual sale or orderly wind-down (this can be used together with another resolution tool only); and (iv) bail-in – which gives resolution authorities the power to write down certain claims of unsecured creditors of a failing institution and to convert certain unsecured debt claims including Securities to equity (the "general bail-in tool"), which equity could also be subject to any future application of the general bail-in tool.

The BRRD also provides for a Member State as a last resort, after having assessed and exploited the above resolution tools to the maximum extent possible whilst maintaining financial stability, to be able to provide extraordinary public financial support through additional financial stabilisation tools. These consist of the public equity support and temporary public ownership tools. Any such extraordinary financial support must be provided in accordance with the EU state aid framework.

An institution will be considered as failing or likely to fail when: it is, or is likely in the near future to be, in breach of its requirements for continuing authorisation; its assets are, or are likely in the near future to be, less than its liabilities; it is, or is likely in the near future to be, unable to pay its debts as they fall due; or it requires extraordinary public financial support (except in limited circumstances).

The powers set out in the BRRD impact how credit institutions and investment firms are managed as well as, in certain circumstances, the rights of creditors. The impact of the BRRD and its implementing provisions on credit institutions, is currently unclear but its current and future implementation and application to any relevant Issuer and/or the Guarantor or the taking of any action under it could materially affect the activity and financial condition of any relevant Issuer or Guarantor and the value of any Securities.

As a result of the implementation of BRRD, holders of Securities may be subject to write-down or conversion into equity on any application of the general bail-in tool, which may result in such holders losing some or all of their investment. The exercise of any power under the BRRD or any suggestion of such exercise could, therefore, materially adversely affect the rights of holders of Securities, the price or value of their investment in any Securities and/or the ability of the relevant Issuer and/or the Guarantor to satisfy its obligations under any Securities and/or the Guarantee.

# Implementation of BRRD in France

The implementation of the BRRD in France was made by two main texts of legislative nature. Firstly, the banking law dated 26 July 2013 regarding the separation and the regulation of banking activities (Loi de séparation et de régulation des activités bancaires) (as modified by the ordonnance dated 20 February 2014 (Ordonnance portant diverses dispositions d'adaptation de la législation au droit de l'Union européenne en matière financière)) (the "Banking Law") had anticipated the implementation of the BRRD. Secondly, Ordinance no. 2015-1024 dated 20 August 2015 (Ordonnance no 2015-1024 du 20 août 2015 portant diverses dispositions d'adaptation de la législation au droit de l'Union européenne en matière financière) (the "Ordinance") published in the Official Journal on 21 August 2015 has introduced various provisions amending and supplementing the Banking Law to adapt French law to European Union legislation regarding financial matters. Many of the provisions contained in the BRRD were already similar in effect to provisions contained in the Banking Law. Decree no. 2015-1160 dated 17 September 2015 and three orders dated 11 September 2015 (décret et arrêtés) implementing provisions of the Ordinance regarding (i) recovery planning, (ii) resolution planning and (iii) criteria to assess the resolvability of an institution or group, have been published on 20 September 2015 to mostly implement the BRRD in France. The precise changes which will be made by future decree(s) and order(s) remain unknown at this stage.

The impact of the BRRD and its implementing provisions on credit institutions, including BNPP, is currently unclear but its current and future implementation and application to BNPP or the taking of any action under it could materially affect the activity and financial condition of BNPP and the value of any Securities.

The French Code monétaire et financier, as amended by the Ordinance also provides that in exceptional circumstances, where the general bail-in tool is applied, the relevant resolution authority may exclude or partially exclude certain liabilities from the application of the write-down or conversion powers, in particular where: (a) it is not possible to bail-in that liability within a reasonable time; (b) the exclusion is strictly necessary and is proportionate to achieve the continuity of critical functions and core business lines of the institution under resolution; (c) the exclusion is strictly necessary and proportionate to avoid giving rise to widespread contagion, which would severely disrupt the functioning of financial markets, including of financial market infrastructures, in a manner that could cause a serious disturbance to the economy of a Member State of the European Union or of the European Union; or (d) the application of the general bail-in tool to those liabilities would cause a destruction in value such that the losses borne by other creditors would be higher than if those liabilities were excluded from bail-in. Consequently, where the relevant resolution authority decides to exclude or partially exclude an eligible liability or class of eligible liabilities, the level of write down or conversion applied to other eligible liabilities – due to Holders of Securities as the case may be - when not excluded, may be increased to take account of such exclusions. Subsequently, if the losses that would have been borne by those liabilities have not been passed on fully to other creditors, the French "Resolution and Deposits Guarantee Fund" (Fonds de garantie des dépôts et de résolution) or any other equivalent arrangement from a Member State, may make a contribution to the institution under resolution, under certain limits, including the requirement that such contribution does not exceed 5% of the global liabilities of such institution to (i) cover any losses which have not been absorbed by eligible liabilities and restore the net asset value of the institution under resolution to zero and/or (ii) purchase shares or other instruments of ownership or capital instruments in the institution under resolution, in order to recapitalise the institution. The last step - if there are losses left - would be an extraordinary public financial support through additional financial stabilisation tools. Any such extraordinary financial support must be provided in accordance with the EU state aid framework. An institution will be considered as failing or likely to fail when: it is, or is likely in the near future to be, in breach of its requirements for continuing authorisation; its assets are, or are likely in the near future to be, less than its liabilities; it is, or is likely in the near future to be, unable to pay its debts as they fall due; or it requires extraordinary public financial support (except in limited circumstances).

The powers set out in the BRRD will impact how credit institutions, including BNPP, and investment firms are managed as well as, in certain circumstances, the rights of creditors. In particular, Holders of Securities may be subject to write-down (including to zero) or conversion into equity on any application of the general bail-in tool (including amendment of the terms of the Securities such as a variation of their tenor), which may result in such holders losing some or all of their investment. The exercise of any power under the BRRD as applied to BNPP or any suggestion of such exercise could, therefore, materially adversely affect the rights of Holders of Securities, the price or value of their investment in any Securities and/or the ability of BNPP, acting as Issuer or Guarantor, as the case may be, to satisfy its obligations under any Securities.

The powers currently set out in the BRRD and its implementation in the French *Code monétaire et financier* are expected to impact how credit institutions, including BNPP, and large investment firms (those which are required to hold initial capital of € 730,000 by the fourth Capital Requirements Directive (CRD)) are managed as well as, in certain circumstances, the rights of creditors. For Member States (including France) participating in the Banking Union, the Single Resolution Mechanism (the

"SRM") fully harmonises the range of available tools but Member States are authorized to introduce additional tools at a national level to deal with crises, as long as they are compatible with the resolution objectives and principles set out in the BRRD.

The Single Resolution Board works in close cooperation with the ACPR, in particular in relation to the elaboration of resolution planning, and assumes full resolution powers since 1 January 2016. It is not yet possible to assess the full impact of the BRRD and the French law provisions implementing the BRRD on BNPP and there can be no assurance that its implementation or the taking of any actions currently contemplated in it will not adversely affect the rights of Holders of Securities, the price or value of their investment in the Securities and/or the ability of BNPP to satisfy its obligations under the Securities.

Since November 2014, the European Central Bank ("ECB") has taken over the prudential supervision of significant credit institutions in the member states of the Eurozone under the SSM. In addition, a SRM has been put in place to ensure that the resolution of banks across the Eurozone is harmonised. As mentioned above, the SRM is managed by the SRB. Under Article 5(1) of the SRM Regulation, the SRM has been granted those responsibilities and powers granted to the member states' resolution authorities under the BRRD for those banks subject to direct supervision by the ECB. The ability of the SRB to exercise these powers came into force at the start of 2016.

BNPP has been designated as a significant supervised entity for the purposes of Article 49(1) of the SSM Regulations and is consequently subject to the direct supervision of the ECB in the context of the SSM. This means that BNPP is also subject to the SRM which came into force in 2015. The SRM Regulation mirrors the BRRD and, to a large part, refers to the BRRD so that the SRB is able to apply the same powers that would otherwise be available to the relevant national resolution authority.

## Implementation of BRRD in The Netherlands

The BBRD was adopted by the European Council on 6 May 2014. Member States should have implemented the BRRD by 1 January 2015 (except for the bail-in tool which may be implemented by 1 January 2016). On 26 November 2015, the BRRD was implemented in the Netherlands. As an exempt group finance company, BNPP B.V. is not subject to the Dutch implementing rules of the BRRD, nor is BNPP.

### French Insolvency Law

Under French insolvency law holders of debt securities are automatically grouped into a single assembly of holders (the "Assembly") in order to defend their common interests if a safeguard procedure (procédure de sauvegarde), accelerated safeguard (procédure de sauvegarde accélérée), accelerated financial safeguard procedure (procédure de sauvegarde financière accélérée) or a judicial reorganisation procedure (procédure de redressement judiciaire) is opened in France with respect to the Issuer.

The Assembly comprises holders of all debt securities issued by the Issuer (including the Securities), whether or not under a debt issuance programme and regardless of their ranking and their governing law.

The Assembly deliberates on the proposed safeguard plan (*projet de plan de sauvegarde*), is proposed accelerated safeguard (*projet de plan de sauvegarde accélérée*), proposed accelerated financial safeguard plan (*projet de plan de sauvegarde financière accélérée*) or proposed judicial reorganisation plan (*projet de plan de redressement*) applicable to BNPP and may further agree to:

- partially or totally reschedule payments which are due and/or write-off debts and/or convert debts into equity (including with respect to amounts owed under the Securities; and/or
- establish an unequal treatment between holders of debt securities (including the Holders) as appropriate under the circumstances.

Decisions of the Assembly will be taken by a two-thirds majority (calculated as a proportion of the amount of debt securities held by the holders expressing a vote). No quorum is required to hold the Assembly.

For the avoidance of doubt, the provisions relating to the *Masse* and the General Meeting of the Holders set out in the Conditions will not be applicable in these circumstances.

### Change of Law

The Conditions of Securities are based on French law in effect as at the date of this Base Prospectus. No assurance can be given as to the impact of any possible judicial decision or change to an administrative practice or change to French law, as applicable, after the date of this Base Prospectus and any such change could materially adversely impact the value of any Securities affected by it.

Termination of Securities in the Event of Illegality or Impracticability

If the Issuer determines that the performance of its obligations under the Securities has become illegal or impracticable in whole or in part for any reason, the Issuer may cancel, in the case of Warrants, or redeem, in the case of Certificates, the Securities by paying to each Holder the fair market value of such Securities less, except if Unwind Costs is specified as not applicable in the applicable Final Terms, the cost to the Issuer and/or its Affiliates of unwinding any underlying related hedging arrangements. Such cancellation or redemption may result in an investor not realising a return on an investment in the Securities.

### Post-issuance Information

Save as set out in the applicable Final Terms, the relevant Issuer will not provide post-issuance information in relation to the Underlying Reference. In such an event, investors will not be entitled to obtain such information from the relevant Issuer.

Certain specific information may not be known at the beginning of an offer period

In certain circumstances at the commencement of an offer period in respect of Securities but prior to the issue date of such Securities certain specific information (specifically the final payout and/or the Knock-in Level and/or Knock-out Level used to ascertain whether a Knock-in Event or Knock-out Event, as applicable, has occurred) may not be known. In these circumstances the Final Terms will specify in place of the relevant rate, level or percentage, as applicable, an indicative range of rates, levels or percentages. The actual rate, level or percentage, as applicable, applicable to the Securities will be selected by the Issuer from within the range and will be notified to investors prior to the Issue Date. The actual rate, level or percentage, as applicable, will be determined in accordance with market conditions by the Issuer in good faith and in a commercially reasonable manner.

Prospective purchasers of Securities will be required to make their investment decision based on the indicative range rather than the actual rate, level or percentage, as applicable, which will only be fixed after the investment decision is made but will apply to the Securities once issued.

Where an indicative range is specified in the Final Terms in respect of Knock-in Level and/or Knock-out Level, prospective purchasers of Securities should be aware that the actual rate, level or percentage, as applicable, selected from within the indicative range specified for Knock-in Level and/or Knock-out Level, as applicable, in respect of any Securities may have a negative impact on the final return on the Securities when compared with another rate, level or percentage, as applicable, within the indicative range.

The Barrier Level, Bonus Level and/or Cap Level may not be known until after the Issue Date

In certain circumstances in respect of ETS Payouts, the Barrier Level, Bonus Level and/or Cap Level may not be known at the issue date of the Securities. In these circumstances, the Final Terms will specify that the Barrier Level, Bonus Level and/or Cap Level, as applicable, will be the product of a specified percentage and the Closing Level, Closing Price, Relevant Price or Settlement Price, as applicable, of the Underlying Reference on the Strike Date (rounded upwards or downwards as determined by the Calculation Agent in good faith and in a commercially reasonable manner). Following the Strike Date, the Issuer will give notice of the actual Barrier Level, Bonus Level and/or Cap Level, as applicable, applicable to the Securities. Prospective investors should review the Final Terms together with the information contained in the notice in order to ascertain the Barrier Level, Bonus Level and/or Cap Level which will apply to the Securities.

### 2. Additional factors relating to certain Underlying References

Certain Considerations Associated with Index Securities

An investment in Index Securities will entail significant risks not associated with an investment in a conventional debt security. On redemption or exercise, as the case may be, of Index Securities, Holders will receive an amount (if any) determined by reference to the value of the underlying index/indices. Such underlying index may be a well known and widely published index or an index which may not be widely published or available. The index may refer to, inter alia, equities, bonds, currency exchange rates, or other securities or it may be a property index referencing certain property price data which will be subject to market price fluctuations, or reference a number of different assets or indices. A property index may include valuations only and not actual transactions and the property data sources used to compile the index may be subject to change, which may adversely affect the return on the Securities.

Index Securities linked to a custom index are linked to a proprietary index which may be sponsored and/or calculated by BNP Paribas or one of its Affiliates. Pursuant to the operational rules of the relevant custom index, the custom index is scheduled to be calculated on a periodic basis (for example on each weekday). In the event that one of the levels, values or prices of a component included in the custom index is not available for any reason on a relevant day of calculation (i.e. either because it is a non-scheduled trading day in respect of that index component or that index component is subject to a market disruption or otherwise), then the Calculation Agent of the custom index may, but is not obliged to, calculate the level of the custom index on that day by taking a value for the affected index component from the first preceding day on which a level for such affected index component was available.

Various legal entities within the Group may undertake the role of Calculation Agent of the Securities, sponsor of the underlying custom index and Calculation Agent of the underlying custom index. BNP Paribas has policies and procedures to identify, consider and manage potential conflicts of interest which this situation may potentially generate.

For the avoidance of doubt, the relevant Issuer and/or its Affiliates may not be able to trade on and hedge its obligations in respect of the index (including custom indices) under the Securities

notwithstanding the calculation or publication of the level of such index. In the event that any relevant date for valuation is a Disrupted Day for the custom index, that valuation date shall be the first succeeding day that is not a Disrupted Day and on which the Issuer or relevant affiliate is able to trade on and hedge its obligations in respect of the custom index, subject to a specified maximum days of disruption, as more fully set out in the Conditions.

#### Certain Considerations Associated with Share Securities

An investment in Share Securities will entail significant risks not associated with an investment in a conventional debt security. On redemption or exercise, as the case may be, of Share Securities, Holders will receive an amount (if any) determined by reference to the value of the share(s), GDRs and/or ADRs and/or the physical delivery of a given number of share(s), GDRs and/or ADRs. Accordingly, an investment in Share Securities may bear similar market risks to a direct equity investment and investors should take advice accordingly.

In the case of Share Securities, no issuer of the underlying shares will have participated in the preparation of the relevant Final Terms or in establishing the terms of the Securities, and none of the Issuer, the Guarantor (if applicable) or any Manager will make any investigation or enquiry in connection with such offering with respect to any information concerning any such issuer of shares contained in such Final Terms or in the documents from which such information was extracted. Consequently, there can be no assurance that all events occurring prior to the relevant issue date (including events that would affect the accuracy or completeness of the publicly available information described in this paragraph or in any relevant Final Terms) that would affect the trading price of the share, GDRs and/or ADRs will have been publicly disclosed. Subsequent disclosure of any such events or the disclosure of or failure to disclose material future events concerning such an issuer of shares could affect the trading price of the share, GDRs and/or ADRs and therefore the trading price of the Securities.

Except as provided in the Conditions, Holders will not have voting rights or rights to receive dividends or distributions or any other rights with respect to the relevant shares to which such Securities relate.

#### Certain Considerations Associated with Debt Securities

An investment in Debt Securities will entail significant risks not associated with an investment in a conventional debt security. On redemption or exercise, as the case may be, of Debt Securities, Holders will receive an amount (if any) determined by reference to the value of the underlying debt instrument(s) and/or the physical delivery of a given number of debt instrument(s). Accordingly, an investment in Debt Securities may bear similar market risks to a direct debt instrument investment, and investors should take advice accordingly. Debt Linked Interest Certificates pay interest calculated by reference to the value of the underlying debt instrument(s).

## Certain Considerations Associated with Commodity Securities

An investment in Commodity Securities will entail significant risks not associated with an investment in a conventional debt security. On redemption or exercise, as the case may be, of Commodity Securities, Holders will receive an amount (if any) determined by reference to the value of the commodity, commodity index, commodities and/or commodity indices. Accordingly, an investment in Commodity Securities may bear similar market risks to a direct commodity investment, and investors should take advice accordingly. Where the Securities are linked to a commodity index, such commodity index may be a well known and widely available commodity index (such as the S&P GSCI®) or a commodity index which may be less well known (such as a commodity index composed by the relevant Issuer) in which case information (including past performance) may be less readily

available. The commodity index may be comprised of futures contracts, mono-indices, or other commodity indices, which may be proprietary. Commodity Securities may be linked to a commodity index which may be sponsored and/or calculated by BNP Paribas or one of its Affiliates. Pursuant to the operational rules of the relevant commodity index, the commodity index is scheduled to be calculated on a periodic basis (for example on each weekday). In the event that one of the levels, values or prices of a component included in the commodity index is not available for any reason on a relevant day of calculation including, without limitation, (a) where it is a not a business day in respect of that commodity index component or (b) that commodity index component is subject to a market disruption event, then the calculation agent of the commodity index may, but is not obliged to, calculate the level of the commodity index for the relevant day by taking a value for the affected index component on the first day following the end of a specified maximum days of disruption based on the price at which it is able to sell or otherwise realise any hedge position. Such an occurrence may potentially result in a delay in the publication of the commodity index and the level of the commodity index may be affected.

The relevant Issuer and/or its Affiliates may not be able to hedge its obligations in respect of the commodity index under the Securities notwithstanding the calculation and publication of the level of the commodity index. In the event that a Market Disruption Event is occurring on any relevant date for valuation, that valuation date will be postponed until the first succeeding day that is not a Commodity Disrupted Day, subject to a specified maximum days of disruption, as more fully set out in the Conditions. Where this occurs on (i) the Initial Pricing Date or Strike Date for valuation, the Calculation Agent will be unable to determine the initial or strike level for the commodity index and (ii) on the final date for valuation, the Calculation Agent will be unable to determine the final level for the commodity index, until either the Market Disruption Event has ceased or the specified maximum days of disruption have elapsed, whichever is sooner. Investors should be aware that any delay to the determination of the final level of the commodity index may result in a delay in the payment of the Cash Settlement Amount, Redemption Amount or Final Redemption Amount, as applicable.

Certain Additional Considerations Associated with Index Securities, Debt Securities or Commodity Securities valued by reference to Futures Contracts

Financial futures contracts are standardised futures transactions that are linked to financial instruments (e.g. stocks, bonds, indices, interest rates and foreign currencies). Commodity futures contracts are standardised futures transactions that are linked to commodities (e.g. mineral commodities, agricultural products and precious metals). A futures transaction constitutes the contractual obligation to buy or sell a certain amount or number of the respective underlying at a fixed price and at a predetermined future point in time. Futures contracts are traded on futures exchanges and standardised for this purpose with respect to their contract size, the nature and quality of the underlying as well as delivery places and dates, if any. Generally, there is a strong correlation between the price development of an underlying financial instrument or commodity (each or "underlying") on the spot market and the corresponding futures exchange. However, the price of a futures contract will generally be traded at a premium on, or discount from, the spot price of the underlying. This discrepancy is due to such factors as (i) the need to adjust the spot price due to related expenses (e.g. in the case of commodities, warehousing, transport and insurance costs) and (ii) different methods being used to evaluate general factors affecting the spot and the futures markets. In addition, and depending on the underlying, there can be significant differences in the liquidity of the spot and the futures markets.

Investment in futures contracts involves certain other risks, including potential illiquidity. A holder of a futures position may find that such position becomes illiquid because certain exchanges limit fluctuations in such futures contract prices pursuant to "daily limits". Once the price of a particular futures contract has increased or decreased by an amount equal to the daily limit, contracts can neither

be bought nor sold unless holders are willing to trade at or within the limit. This could prevent a holder from promptly liquidating unfavourable positions and subject it to substantial losses. For example, futures contract prices in various underlyings occasionally exceed the daily limit for several days with little or no trading. Such losses could have an adverse effect on the return of Securities linked to the affected futures contracts. Any illiquidity disruption or force majeure event (such as an act of God, fire, flood, severe weather conditions, act of governmental authority or a labour dispute or shortage) is likely to have an adverse effect on the value of or trading in the underlying or futures contracts on such underlying and adversely affect the value of the Securities.

Where the Securities are linked to the exchange price of a futures contract, knowledge of the market of the underlying to which the futures contract is linked as well as of the functioning and evaluation factors of futures contracts is necessary to make a valid assessment of the risks associated with the purchase of these Securities.

In the case of Index Securities or Debt Securities where Futures Price Valuation is applicable, the Securities are exposed to a futures or options contract relating to a synthetic index (in the case of Index Securities) or a debt instrument (in the case of Debt Securities) and bear similar market risks to a direct investment in such futures or options contract.

Certain Additional Considerations Associated with Rolling Futures Contract Securities

Futures contracts have a predetermined expiration date. Holding a futures contract until expiration will result in delivery of the physical underlying or the requirement to make or receive a cash settlement amount. Rolling Futures Contract Securities are valued by reference to futures contracts that have a delivery or expiry month that do not correspond with the term of the Securities. Consequently the futures contracts are "rolled" which means that the futures contract that is nearing expiration (the "near-dated futures contracts") is sold before it expires and a futures contract that has an expiration date further in the future (the "longer-dated futures contracts") is purchased ("Rolling"). In order to maintain an ongoing exposure to such underlyings Rolling of the applicable futures contracts is applied.

An investment in futures contracts where the future is a commodity may increase or decrease through Rolling. Where the price of a near-dated futures contract is greater than the price of the longer-dated futures contract (the underlying is said to be in "backwardation"), then Rolling from the former to the latter will result in greater exposure to the longer-dated futures contract. Therefore, any loss or gain on the new positions will be greater than if an investor had synthetically held the same number of underlying contracts as before the Rolling. Conversely, where the price of the near-dated futures contract is lower than the price of the longer-dated futures contract (the underlying is said to be in "contango") then Rolling will result in less exposure to the longer-dated futures contract. Therefore, any gain or loss on the new positions will be less than if an investor had synthetically held the same number of underlying contracts as before the Rolling.

Depending on whether the Securities are synthetically "long" or "short" the relevant futures contract, where a futures contract is in contango, this is expected to (though may not) have a negative (in the case of a "long" position) or positive (in the case of a "short" position) effect over time on the value of the Securities. Where a futures contract is in backwardation this is expected to (though may not) have a positive (in the case of a "long" position) or negative (in the case of a "short" position) effect over time on the value of the Securities. Where an underlying contract is in contango, then the price of the longer-dated underlying contract will be expected to (but may not) decrease over time as it nears expiry. In such event, Rolling is expected to have a negative effect (in the case of a "long" position) or positive (in the case of a "short" position) on an investment in the underlying contract. Where an

underlying contract is in backwardation, then the price of the longer-dated underlying contract is expected to (but may not) increase over time as it nears expiry. In such event, Rolling is expected to have a positive (in the case of a "long" position) or negative (in the case of a "short" position) effect on an investment in the underlying contract.

If, on any Futures Rollover Date (as defined below), a Market Disruption Event (as defined in Commodity Condition 2), a Commodity Index Adjustment Event (as defined in Commodity Condition 4) or a Non-Commencement or Discontinuance of the Exchange-traded Contract (as defined in Index Condition 9.1), as applicable, occurs and it is impossible or materially impracticable for the Calculation Agent to select a futures contract and/or at such time hedge the Issuer's obligations in respect of the Securities then:

- (i) in the case of an Index Security or Debt Security that is a Rolling Futures Contract Security:
- (a) in the case of Warrants, the relevant Issuer may cancel the Warrants by giving notice to Holders in accordance with Condition 10. If the Warrants are so cancelled, the relevant Issuer will pay an amount to each Holder in respect of each Warrant, or if Units are specified in the applicable Final Terms, each Unit being cancelled at an amount equal to the fair market value of a Warrant or a Unit, as the case may be, taking into account the Non-Commencement or Discontinuance of the Exchange-traded Contract, less, except if Unwind Costs is specified as not applicable in the applicable Final Terms, the cost to the relevant Issuer and/or its Affiliates of unwinding any underlying related hedging arrangements, all as determined by the Calculation Agent in good faith and in a commercially reasonable manner. Payments will be made in such manner as shall be notified to the Holders in accordance with Condition 10; or
  - (b) in the case of Certificates:
- (A) unless Delayed Redemption on Occurrence of Index Adjustment Event (in the case of Index Securities) or Delayed Redemption on Non-Commencement or Discontinuance of an Exchange-traded Contract (in the case of Debt Securities) is specified as being applicable in the applicable Final Terms, the relevant Issuer may redeem the Certificates by giving notice to Holders in accordance with Condition 10. If the Certificates are so redeemed the relevant Issuer will pay an amount to each Holder in respect of each Certificate being redeemed at an amount equal to the fair market value of a Certificate taking into account the Non-Commencement or Discontinuance of the Exchange-traded Contract, less, except if Unwind Costs is specified as not applicable in the applicable Final Terms, the cost to the relevant Issuer and/or its Affiliates of unwinding any underlying related hedging arrangements, all as determined by the Calculation Agent in good faith and in a commercially reasonable manner. Payments will be made in such manner as shall be notified to the Holders in accordance with Condition 10 or; or
  - (B) if Delayed Redemption on Occurrence of Index Adjustment Event (in the case of Index Securities) or Delayed Redemption on Non-Commencement or Discontinuance of an Exchange-traded Contract (in the case of Debt Securities) is specified as being applicable in the applicable Final Terms, the Calculation Agent shall calculate the fair market value of each Certificate taking into account the Non-Commencement or Discontinuance of the Exchange-traded Contract (the "Calculated Contract Adjustment Amount") as soon as practicable following the occurrence of the Non-Commencement or Discontinuance of the Exchange-traded Contract (the "Calculated Contract Adjustment Amount Determination Date") and on

the Redemption Date shall redeem each Certificate at an amount calculated by the Calculation Agent equal to (x) the Calculated Contract Adjustment Amount plus interest accrued from and including the Calculated Contract Adjustment Amount Determination Date to but excluding the Redemption Date at a rate equal to Issuer's funding cost at such time or (y) if Principal Protected Termination Amount is specified as being applicable in the applicable Final Terms and if greater, the Protected Amount (specified in the applicable Final Terms); or

(ii) in the case of a Commodity Security that is a Rolling Futures Contract Security, the relevant Issuer may take such actions as described in Commodity Condition 3 (Consequences of a Market Disruption Event and Disruption Fallbacks) and Commodity Condition 4 (Adjustments to a Commodity Index), as applicable (see "Market Disruption Events relating to Commodity Securities" and "Adjustment Events relating to Commodity Index Securities" below).

Rollover ("Rollover") will be effected on the relevant day specified in the Final Terms (the "Futures Rollover Date") within a certain time frame shortly before the expiration date of the current futures contract. Consequently on any Futures Rollover Date, the relevant Issuer will liquidate its positions assumed through the corresponding hedging arrangements in relation to the existing futures contract whose expiration is imminent and will assume corresponding positions in relation to a new futures contract having identical terms but with a different maturity selected by it acting in good faith and in a commercially reasonable manner.

At each Rollover there may be expenses incurred in replacing the futures contract which may have an adverse effect on the return on the Securities.

Prospective purchasers should be aware that in respect of Rolling Futures Contract Securities, the price difference between the futures involved in each Rollover may have a negative effect on the value of the securities and in the long term be higher than the positive performance of the underlying and result in a total loss of the investment in the Securities. Rolling Futures Contract Securities may not be suitable for investors who intend to invest medium to long term.

Certain Considerations Associated with Currency Securities

An investment in Currency Securities will entail significant risks not associated with an investment in a conventional debt security. On redemption or exercise, as the case may be, of Currency Securities, Holders will receive an amount (if any) determined by reference to the value of the currency/currencies and/or the physical delivery of a given amount of a currency or currencies. Accordingly, an investment in Currency Securities may bear similar market risks to a direct currency investment, and investors should take advice accordingly. Currency Linked Interest Certificates pay interest calculated by reference to the value of the underlying currency/currencies.

Fluctuations in exchange rates of the relevant currency (or basket of currencies) will affect the value of Currency Securities. Furthermore, investors who intend to convert gains or losses from the exercise, redemption or sale of Currency Securities into their home currency may be affected by fluctuations in exchange rates between their home currency and the relevant currency (or basket of currencies). Currency values may be affected by complex political and economic factors, including governmental action to fix or support the value of a currency (or basket of currencies), regardless of other market forces. Purchasers of Currency Securities risk losing their entire investment if exchange rates of the relevant currency (or basket of currencies) do not move in the anticipated direction.

If additional warrants, securities or options relating to particular currencies or particular currency indices are subsequently issued, the supply of warrants and options relating to such currencies or currency indices, as applicable, in the market will increase, which could cause the price at which the Securities and such other warrants, securities and options trade in the secondary market to decline significantly.

#### Certain Considerations Associated with Futures Securities

An investment in Futures Securities will entail significant risks not associated with an investment in a conventional debt security. On redemption or exercise, as the case may be, of Futures Securities, Holders will receive an amount (if any) determined by reference to the value of the futures contract or basket of futures contracts. Accordingly, an investment in Futures Securities may bear similar market risks to a direct futures contract investment, and investors should take advice accordingly. Futures Linked Interest Certificates pay interest calculated by reference to the value of the underlying futures contract or basket of futures contracts.

### The Calculation Agent may modify the terms of the Securities

The Calculation Agent may, following its determination that there has been a change in the prevailing market standard terms or market trading conventions that affects any hedging transaction, modify the terms of the Securities to the extent reasonably necessary to ensure consistency with the prevailing market standard terms or market trading conventions, without the consent of Holders or prior notice to Holders. The Calculation Agent is not obliged to make any such modifications. If the Calculation Agent modifies the terms of the Securities, it will do so without regard to the interests of the holders of the Securities and any such modification may be prejudicial to the interests of the holder of the Securities.

### Certain Considerations Associated with Hybrid Securities

An investment in Hybrid Securities will entail significant risks not associated with an investment in a conventional debt security. On redemption or exercise, as the case may be, of Hybrid Securities Holders will receive an amount (if any) determined by reference to the value of a number of different Underlying References. Hybrid Linked Interest Certificates pay interest calculated by reference to the value of a number of different Underlying References.

### Certain Considerations Associated with Open End Certificates and OET Certificates

Open End Certificates and OET Certificates do not have any pre-determined maturity and may be redeemed on any date determined by the relevant Issuer, acting in good faith, subject to compliance with the provisions of the Conditions. Investment in Open End Certificates and OET Certificates will entail additional risks compared with other Certificates, due to the fact that the redemption date for such Open End Certificates and OET Certificates cannot be determined by the investor.

Certain Considerations Associated with Securities listed on Euronext Paris which are Knock-in Event, Knock-out Event Securities or OET Certificates listed on Euronext Paris

Securities listed on Euronext Paris in respect of which "Knock-in Event" or "Knock-out Event" is specified as applicable in the relevant Final Terms or which are OET Certificates, in each case listed on Euronext Paris constitute "leverage products" (*produits à levier*) within the meaning of the classification of warrants and certificates published by Euronext Paris in a notice dated 7 November 2007. The use of such classification is recommended by the AMF in accordance with its press release of 28 November 2007. However, all the characteristics and risks of the above mentioned Securities and

OET Certificates may not be totally reflected by this classification. In addition, this classification may be amended at any time by Euronext Paris.

Certain Considerations Associated with Multiple Exercise Certificates

If the Certificates are specified to be Multiple Exercise Certificates, each Certificate will, subject to the renouncement by a Certificate holder, be automatically exercised on each Exercise Date and the relevant Cash Settlement Amount (if any) paid on the relevant Exercise Settlement Date. Following the payment of the Cash Settlement Amount (if any) in respect of the final Exercise Settlement Date, the relevant Issuer shall have discharged its obligations in respect of the Certificates and shall have no other liability or obligation whatsoever in respect of such Certificates.

Certain Considerations Associated with Securities Linked to Emerging Markets

Each Issuer may issue Securities where the amount payable on exercise or redemption or the interest payable is linked to Underlying References which consist of (i) securities, funds or indices comprising securities of issuers that are located in, or subject to regulation in, emerging or developing countries, or (ii) securities which are denominated in the currency of, or are traded in, emerging or developing countries or (iii) currencies of emerging or developing countries. Prospective investors should note that additional risks may be associated with investment in such Securities, including risks associated with political and economic uncertainty, adverse governmental policies, restrictions on foreign investment and currency convertibility, currency exchange rate fluctuations, possible lower levels of disclosure and regulation, and uncertainties as to the status, interpretation and application of laws including, but not limited to, those relating to expropriation, nationalisation and confiscation. Securities traded in emerging or developing countries tend to be less liquid and the prices of such securities more volatile. In addition, settlement of trades in some such markets may be slower and more subject to failure than in markets in developed countries.

Increased custodian costs as well as administrative difficulties (such as the applicability of the laws of the jurisdictions of emerging or developing countries to custodians in such jurisdictions in various circumstances, including bankruptcy, ability to recover lost assets, expropriation, nationalisation and record access) may also arise from the maintenance of assets in such emerging or developing countries.

Prospective purchasers of the Securities should also be aware that the probability of the occurrence of a Hedging Disruption Event (or other Adjustment Event under the relevant legal terms as set out further in the Conditions) and consequently loss of investment or profit by an investor may be higher for certain developing or emerging markets. Prospective purchasers are expected to conduct their own enquiries and be satisfied that there are additional risks associated with investments linked to the performance of underlying assets located in these markets.

Bull Certificates and Bear Certificates are designed for short-term trading only vecause they are valued on the basis of their compounded daily performance.

Bull Certificates and Bear Certificates (together, the "Bull and Bear Certificates") are designed for short-term trading and are not intended for buy-to-hold investing. The percentage change in value (the "Performance") of the Securities over one day will be the Daily Leverage which is a constant factor for each Security multiplied by the Performance of the relevant Underlying Reference over that same day adjusted by the applicable Financing Rate (which includes a Fee and may be positive or negative depending on, amongst other things, prevailing interest rates and the income generated or cost incurred from the leverage). Bull Certificates have a positive leveraged performance and aim to produce a positive Performance equal to a number of times (as specified in the relevant Final Terms) the positive Performance of the relevant Underlying Reference, whereas Bear Certificates have an inverse

leveraged performance and aim to produce a positive Performance equal to the Daily Leverage times the negative Performance of the relevant Underlying Reference. However, because the Performance of the Certificates over any period longer than one day will be derived from the compounded daily Performance of the relevant Underlying Reference during that period, such Certificate's Performance may differ significantly from the overall Performance of the Underlying Reference over that same period. In addition, when the closure of the relevant Exchange occurs before the end of trading of the Underlying Reference, an investor in the Certificate will not benefit from or be impacted by any variation (whether positive or negative) in the performance of the future contract after the closure of the Exchange. Accordingly, compared to a security that measures change in value of the Underlying Reference between two dates, Bull and Bear Certificates may have significantly different outcomes depending on the number and direction of changes in the daily value of the Underlying Reference over such period and the order in which such changes occur. The potential for divergence between the Performance of the Bull and Bear Certificates and the Performance of the Underlying Reference over the same period of time will increase as such period becomes longer and will be most marked in periods when the value of the Underlying Reference is volatile. Consequently, Bull or Bear Securities are only suitable for intra-day trading or very short investment periods.

## 3. Additional Factors Relating to Disruption and Adjustments

Additional Disruption Events and Optional Additional Disruption Events

If an Additional Disruption Event occurs, or any Optional Additional Disruption Event specified in the applicable Final Terms occurs (other than in respect of a Failure to Deliver due to Illiquidity), the Securities may be subject to adjustment (including, in the case of Share Securities linked to a Basket of Shares, adjustments to the Basket of Shares), cancellation (in the case of Warrants) or early redemption (in the case of Certificates) or the amount payable on scheduled redemption (in the case of Certificates) may be different from the amount expected to be paid at scheduled redemption. In the case of Index Securities linked to a Custom Index the occurrence of an Additional Disruption Event or Optional Redemption Event specified in the applicable Final Terms may lead to the selection of a successor Index.

The Additional Disruption Events relate to changes in law (including changes in tax or regulatory capital requirements) and hedging disruptions in respect of any hedging transactions relating to the Securities (both as more fully set out in the Conditions).

If a Failure to Deliver due to Illiquidity occurs:

- (A) subject as provided in the Conditions, any Relevant Assets which are not Affected Relevant Assets, will be delivered on the originally designated Settlement Date (in the case of Warrants) or Redemption Date (in the case of Certificates) and (in the case of Warrants) the Calculation Agent shall determine in its discretion the appropriate pro rata portion of the Exercise Price to be paid by the relevant Holder in respect of that partial settlement; and
- (B) in respect of any Affected Relevant Assets, in lieu of physical settlement, the Issuer may elect in good faith and in a commercially reasonable manner to satisfy its obligations in respect of the relevant Security or in the case of Warrants, if Units are specified in the applicable Final Terms, Unit, as the case may be, by payment to the relevant Holder of the Failure to Deliver Settlement Price on the fifth Business Day following the date that notice of such election is given to the Holders in accordance with the relevant Conditions. Payment of the Failure to Deliver Settlement Price will be made in such manner as shall be notified to the Holders.

Consequently the occurrence of an Additional Disruption Event and/or an Optional Additional Disruption Event may have an adverse effect on the value or liquidity of the Securities.

Market Disruption Events or failure to open of an exchange

If an issue of Securities includes provisions dealing with the occurrence of a Market Disruption Event or failure to open of an exchange on a date for valuation of an Underlying Reference and the Calculation Agent determines that a Market Disruption Event or failure to open of an exchange has occurred or exists on such valuation date, any consequential postponement of the valuation date, or any alternative provisions for valuation provided in any Securities may have an adverse effect on the value and liquidity of such Securities.

The occurrence of such a Market Disruption Event or failure to open of an exchange in relation to any Underlying Reference comprising a basket may also have such an adverse effect on Securities related to such basket. In addition, any such consequential postponement may result in the postponement of the relevant Settlement Date, Redemption Date or Maturity Date.

Adjustment Events relating to Index Securities

In the case of Index Securities, if a relevant Index is (i) not calculated and announced by the Index Sponsor in respect of the Index but is calculated and announced by a successor sponsor or successor entity, as the case may be, acceptable to the Calculation Agent, or (ii) replaced by a successor index using, in the determination of the Calculation Agent, the same or a substantially similar formula for and method of calculation as used in the calculation of that Index, then, in each case, that index will be deemed to be the Index.

The occurrence of an Index Modification, an Index Cancellation or an Index Disruption (each being an "Index Adjustment Event") may lead to (i) changes in the calculation of the relevant value or price (if the Calculation Agent determines such Index Adjustment Event has a material effect on the Securities), (ii) early cancellation of the Securities (in the case of Warrants), (iii) early redemption of the Securities (in the case of Certificates) or (iv) the amount payable on scheduled redemption of the Securities (in the case of Certificates) being different from the amount expected to be paid at scheduled redemption.

Any such adjustment may have an adverse effect on the value and liquidity of such Securities.

Potential Adjustment Events relating to Share Securities

In the case of Share Securities, following the declaration by the Basket Company or Share Company, as the case may be, of the terms of any Potential Adjustment Event, the Calculation Agent will, in good faith and in a commercially reasonable manner, determine whether such Potential Adjustment Event has a diluting or concentrative effect on the theoretical value of the Shares and, if so, will make the corresponding adjustment, if any, to any terms of the Securities as the Calculation Agent acting in good faith and in a commercially reasonable manner determines appropriate to account for that diluting or concentrative effect (provided that no adjustments will be made to account solely for changes in volatility, expected dividends, stock loan rate or liquidity relative to the relevant Share). Such adjustment may have an adverse effect on the value and liquidity of the affected Share Securities.

Extraordinary Events relating to Share Securities

In the case of Share Securities the occurrence of an Extraordinary Event (as defined in the Share Conditions) in relation to a Share, may lead to:

- (A) adjustments to any of the terms of the Securities (including, in the case of Share Securities linked to a Basket of Shares, adjustments to and/or substitution of constituent shares of the Basket of Shares);
- (B) in the case of Warrants, early cancellation in whole or, in the case of Share Securities relating to a Basket of Sharers, in part;
- (C) in the case of Certificates, early redemption in whole or, in the case of Share Securities relating to a Basket of Shares, in part or the amount payable on scheduled redemption being different from the amount expected to be paid at scheduled redemption;
- (D) the Calculation Agent making an adjustment to any terms of the Securities which corresponds to any adjustment to the settlement terms of options on the Shares traded on such exchanges(s) or quotation system(s)) as the Issuer acting in good faith and in a commercially reasonable manner shall select (the "**Option Exchange**") or, if options on the Shares are not traded on the Options Exchange, the Calculation Agent making such adjustment, if any, to any terms of the Securities as the Calculation Agent acting in good faith and in a commercially reasonable manner determines appropriate, with reference to the rules and precedents (if any) set by the Options Exchange to account for the relevant Extraordinary Event that in the determination of the Calculation Agent would have given rise to an adjustment by the Options Exchange if such options were so traded.

Following such cancellation or redemption, an investor generally would not be able to reinvest the relevant proceeds at an effective interest rate as high as the effective return on the relevant Securities being cancelled or redeemed and may only be able to do so at a significantly lower rate, and potential investors should consider reinvestment risk in light of other investments available at that time. Consequently the occurrence of an Extraordinary Event in relation to a Share may have an adverse effect on the value or liquidity of the Securities.

Market Disruption Events relating to Commodity Securities

If a Market Disruption Event occurs or is continuing on a date for valuation then:

- (A) the Calculation Agent will determine if such event has a material effect on the Securities and, if so, will calculate the relevant Interest Amount and/or Final Redemption Amount or Cash Settlement Amount and/or make another relevant calculation using, in lieu of a published price or level for the relevant Commodity or Commodity Index, the Commodity Fallback Value;
- (B) the Calculation Agent may substitute the relevant affected Commodity or Index Component with a Commodity or Index Component selected by it in accordance with the criteria set out in the Commodity Conditions and will make such adjustment, if any, to any terms of the Securities as the Calculation Agent acting in good faith and in a commercially reasonable manner determines appropriate; or
- (C) the Issuer will cancel or redeem, as applicable, the Securities.

Consequently the occurrence of a Market Disruption Event in relation to a Commodity, Commodity Index or Index Component may have an adverse effect on the value or liquidity of the Securities.

## Adjustment Events relating to Commodity Index Securities

In the case of a Securities linked to a Commodity Index, if a relevant Commodity Index is (i) not calculated and announced by the Index Sponsor in respect of the Commodity Index but is calculated and announced by a successor sponsor or successor entity, as the case may be, acceptable to the Calculation Agent, or (ii) replaced by a successor Commodity Index using, in the determination of the Calculation Agent, the same or a substantially similar formula for and method of calculation as used in the calculation of that Commodity Index, then, in each case, that Commodity Index will be deemed to be the Commodity Index. The occurrence of a Commodity Index Modification, Commodity Index Cancellation or Commodity Index Disruption (each being a "Commodity Index Adjustment Event") may lead to:

- (A) the Calculation Agent determining the Relevant Price using, in lieu of a published level, the Commodity Fallback Value (if the Calculation Agent determines such Commodity Index Adjustment Event has a material effect on the Securities); or
- (B) cancellation or early redemption of the Securities.

Any such adjustment may have an adverse effect on the value and liquidity of such Securities.

## Settlement Disruption Events

In the case of Physical Delivery Securities, if a Settlement Disruption Event occurs or exists on the Settlement Date or the Redemption Date respectively, settlement will be postponed until the next Settlement Business Day in respect of which there is no Settlement Disruption Event. The Issuer in these circumstances also has the right to pay the Disruption Cash Settlement Price or Disruption Cash Redemption Amount (as defined below) in lieu of delivering the Entitlement. As further described below, the Disruption Cash Settlement Price or Disruption Cash Redemption Amount may be less than the fair market value of the Entitlement.

## Option to Vary Settlement

If so indicated in the Final Terms, the Issuer may, in good faith and in a commercially reasonable manner, elect to vary the settlement of the Securities, by (i) in the case of cash settled securities, delivering or procuring delivery of the Entitlement instead of making payment of the Final Redemption Amount or the Cash Settlement Amount, as applicable, to the relevant Holders or (ii) in the case of physical delivery securities, making payment of the Final Redemption Amount or the Cash Settlement Amount, as applicable, to the relevant Holders instead of delivering or procuring delivery of the Entitlement.

Option to Substitute Assets or to Pay the Alternate Cash Amount or Alternate Cash Redemption Amount

The Issuer may, in good faith and in a commercially reasonable manner, if the Calculation Agent determines (in good faith and in a commercially reasonable manner) that the Relevant Asset or Relevant Assets, as the case may be, comprise assets which are not freely tradable, elect either (i) to substitute a Substitute Asset or Substitute Assets, as the case may be, for the Relevant Asset or Relevant Assets or (ii) not to deliver or procure the delivery of the Entitlement or the Substitute Asset or Substitute Assets, as the case may be, to the relevant holders, but in lieu thereof to make payment to the relevant holders on the Settlement Date of the Alternate Cash Amount or Alternate Cash Redemption Amount, as applicable.

# 4. Securities Subject to Optional Redemption, Cancellation or Early Exercise by the relevant Issuer or Other Early Redemption or Cancellation

An optional, other early redemption (or cancellation) or early exercise feature is likely to limit the market value of the Securities. In the case of Certificates having an optional redemption (or cancellation) feature, during any period when the relevant Issuer may elect to redeem (or cancel) the relevant Securities, the market value of those Securities generally will not rise substantially above the price at which they can be redeemed (or cancelled). This also may be true prior to any redemption (or cancellation) period. In addition, the Final Terms may provide that the relevant Securities shall be redeemed (or cancelled) early in specified circumstances. Following an optional or early redemption (or cancellation), a Holder generally would not be able to reinvest the redemption (or cancellation) proceeds (if any) at an effective interest rate as high as the interest rate on the relevant Securities being redeemed (or cancelled), and may only be able to do so at a significantly lower rate. Potential investors should consider reinvestment risk in light of other investments available at that time.

## 5. Interest

Interest linked to an Underlying Reference

Interest payable on Underlying Reference Linked Interest Certificates may be determined by reference to an Underlying Reference or combinations of a number of different Underlying References. Potential investors should be aware that:

- (A) the market price of such Securities may be volatile;
- (B) they may receive no interest;
- (C) payment of interest may occur at a different time or in a different currency than expected;
- (D) an Underlying Reference may be subject to significant fluctuations that may not correlate with changes in interest rates, currencies or other indices;
- (E) if an Underlying Reference is applied to Certificates in conjunction with a weighting greater than one or contains some other leverage factor, the effect of changes in the Underlying Reference on interest payable will be magnified; and
- (F) interest may only be payable and/or calculated in respect of certain specified days and/or periods on or during which the Underlying Reference or its value equals, exceeds and/or is less than certain specified thresholds.

## 6. Limited Exposure to Underlying Reference

If the applicable Final Terms provide that the exposure of the relevant Securities to one or more Underlying References is limited or capped at a certain level or amount, the relevant Securities will not benefit from any upside in the value of any such Underlying References beyond such limit or cap.

# 7. Certain Additional Risk Factors Associated with Warrants

Limitations on Exercise of Warrants

If so indicated in the Final Terms, the Issuer will have the option to limit the number of Warrants exercisable on any date (other than the final exercise date) to the maximum number specified in the Final Terms and, in conjunction with such limitation, to limit the number of Warrants exercisable by any person or group of persons (whether or not acting in concert) on such date. In the event that the

total number of Warrants being exercised on any date (other than the final exercise date) exceeds such maximum number and the Issuer elects to limit the number of Warrants exercisable on such date, a Holder may not be able to exercise on such date all the Warrants that such Holder desires to exercise. In any such case, the number of Warrants to be exercised on such date will be reduced until the total number of Warrants exercised on such date no longer exceeds such maximum, such Warrants being selected at the discretion of the Issuer. The Warrants tendered for exercise but not exercised on such date will be automatically exercised on the next date on which Warrants may be exercised, subject to the same daily maximum limitation and delayed exercise provisions.

#### Minimum Exercise Amount of Warrants

If so indicated in the Final Terms, a Holder must tender or, in the case of automatic exercise, hold, a specified number of Warrants at any one time in order to exercise. Thus, Holders with fewer than the specified minimum number of Warrants will either have to sell their Warrants or purchase additional Warrants, incurring transaction costs in each case, in order to realise their investment. Furthermore, holders of such Warrants incur the risk that there may be differences between the trading price of such Warrants and the Cash Settlement Amount (in the case of Cash Settled Warrants) or the amount of the Entitlement (in the case of Physical Delivery Warrants) of such Warrants.

## Time Lag after Exercise of Warrants

In the case of any exercise of Warrants, there will be a time lag between the time a Holder gives instructions to exercise and the time the applicable Cash Settlement Amount (in the case of Cash Settled Warrants) relating to such exercise is determined. Any such delay between the time of exercise and the determination of the Cash Settlement Amount will be specified in the applicable Final Terms or the applicable Conditions. However, such delay could be significantly longer, particularly in the case of a delay in the exercise of Warrants arising from any daily maximum exercise limitation, the occurrence of a Market Disruption Event or the failure to open of an exchange (if applicable) or following the imposition of any exchange controls or other similar regulations affecting the ability to obtain or exchange any relevant currency (or basket of currencies) in the case of Currency Securities. The applicable Cash Settlement Amount may change significantly during any such period, and such movement or movements could decrease the Cash Settlement Amount of the relevant Warrants, and may result in such Cash Settlement Amount being zero.

#### IMPORTANT INFORMATION RELATING TO NON-EXEMPT OFFERS OF SECURITIES

## Restrictions on Non-exempt offers of Securities in relevant Member States

Certain issues of Securities with an issue price or a Notional Amount, as applicable of less than €100,000 (or its equivalent in any other currency) may be offered in circumstances where there is no exemption from the obligation under the Prospectus Directive to publish a prospectus. Any such offer is referred to as a "Non-exempt Offer". This Base Prospectus has been prepared on a basis that permits Non-exempt Offers of Securities in each Member State in relation to which the relevant Issuer has given its consent as specified in the applicable Final Terms (each specified Member State a "Non-exempt Offer Jurisdiction" and together the "Non-exempt Offer Jurisdictions"). Any person making or intending to make a Non-exempt Offer of Securities on the basis of this Base Prospectus must do so only with the relevant Issuer's consent to the use of this Base Prospectus as provided under "Consent given in accordance with Article 3.2 of the Prospectus Directive" and provided such person complies with the conditions attached to that consent.

Save as provided above, neither BNPP B.V. nor BNPP has authorised, nor do they authorise, the making of any Non-exempt Offer of Securities in circumstances in which an obligation arises for either of BNPP B.V. or BNPP to publish or supplement a prospectus for such offer.

## Consent given in accordance with Article 3.2 of the Prospectus Directive

In the context of a Non-exempt Offer of such Securities, BNPP B.V. and BNPP accept responsibility, in each of the Non-exempt Offer Jurisdictions, for the content of this Base Prospectus in relation to any person (an "Investor") who purchases any Securities in a Non-exempt Offer made by a Manager or an Authorised Offeror (as defined below), where that offer is made during the Offer Period specified in the applicable Final Terms and provided that the provided that the conditions attached to the giving of consent for the use of this Base Prospectus are complied with. The consent and conditions attached to it are set out under "Consent" and "Common Conditions to Consent" below.

Neither BNPP B.V. nor BNPP makes any representation as to the compliance by an Authorised Offeror with any applicable conduct of business rules or other applicable regulatory or securities law requirements in relation to any Non-exempt Offer and neither of BNPP B.V. nor BNPP has any responsibility or liability for the actions of that Authorised Offeror.

Except in the circumstances set out in the following paragraphs, neither BNPP B.V. nor BNPP has authorised the making of any Non-exempt Offer by any offeror and BNPP B.V. and BNPP have not consented to the use of this Base Prospectus by any other person in connection with any Non-exempt Offer of Securities. Any Non-exempt Offer made without the consent of the relevant Issuer is unauthorised and neither BNPP B.V. nor BNPP accepts any responsibility or liability in relation to such offer or for the actions of the persons making any such unauthorised offer.

If, in the context of a Non-exempt Offer, an Investor is offered Securities by a person which is not an Authorised Offeror, the Investor should check with that person whether anyone is responsible for this Base Prospectus for the purposes of the relevant Non-exempt Offer and, if so, who that person is. If the Investor is in any doubt about whether it can rely on this Base Prospectus and/or who is responsible for its contents it should take legal advice.

## Consent

In connection with each issue of Securities and subject to the conditions set out below under "Common Conditions to Consent":

## Specific Consent

- (a) each Issuer consents to the use of this Base Prospectus (as supplemented as at the relevant time, if applicable) in connection with a Non-exempt Offer of such Securities:
  - (i) the relevant Manager(s) specified in the applicable Final Terms;
  - (ii) any financial intermediaries specified in the applicable Final Terms; and
  - (iii) any other financial intermediary appointed after the date of the applicable Final Terms and whose name is published on BNPP's websites (www.produitsdebourse.bnpparibas.fr; www.bnpparibasmarkets.be; www.bnpparibasmarkets.nl) and identified as an Authorised Offeror in respect of the relevant Non-exempt Offer; and

#### General Consent

- (b) if (and only if) Part A of the applicable Final Terms specifies "General Consent" as "Applicable", each Issuer hereby offers to grant its consent to the use of this Base Prospectus (as supplemented as at the relevant time, if applicable) in connection with a Non-exempt Offer of Securities by any other financial intermediary which satisfies the following conditions:
  - (i) it is authorised to make such offers under applicable legislation implementing the Markets in Financial Instruments Directive (Directive 2004/39/EC); and
  - (ii) it accepts each Issuer's offer to grant consent to the use of this Base Prospectus by publishing on its website the following statement (with the information in square brackets completed with the relevant information) (the "Acceptance Statement"):

"We, [insert legal name of financial intermediary], refer to the offer of [insert title of relevant Securities] (the "Securities") described in the Final Terms dated [insert date] (the "Final Terms) published by [ ] (the "Issuer"). In consideration of the Issuer offering to grant its consent to our use of the Base Prospectus (as defined in the Final Terms) in connection with the offer of the Securities [specify Member State(s)] during the Offer Period and subject to the other conditions to such consent, each as specified in the Base Prospectus, we hereby accept the offer by the Issuer in accordance with the Authorised Offeror Terms (as specified in the Base Prospectus) and confirm that we are using the Base Prospectus accordingly."

The **Authorised Offeror Terms**, being the terms to which the relevant financial intermediary agrees in connection with using this Base Prospectus, are that the relevant financial intermediary:

- (A) will, and it agrees, represents, warrants and undertakes for the benefit of BNPP B.V. and BNPP that it will, at all times in connection with the relevant Non-exempt Offer:
  - I. act in accordance with, and be solely responsible for complying with, all applicable laws, rules, regulations and guidance of any applicable regulatory bodies (the "Rules") from time to time including, without limitation and in each case, Rules relating to both the appropriateness or suitability of any investment in the Securities by any person and disclosure to any potential Investor, and will immediately inform BNPP B.V. and BNPP if at any time such financial intermediary becomes aware or suspects that it is or may be in violation of any Rules and take all appropriate steps to remedy such violation and comply with such Rules in all respects;

- II. comply with the restrictions set out under "Offering and Sale" in this Base Prospectus;
- III. ensure that any fee (and any other commissions or benefits of any kind) received or paid by that financial intermediary in relation to the offer or sale of the Securities does not violate the Rules and, to the extent required by the Rules, is fully and clearly disclosed to Investors or potential Investors;
- IV. hold all licences, consents, approvals and permissions required in connection with solicitation of interest in, or offers or sales of, the Securities under the Rules;
- V. comply with applicable anti-money laundering, anti-bribery, anti-corruption and "know your client" Rules (including, without limitation, taking appropriate steps, in compliance with such Rules, to establish and document the identity of each potential Investor prior to initial investment in any Securities by the Investor), and will not permit any application for Securities in circumstances where the financial intermediary has any suspicions as to the source of the application monies;
- VI. retain Investor identification records for at least the minimum period required under applicable Rules, and shall, if so requested and to the extent permitted by the Rules, make such records available to BNPP B.V. and BNPP or directly to the appropriate authorities with jurisdiction over BNPP B.V. and BNPP in order to enable BNPP B.V. and BNPP to comply with anti-money laundering, anti-bribery, anti-corruption and "know your client" Rules applying to BNPP B.V. and BNPP;
- VII. ensure that it does not, directly or indirectly, cause BNPP B.V. or BNPP to breach any Rule or subject BNPP B.V. or BNPP to any requirement to obtain or make any filing, authorisation or consent in any jurisdiction;
- VIII. ensure that Investors understand the risks associated with an investment in the Securities;
- IX. comply with the conditions to the consent referred to under "Common conditions to consent" below and any further requirements relevant to the Non-exempt Offer as specified in the applicable Final Terms;
- X. make available to each potential Investor in the Securities the Base Prospectus (as supplemented as at the relevant time, if applicable), the applicable Final Terms and any applicable information booklet provided by the relevant Issuer for such purpose, and not convey or publish any information that is not contained in or entirely consistent with the Base Prospectus;
- XI. if it conveys or publishes any communication (other than the Base Prospectus or any other materials provided to such financial intermediary by or on behalf of the relevant Issuer for the purposes of the relevant Non-exempt Offer) in connection with the relevant Non-exempt Offer, it will ensure that such communication (A) is fair, clear and not misleading and complies with the Rules, (B) states that such financial intermediary has provided such communication independently of the relevant Issuer, that such financial intermediary is solely responsible for such communication and that none of BNPP B.V. or BNPP accepts any responsibility for such communication and (C) does not, without the prior written consent of BNPP B.V. or BNPP (as applicable), use the legal or publicity names of BNPP B.V. or BNPP or any other

name, brand or logo registered by an entity within their respective groups or any material over which any such entity retains a proprietary interest, except to describe the relevant Issuer as issuer of the relevant Securities and the Guarantor as the guarantor of the relevant Securities on the basis set out in the Base Prospectus;

- XII. ensure that no holder of Securities or potential Investor in Securities shall become an indirect or direct client of BNPP B.V. and BNPP for the purposes of any applicable Rules from time to time, and to the extent that any client obligations are created by the relevant financial intermediary under any applicable Rules, then such financial intermediary shall perform any such obligations so arising;
- XIII. co-operate with BNPP B.V. and BNPP in providing such information (including, without limitation, documents and records maintained pursuant to paragraph VI) upon written request from BNPP B.V. or BNPP, as applicable, as is available to such financial intermediary or which is within its power and control from time to time, together with such further assistance as is reasonably requested by BNPP B.V. or BNPP:
  - (i) in connection with any request or investigation by any regulator in relation to the Securities, BNPP B.V. or BNPP; and/or
  - (ii) in connection with any complaints received by BNPP B.V. or BNPP relating to BNPP B.V. or BNPP or another Authorised Offeror including, without limitation, complaints as defined in rules published by any regulator of competent jurisdiction from time to time; and/or
  - (iii) which BNPP B.V. or BNPP may reasonably require from time to time in relation to the Securities and/or as to allow BNPP B.V. or BNPP fully to comply with its own legal, tax and regulatory requirements,

in each case, as soon as is reasonably practicable and, in any event, within any time frame set by any such regulator or regulatory process;

- XIV. during the primary distribution period of the Securities: (i) only sell the Securities at the Issue Price specified in the applicable Final Terms (unless otherwise agreed with the relevant Manager); (ii) only sell the Securities for settlement on the Issue Date specified in the relevant Final Terms; (iii) not appoint any sub-distributors (unless otherwise agreed with the relevant Manager); (iv) not pay any fee or remuneration or commissions or benefits to any third parties in relation to the offering or sale of the Securities (unless otherwise agreed with the relevant Manager); and (v) comply with such other rules of conduct as may be reasonably required and specified by the relevant Manager; and
- XV. either (i) obtain from each potential Investor an executed application for the Securities, or (ii) keep a record of all requests such financial intermediary (x) makes for its discretionary management clients, (y) receives from its advisory clients and (z) receives from its execution-only clients, in each case prior to making any order for the Securities on their behalf, and in each case maintain the same on its files for so long as is required by any applicable Rules;

(B) agrees and undertakes to indemnify each of BNPP B.V. and BNPP (in each case on behalf of such entity and its respective directors, officers, employees, agents, affiliates and controlling persons) against any losses, liabilities, costs, claims, charges, expenses, actions or demands (including reasonable costs of investigation and any defence raised thereto and counsel's fees and disbursements associated with any such investigation or defence) which any of them may incur or which may be made against any of them arising out of or in relation to, or in connection with, any breach of any of the foregoing agreements, representations, warranties or undertakings by such financial intermediary, including (without limitation) any unauthorised action by such financial intermediary or failure by such financial intermediary to observe any of the above restrictions or requirements or the making by such financial intermediary of any unauthorised representation or the giving or use by it of any information which has not been authorised for such purposes by BNPP B.V. or BNPP; and

## (C) agrees and accepts that:

- I. the contract between the relevant Issuer and itself formed upon its acceptance of the relevant Issuer's offer to use the Base Prospectus with its consent in connection with the relevant Non-exempt Offer (the "Authorised Offeror Contract") shall be governed by, and construed in accordance with, French law;
- II. the courts within the jurisdiction of the Paris Court of Appeal (*Cour d'Appel de Paris*) have jurisdiction to settle any dispute arising out of or in connection with the Authorised Offeror Contract (including any dispute relating to any non-contractual obligations arising out of or in connection with the Authorised Offeror Contract) (a "**Dispute**") and the relevant Issuer and the financial intermediary submit to the jurisdiction of such French courts;
- III. for the purposes of I and II, the relevant Issuer and itself waive any objection to the relevant courts on the grounds that they are an inconvenient or inappropriate forum to settle any dispute;
- IV. each of the relevant Issuer and itself will be entitled to enforce those provisions of the Authorised Offeror Contract which are, or are expressed to be, for their benefit, including the agreements, representations, warranties, undertakings and indemnity given by itself pursuant to the Authorised Offeror Terms.

The financial intermediaries referred to in paragraphs (a)(ii), (a)(iii) and (b), are together the "Authorised Offerors" and each an "Authorised Offeror".

Any Authorised Offeror falling within (b) who meets the conditions set out in (b) and the other conditions stated in "Common Conditions to Consent" below and who wishes to use this Base Prospectus in connection with a Non-exempt Offer is required, for the duration of the relevant Offer Period, to publish on its website the Acceptance Statement.

#### Common Conditions to Consent

The conditions to the Issuer's consent to the use of this Base Prospectus in the context of the relevant Non-exempt Offer are (in addition to the conditions described in paragraph (b) if Part A of the applicable Final Terms specifies "General Consent" as "Applicable") that such consent:

(i) is only valid during the Offer Period specified in the applicable Final Terms;

- (ii) only extends to the use of this Base Prospectus to make Non-exempt Offers of the relevant Tranche of Securities in Belgium, France, Luxembourg and the Netherlands as specified in the applicable Final Terms; and
- (iii) the consent is subject to any other conditions set out in Part A of the applicable Final Terms.

The consent referred to above relates to Offer Periods (if any) occurring within 12 months from the date of this Base Prospectus.

The only Relevant Member States which may, in respect of any Tranche of Securities, be specified in the applicable Final Terms (if any relevant Member States are so specified) as indicated in (ii), will be Belgium, France, Luxembourg and the Netherlands and accordingly each Tranche of Securities may only be offered to Investors as part of a Non-exempt Offer in Belgium, France, Luxembourg and the Netherlands as specified in the applicable Final Terms, or otherwise in circumstances in which no obligation arises for BNPP B.V. or BNPP to publish or supplement a prospectus for such offer.

# ARRANGEMENTS BETWEEN INVESTORS AND AUTHORISED OFFERORS

AN INVESTOR INTENDING TO PURCHASE OR PURCHASING ANY SECURITIES IN A NON EXEMPT OFFER FROM AN AUTHORISED OFFEROR WILL DO SO, AND OFFERS AND SALES OF SUCH SECURITIES TO AN INVESTOR BY SUCH AUTHORISED OFFEROR WILL BE MADE, IN ACCORDANCE WITH THE TERMS AND CONDITIONS OF THE OFFER IN PLACE BETWEEN SUCH AUTHORISED OFFEROR AND SUCH INVESTOR INCLUDING ARRANGEMENTS IN RELATION TO PRICE, ALLOCATIONS, EXPENSES AND SETTLEMENT. THE RELEVANT ISSUER WILL NOT BE A PARTY TO ANY SUCH ARRANGEMENTS WITH SUCH INVESTORS IN CONNECTION WITH THE NON-EXEMPT OFFER OR SALE OF THE SECURITIES CONCERNED AND, ACCORDINGLY, THIS BASE PROSPECTUS AND ANY FINAL TERMS WILL NOT CONTAIN SUCH INFORMATION. THE RELEVANT INFORMATION WILL BE PROVIDED BY THE AUTHORISED OFFEROR AT THE TIME OF SUCH OFFER. NONE OF BNPP B.V. OR BNPP HAS ANY RESPONSIBILITY OR LIABILITY TO AN INVESTOR IN RESPECT OF THE INFORMATION DESCRIBED ABOVE.

## Information relating to the use of this Base Prospectus and offer of Securities generally

The distribution of this Base Prospectus and the offering of Securities in certain jurisdictions may be restricted by law. Persons into whose possession this Base Prospectus comes are required by BNPP B.V., BNPP and each Manager to inform themselves about and to observe any such restrictions.

In this Base Prospectus references to U.S.\$ and U.S. dollars are to United States dollars and references to euro, € and EUR are to the currency introduced at the start of the third stage of European economic and monetary union pursuant to the Treaty on the Functioning of the European Union, as amended.

#### RESPONSIBILITY STATEMENT

Each of BNPP B.V. (in respect of itself) and BNPP (in respect of itself and BNPP B.V.) accepts responsibility for the information contained in this Base Prospectus. To the best of the knowledge of each of BNPP B.V. and BNPP (who have taken all reasonable care to ensure that such is the case), the information contained herein is in accordance with the facts and does not omit anything likely to affect the import of such information.

Information contained in this Base Prospectus which is sourced from a third party has been accurately reproduced and, as far as the relevant Issuer is aware and is able to ascertain from information published by the relevant third party, no facts have been omitted which would render the reproduced information inaccurate or misleading. The relevant Issuer has also identified the source(s) of such information.

The applicable Final Terms will (if applicable) specify the nature of the responsibility taken by the relevant Issuer and, if applicable, the Guarantor for the information relating to the underlying asset, index or other item(s) to which the Securities relate, which is contained in such Final Terms.

#### DOCUMENTS INCORPORATED BY REFERENCE

This Base Prospectus should be read and construed in conjunction with the following documents which have been previously published or are published simultaneously with this Base Prospectus and that have been filed with the Netherlands competent authority for the purpose of the Prospectus Directive, and shall be incorporated in, and form part of, this Base Prospectus:

- (a) The terms and conditions of the Securities contained in the base prospectus (the "2014 Base Prospectus") of BNPP B.V. dated 22 August 2014 (as approved by the Authority for the financial Markets (the "2014 Conditions") and the terms and conditions of the Securities contained in the base prospectus (the "2015 Base Prospectus") of BNPP B.V. dated 24 August 2015 (as approved by the Authority for the financial Markets (the "2015 Conditions");
- (b) the English translation of BNP Paribas' document de référence et rapport financier annuel for 2014 including the consolidated financial statements for the year ended 31 December 2014 other than the sections entitled "Person Responsible for the Registration Document", the "Table of Concordance" and any reference to a completion letter (lettre de fin de travaux) therein (the "BNPP 2014 Registration Document");
- (c) the English translation of BNP Paribas' document de référence et rapport financier annuel for 2015 including the consolidated financial statements for the year ended 31 December 2015 other than the sections entitled "Person Responsible for the Registration Document", the "Table of Concordance" and any reference to a completion letter (lettre de fin de travaux) therein (the "BNPP 2015 Registration Document");
- (d) the English translation of BNP Paribas' *Actualisation du Document de référence* other than the sections entitled "Person responsible for the update of the Registration Document" and "Table of Concordance" (the "**First Update to the BNPP 2015 Registration Document**"); and
- (e) the audited annual non-consolidated financial statements of BNPP B.V. as at, and for the years ended, 31 December 2014 (the "BNPP B.V. 2014 Financial Statements") and 31 December 2015 (the "BNPP B.V. 2015 Financial Statements"), such financial statements and the respective auditors' reports thereon, being available as part of the respective statutory annual reports for 2014 and 2015 (the "2014 BNPP B.V. Annual Report" and "2015 BNPP B.V. Annual Report" respectively);

save that any statement contained herein or in a document which is deemed to be incorporated by reference herein shall be deemed to be modified or superseded for the purpose of this Base Prospectus to the extent that such statement is inconsistent with a statement contained in this Base Prospectus or any supplement to this Base Prospectus.

Any non-incorporated parts of a document referred to herein are either deemed not relevant for an investor or are otherwise covered elsewhere in this Base Prospectus.

The information incorporated by reference above is available as follows:

Information Incorporated by Reference	Reference		
Previous Cond	itions		
2014 Conditions	Pages 124 to 270 of the 2014 Base Prospectus		

BNP PARIBAS					
Extracts of Annex XI of the European Regulation 809/2004/EC of 29 April 2004					
3. Risk Factors					
3.1. Prominent disclosure of risk factors that may affect the Issuer's ability to fulfil its obligations under the securities to investors in a section headed "Risk Factors".	Pages 233 to 398 of the BNPP 2015 Registration Document				
investors in a section neaded. Risk Factors.	Pages 65, 66 to 71 of the First Update to the BNPP 2015 Registration Document				
4. Information about the Issuer					
4.1. History and development of the Issuer:	Pages 5 and 6 of the BNPP 2015 Registration Document				
4.1.1. The legal and commercial name of the Issuer;	Page 519 of the BNPP 2015 Registration Document				
4.1.2. The place of registration of the Issuer and its registration number;	Pages 519 and 538 (back cover) of the BNPP 2015 Registration Document				
4.1.3. The date of incorporation and the length of life of the Issuer, except where indefinite;	Page 519 of the BNPP 2015 Registration Document				
<ul><li>4.1.4.</li><li>the domicile and legal form of the Issuer,</li></ul>	Pages 519 and 538 (back cover) of the BNPP 2015 Registration Document				
- the legislation under which the Issuer operates,					
- its country of incorporation, and					
- the address and telephone number of its registered office (or principal place of business if different from its registered office).					
4.1.5. Any recent events particular to the Issuer which are to a material extent relevant to the evaluation of the Issuer's solvency.	Page 125 of the BNPP 2015 Registration Document				
5. Business Overview					
5.1.1. A brief description of	Pages 6 to 15, 159 to 161 and 512 to 518 of the BNPP 2015 Registration Document				
<ul><li>the Issuer's principal activities stating,</li><li>the main categories of products sold and/or services performed.</li></ul>	Page 3 of the First Update to the BNPP 2015 Registration Document				
5.1.2. An indication of any significant new products and/or activities.	Pages 6 to 15, 159 to 161 and 512 to 518 of the BNPP 2015 Registration Document				
5.1.3. A brief description of the principal markets in which the Issuer competes.	Pages 6 to 15, 159 to 161 and 512 to 518 of the BNPP 2015 Registration Document				
5.1.4. The basis for any statements in the registration document made by the Issuer regarding its competitive position.	Pages 6 to 15 and 106 to 116 of the BNPP 2015 Registration Document				
6. Organisational Structure					

6.1. If the Issuer is part of a group, a brief description of the group and of the Issuer's position within it.	Page 4 of the BNPP 2015 Registration Document  Page 3 of the First Update to the BNPP 2015 Registration Document
6.2. If the Issuer is dependent upon other entities within the group, this must be clearly stated together with an explanation of this dependence.	Page 510 of the BNPP 2015 Registration Document
8. Profit Forecasts or Estimates	
8.1. A statement setting out the principal assumptions upon which the Issuer has based its forecast, or estimate.	NA
There must be a clear distinction between assumptions about factors which the members of the administrative, management or supervisory bodies can influence and assumptions about factors which are exclusively outside the influence of the members of the administrative, management or supervisory bodies; be readily understandable by investors; be specific and precise; and not relate to the general accuracy of the estimates underlying the forecast.	
8.2. A report prepared by independent accountants or auditors stating that in the opinion of the independent accountants or auditors the forecast or estimate has been properly compiled on the basis stated, and that the basis of accounting used for the profit forecast or estimate is consistent with the accounting policies of the Issuer.	NA
Where financial information relates to the previous financial year and only contains non-misleading figures substantially consistent with the final figures to be published in the next annual audited financial statements for the previous financial year, and the explanatory information necessary to assess the figures, a report shall not be required provided that the prospectus includes all of the following statements:	
(a) the person responsible for this financial information, if different from the one which is responsible for the prospectus in general, approves that information;	
(b) independent accountants or auditors have agreed that this information is substantially consistent with the final figures to be published in the next annual audited financial statements;	
(c) this financial information has not been audited.	
8.3. The profit forecast or estimate must be prepared on a basis comparable with the historical financial information.	NA
9. Administrative, Management, and Supervisory Bodies	

9.1. Names, business addresses and functions in the Issuer of the following persons, and an indication of the principal activities performed by them outside the Issuer where these are significant with respect to that Issuer:	Pages 30 to 45 and 101 of the BNPP 2015 Registration Document
(a) members of the administrative, management or supervisory bodies;	
(b) partners with unlimited liability, in the case of a limited partnership with a share capital.	
9.2. Administrative, Management, and Supervisory bodies conflicts of interests.	Pages 46 to 68 and 72 to 74 of the BNPP 2015 Registration Document
Potential conflicts of interests between any duties to the issuing entity of the persons referred to in item 9.1 and their private interests and or other duties must be clearly stated.	
In the event that there are no such conflicts, make a statement to that effect.	
10. Major Shareholders	
10.1. To the extent known to the Issuer, state whether the Issuer is directly or indirectly owned or controlled and by whom, and describe the nature of such control, and describe the measures in place to ensure that such control is not abused.	Pages 16 and 17 of the BNPP 2015 Registration Document
10.2. A description of any arrangements, known to the Issuer, the operation of which may at a subsequent date result in a change in control of the Issuer.	Page 17 of the BNPP 2015 Registration Document
11. Financial Information concerning the Issuer's assets at losses	nd liabilities, financial position and profits and
11.1. Historical Financial Information	Pages 4, 21, 103 to 128 , 132 to 232, 400 to 438
Audited historical financial information covering the latest 2 financial years (or such shorter period that the issuer has been in operation), and the audit report in respect of each	of the BNPP 2015 Registration Document  Pages 4, 138 to 242, 384 to 422 of the BNPP 2014 Registration Document
11.2. Financial statements	Pages 132 to 230, 400 to 431 of the BNPP 2015 Registration Document
If the issuer prepares both own and consolidated financial statements, include at least the consolidated financial statements in the registration document.	Pages 138 to 240, 384 to 415 of the BNPP 2014 Registration Document
11.3. Auditing of historical annual financial information	
11.3.1. A statement that the historical financial information has been audited. If audit reports on the historical financial	Pages 231 to 232 and 437 to 438 of the BNPP 2015 Registration Document
information have been refused by the statutory auditors or if they contain qualifications or disclaimers, such refusal or such qualifications or disclaimers must be reproduced in full and the reasons given.	Pages 241 to 242 and 421 to 422 of the BNPP 2014 Registration Document
11.3.2. An indication of other information in the registration document which has been audited by the auditors.	Pages 99 to 100 and 524 to 526 of the BNPP 2015 Registration Document
	Pages 102 to 103 and 492 to 494 of the BNPP 2014 Registration Document

11.4. Age of latest financial information	
11.4.1. The last year of audited financial information may not be older than 18 months from the date of the registration	Pages 132 and 399 of the BNPP 2015 Registration Document
document.	Pages 138 and 383 of the BNPP 2014 Registration Document
11.5. Interim and other financial information	
11.5.1. If the issuer has published quarterly or half yearly financial information since the date of its last audited financial statements, these must be included in the registration document. If the quarterly or half yearly financial information has been reviewed or audited the audit or review report must also be included. If the quarterly or half yearly financial information is unaudited or has not been reviewed state that fact.	Pages 4 to 64 of the First Update to the BNPP 2015 Registration Document
11.6. Legal and arbitration proceedings	Page 158, page 211 to 212 and 411 of the BNPP 2015 Registration Document
	Page 87 of the First Update to the BNPP 2015 Registration Document

	BNP PARIBAS ARBITRAGE ISSUANCE B.V.					
	Extract of the Annex IV of the European Regulation 809/2004/EC					
13.	Financial information concerning the Issuer' profits and losses	s assets and liabilities, financial position and				
13.1	Historical Financial Information	Pages 5-16 of the 2014 BNPP B.V. Annual Report				
		Pages 5-16 of the 2015 BNPP B.V. Annual Report				
13.3	Auditing of historical annual financial information					
13.3.1	A statement that the historical financial information has been audited.	Pages 18-22 of the 2014 BNPP B.V. Annual Report				
		Pages 18-21 of the 2015 BNPP B.V. Annual Report				
13.3.2	An indication of other information in the registration document which has been audited by the auditors.	N/A				
13.3.3	Where financial data in the registration document is not extracted from the issuer's audited financial statements state the source of the data and state	N/A				

	that the data is un-audited.	
13.4	Age of latest financial information	
13.4.1	The last year of audited financial information may not be older than 18 months from the date of the registration document.	Pages 5-8 of the 2015 BNPP B.V. Annual Report
13.5	Interim and other financial information	N/A
13.5.1	If the issuer has published quarterly or half yearly financial information since the date of its last audited financial statements, these must be included in the registration document.	N/A
13.5.2	If the registration document is dated more than nine months after the end of the last audited financial year, it must contain interim financial information, covering at least the first six months of the financial year. If the interim financial information is un-audited state that fact.	N/A

Information contained in the documents incorporated by reference other than information listed in the tables above is for information purposes only.

Each of the documents incorporated by reference in (b) to (e) above will only be made available by the relevant Issuer or the Guarantor (if applicable) to which such document relates.

In addition, copies of any documents incorporated by reference will be made available, free of charge, by BNP Paribas Securities Services ("BP2S"), BNP Paribas Arbitrage S.N.C. ("BNPA") and the other Agents. Requests for such documents should be directed to the specified office of such Agent. Such documents will, along with this Base Prospectus, be available for viewing via the websites of BNPP (www.produitsdebourse.bnpparibas.fr; www.bnpparibasmarkets.be or www.bnpparibasmarkets.nl).

# GENERAL DESCRIPTION OF THE PROGRAMME AND PAYOUT METHODOLOGY UNDER THIS BASE PROSPECTUS

**Issuers** 

BNP Paribas Arbitrage Issuance B.V. ("BNPP B.V.")

BNP Paribas ("BNPP" and, together with its consolidated subsidiaries, the "Group").

Guarantor

BNP Paribas.

Description of the Programme under this Base Prospectus

Warrant and Certificate Programme

**Securities** 

Securities may be issued as Index Securities, Share Securities, Debt Securities, Commodity Securities, Currency Securities or Futures Securities or open end turbo Certificates which will be redeemed on a date determined by the Issuer, acting in good faith, subject as provided herein ("**OET Certificates**"), or any other or further type of warrants or certificates including Hybrid Securities where the Underlying Reference may be any combination of such indices, shares, debt instruments (or debt futures or options contracts), commodities, currencies or futures contracts or other asset classes or types.

**Governing Law** 

The Securities and the Guarantee will be governed by French law.

**Payout Methodology** 

The amount(s) (if any) payable or deliverable, as applicable, under the Securities will be comprised of the following components (each a "**Product Component**"):

- (i) on final redemption or exercise, the Cash Settlement Amount (see Conditions 18 (*Definitions (Warrants)*) and 25 (*Definitions (Certificates)*), and Payout Conditions 1);
- (ii) if Automatic Early Redemption or Automatic Early Expiration is specified as applicable in the applicable Final Terms and an Automatic Early Redemption Event or an Automatic Early Expiration Event occurs, the Automatic Early Redemption Amount or Automatic Early Expiration Payout Amount, as applicable, (see Conditions 22.8 (Automatic Early Expiration (Warrants)) and 29.6(b) (Automatic Early Redemption (Certificates));
- (iii) if an Issuer Call Option, Holder Put Option is specified as applicable in the applicable Final Terms, the relevant Optional Redemption Amount (see Conditions 29.2 (*Issuer Call Option*) and 29.3 (*Holder Put Option*); and/or
- (iv) in the case of Physical Delivery Securities, the Entitlement (see Conditions 18 (*Definitions (Warrants)*) and 25 (*Definitions (Certificates)*).

The terms of a Series of Securities are comprised of (i) the Conditions, (ii) the Annex relevant to the relevant Underlying References and (iii) if selected in the applicable Final Terms, the Payout(s) selected from Annex 1 to the Conditions (the "Payout Conditions") specified in the applicable Final Terms and the related variables specified in the applicable Final Terms (including the relevant valuation provisions) for such Payout(s) (as selected from the Payout Conditions).

Investors must review the Conditions, the Annex relevant to the relevant Underlying Reference and the Payout Conditions, together with the applicable Final Terms to ascertain the terms and conditions applicable to the Securities.

The requirement to publish a prospectus under the Prospectus Directive only applies to Securities which are to be admitted to trading on a regulated market in the European Economic Area and/or offered to the public in the European Economic Area other than in circumstances where an exemption is available under Article 3.2 of the Prospectus Directive (as implemented in the relevant Member State(s)). Under this Base Prospectus, the Issuers may issue Exempt Securities (being Securities for which no prospectus is required to be published under the Prospectus Directive). In the case of Exempt Securities, any terms and conditions not contained in this Base Prospectus which are applicable to such Exempt Securities will be set out in a pricing supplement document (the "Pricing Supplement"). The Agency Agreement, as amended or supplemented from time to time (as defined in the Conditions), sets out the form of Pricing Supplement for Exempt Securities which are Securities. For the purposes of any Exempt Securities, references in the Conditions to "Final Terms" shall be deemed to include a reference to "Pricing Supplement".

The Holder must pay all taxes, duties and/or expenses arising from the disposal, exercise and settlement or redemption of the Securities and/or the delivery or transfer of the Entitlement.

The relevant Issuer and the Guarantor (if any) shall deduct from amounts payable or assets deliverable to Holders certain taxes and expenses not previously deducted from amounts paid or assets delivered to Holders, as the Calculation Agent determines are attributable to the Securities.

Payments will be subject in all cases to (i) any fiscal or other laws and regulations applicable thereto in the place of payment, (ii) any withholding or deduction required pursuant to an agreement described in Section 1471(b) of the U.S. Internal Revenue Code of 1986 (the "Code") or otherwise imposed pursuant to Sections 1471 through 1474 of the Code, any regulations or agreements thereunder, any official interpretations thereof, or any law implementing an intergovernmental approach thereto and (iii) any withholding or deduction required pursuant to Section 871(m) of the Code.

**Exempt Securities** 

Taxation

## [FORM OF FINAL TERMS]

# FINAL TERMS DATED [●]

# [BNP Paribas Arbitrage Issuance B.V.

(incorporated in The Netherlands)
(as Issuer)]

#### **BNP Paribas**

(incorporated in France)
(as [Issuer] [Guarantor])

(Warrant and Certificate Programme)

[insert title of Securities]

## [BNP Paribas Arbitrage S.N.C.

(as Manager)]

Any person making or intending to make an offer of the Securities may only do so[:

- (i) in those Non-exempt Offer Jurisdictions mentioned in Paragraph 36 of Part A below, provided such person is a Manager or an Authorised Offeror (as such term is defined in the Base Prospectus) and that the offer is made during the Offer Period specified in that paragraph and that any conditions relevant to the use of the Base Prospectus are complied with; or
- (ii) otherwise]<sup>3</sup> in circumstances in which no obligation arises for the Issuer[, the Guarantor] or any Manager to publish a prospectus pursuant to Article 3 of the Prospectus Directive or to supplement a prospectus pursuant to Article 16 of the Prospectus Directive, in each case, in relation to such offer.

[Neither][None of] the Issuer [nor], [the Guarantor or] any Manager has authorised, [n]or [do they] authorise[s], the making of any offer of Securities in any other circumstances.

[Investors should note that if a supplement to or an updated version of the Base Prospectus referred to below is published at any time during the Offer Period (as defined below), such supplement or updated base prospectus, as the case may be, will be published and made available in accordance with the arrangements applied to the original publication of these Final Terms. Any investors who have indicated acceptances of the Offer (as defined below) prior to the date of publication of such supplement or updated version of the Base Prospectus, as the case may be, (the "**Publication Date**") have the right within two working days of the Publication Date to withdraw their acceptances.]<sup>4</sup>

-

Include this wording where a non-exempt offer of Securities is anticipated.

Include in respect of issues of Securities where the public offer period spans a supplement to the Base Prospectus or an update to the Base Prospectus.

#### PART A – CONTRACTUAL TERMS

[Terms used herein shall be deemed to be defined as such for the purposes of the Conditions set forth in the Base Prospectus dated 5 July 2016 [, [the][each] Supplement[s] to the Base Prospectus published and approved on or before the date of these Final Terms (copies of which are available as described below) and any other Supplement to the Base Prospectus which may have been published and approved before the issue of any additional amount of Securities (the "Supplements") (provided that to the extent any such Supplement (i) is published and approved after the date of these Final Terms and (ii) provide for any change to the Conditions of the Securities such changes shall have no effect with respect to the Conditions of the Securities to which these Final Terms relate)] which [together] constitute[s] a base prospectus for the purposes of Directive 2003/71/EC, as amended (the "Prospectus Directive") (the "Base Prospectus"). This document constitutes the Final Terms of the Securities described herein for the purposes of Article 5.4 of the Prospectus Directive and must be read in conjunction with the Base Prospectus. Full information on [BNP Paribas Arbitrage Issuance B.V.]/[BNP Paribas] (the "Issuer") [and BNP Paribas (the "Guarantor")] and the offer of the Securities is only available on the basis of the combination of these Final Terms and the Base Prospectus. [A summary of the Securities (which comprises the Summary in the Base Prospectus as amended to reflect the provisions of these Final Terms) is annexed to these Final Terms.] [The Base Prospectus [and any Supplement(s) to the Base Prospectus] [and these Final Terms]<sup>5</sup> [is/are] available for viewing at [address] [and] [website] and copies may be obtained free of charge at the specified offices of the Security Agents.]]

[The following alternative language applies if the first tranche of an issue which is being increased was issued under a Base Prospectus with an earlier date.

Terms used herein shall be deemed to be defined as such for the purposes of the Conditions (the "Conditions") set forth in the Base Prospectus dated [original date] [, [the][each] Supplement[s] to it published and approved on or before the date of these Final Terms (copies of which are available as described below) and any other Supplement to it which may have been published and approved before the issue of any additional amount of Securities (the "Supplements") (provided that to the extent any such Supplement (i) is published and approved after the date of these Final Terms and (ii) provide for any change to the Conditions of the Securities such changes shall have no effect with respect to the Conditions of the Securities to which these Final Terms relate)] which are incorporated by reference in the Base Prospectus dated [current date]. This document constitutes the Final Terms of the Securities described herein for the purposes of Article 5.4 of the Prospectus Directive and must be read in conjunction with the Base Prospectus dated [current date] [and any Supplement[s] to it], which [together] constitute[s] a base prospectus for the purposes of the Prospectus Directive (the "Base Prospectus"), including the Conditions incorporated by reference in the Base Prospectus. Full information on [BNP Paribas Arbitrage Issuance B.V.]/[BNP Paribas] (the "Issuer"), [BNP Paribas (the "Guarantor")] and the offer of the Securities is only available on the basis of the combination of these Final Terms, the Base Prospectus. [A summary of the Securities (which comprises the Summary in the Prospectus as amended to reflect the provisions of these Final Terms) is annexed to these Final Terms][The Base Prospectus [and any Supplement[s] to the Base Prospectus and these Final Terms [6] [is/are] available for viewing at [address] [and] [website] and copies may be obtained free of charge at the specified offices of the Security Agents.]

[The following alternative language applies in respect of issues of Securities where the public offer period spans a supplement to the Base Prospectus or an update to the Base Prospectus

Terms used herein shall be deemed to be defined as such for the purposes of the Conditions (the "Conditions") set forth in the Base Prospectus dated [date] [,[the][each] Supplement[s] to the Base Prospectus published and approved on or before the date of these Final Terms (copies of which are available as described below) and any

-

Include in respect of issues of Securities that are listed.

Include in respect of issues of Securities that are listed.

other Supplement to the Base Prospectus which may have been published and approved (such date of publication and approval, the "Publication Date") before the issue of any additional amount of Securities (the "Supplements") (provided that to the extent any such Supplement (i) is published and approved after the date of these Final Terms and (ii) provide for any change to the Conditions of the Securities such changes shall have no effect with respect to the Conditions of the Securities to which these Final Terms relate) (together, the "2015 Base Prospectus")], notwithstanding the approval of an updated base prospectus which will replace the 2015 Base Prospectus (the "2016 Base Prospectus"). This document constitutes the Final Terms of the Securities described herein for the purposes of Article 5.4 of the Prospectus Directive and (i) prior to the Publication Date, must be read in conjunction with the 2015 Base Prospectus, as supplemented, or (ii) on and after the Publication Date, must be read in conjunction with the 2016 Base Prospectus, as supplemented, save in respect of the Conditions which are extracted from the 2015 Base Prospectus as supplemented, as the case may be. The 2015 Base Prospectus, as supplemented, constitutes, and the 2016 Base Prospectus will constitute, a base prospectus for the purposes of the Prospectus Directive. Full information on [BNP Paribas Arbitrage Issuance B.V.]/[BNP Paribas] (the "Issuer") [and BNP Paribas (the "Guarantor")] and the offer of the Securities is only available on the basis of the combination of these Final Terms and [either] [(i) prior to the Publication Date, the 2015 Base Prospectus, as supplemented, or (ii) on or after the Publication Date, the 2016 Base Prospectus, as supplemented], save in respect of the Conditions which are extracted from the 2015 Base Prospectus, as the case may be. The 2015 Base Prospectus, as supplemented, [and these Final Terms]<sup>7</sup> are available, and the 2016 Base Prospectus will be available for viewing at [address] [and] [website] and copies may be obtained from [address].]

[Include whichever of the following apply or specify as "Not applicable" or "(N/A)". Note that the numbering should remain as set out below, even if "Not applicable" is indicated for individual paragraphs or sub paragraphs. Italics denote directions for completing the Final Terms. However, such numbering may change where individual paragraphs or sub-paragraphs are removed.]

References herein to numbered Conditions are to the terms and conditions of the relevant series of Securities and words and expressions defined in such terms and conditions shall bear the same meaning in these Final Terms in so far as they relate to such series of Securities, save as where otherwise expressly provided.

[When completing any final terms consideration should be given as to whether such terms or information constitute "significant new factors" and consequently trigger the need for a supplement to the Base Prospectus under Article 16 of the Prospectus Directive.]

These Final Terms relate to the series of Securities as set out in "Specific Provisions for each Series" below. References herein to "Securities" shall be deemed to be references to the relevant Securities that are the subject of these Final Terms and references to "Security" shall be construed accordingly.

# SPECIFIC PROVISIONS FOR EACH SERIES

SERIES NUMBER	NO. OF SECURIT IES ISSUED	NO OF SECURIT IES	[NO. OF WARRA NTS PER UNIT]	ISIN/[]	COMMO N CODE	[MNEMO NIC CODE	ISSUE PRICE PER [SECURITY /UNIT]		[EXERCI SE PRICE	[REDEM PTION DATE	[EXERCI SE [PERIOD /DATE]	[RELE- VANT JURISDIC TION]		[Insert other variable]
[•]	[●]	[Up to] {●}	[•]	[●]	[•]	[•]	[[insert currency] [●]]/[[●]% of the Notional Amount]	[call/ put]	[[insert currency][ •]]	[●]/[Open End] <sup>8</sup>	[•]	[●]	[•]	[●]
[●]	[●]	[Up to]{●}	[ <b>●</b> ]] <sup>9</sup>	[•]	[●]	[ <b>●</b> ]] <sup>10</sup>	[[insert currency] [●]]/[[●]% of the Notional Amount]	[call/ put]]	[[insert currency] [●]] <sup>11</sup>	[●]/[Open End]]	[●]] <sup>12</sup>	[ <b>●</b> ]] <sup>13</sup>	[●]]	[●]

Include in respect of issues of Securities that are listed.

0092651-0000104 PA:16098519.21

<sup>8</sup> Include for Open Ended Securities

<sup>&</sup>lt;sup>9</sup> Include for Warrants if applicable.

Only applies where the Securities are listed on Euronext Paris or Euronext Amsterdam.

Include for Warrants.

<sup>12</sup> Include for Warrants.

Include for Certificates.

(Where the Final Terms cover more than one series of Securities, the table above should be completed for all variables which will differ across the different series of Securities. The relevant line item for any such variable in the General Provisions below should include the following language: "See the Specific Provisions for each Series [above]".)

## **GENERAL PROVISIONS**

5.

6.

The following terms apply to each series of Securities:

1. Issuer: [BNP Paribas Arbitrage Issuance B.V.]/[BNP Paribas]

2. [Guarantor: BNP Paribas]

3. Trade Date: [specify]

4. Issue Date [and Interest [specify] [Applicable only for Fixed Rate Interest or Coupon Commencement Date]: Rate Payout 3000/1 - Digital Coupon / Coupon Rate Payout 3000/2 - Snowball Digital Coupon]

Consolidation: [The Securities are to be consolidated and form a single series with the [insert title of relevant series of Securities] issued on [insert issue date]/[Not applicable]]

Type of Securities: (a) [Warrants/Certificates]

(b) The Securities are [Index Securities/Share Securities/ Debt Securities / Commodity Securities/ Currency Securities/ Futures Securities/Hybrid Securities].

[The Warrants are [European/American] Style Warrants.

Automatic Exercise [applies/does not apply]. (N.B. Automatic Exercise may only apply in relation to Cash Settled Warrants).]<sup>14</sup>

[The provisions of Annex 2 (Additional Terms and Conditions for Index Securities) shall apply.] [The provisions of Annex 3 (Additional Terms and Conditions for Share Securities) shall apply.] [The provisions of Annex 4 (Additional Terms And Conditions For Debt Securities) shall apply.] [The provisions of Annex 5 (Additional Terms and Conditions for Commodity Securities) shall apply.] [The provisions of Annex 6 (Additional Terms and Conditions for Currency Securities) shall apply.] [The provisions of Annex 7 (Additional Terms and Conditions for Futures Securities) shall apply.] [The provisions of Annex 8 (Additional Terms and Conditions for OET Certificates) shall apply.]

Unwind Costs: [Applicable/Not applicable]

Include for Warrants.

7. Form of Securities:

[Dematerialised bearer form (au porteur)]

8. Business Day Centre(s):

The applicable Business Day Centre[s] for the purposes of the definition of "Business Day" in Condition 1 [is/are]  $[\bullet]$ .

9. Settlement:

Settlement will be by way of [cash payment (Cash Settled Securities)] [and/or] [physical delivery (Physical Delivery Securities)].

10. Rounding Convention for Cash Settlement Amount:

[Rounding Convention 1 (only applicable in the case of Warrants)]/[Rounding Convention 2]/[Not applicable]

- 11. Variation of Settlement:
  - (a) Issuer's option to vary settlement:

The Issuer [has/does not have] the option to vary settlement in respect of the Securities.

(N.B. If the Issuer does not have the option to vary settlement in respect of the Securities, delete the sub-paragraphs of this paragraph 11)

(b) Variation of Settlement of Physical Delivery Securities:

[Notwithstanding the fact that the Securities are Physical Delivery Securities, the Issuer may make payment of the Cash Settlement Amount on the Settlement Date (in the case of Warrants) or on the Redemption Date (in the case of Certificates), and the provisions of Condition 5 will apply to the Securities.]/[The Issuer will procure delivery of the Entitlement in respect of the Securities and the provisions of Condition 5 will not apply to the Securities.]

12. Final Payout

[NA x [●%]]

**[ETS Payout** 

[ETS Final Payout 1250/4

[Insert related provisions from Conditions]]

[ETS Final Payout 1320/1

[Insert related provisions from Conditions]]

[ETS Final Payout 2100

*Insert related provisions from Conditions*]]

[ETS Final Payout 2200/1

[Insert related provisions from Conditions]]

[ETS Final Payout 2200/2

[Insert related provisions from Conditions]]

[ETS Final Payout 2210

[Insert related provisions from Conditions]]

[ETS Final Payout 2300

[Insert related provisions from Conditions]]

[SPS Payout

[SPS Final Payout 3000 - Reverse Convertible Securities [Insert related provisions from Conditions]]

[SPS Final Payout 3001 - Vanilla Call Securities [Insert related provisions from Conditions]]]

Aggregation:

[Applicable / Not applicable]

13. Relevant Asset(s):

[The relevant asset to which the Securities relate [is/are]

[●].]/[Not applicable]

14. Entitlement:

[Applicable/Not applicable/Physical Delivery Option [1/2/3]]

[The Entitlement Amount in relation to each Security is:

- (a) The Entitlement will be evidenced by [insert details of how the Entitlement will be evidenced].]
- (b) [The Entitlement will be [delivered] [Delivered] [insert details of the method of delivery of the Entitlement].]

(N.B. Only applicable in relation to Physical Delivery Securities)

15. [Exchange Rate]/[Conversion Rate]

[The applicable rate of exchange for conversion of any amount into the relevant settlement currency for the purposes of determining the Settlement Price (as defined in the relevant Annex to the Terms and Conditions) or the Cash Settlement Amount (as defined in Condition 1) is [insert rate of exchange and details of how and when such rate is to be ascertained]/[specify]]/[As specified in the OET Certificate Conditions]/[Not applicable].

16. Settlement Currency:

The settlement currency for the payment of [the Cash Settlement Amount] (in the case of Cash Settled Securities)/[the Disruption Cash Settlement Price] (in the case of Physical Delivery Securities) is  $[\bullet]$ .

17. Syndication:

The Securities will be distributed on a [non-]syndicated basis.

[if syndicated, specify names of the Managers]

18. Minimum Trading Size: [specify]/[Not applicable]

19. Principal Security Agent: [BNP Paribas Arbitrage S.N.C.]/ [BNP Paribas Securities

Services]/[BNP Paribas Securities Services in Amsterdam]

/[specify other]

20. Calculation Agent: [BNP Paribas]/[BNP Paribas Arbitrage S.N.C.]/[specify

other][ADDRESS].

21. Governing law: French law

22. Masse provisions (Condition 9.4): [Applicable] [In applicable of the insert below]

details of Representative and alternate Representative and

remuneration, if any:

[Name and address of the Representative: [●]

Name and address of the alternate Representative: [●]]

[The Representation will receive no remuneration/The

Representative will receive a remuneration of [●]].

## PRODUCT SPECIFIC PROVISIONS (ALL SECURITIES)

23. Index Securities: [Applicable/Not applicable]

(a) Index/Basket of Indices/Index

Sponsor(s):

[specify name of Index/Indices]

[specify name of Index Sponsor(s)]

[The [●] Index is a [Component Security]/[Multi-Exchange]

Index.]15

[The [●] Index is a Custom Index]<sup>16</sup>

(b) Index Currency: [specify]

(c) Exchange(s): [specify]

(d) Related Exchange(s): [specify]/[All Exchanges]

(e) Exchange Business Day: [Single Index Basis/All Indices Basis/Per Index Basis/As per

Conditions]

(f) Scheduled Trading Day: [Single Index Basis/All Indices Basis/Per Index Basis/As per

Conditions

(must match election made for Exchange Business Day)

(g) Weighting: [The weighting to be applied to each item comprising the

Basket of Indices to ascertain the Settlement Price is [●]. Each such Weighting shall be subject to adjustment in accordance with Annex 2]/[specify other]. (N.B. Only applicable in relation to Securities relating to a Basket of

Indices)]

Specify each Custom Index (if any).

-

Specify each Composent Security Index and/or Multi-Exchange Index (if any).

(h) Settlement Price:

[Official opening level]/[Official closing level]/[level at the Valuation Time]/[Index Condition 9.1 applies]

(i) Specified Maximum Days of Disruption:

[As per Conditions]/[[specify] Scheduled Trading Days].

[Specified Maximum Days of Disruption will be equal to [●]/[twenty]] (N.B. Only applicable in the case of Custom Indices. If no Specified Maximum Days of Disruption are stated, Specified Maximum Days of Disruption will be equal to twenty)

to tv

(j) Valuation Time:

[Continuous monitoring [specify other] and the relevant time on the relevant Settlement Price Date or Averaging Date, as the case may be, is [Scheduled Closing Time (in the case of Warrants) or the Valuation Time (in the case of Certificates)] each as defined in Condition 1.] [specify].]

(N.B. If no Valuation Time is specified, the Valuation Time will be the Scheduled Closing Time as defined in Condition 1. Not applicable in the case of Custom Indices).

[As per the Conditions]/[[●], being the time specified on the last Valuation Date or an Averaging Date or Observation Date as the case may be, for the calculation of the Settlement Price (N.B. Only applicable in the case of Custom Indices).]

(k) Delayed Redemption on Occurrence of Index Adjustment Event (in the case of Certificates only): [Applicable/Not applicable]

[If applicable:

Principal Protected Termination Amount: [Applicable/Not applicable]

[If Principal Protected Termination Amount is applicable:

Protected Amount: [specify] per cent. of the Notional Amount]

(1) Index Correction Period:

[As per Conditions/specify]

(m) Additional provisions applicable to Custom Indices:

[Applicable/Not applicable]

(If not applicable, delete the remaining sub-paragraphs of this paragraph)

(i) Screen Page:

[specify]

(ii) Custom Index Business Day:

[All Indices Basis/Per Index Basis/Single Index Basis/As per Conditions]

(iii) Scheduled Custom Index Business Day: [All Indices Basis/Per Index Basis/Single Index Basis/As per Conditions]

(N.B. Must match election made for Custom Index Business Day)

	(iv)	Custom Index Correction Period:	[As per Conditions/specify]
	(v)	Delayed Redemption on Occurrence of Custom Index Adjustment Event:	[Applicable/Not applicable]
(n)		nal provisions	[Applicable/Not applicable]
	Valuati	ble to Futures Price on:	(If not applicable, delete the remaining sub-paragraphs of this paragraph)
	(i)	Rolling Futures Contract Securities:	[Yes/No]
	(ii)	Exchange-traded Contract:	[specify]/[If the Index Securities are Rolling Futures Contract Securities: Index Condition 9.2 applies]
	(iii)	Delivery or expiry month:	[specify]/[Not applicable]
			(Not applicable in the case of Index Securities that are Rolling Futures Contract Securities)
	(iv)	Futures or Options Exchange:	[specify]
	(v)	Futures Rollover [Date/Period]:	[specify]/[Not applicable]
	(vi)	Relevant FTP Screen Page:	[specify]/[Not applicable]
	(vii)	Relevant Futures or options Exchange Website:	[specify]/[Not applicable]
Share S	securities:		[Applicable/Not applicable]
(a)	-	)/Share ny/Basket ny/GDR/ADR:	[insert type of Share(s) and Share Company/Basket Companies]
			[Insert details of GDR/ADR] 17
(b)	Relative	e Performance Basket:	[Not applicable/specify]
(c)	Share C	Currency:	[specify]
(d)	ISIN of	Share(s):	[specify]

Specify each GDR or ADR (if any). In the case of Share Securities relating to a GDR/ADR, complete Share Securities Final Terms as applicable for GDR/ADR reference asset(s).

(e)

Exchange(s):

24.

[specify]

(f)	Related Exchange(s):	[specify]/[All Exchanges]
(g)	Exchange Business Day:	[Single Share Basis/All Shares Basis/Per Share Basis/As per Conditions]
(h)	Scheduled Trading Day:	[Single Share Basis/All Shares Basis/Per Share Basis/As per Conditions]
		(must match election made for Exchange Business Day)
(i)	Weighting:	[The weighting to be applied to each item comprising the Basket of Shares to ascertain the Settlement Price is [●]. Each such Weighting shall be subject to adjustment [in accordance with Annex 3]/[specify other]. (N.B. Only applicable in relation to Securities relating to a Basket of Shares)]
(j)	Settlement Price:	[Official closing price]/[Price at the Valuation Time]]
(k)	Specified Maximum Days of Disruption:	[As per Conditions]/[[specify] Scheduled Trading Days].
(1)	Valuation Time:	[Continuous monitoring [specify other] and the relevant time on the relevant Settlement Price Date or Averaging Date, as the case may be, is the Scheduled Closing Time as defined in Condition 1.] [specify] (N.B. If no Valuation Time is specified, the Valuation Time will be the Scheduled Closing Time as defined in Condition 1)]
(m)	Delayed Redemption on	[Not applicable/Applicable]
	Occurrence of an Extraordinary Event (in the	[If applicable:
	case of Certificates only):	Principal Protected Termination Amount: [Applicable/Not applicable]
		[If Principal Protected Termination Amount is applicable:
		Protected Amount: [specify] per cent. of the Notional Amount]]
(n)	Share Correction Period	[As per Conditions/specify]
(o)	Dividend Payment:	[Applicable/Not applicable]
(p)	Listing Change:	[Applicable/Not applicable]
(q)	Listing Suspension:	[Applicable/Not applicable]
(r)	Illiquidity:	[Applicable/Not applicable]

Tender Offer:

1

(s)

[Applicable/Not applicable]<sup>18</sup>

Only to be disapplied for Tokyo EQD Securities.

25. **Debt Securities:** [Applicable/Not applicable]

(a) **Debt Instruments:** [specify] [Not applicable] (Not applicable if Futures Price

Valuation applicable)

Nominal Amount: [The relevant nominal amount is [●] and the Relevant Screen (b)

Page is [●].] [Not applicable]

(Not applicable if Futures Price Valuation applicable)

(c) Exchange **Business** Day

Centre(s):

[specify]

(d) Valuation Time: [specify]

(e) Specified Maximum Days of

Disruption:

[[As defined in Conditions]/[specify] Scheduled Trading Days.] [Not applicable] (Not applicable if Futures Price

Valuation applicable)

(f) Delayed Redemption on Occurrence of Debt Instrument

Redemption Event:

[Applicable/Not applicable]

[*If applicable*:

Principal Protected Termination Amount: [Applicable/ Not

applicable]

[If Principal Protected Termination Amount is applicable:

Protected Amount: [Specify] per cent. of the Notional

Amount]]

(Not applicable if Futures Price Valuation applicable)

(g) Debt Instrument Correction

Period:

[As per the Conditions]/[●]/[Not applicable]

(Not applicable if Futures Price Valuation applicable)

(h) Debt Instrument Issuer: [•]/[Not applicable]

(Not applicable if Futures Price Valuation applicable)

(i) Weighting: [Not applicable/The weighting to be applied to each item

> comprising the Basket of Debt Instruments to ascertain the Settlement Price is [●]. Each such Weighting shall be subject

to adjustment.]

(j) Additional provisions applicable to Futures Price

[Applicable/Not applicable]

Valuation:

(If not applicable, delete the remaining sub-paragraphs of

this paragraph)

(i) Rolling Futures **Contract Securities:** 

[Yes/No]

(ii) Exchange-traded

Contract:

[Specify]/[If the Debt Securities are Rolling Futures Contract

Securities: Debt Condition 7 applies]

		(iii)	Synthetic Debt Instrument:	[include description of the key terms of the synthetic debt instrument]
		(iv)	Delivery or expiry	[Specify]/[Not applicable]
			month:	(Not applicable in the case of Debt Securities that are Rolling Futures Contract Securities)
		(v)	Futures or Options Exchange:	[Specify]
		(vi)	Futures Rollover [Date/Period]:	[Not applicable]/[Specify]
		(vii)	Delayed redemption	[Applicable/Not applicable]
			on Non- Commencement or Discontinuance of an	[If applicable: Principal Protected Termination Amount: [Applicable/Not applicable]
			Exchange-traded Contract:	[If Principal Protected Termination Amount is applicable:
				Protected Amount: [Specify] per cent. of the Notional Amount]]
		(viii)	Daily Settlement Price Correction Period:	[As per the Conditions][Specify]
26.	Commo	odity Seco	urities:	[Applicable/Not applicable]
	(a)		odity/Commodities/ odity Index/Commodity	[specify Commodity/Commodities/Commodity Index/ Commodity Indices]
				[The Sponsor[s] of the Commodity [Index/Indices] [is/are] $[ullet]$
	(b)	Pricing	Date(s):	[specify]
	(c)	Initial F	Pricing Date:	[specify]
	(d)	Final P	ricing Date:	[specify]
	(e)	Commodity Reference Price:		[specify]
				The Price Source is/are [●] <sup>19</sup>
	(f)	Deliver	y Date:	[specify]/[Not applicable]
	(g) Nearby Month:		Month:	[specify]/[Not applicable]
	(h)	Specifie	ed Price:	[specify]/[Not applicable]
	(i)	Exchan	ge:	[specify]/[Not applicable]
	(j)	Disrupt	ion Fallback(s):	[specify]/[As per Conditions]

Delete if using automated Commodity Reference Prices

15

(k)	Valuation Time:	[Continuous monitoring [specify other] and the relevant time on [insert relevant date(s)].]/[specify]
(1)	Specified Maximum Days of Disruption:	[specify] [[●] Commodity Business Days] <sup>20</sup> /[As per Conditions]
(m)	Weighting:	The Weighting to be applied to each item comprising the Commodity Basket is [specify] / [Not applicable]
(n)	Rolling Futures Contract	[Yes/No]
	Securities:	(If not applicable, delete the remaining sub-paragraphs of this paragraph)
(o)	Futures Rollover [Date/Period]:	[Not applicable]/[specify]
Curren	cy Securities:	[Applicable/Not applicable]
(a)	Relevant Screen Page:	[specify]
(b)	The relevant base currency (the "Base Currency") is:	[specify]
(c)	The relevant subject [currency/currencies] ([the]/[each a] "Subject Currency") [is/are]:	[specify]
(d)	Weighting:	[specify]
(e)	Price Source:	[specify]
(f)	Specified Maximum Days of Disruption:	[specify]/[five] Scheduled Trading Days
(g)	Settlement Price:	[specify]
(h)	Valuation Time:	[specify]
(i)	Delayed Redemption on	[Applicable/Not applicable]
	Occurrence of a Disruption Event (in the case of	[If applicable:
	Certificates only):	Principal Protected Termination Amount: [Applicable/Not applicable]
		[If Principal Protected Termination Amount is applicable:
		Protected Amount: [Specify] per cent. of the Notional Amount]]
Futures	s Securities:	[Applicable/Not applicable]
(a)	Future(s):	[insert type of Future(s)]

Only applicable in respect of Commodity Securities linked to a single Commodity.

28.

27.

(b) Exchange(s): [specify]

(c) Exchange Business Day: [Single Future Basis/All Futures Basis/Per Futures Basis/As

per Conditions]

(d) Scheduled Trading Day: [Single Future Basis/All Futures Basis/Per Futures Basis/As

per Conditions]

(must match election made for Exchange Business Day)

(e) Weighting: [The weighting to be applied to each item comprising the

Basket to ascertain the Settlement Price is [●]. Each such Weighting shall be subject to adjustment [in accordance with Annex 7]/[specify other]. (N.B. Only applicable in relation to

Securities relating to a Basket)]

(f) Specified Maximum Days of [A

Disruption:

[As per Conditions]/[[specify] Scheduled Trading Days].

(g) Valuation Time: [Continuous monitoring [specify other] and the relevant time

on the Valuation Date, Observation Date or Averaging Date, as the case may be, is the Scheduled Closing Time as defined in Condition 1.] [specify] (N.B. If no Valuation Time is specified, the Valuation Time will be the Scheduled Closing

*Time as defined in Condition* 1)]

(h) Futures Correction Period: [As per Conditions/specify]

(i) Delayed Redemption on

Occurrence of Futures

Adjustment Event (in the case of Certificates only):

[Applicable/Not applicable]

[If applicable:

Principal Protected Termination Amount: [Applicable/Not

applicable]

[If Principal Protected Termination Amount is applicable:

Protected Amount: [Specify] per cent. of the Notional

Amount]]

29. OET Certificates: [Applicable/Not applicable]

(a) Final Price: [As per OET Certificate Conditions]

(b) Valuation Date: [As per OET Certificate Conditions]/[specify]

(c) Exercise Price: [specify]

(d) Capitalised Exercise Price: [Capitalised Exercise Price applicable, in accordance with the

OET Certificate Conditions]/[Unrounded Capitalised Exercise Price applicable, in accordance with the OET Certificate Conditions] (As set out in sub-paragraph [1] [2] of the definition of "Capitalised Exercise Price" provided in Condition 1 of Annex 8 - Additional Terms and Conditions

*for OET Certificates*)

OET Website(s):

[www.produits debourse.bnpparibas.fr]/[www.bnpparibasmar

kets.be]/[www.bnpparibasmarkets.nl ]/[specify]

Local Business Day Centre(s): [specify] "

(e) Capitalised Exercise Price

Rounding Rule:

[upwards/downwards] [[●] digits] [specify]

(f) Dividend Percentage:

[specify]/[Not applicable]

(N.B. Not applicable in respect of Commodity OET Certificates, Currency OET Certificates or Futures OET

Certificates)

(g) Financing Rate:

(i) Interbank Rate 1 Screen Page:

[specify]

(ii) Interbank Rate 1 Specified Time:

[specify][As per OET Certificate Conditions]

(iii) Interbank Rate 2

Screen Page:

[specify]

(iv) Interbank Rate 2

Specified Time:

[specify][As per OET Certificate Conditions]

(v) Financing Rate

Percentage:

[+/-][*specify*]

(vi) Financing Rate

Range:

[specify]

(h) Automatic Early Redemption:

[Applicable/Not applicable]

(If not applicable, delete the remaining sub-paragraphs of

this paragraph)

(i) Automatic Early Redemption Payout:

[Automatic Early Redemption Payout 2210/1]

[Insert related provisions from Conditions]

[Automatic Early Redemption Payout 2210/2]

[Insert related provisions from Conditions]

(ii) Automatic Early Redemption Date:

[•] Business Days following the Valuation Date.

(iii) Observation Price:

[Official level]/[Opening price]/[Official close]/[Closing price]/[Purchase price]/[Sale price]/[Traded price]/[Bid price]/[Asked price]/[Last price]/[Official settlement price]/[Daily settlement price]/ [high]/[mid]/ [low]/ [bid high]/[bid

low]/[ask high]/[ask low]

(iv) Observation Price

Source:

[specify source]

(v) Observation Time(s):

[At any time during the opening hours of the

Exchange]/[specify]

(vi) Security Threshold:

[As per OET Certificate Conditions]

The Security Threshold in respect of a Relevant Business Day will be published as soon as practicable after its determination on the OET Website(s), as set out in § 29(d)

(vii) Security Threshold

[upwards/downwards] [●] digits] [specify]

Rounding Rule:

(viii) Security Percentage:

[specify]

(ix) Minimum Security

Percentage:

[specify]/[Not applicable]

(x) Maximum Security

Percentage:

[specify]/[Not applicable]

(xi) Reset Date:

[Option [1/2] is applicable]/[Not applicable]

30. Additional Disruption Events:

[Applicable/Not applicable]/[[Change in Law/Hedging

Disruption] does not apply to the Securities]

31. Optional Additional Disruption Events:

(a) [The following Optional Additional Disruption Events apply to the Securities:

(Specify each of the following which applies. N.B. Optional Additional Disruption Events are applicable to certain Index Securities, Share Securities and Commodity Securities. Careful consideration should be given to whether Optional Additional Disruption Events would apply for Currency Securities and if so, the relevant definitions will require amendment.)

[Increased Cost of Hedging]

[Increased Cost of Stock Borrow]

[Insolvency Filing]

(N.B. Only applicable in the case of Share Securities)

[Loss of Stock Borrow]

[[Stop-Loss Event]

[Stop-Loss Event Percentage: [5] per cent.]]

[Currency Event]

[Force Majeure Event]

[Jurisdiction Event]

[Failure to Deliver due to Illiquidity]

[Not applicable]

(N.B. Only applicable in the case of Physical Delivery Securities— Failure to Deliver due to Illiquidity is applicable to certain Share Securities. Careful consideration should be given to whether Failure to Deliver due to Illiquidity would apply to other Physical Delivery Securities)

(b) [The Maximum Stock Loan Rate in respect of [specify in relation to each relevant Share/Security] is [●].

(N.B. Only applicable if Loss of Stock Borrow is applicable)]

[The Initial Stock Loan rate in respect of [specify in relation to each relevant Share/Security] is  $[\bullet]$ .

(N.B. Only applicable if Increased Cost of Stock Borrow is applicable)]

(c) Delayed Redemption on Occurrence of Additional Disruption Event and/or Optional Additional Disruption Event (in the case of Certificates): [Applicable/Not applicable]

[If applicable:

Principal Protected Termination Amount: [Applicable/Not applicable]

[If Principal Protected Termination Amount is applicable:

Protected Amount: [Specify] per cent. of the Notional Amount]]

32. Knock-in Event<sup>21</sup>:

[Applicable/Not applicable]

[If applicable:

[specify]/["greater than"/"greater than or equal to"/"less than"/"less than or equal to"/"within"]]

(If not applicable, delete the remaining sub-paragraphs of this paragraph)

Only applicable in relation to Index Securities, Share Securities, Commodity Securities, Currency Securities and Futures Securities.

(a)	Level:	[Official level]/[Official close]/[last price]/[bid price]/[asked price]/[Standard Level]/[Traded price]/[Not applicable]	
(b)	Knock-in Level/Knock-in Range Level:	[specify]	
(c)	Knock-in Period Beginning Date:	[specify]	
(d)	Knock-in Period Beginning Date Day Convention:	[Applicable/Not applicable]	
(e)	Knock-in Determination Period:	[specify]/[See definition in Condition 16]	
(f)	Knock-in Determination Day(s):	[specify]/[Each [Scheduled Trading Day/ Scheduled Custom Index Business Day/ Commodity Business Day] in the Knock-in Determination Period]	
(g)	Knock-in Period Ending Date:	[specify]	
(h)	Knock-in Period Ending Date Day Convention:	[Applicable/Not applicable]	
(i)	Knock-in Valuation Time:	[specify/See definition in Condition 16]/[Valuation Time]/[Any time on a Knock-in Determination Day]/[Not applicable]	
(j)	Knock-in Observation Price Source:	[specify]	
(k)	Disruption Consequences:	[Applicable/Not applicable]	
Knock-out Event <sup>22</sup> :		[Applicable/Not applicable]	
		[If applicable:	
		[specify]/["greater than"/"greater than or equal to"/"less than"/"less than or equal to"]]	
		(If not applicable, delete the remaining sub-paragraphs of this paragraph)	
(a)	Level:	[Official level]/[Official close]/[last price]/[bid price]/[asked price]/[Standard Level]/[Traded price]/[Not applicable]	
(b)	Knock-out Level /Knock-out Range Level:	[specify]	
(c)	Knock-out Period Beginning Date:	[specify]	
(d)	Knock-out Period Beginning Date Day Convention:	[Applicable/Not applicable]	

Only applicable in relation to Index Securities, Share Securities, Commodity Securities, Currency Securities and Futures Securities.

33.

(e) **Knock-out Determination** 

Period:

[specify]/[See definition in Condition 16]

(f) **Knock-out Determination** 

Day(s):

[specify]/[Each [Scheduled Trading Day/ Scheduled Custom Index Business Day/ Commodity Business Day/ Business

Day in the Knock-out Determination Period

(g) **Knock-out Period Ending** 

Date:

[specify]

(h) **Knock-out Period Ending Date** 

Day Convention:

[Not applicable/Applicable]

(i) Knock-out Valuation Time: [specify]/[See definition in Condition 16] [Any time on a Knock-out Determination Day]/[Valuation Time]/[Not

applicable]

(j) Knock-out Observation Price

Source:

[specify]

(k) **Disruption Consequences:**  [Applicable/Not applicable]

## PROVISIONS RELATING TO WARRANTS

34. Provisions relating to Warrants: [Applicable][Not applicable]

(If not applicable, delete the remaining sub-paragraphs of

this paragraph)

(a) Units:

Warrants must be exercised in Units. Each Unit consists of the number of Warrants set out in "Specific Provisions for each Series" above. (N.B. This is in addition to any requirements relating to "Minimum Exercise Number" or "Maximum Exercise Number" as set out below).

(b) Minimum Exercise Number: The minimum number of Warrants that may be exercised (including automatic exercise) on any day by any Holder is [●] [and Warrants may only be exercised (including automatic exercise) in integral multiples of [•] Warrants in

excess thereof].

(c) Maximum Exercise Number: The maximum number of Warrants that must be exercised on any day by any Holder or group of Holders (whether or not acting in concert) is  $[\bullet]$ . (N.B. not applicable for European

Style Warrants)

(d) Exercise Price(s): The exercise price(s) per [Warrant/Unit] (which may be subject to adjustment in accordance with Annex 3 in the case of Share Securities and Annex 2 in the case of Index Securities and Annex 6 in the case of Commodity Securities) is set out in "Specific Provisions for each Series" above. (N.B. This should take into account any relevant Weighting and, in the case of an Index Security, must be expressed as a

monetary value).

Exercise Date: (e)

The exercise date of the Warrants is set out in "Specific

Provisions for each Series" above, provided that, if such date is not an Exercise Business Day, the Exercise Date shall be the immediately succeeding Exercise Business Day. (N.B. Only applicable in relation to European Style Warrants).

(f) Exercise Period:

The exercise period in respect of the Warrants is set out in "Specific Provisions for each Series" above, [inclusive of the dates specified] [, or if either day specified is not an Exercise Business Day, the immediately succeeding Exercise Business Day]. (N.B. Only applicable in relation to certain American Style Warrants).

(g) Valuation Date:

[The Valuation Date shall be the Actual Exercise Date of the relevant Warrant, subject to adjustments in accordance with Condition 18]/[The Valuation Date shall be the first Scheduled Trading Day following the Actual Exercise Date of the relevant Warrant, subject to adjustments in accordance with Condition 18]/[specify]. (N.B. specify if different from the definition in Condition 18.)

(h) Strike Date:

[specify] (N.B. Only relevant for certain Index, Share, and

Currency Securities)

(i) Averaging:

Averaging [applies/does not apply] to the Warrants. [The Averaging Dates are [specify].]

[In the event that an Averaging Date is a Disrupted Day [Omission/Postponement/Modified Postponement] (as defined in Condition 18) will apply.] (N.B. Not applicable to Index Securities relating to a Custom Index or Commodity Securities)]

(j) Observation Dates:

[specify]/[Not applicable]

[In the event that an Observation Date is a Disrupted Day [Omission/Postponement/Modified Postponement] will apply.] (N.B. Not applicable to Index Securities relating to a Custom Index or Commodity Securities) [Observation Day Disruption Consequences are not applicable.]

(k) Observation Period:

[specify]/[Not applicable]

(1) Settlement Date:

[specify] (N.B.: Only applicable for Cash Settled Warrants if Settlement Date is different from the definition in Condition 18))

(m) Settlement Business Day

["**Settlement Business Day**" for the purposes of Condition 5 means [*specify*].

(N.B. Only applicable in the case of Physical Delivery Warrants)]

(n) Automatic Early Expiration:

[Applicable / Not applicable]

(if not applicable, delete the remaining sub-paragraphs of this paragraph)

[If applicable: ["greater than" / "greater than or equal to" / "less than" / "less than or equal to"]

[AER Knock-out: [Knock-out Event]/[Knock-in Event]

[Insert formula, relevant value(s) and other related provisions from Conditions.]

(i) Automatic Early Expiration Level:

[•]

(ii) Automatic Early
Expiration Valuation
Time:

[specify]

(iii) Automatic Early Redemption Payout:

[Automatic Early Redemption Payout 2200/1]

[Insert related provisions from Conditions]

[Automatic Early Redemption Payout 2200/2]

[Insert related provisions from Conditions]

[Automatic Early Redemption Payout 2210/1]

[Insert related provisions from Conditions]

[Automatic Early Redemption Payout 2210/2]

[Insert related provisions from Conditions]

[SPS Automatic Early Redemption Payout]

[Insert related provisions from Conditions]

(iv) Automatic Early
Expiration Valuation
Time:

[specify]

(v) Automatic Early
Expiration Valuation
Date(s)/Period(s):

[specify]/[AER Knock-out Date]

(vi) Automatic Early
Expiration Settlement
Date:

[specify]/[Not applicable]

(vii) Observation Price Source:

[specify]/[Not applicable]

(viii) Underlying Reference Level:

[Official level]/[Official close]/[last price]/[bid price]/[asked price]/[Standard Underlying Reference Level] /[Traded price]/[Not applicable]

(o) Identification information of Holders as provided by [Applicable/Not applicable]

#### Condition 19:

## PROVISIONS RELATING TO CERTIFICATES

35. Provisions relating to Certificates: [Applicable][Not applicable]

(If not applicable, delete the remaining sub-paragraphs of

this paragraph)

[specify].

(a) Notional Amount of each

Certificate:

(b) Interest [Applicable/Not applicable]

(Applicable only for SPS Payout [OR) and Fixed Rate

Provisions)

(If not applicable, deletete the remaining sub-paragraphs of

 $this\ paragraph)$ 

(i) Interest Period End

Date(s)

[specify]

(ii) Business Day Convention for Interest Period End

Date(s):

[Following/Modified Following/Preceding/None/Not

applicable]

(iii) Interest Payment Date(s): [specify]

(iv) Business Day Convention

for Interest Payment

Date(s):

[Following/Modified Following/Preceding/None/Not

applicable]

(If a Business Day Convention is specified for Interest Period End Date(s), unless Interest Payment Date(s) is (are) expressed to be a number of Business Days after the relevant Interest Period End Final Date, Interest Payment Date(s) must be subject to the same Business Day Convention)

(v) Day Count Faction: [specify]/[unadjusted]

(vi) Determination Dates: [specify] in each year [insert regular payment dates, ignoring

issue date or redemption date in the case of a long or short first or last coupon.] (N.B. only relevant where Day Count

Fraction is Actual/Actual (ICMA))

(vii) Accrual to Redemption: [Applicable/Not applicable]

(viii) Coupon Rate: [Applicable/Not applicable]

(include one or more of the

following if applicable):

[Coupon Rate Payout 3000/1 – Digital Coupon

[insert formula, relevant value(s) and other related

provisions from Payout Conditions]]

[Coupon Rate Payout 3000/2 – Snowball Digital Coupon

[insert formula, relevant value(s) and other related

provisions from Payout Conditions]]

(c) Fixed Rate Provisions [Applicable/Not applicable]

(If not applicable, delete the remaining sub-paragraphs of

this paragraph)

(Specify if more than one fixed rate is to be determined)

(i) Fixed Rate[(s)] of Interest ([including/excluding] on overdue amounts after Redemption Date or date set for early redemption):

[specify] per cent. [per annum].

(ii) Fixed Coupon Amount[(s)]:

[[specify] per Certificate [Not applicable]]

(d) [Instalment Certificates:]

The Certificates [are/are not] Instalment Certificates.

(i) Instalment Amount(s) [specify]

(ii) Instalment Date(s):

[specify]

(e) [Issuer Call Option:]

[Applicable/Not applicable]

(N.B. If not applicable, delete the remaining sub-paragraphs

of this paragraph)

(i) Optional Redemption

Date(s):

[specify]

(ii) Optional Redemption

Valuation Date(s):

[specify]

(iii) Optional Redemption

Amount(s):

[NA x [●] per cent.] [Call Payout 2300]

(iv) Minimum Notice

Period:

[specify]

(v) Maximum Notice

Period:

[specify]

(f) [Holder Put Option:]

[Applicable/Not applicable]

(N.B. If not applicable, delete the remaining sub-paragraphs

of this paragraph)

(i) Optional Redemption

Date(s):

[specify]

(ii) Optional Redemption

Valuation Date(s):

[specify]

(iii) Optional Redemption

Amount(s):

[NA x [●] per cent.]

[Put Payout 2210]

[Put Payout 2300]

[Insert formula, relevant value(s) and related provisions for Payout Conditions]

(iv) Minimum Notice Period: [specify]

(v) Maximum Notice Period:

[specify]

(g) [Automatic Early Redemption<sup>23</sup>:]

[Applicable/Not applicable]

(i) Automatic Early Redemption Event:

"greater than"/"greater than or equal to"/"less than"/"less than or equal to"

[AER Knock-out: [Knock-out Event]/

[Knock-in Event]

[As per Condition 29.6(a)]

[Insert formula, relevant value(s) and other related provisions from Conditions.]]

(If not applicable, delete the remaining sub-paragraphs of this paragraph)

(ii) Automatic Early Redemption Payout: [Automatic Early Redemption Payout 2200/1]

[Insert related provisions from Conditions]

[Automatic Early Redemption Payout 2200/2]

[Insert related provisions from Conditions]

[Automatic Early Redemption Payout 2210/1]

[Insert related provisions from Conditions]

[Automatic Early Redemption Payout 2210/2]

[Insert related provisions from Conditions]

[SPS Automatic Early Redemption Payout]

[Insert related provisions from Conditions]

(iii) Automatic Early Redemption Date(s):

[specify]

(iv) Observation Price

[specify]/[Not applicable]

Only applicable in relation to Index Securities, Share Securities, Commodity Securities, Currency Securities and Futures Securities.

Source:

(v) Underlying Reference Level:

[Official level]/[Official close]/[last price]/[bid price]/[asked price]/[Standard Price]/[Not applicable]

(vi) Automatic Early Redemption Level:

[specify]

(vii) [AER Rate:]

[Insert relevant provisions from Conditions]

(viii) Automatic Early Redemption Valuation

Date(s)/Period(s):

[specify]/[AER Knock-out Date]

(h) [Strike Date:]

[specify]/[Not applicable]/[see item [●] above]

(i) [Strike Price:]

[specify] / [see item [●] above] / [Not applicable]

(j) [Redemption Valuation Date:]

[specify]/[As specified in Condition [●] in relation to Open

End Certificates] /[Not applicable]

(k) [Averaging:]

Averaging [applies/does not apply] to the Securities. [The Averaging Dates are [specify].]

[In the event that an Averaging Date is a Disrupted Day [Omission/Postponement/Modified Postponement] (as defined in Condition 25) will apply.] (N.B. Not applicable to Index Securities relating to a Custom Index or Commodity Securities)

[In the event that an Averaging Date is a Disrupted Day, the provisions of Annex 2 will apply] (N.B. Only applicable to Index Securities relating to a Custom Index)

(l) [Observation Dates:]

[specify]/[Not applicable]

[In the event that an Observation Date is a Disrupted Day [Omission/Postponement/Modified Postponement] will apply.] [Observation Day Disruption Consequences are not applicable.] (N.B. Not applicable to Index Securities relating to a Custom Index or Commodity Securities)

[In the event that an Observation Date is a Disrupted Day, the provisions of Annex 2 will apply] (N.B. Only applicable to Index Securities relating to a Custom Index)

(m) [Observation Period:]

[specify]/[Not applicable]

(n) [Settlement Business Day:]

"Settlement Business Day" for the purposes of Condition 5.1 means [specify]. (N.B. Only applicable in the case of Physical Delivery Securities)

(o) [Cut-off Date:]

[specify]/[Not applicable] (N.B. Only applicable in the case of Physical Delivery Securities and if provisions in

## Conditions not applicable)

(p) Identification information of Holders as provided by Condition 26:

[Applicable / Not applicable]

## **DISTRIBUTION**

36. Non-exempt Offer:

[Applicable] [Not applicable] (if not applicable, delete the remaining placeholders of this paragraph 35 and paragraph 7 of Part B).

(i) Non-exempt Jurisdictions:

Offer

[Specify relevant Member State(s) where the Issuer intends to make Non-exempt Offers (select from the list of Non-exempt Offer Jurisdictions in the Base Prospectus) — which must be jurisdictions where the Base Prospectus and any supplements have been passported (in addition to the jurisdiction where approved and published)]

(ii) Offer Period:

[specify date and, if applicable, time] until [and including] [specify date (and, if applicable, time) or a formula such as "the Issue Date" or "the date which falls [•] Business Days thereafter"][subject to any early closing]

(iii) Financial intermediaries granted specific consent to use the Base Prospectus in accordance with the Conditions in it:

[insert names and addresses of financial intermediaries receiving consent (specific consent)]

(iv) General Consent:

[Not applicable]/[Applicable]

(v) Other Authorised Offeror Terms:

[Not applicable] [Add here any other Authorised Offeror Terms]

(Authorised Offeror Terms should only be included here where General Consent is applicable)

(N.B. Consider any local regulatory requirements necessary to be fulfilled so as to be able to make a non-exempt offer in relevant jurisdictions. No such offer should be made in any relevant jurisdiction until those requirements have been met. Non-exempt offers may only be made into jurisdictions in which the base prospectus (and any supplement) has been notified/passported.)

# Responsibility

The Issuer accepts responsibility for the information contained in these Final Terms. To the best of the knowledge of the Issuer (who has taken all reasonable care to ensure that such is the case), the information contained herein is in accordance with the facts and does not omit anything likely to affect the import of such information.

Signed on behalf of [BNP Paribas Arbitrage Issuance B.V.]/[BNP Paribas]

As Issuer:	
By:	 
Duly authorised	

#### PART B - OTHER INFORMATION

# 1. Listing and Admission to trading – [De-listing]

[The Securities are unlisted.]/[Application [has been/will be] made to list the Securities on [Euronext Paris]/[Euronext Brussels]/[Euronext Amsterdam] and to admit the Securities for trading on [Euronext Paris]/[Euronext Brussels]/[Euronext Amsterdam] [with effect from [●]].

[The de-listing of the Securities on the [exchange/regulated market] specified above shall occur on [specify], subject to any change to such [date/period] by such [exchange/regulated market] or any competent authorities, for which the Issuer [and the Guarantor] shall under no circumstances be liable].

[Estimate of total expenses related to admission to trading:  $[\bullet]$ ]<sup>24</sup>

(Where documenting a fungible issue need to indicate if original Securities are already admitted to trading)

# 2. [Ratings

Ratings:

[The Securities to be issued [[have been]/[are expected to be]] rated [insert details] by [insert credit rating agency name(s)].]

[The Securities have not been rated.]

[Need to include a brief explanation of the meaning of the ratings if this has previously been published by the rating provider:

[•]

(The above disclosure should reflect the rating allocated to Securities of the type being issued under the Programme generally or, where the issue has been specifically rated, that rating.)]]

[[Insert the legal name of the relevant CRA entity] is established in the European Union and is registered under Regulation (EC) No. 1060/2009 (as amended). [As such [insert the legal name of the relevant CRA entity] is included in the list of credit rating agencies published by the European Securities and Markets Authority on its website (https://www.esma.europa.eu/supervision/credit-rating-agencies/risk) in accordance with such Regulation.]

# 3. [Interests of Natural and Legal Persons Involved in the [Issue/Offer]

[Need to include a description of any interest, including conflicting interest, that is material to the issue/offer, detailing the persons involved and the nature of the interest. May be satisfied by the inclusion of the following statement]:

"Save as discussed[in the "Potential Conflicts of Interest" paragraph in the "Risk Factors" in the Base Prospectus], so far as the Issuer is aware, no person involved in the offer of the Securities has an interest material to the offer."]

-

Delete if minimum denomination is less than EUR 100,000 (or its equivalent in the relevant currency as of the Issue Date) or if the Securities are Derivative Securities.

#### [Reasons for the Offer, Estimated Net Proceeds and Total Expenses<sup>25</sup> 4.

Reasons for the offer: (a) [•]

> (See "Use of Proceeds" wording in Base Prospectus - if reasons for offer different from making profit and/or hedging certain risks will need to include those reasons here.)

(b) Estimated net proceeds: [Up to] [●]

> (If proceeds are intended for more than one use will need to split out and present in order of priority. If proceeds insufficient to fund all proposed uses state amount and sources of other funding.)

(c) Estimated total expenses: [•] [*Include breakdown of expenses*]

#### 5. Performance of Underlying/Formula/Other Variable and Other Information concerning the **Underlying Reference**

[Need to include details of where past and further performance and volatility of the index/formula/other variables can be obtained.]

[Where the underlying is an index need to include the name of the index and if the index is not composed by the Issuer need to include details of where the information about the index can be obtained]

The Issuer [intends to provide post-issuance information [specify what information will be reported and where it can be obtained] [does not intend to provide post-issuance information].

#### 6. **Operational Information**

Relevant Clearing System(s): [Euroclear France/Euroclear Netherlands/other]

If other than Euroclear Bank S.A./N.V., Clearstream Banking, S.A., Euroclear France, Euroclear Netherlands, include the relevant identification number(s):

[Identification number(s):]

#### 7. [Terms and Conditions of the Public Offer]

Offer Price: [Issue Price/ specify / The notice indicating the

> Offer Price will be published before the end of the Offer Period (in a case where the Offer Price is

*unknown at the beginning of the Offer Period)*]

[Conditions to which the offer is subject:] [Not applicable/give details]

> [The Issuer will in good faith and in a commercially reasonable manner determine the final amount of Securities issued up to a limit of [•]. The final amount that are issued on [•] will

Disclosure in respect of Estimated Net Proceeds and Total Expenses is only required if reasons for the offer are disclosed and the Securities are derivative securities to which Annex XII of the Prospectus Regulation applies.

be listed on the [Euronext Amsterdam/Euronext Paris/Euronext Brussels/[specify other exchange]]. Securities will be allotted subject to availability in the order of receipt of investors' applications. The final amount of the Securities issued will be determined by the Issuer in light of prevailing market conditions, and in good faith in a commercially reasonable manner depending on the number of Securities which have been agreed to be purchased as of [●].]

[Description of the application process:]

[Not applicable/give details]

[Details of the minimum and/or maximum amount of application:]

[Not applicable/give details]

[Description of possibility reduce subscriptions and manner for refunding excess amount paid by applicants:]

[Not applicable/give details]

[Details of the method and time limits for paying up and delivering the Securities:]

[Not applicable/give details]

[Manner in and date on which results of the offer are to be made public:]

[Not applicable/give details]

[Procedure for exercise of any right of preemption, negotiability of subscription rights and treatment of subscription rights not exercised:]

[Not applicable/give details]

[Process for notification to applicants of the amount allotted and indication whether dealing may begin before notification is made:]

[Not applicable/give details]

[Amount of any expenses and taxes specifically charged to the subscriber or purchaser:]

[Not applicable/give details]

#### [Placing and Underwriting]<sup>26</sup> 8.

[Name(s) and address(es), to the extent known to the Issuer, of the placers in the various countries where the offer takes place:

[None/give details]

Name and address of the co-ordinator(s) of the global offer and of single parts of the offer:<sup>27</sup>

[**•**]

Name and address of any paying agents and depository agents in each country (in addition to the Principal Security Agent):

Entities agreeing to underwrite the issue on a

Where not all of the issue is underwritten, a statement of the portion not covered.

To the extent known to the Issuer, of the placers in the various countries where the offer takes place.

firm commitment basis, and entities agreeing to place the issue without a firm commitment or under "best efforts" arrangements:<sup>28</sup>

When the underwriting agreement has been or  $\ [ullet]$  will be reached:]

# 9. [Yield (in the case of Certificates)

[Fixed Rate Certificates only]

[An indication of yield. Describe the method whereby that yield is calculated in summary form.]]

See "Risk Factors relating to Securities – Potential Conflicts of Interest" in the Base Prospectus for further information.

# [ISSUE SPECIFIC SUMMARY]

[Issue specific summary to be inserted where applicable]

#### TERMS AND CONDITIONS OF THE SECURITIES

The following is the text of the Terms and Conditions of the Securities which will include the additional terms and conditions contained in Annex 1 in relation to the payouts for Securities, the addition terms and conditions contained in Annex 2 in the case of Index Securities, the additional terms and conditions contained in Annex 3 in the case of Share Securities, the additional terms and conditions contained in Annex 5 in the case of Commodity Securities, the additional terms and conditions contained in Annex 6 in the case of Currency Securities, the additional terms and conditions contained in Annex 7 in the case of Futures Securities, the additional terms and conditions contained in Annex 8 in the case of OET Certificates or any other Annex (each, an "Annex" and, together the "Annexes") which may be added from time to time, in the case of any other security linked to any other underlying reference (the "Terms and Conditions").

For the purposes of Securities which are neither admitted to trading on a regulated market in the European Economic Area nor offered in the European Economic Area in circumstances where a prospectus is required to be published under the Prospectus Directive ("**Exempt Securities**"), references in these Terms and Conditions to "Final Terms" shall be deemed to be references to "Pricing Supplement". The expression "**Prospectus Directive**" means Directive 2003/71/EC, as amended, and includes any relevant implementing measure in the relevant Member State of the European Economic Area.

The series of Securities described in the applicable Final Terms (in so far as it relates to such series of Securities) (such Securities being hereinafter referred to as the "Securities") are issued by whichever of BNP Paribas Arbitrage Issuance B.V. ("BNPP B.V.") or BNP Paribas ("BNPP") is specified as the Issuer in the applicable Final Terms (the "Issuer") and references to the Issuer shall be construed accordingly and guaranteed by BNP Paribas ("BNPP" or the "Guarantor") where the Issuer is BNPP B.V.. Securities will be either warrants ("Warrants") or certificates ("Certificates"), as specified in the applicable Final Terms, and references in these Terms and Conditions to "Security", "Securities", "Warrant", "Warrants", "Certificate" and "Certificates" will be construed accordingly.

As used herein, "Tranche" means Securities which are identical in all respects (including as to listing and admission to trading) and "Series" means a Tranche of Securities together with any further Tranche or Tranches of Securities which are (i) expressed to be consolidated and form a single series and (ii) have the same terms and conditions or terms and conditions which are the same in all respects save for the Issue Date, Issue Price, the amount and date of the first payment of interest thereon (if any) and/or the date from which interest starts to accrue (if any), as applicable.

The Securities are issued pursuant to an Agency Agreement dated 5 July 2016 (as amended and/or supplemented from time to time, the "Agency Agreement") between BNPP B.V. as Issuer, BNPP as Issuer or Guarantor (where the Securities are issued by BNPP B.V.), BNP Paribas Securities Services in Amsterdam as agent (if specified in the applicable Final Terms as Agent in respect of the Securities, the "Amsterdam Security Agent"), BNP Paribas Securities Services as agent (the "French Security Agent"), BNP Paribas Arbitrage S.N.C. as agent (if specified in the applicable Final Terms as Agent in respect of the Securities, the "Principal Security Agent"), (each a "Security Agent" and collectively, the "Security Agents").

BNP Paribas or BNP Paribas Arbitrage S.N.C. (as specified in the applicable Final Terms) shall undertake the duties of calculation agent (the "Calculation Agent") in respect of the Securities as set out below and in the applicable Final Terms unless another entity is so specified as calculation agent in the applicable Final Terms. Whenever the Calculation Agent is required to act or to exercice judgment in any way, it will do so in good faith and commercially reasonable manner. The expression "Calculation Agent" shall, in relation to the relevant Securities, include such other specified calculation agent.

The applicable Final Terms for the Securities supplements these Terms and Conditions for the purposes of the Securities.

References herein to the "applicable Final Terms" are to the Final Terms or two or more sets of Final Terms (in the case of any further Securities issued pursuant to Condition 12 and forming a single series with the Securities) (which, for the avoidance of doubt, may be issued in respect of more than one series of Securities) insofar as they relate to the Securities.

Subject as provided in Condition 4 and in the Guarantee (as defined in Condition 1), the obligations of BNPP B.V. with respect to physical delivery (if applicable) and/or the payment of amounts payable by BNPP B.V. are guaranteed by BNPP pursuant to the Guarantee. The original of the Guarantee is held by BNP Paribas Securities Services on behalf of the Holders at its specified office.

Copies of the Agency Agreement (as amended or supplemented from time to time), the Guarantee and the applicable Final Terms may be obtained from the specified office of the relevant Security Agent, save that if the Securities are unlisted, the applicable Final Terms will only be obtainable by a Holder and such Holder must produce evidence satisfactory to the relevant Security Agent as to identity.

Words and expressions defined in the Agency Agreement (as amended or supplemented from time to time) or used in the applicable Final Terms shall have the same meanings where used in these Terms and Conditions unless the context otherwise requires or unless otherwise stated.

The Holders are entitled to the benefit of and are deemed to have notice of and are bound by all the provisions of the Agency Agreement, as amended or supplemented from time to time, (insofar as they relate to the Securities) and the applicable Final Terms, which are binding on them.

# 1. **DEFINITIONS**

For the purposes of these Terms and Conditions, the following general definitions will apply:

- "Account Holder" is as defined in Condition 2.2:
- "Accrual Period" is as defined in Condition 28(c);
- "Actual/Actual (ICMA)" is as defined in Condition 28(c);
- "Actual Exercise Date" is as defined in Condition 18 and Condition 21.1(a);
- "Additional Disruption Event" is as defined in Condition 15.1;
- "AER Knock-out" is as defined in Condition 22.8(b) and Condition 29.6(b);
- "**Affected Item**" is as defined in this Condition 1 under the definition of Strike Date and in Condition 18 (in the case of Warrants) and Condition 25 (in the case of Certificates);
- "Affected Relevant Assets" is as defined in Condition 15.1;
- "Affected Share" is as defined in Condition 15.2(e);
- "Affiliate" means in relation to any entity (the "First Entity"), any entity controlled, directly or indirectly, by the First Entity, any entity that controls, directly or indirectly, the First Entity or any entity directly or indirectly under common control with the First Entity. For these purposes "control" means ownership of a majority of the voting power of an entity;

- "Agency Agreement" (as amended or supplemented from time to time) is as defined in paragraph 5 of these Terms and Conditions;
- "Alternate Cash Amount" is as defined in Condition 5.4:
- "American Style Warrants" is as defined in Condition 20;
- "Annex" and "Annexes" is as defined in paragraph 1 of these Terms and Conditions;
- "Asset Transfer Notice" is as defined in Condition 30.2(a);
- "Automatic Early Expiration Date" is as defined in Condition 22.8(b);
- "Automatic Early Expiration Event" is as defined in Condition 22.8(b);
- "Automatic Early Expiration Level" is as defined in Condition 22.8(b);
- "Automatic Early Expiration Payout Amount" is as defined in Condition 22.8(b);
- "Automatic Early Expiration Settlement Date" is as defined in Condition 22.8(b);
- "Automatic Early Expiration Valuation Date" is as defined in Condition 22.8(b);
- "Automatic Early Expiration Valuation Time" is as defined in Condition 22.8(b);
- "Automatic Early Redemption Amount" is as defined in Condition 29.6(b);
- "Automatic Early Redemption Date" is as defined in Condition 29.6(b);
- "Automatic Early Redemption Event" is as defined in Condition 29.6(a);
- "Automatic Early Redemption Level" is as defined in Condition 29.6(b);
- "Automatic Early Redemption Valuation Date" is as defined in Condition 29.6(b);
- "Automatic Early Redemption Valuation Period" is as defined in Condition 29.6(b);
- "Automatic Early Redemption Valuation Time" is as defined in Condition 29.6(b);
- "Automatic Exercise" is as defined in Condition 20;
- "Averaging" is as defined in Condition 20 (in the case of Warrants) and Condition 27 (in the case of Certificates);
- "Averaging Date" is as defined in Condition 18 (in the case of Warrants) and Condition 25 (in the case of Certificates);
- "Basket Company" is as defined in Condition 15.2(e);
- "Basket of Underlying References" is as defined in Condition 22.8(b) and Condition 29.6(b);
- "Basket Price" is as defined in Condition 22.8(b) and in Condition 29.6(b);
- "BNPP" is as defined in paragraph 3 of these Terms and Conditions;
- "BNPP B.V." is as defined in paragraph 3 of these Terms and Conditions;

"Business Day" means a day (other than a Saturday or Sunday) on which commercial banks are open for general business (including dealings in foreign exchange and foreign currency deposits) in the relevant Business Day Centre(s) and for the purposes of making payments in euro, any day on which the Trans-European Automated Real-Time Gross Settlement Express Transfer (TARGET2) System is open (a "TARGET2 Settlement Day");

"Calculated Additional Disruption Amount" is as defined in Condition 15.2(c)(ii);

"Calculated Additional Disruption Amount Determination Date" is as defined in Condition 15.2(c)(ii);

"Calculation Agent" is as defined in paragraph 6 of these Terms and Conditions and Condition 28(b)(ii);

"Calculation Period" is as defined in Condition 25;

"Call Warrants" is as defined in Condition 20:

"Cancellation Event" is as defined in Condition 15.1;

"Cash Settled Certificates" is as defined in Condition 27;

"Cash Settled Securities" means (a) in the case of an issue of Warrants, Cash Settled Warrants and (b) in the case of an issue of Certificates, Cash Settled Certificates;

"Cash Settled Warrants" is as defined in Condition 20;

"Cash Settlement Amount" is as defined in Condition 18 (in the case of Warrants) and Condition 25 (in the case of Certificates);

"Certificates" is as defined in paragraph 3 of these Terms and Conditions;

"Change in Law" is as defined in Condition 15.1;

"Clearing System" means Clearstream, Luxembourg and/or Euroclear and/or Euroclear France and/or Euroclear Netherlands and/or any additional or alternative clearing system approved by the Issuer and the relevant Security Agent(s) from time to time and specified in the applicable Final Terms;

"Commodity OET Certificate" means a Commodity Security that is an OET Certificate;

"Commodity Securities" is as defined in Condition 2.1;

"Cumulative Coupon" is as defined in Condition 29.6(b);

"Currency Event" is as defined in Condition 15.1;

"Currency OET Certificate" means a Currency Security that is an OET Certificate;

"Currency Securities" is as defined in Condition 2.1;

"Current Interest Period" is as defined in Condition 29.6(b);

"Cut-off Date" is as defined in Condition 25 (in the case of Certificates);

"Day Count Fraction" is as defined in Condition 28(c);

```
"Debt Securities" is as defined in Condition 2.1;
"Delivery Date" is as defined in Condition 30.2(c);
"Delayed Date" is as defined in Condition 30.1;
"Designated Maturity" is as defined in Condition 28(b)(ii);
"Determination Date(s)" is as defined in Condition 28(c);
"Determination Period" is as defined in Condition 28(c);
"Disruption Cash Settlement Price" is as defined in Condition 5.1;
"Documents" is as defined in Condition 13(b);
"due exercise" is as defined in Condition 21.4;
"Entitlement" is as defined in Condition 18 (in the case of Warrants) and Condition 25 (in the case of
Certificates);
"EURIBOR" is as defined in Condition 28(b)(ii)(C);
"Euroclear France Securities" is as defined in Condition 2.2;
"Euroclear France Warrants" is as defined in Condition 21.1;
"Euroclear Netherlands" means Nederlands Centraal Instituut voor Giraal Effectenverkeer B.V.;
"Euroclear Netherlands Securities" is as defined in Condition 2.2;
"Euroclear Netherlands Warrants" is as defined in Condition 21.1(a);
"Euronext Paris" is as defined in Condition 29.2;
"European Style Warrants" is as defined in Condition 20;
"Exempt Securities" is as defined in paragraph 2 of these Terms and Conditions;
"exercise" is as defined in Condition 21.4;
"Exercise Business Day" is as defined in Condition 18;
"Exercise Notice" is as defined in Condition 22.1;
"Exercise Price" is as specified in the applicable Final Terms;
"Expenses" is as defined in Condition 11.2;
"Expiration Date" is as defined in Condition 18;
"Failure to Deliver due to Illiquidity" is as defined in Condition 15.1;
"Failure to Deliver Settlement Price" is as defined in Condition 15.2(e);
"FBF Agreement" is as defined in Condition 28(b)(iii);
```

```
"FBF Rate" is as defined in Condition 28(b)(iii);
"Fixed Rate Certificates" is as defined in Condition 28;
"Floating Rate" is as defined in Condition 28(b)(ii);
"Floating Rate Certificates" is as defined in Condition 28;
"Floating Rate Option" is as defined in Condition 28(b)(ii);
"Force Majeure Event" is as defined in Condition 15.1;
"freely tradable" is as defined in Condition 5.4;
"French Security Agent" is as defined in paragraph 5 of these Terms and Conditions;
"Futures OET Certificate" means a Futures Security that is an OET Certificate;
"Futures Securities" is as defined in Condition 2.1;
"GDR/ADR" is as defined in Condition 2.1;
"General Meeting" is as defined in Condition 9.4;
"Government Authority" is as defined in Condition 15.1;
"Guarantee" means the garantie dated 5 July 2016 executed by BNPP in respect of Securities issued
by BNPP B.V.;
"Guaranteed Cash Settlement Amount" is as defined in Condition 4;
"Guarantor" means BNPP;
"Hedge" is as defined in Condition 15.1;
"Hedging Disruption" is as defined in Condition 15.1;
"Hedging Shares" is as defined in Condition 15.1;
"Holder" is as defined in Condition 2.2;
"Holder of Certificates" is as defined in Condition 2.2;
"Holder of Securities" is as defined in Condition 2.2;
"Hybrid Securities" is as defined in Condition 2.1;
"Increased Cost of Hedging" is as defined in Condition 15.1;
"Increased Cost of Stock Borrow" is as defined in Condition 15.1;
"Index OET Certificate" means an Index Security that is an OET Certificate;
"Index Securities" is as defined in Condition 2.1;
"Initial Stock Loan Rate" is as defined in Condition 15.1;
```

- "**Insolvency Filing**" is as defined in Condition 15.1;
- "Interest Amount" is as defined in Condition 28(b)(v);
- "Interest Determination Date" is as defined in Condition 28(b)(v);
- "Interest Period End Date" is as defined in Condition 28(b)(i);
- "Interest Period End Final Date" is as defined in Condition 28(a) and Condition 28(a)(i);
- "Intervening Period" is as defined in Condition 30.2(d);
- "ISDA Definitions" is as defined in Condition 28(b)(ii);
- "Issuer" is as defined in paragraph 3 of these Terms and Conditions;
- "Jurisdiction Event" is as defined in Condition 15.1;
- "Knock-in Determination Day" is as defined in Condition 16.6;
- "Knock-in Determination Period" is as defined in Condition 16.6;
- "Knock-in Event" is as defined in Condition 16.6;
- "Knock-in Level" is as defined in Condition 16.6;
- "Knock-in Observation Price Source" is as defined in Condition 16.6;
- "Knock-in Period Beginning Date" is as defined in Condition 16.6;
- "Knock-in Period Ending Date" is as defined in Condition 16.6;
- "Knock-in Range Level" is as defined in Condition 16.6;
- "Knock-in Valuation Time" is as defined in Condition 16.6;
- "Knock-out Determination Day" is as defined in Condition 16.6;
- "Knock-out Determination Period" is as defined in Condition 16.6;
- "Knock-out Event" is as defined in Condition 16.6;
- "Knock-out Level" is as defined in Condition 16.6;
- "Knock-out Observation Price Source" is as defined in Condition 16.6;
- "Knock-out Period Beginning Date" is as defined in Condition 16.6;
- "Knock-out Period Ending Date" is as defined in Condition 16.6;
- "Knock-out Range Level" is as defined in Condition 16.6;
- "Knock-out Valuation Time" is as defined in Condition 16.6;
- "Level" is as defined in Condition 16.6;
- "LIBOR" is as defined in Condition 28(b)(ii)(C);

"Linked Interest Certificates" is as defined in Condition 28;

"Local Currency" is as defined in Condition 15.1;

"Local Time" means local time in the city of the relevant Clearing System;

"Loss of Stock Borrow" is as defined in Condition 15.1;

"Luxembourg or Brussels time" is as defined in Condition 21.4;

"Masse" is as defined in Condition 9.4;

"Maximum Stock Loan Rate" is as defined in Condition 15.1;

"Modified Postponement" is as defined in Condition 18 (in the case of Warrants) and Condition 25 (in the case of Certificates);

"Notice Period" is as defined in Condition 29.3;

"Observation Date" is as defined in Condition 18 (in the case of Warrants) and 25 (in the case of Certificates);

"**Observation Period**" is as defined in Condition 18 (in the case of Warrants) and 25 (in the case of Certificates);

"Observation Price Source" is as defined in Condition 22.8(b) and Condition 29.6(b);

"**OET Certificate**" means Securities specified as Open End Turbo Certificates in the applicable Final Terms;

"Omission" is as defined in Condition 18 (in the case of Warrants) and in Condition 25 (in the case of Certificates);

"Open End Certificate" is as defined in Condition 25;

"Optional Additional Disruption Event" is as defined in Condition 15.1;

"Optional Redemption Amount" is as defined in Conditions 29.2 and 29.3;

"Optional Redemption Date" is as defined in Condition 29.2;

"Paris Business Day" is as defined in Condition 28(b)(vii);

"Physical Delivery Certificates" is as defined in Condition 27;

"Physical Delivery Securities" means (a) in the case of an issue of Warrants, Physical Delivery Warrants and (b) in the case of an issue of Certificates, Physical Delivery Certificates;

"Physical Delivery Warrants" is as defined in Condition 20;

"**Postponement**" is as defined in Condition 18 (in the case of Warrants) and in Condition 25 (in the case of Certificates);

"Principal Security Agent" is as defined in paragraph 5 of these Terms and Conditions;

"Proceedings" is as defined in Condition 14;

"Put Warrants" is as defined in Condition 20;

"Quota" is as defined in Condition 23.1(b);

"Redemption Date" is as defined in Condition 29.1;

"Reference Banks" is as defined in Condition 25;

"Related Expenses" is as defined in Condition 11.2;

"Relevant Adjustment Provisions" is as defined in Condition 16.6, in Condition 22.8(b) and 29.6(b);

"Relevant Automatic Early Expiration Valuation Date" is as defined in Condition 22.8(a);

"Relevant Jurisdiction" means the country in which (as the case may be) the Shares or the Shares relating to the depositary receipts are issued (or in which the issuer of such Shares is incorporated) or the Index is based, as specified in the applicable Final Terms;

"Reset Date" is as defined in Condition 28(b)(ii);

"Rolling Futures Contract Securities" means a Security that is specified as such in the applicable Final Terms;

"Scheduled Averaging Date" is as defined in Condition 18 (in the case of Warrants) and Condition 25 (in the case of Certificates);

"Scheduled Closing Time" means, in respect of an Exchange or Related Exchange and a Scheduled Trading Day, the scheduled weekday closing time of such Exchange or Related Exchange on such Scheduled Trading Day, without regard to after hours or any other trading outside of the regular trading session hours subject, in respect of Index Securities, to subparagraphs (b) and (c) of the definition of Valuation Time, and subject, in respect of Share Securities, to subparagraph (c) of the definition of Valuation Time:

"Scheduled Payment Date" is as defined in Condition 30.1;

"Scheduled Strike Date" means any original date that, but for the occurrence of an event causing a Disrupted Day, would have been the Strike Date;

"Scheduled Valuation Date" means any original date that, but for the occurrence of an event causing a Disrupted Day, would have been a Valuation Date;

"Securities" is defined in paragraph 3 of these Terms and Conditions;

"Security Agent" and "Security Agents" are as defined in paragraph 5 of these Terms and Conditions;

"Security Expenses" is as defined in Condition 11.1;

"Series" is as defined in paragraph 4 of these Terms and Conditions;

"Settlement Business Day" is as defined in Condition 5.1;

"Settlement Date" is as defined in Condition 18;

"Settlement Disruption Event" is as defined in Condition 5.1;

"Share" is as defined in Condition 15.2(e);

"Share OET Certificate" means a Share Security that is an OET Certificate;

"Share Securities" is as defined in Condition 2.1;

"Specified Maximum Days of Disruption" means (other than with respect to Commodity Securities, Custom Indices and Currency Securities) eight Scheduled Trading Days or such other number of Scheduled Trading Days specified in the applicable Final Terms, with respect to Currency Securities, five Scheduled Trading Days, with respect to Custom Indices, twenty Scheduled Custom Index Business Days and with respect to Commodity Securities, five Commodity Business Days;

"Stop-Loss Event" is as defined in Condition 15.1;

"Strike Date" means, in the case of Index Securities, Share Securities, Debt Securities or Futures Securities, the Strike Date specified in the applicable Final Terms, or, if such date is not a Scheduled Trading Day, the next following Scheduled Trading Day unless, in the opinion of the Calculation Agent such day is a Disrupted Day. If any such day is a Disrupted Day, then:

- (a) where the Securities are Index Securities relating to a single Index (other than a Component Security Index), Share Securities relating to a single Share, Debt Securities relating to a single Debt Instrument or Futures Securities relating to a single Future, the Strike Date shall be the first succeeding Scheduled Trading Day that is not a Disrupted Day, unless each of the number of consecutive Scheduled Trading Days equal to the Specified Maximum Days of Disruption immediately following the Scheduled Strike Date is a Disrupted Day. In that case, (i) the last such consecutive Scheduled Trading Day shall be deemed to be the Strike Date, notwithstanding the fact that such day is a Disrupted Day and (ii) the Calculation Agent shall determine the relevant level or price:
  - (i) in the case of Index Securities, by determining the level of the Index as of the Valuation Time on the last such consecutive Scheduled Trading Day in accordance with the formula for and method of calculating the Index last in effect prior to the occurrence of the first Disrupted Day using the Exchange traded or quoted price as of the Valuation Time on the last such consecutive Scheduled Trading Day of each security comprised in the Index (or, if an event giving rise to a Disrupted Day has occurred in respect of the relevant security on the last such Scheduled Trading Day, its good faith estimate of the value for the relevant security as of the Valuation Time on the last such consecutive Scheduled Trading Day); or
  - (ii) in the case of Share Securities or Debt Securities or Futures Securities, in accordance with its good faith estimate of the relevant price as of the Valuation Time on the last such consecutive Scheduled Trading Day; or
- (b) where the Securities are Index Securities relating to a single Component Security Index, the Calculation Agent shall determine the relevant level for such Component Security Index using the formula for and method of calculating such Component Security Index last in effect prior to the occurrence of the first Disrupted Day using:
  - (i) in respect of each Component Security not affected by a Market Disruption Event on the Scheduled Strike Date, the exchange traded or quoted price of such Component Security as of the Valuation Time on the Scheduled Strike Date; and
  - (ii) in respect of each Component Security affected (each, an "Affected Component Security") by a Market Disruption Event on the Scheduled Strike Date, the exchange

traded or quoted price for each Affected Component Security on the first succeeding Scheduled Trading Day on which no Market Disruption Event occurs or is continuing with respect to the Affected Component Security, unless each of the number of consecutive Scheduled Trading Days equal to the Specified Maximum Days of Disruption immediately following the Scheduled Strike Date is a day on which a Market Disruption Event occurs or is continuing with respect to the Affected Component Security, in which case, the Calculation Agent shall determine the value, amount, level or price of the Affected Component Security using its good faith estimate of the value, amount, level or price of the relevant Affected Component Security as of the Valuation Time on the last such consecutive Scheduled Trading Day; and

the Strike Date shall be deemed to be the earliest date on which the Calculation Agent determines the level of the Component Security Index in accordance with the above provisions.

- co where the Securities are Index Securities relating to a Basket of Indices (other than a Basket of Component Security Indices), Share Securities relating to a Basket of Shares, Debt Securities relating to a Basket of Debt Instruments or Futures Securities relating to a Basket of Futures, the Strike Date for each Index, Share, Debt Instrument or Future, as the case may be, not affected by the occurrence of a Disrupted Day shall be the Scheduled Strike Date and the Strike Date for each Index, Share, Debt Instrument or Future affected, as the case may be (each an "Affected Item"), by the occurrence of a Disrupted Day shall be the first succeeding Scheduled Trading Day that is not a Disrupted Day relating to the Affected Item unless each of the number of consecutive Scheduled Trading Days equal to the Specified Maximum Days of Disruption immediately following the Scheduled Strike Date is a Disrupted Day relating to the Affected Item. In that case, (i) the last such consecutive Scheduled Trading Day shall be deemed to be the Strike Date for the Affected Item, notwithstanding the fact that such day is a Disrupted Day, and (ii) the Calculation Agent shall determine the relevant level or price using, in relation to the Affected Item:
  - (i) in the case of an Index, the level of that Index as of the Valuation Time on the last such consecutive Scheduled Trading Day in accordance with the formula for and method of calculating that Index last in effect prior to the occurrence of the first Disrupted Day using the Exchange traded or quoted price as of the Valuation Time on the last such consecutive Scheduled Trading Day of each security comprised in that Index (or, if an event giving rise to a Disrupted Day has occurred in respect of the relevant security on the last such consecutive Scheduled Trading Day, its good faith estimate of the value for the relevant security as of the Valuation Time on the last such consecutive Scheduled Trading Day); or
  - (ii) in the case of a Share, Debt Instrument or Future, its good faith estimate of the price for the Affected Item as of the Valuation Time on the last such consecutive Scheduled Trading Day; or
- (d) where the Securities are Index Securities relating to a Basket of Component Security Indices, the Strike Date for each Component Security Index not affected by the occurrence of a Disrupted Day shall be the Scheduled Strike Date, and for each Component Security Index affected (an "Affected Item") by the occurrence of a Disrupted Day, the Calculation Agent shall determine the level of that Component Security Index using the formula for and method

of calculating that Component Security Index last in effect prior to the occurrence of the first Disrupted Day, using:

- (i) in respect of each Component Security not affected by a Market Disruption Event on the Scheduled Strike Date, the exchange traded or quoted price of such Component Security as of the Valuation Time on the Scheduled Strike Date; and
- (ii) in respect of each Component Security affected (each, an "Affected Component Security") by a Market Disruption Event on the Scheduled Strike Date, the exchange traded or quoted price for each Affected Component Security on the first succeeding Scheduled Trading Day on which no Market Disruption Event occurs or is continuing with respect to the Affected Component Security, unless each of the number of consecutive Scheduled Trading Days equal to the Specified Maximum Days of Disruption immediately following the Scheduled Strike Date is a day on which a Market Disruption Event occurs or is continuing with respect to the Affected Component Security, in which case, the Calculation Agent shall determine the value, amount, level or price of such Affected Component Security using its good faith estimate of the value, amount, level or price of the relevant Affected Component Security as of the Valuation Time on the last such consecutive Scheduled Trading Day; and

the Strike Date shall be deemed to be the earliest date on which the Calculation Agent can determine the level of the Component Security Index in accordance with the above provisions; or

(e) in the case of Commodity Securities, the Initial Pricing Date;

"Strike Day" means each date specified as such in the applicable Final Terms and, if Averaging Date Consequences are specified as applicable in the applicable Final Terms, the provisions contained in the definition of "Averaging Date" shall apply mutatis mutandis as if references in such provisions to "Averaging Date" were to "Strike Day";

"Strike Period" means the period specified as such in the applicable Final Terms;

"Substitute Asset" and "Substitute Assets" is as defined in Condition 5.4;

"Substitute Guarantee" is as defined in Condition 13(b);

"Substitute Guarantor" is as defined in Condition 13;

"Substitute Share" is as defined in Condition 15.2(e);

"Substitution Date" is as defined in Condition 15.2(e);

"**sub-unit**" is as defined in Condition 28(a);

"Successor Index" is as defined in Condition 15.2(d);

"Taxes" is as defined in Condition 11.2:

"Terms and Conditions" is as defined in paragraph 1 of these Terms and Conditions;

"Tranche" is as defined in paragraph 4 of these Terms and Conditions;

"Underlying Reference" is as defined in Condition 16.6, 22.8 and 29.6(b);

"Underlying Reference Level" is as defined in Condition 22.8 and 29.6(b);

"Underlying Share" is as defined in Condition 2.1;

"Units" is as defined in Condition 20;

"Valid Date" is as defined in Condition 18 (in the case of Warrants) and Condition 25 (in the case of Certificates);

"Valuation Date" is as defined in Condition 18 (in the case of Warrants) and Condition 25 (in the case of Certificates);

"Valuation Time" is as defined in Condition 18 (in the case of Warrants) and Condition 25 (in the case of Certificates); and

"Warrants" is as defined in paragraph 3 of these Terms and Conditions.

## 2. TYPE, TITLE AND TRANSFER

# 2.1 Type

The Securities relate to a specified index or basket of indices ("Index Securities"), a specified share or basket of shares, or a specified depositary receipt (a "GDR/ADR") referencing a share (an "Underlying Share") or basket of GDRs and/or ADRs ("Share Securities"), a specified debt instrument or basket of debt instruments or futures or options contracts related to a specified debt instrument or basket of debt instruments (synthetic or otherwise) ("Debt Securities"), a specified commodity or commodity index or basket of commodities and/or commodity indices ("Commodity Securities"), a specified currency or basket of currencies ("Currency Securities"), a specified futures contract or basket of futures contract(s) ("Futures Securities") and/or Securities which relate to any combination of such indices, shares, commodities, currencies, futures contract(s) and other asset classes or types ("Hybrid Securities").

If Averaging is specified as applying in the applicable Final Terms, the applicable Final Terms will state the relevant Averaging Dates and, if an Averaging Date is a Disrupted Day, whether Omission, Postponement or Modified Postponement (each as defined in Condition 18 in the case of Warrants or Condition 25 in the case of Certificates) applies.

References in these Terms and Conditions, unless the context otherwise requires, to Cash Settled Securities shall be deemed to include references to (a) Physical Delivery Securities, which include an option (as set out in the applicable Final Terms) at the Issuer's election to request cash settlement of such Security pursuant to Condition 5.3 and where settlement is to be by way of cash payment, and (b) Physical Delivery Securities where settlement is to be automatically varied to be by way of cash payment pursuant to Condition 5.3. References in these Terms and Conditions, unless the context otherwise requires, to Physical Delivery Securities shall be deemed to include references to Cash Settled Securities which include an option (as set out in the applicable Final Terms) at the Issuer's election to request physical delivery of the relevant underlying asset in settlement of such Security pursuant to Condition 5.3 and where settlement is to be by way of physical delivery.

Securities may, if specified in the applicable Final Terms, allow Holders to elect for settlement by way of cash payment and/or by way of physical delivery. Those Securities where the Holder has elected for cash payment will be Cash Settled Securities and those Securities where the Holder has elected for

physical delivery will be Physical Delivery Securities. The rights of a Holder as described in this paragraph may be subject to the Issuer's right to vary settlement as indicated in the applicable Final Terms and will be subject to the Issuer's right to substitute assets or pay the Alternate Cash Amount (as defined below) in lieu of physical delivery in accordance with these Conditions.

#### 2.2 Title to Securities

Title to Securities held through Euroclear France ("Euroclear France Securities") will be evidenced in accordance with Article L.211-3 of the French *Code Monétaire et Financier* by book-entries (inscription en compte). No document of title (including certificats représentatifs pursuant to Article R.211-7 of the French *Code Monétaire et Financier*) will be issued in respect of such Securities. The Securities held through Euroclear France will, upon issue, be inscribed in the books of Euroclear France which will credit the accounts of the relevant Account Holders (including Euroclear S.A./N.V. and Clearstream, Luxembourg). "Euroclear Netherlands Securities" means Securities held by Euroclear Netherlands.

Title to Securities cleared through Euroclear Netherlands is established by account entry in accordance with the Dutch Act on Giro Transfers of Securities (*Wet giraal effectenverkeer*). No physical document or certificate will be issued in respect of such Securities.

For the purpose of these Conditions, "Account Holder" means any authorised financial intermediary institution entitled to hold accounts, directly or indirectly, on behalf of its customers with Euroclear France or Euroclear Netherlands, and includes the depositary bank for Clearstream, Luxembourg and Euroclear and/or any other relevant Clearing System.

For the purpose of these Conditions, "Holder", "Holder of Certificates" and "Holder of Securities" mean the individual or entity whose name appears in the account held by the relevant Account Holder or the Issuer (as the case may be) as being entitled to such Certificates or Securities, as the case may be.

# 2.3 Transfers of Interests of Warrants

Transfers of Warrants may not be effected after the exercise of such Warrants pursuant to Condition 22.

Transfers of Certificates may not be effected after the redemption of such Certificates pursuant to Condition 29.

Subject as set forth in this Condition, all transactions (including permitted transfers of Securities) in the open market or otherwise must be effected through Account Holder(s), subject to and in accordance with the rules and procedures for the time being of the relevant Clearing System(s). Title will pass upon registration of the transfer in the books of the relevant Clearing System.

Any reference herein to Clearstream, Luxembourg and/or Euroclear and/or any other relevant Clearing System shall, whenever the context so permits, be deemed to include a reference to any additional or alternative clearing system approved by the Issuer and the Principal Security Agent from time to time and notified to the Holders in accordance with Condition 10.

## 3. STATUS OF THE SECURITIES AND GUARANTEE

The Securities are unsubordinated and unsecured obligations of the relevant Issuer and rank *pari passu* among themselves.

The Guarantee is an unsubordinated and unsecured obligation of BNPP and will rank *pari passu* with all its other present and future unsubordinated and unsecured obligations subject to such exceptions as may from time to time be mandatory under French law.

#### 4. GUARANTEE

Where the Issuer is BNPP B.V., subject as provided below and in the Guarantee, the Guarantor has unconditionally and irrevocably (a) guaranteed to each Holder all obligations of the Issuer in respect of such Holder's Securities as and when such obligations become due and (b) agreed that if and each time that the Issuer fails to satisfy any obligations under such Securities as and when such obligations become due, the Guarantor will after a demand has been made on the Guarantor pursuant thereto (without requiring the relevant Holder first to take steps against the Issuer or any other person) make or cause to be made such payment or satisfy or cause to be satisfied such obligations as though the Guarantor were the principal obligor in respect of such obligations provided that (i) in the case of Physical Delivery Certificates and, in the case of Physical Delivery Warrants that are Call Warrants, notwithstanding that the Issuer had the right to vary settlement in respect of such Physical Delivery Securities in accordance with Condition 5.3 and exercised such right or failed to exercise such right, the Guarantor will have the right at its sole and unfettered discretion to elect not to deliver or procure delivery of the Entitlement to the Holders of such Physical Delivery Securities, but in lieu thereof, to make payment in respect of each such Physical Delivery Security of an amount determined by the Guarantor in good faith and in a commercially reasonable manner equal to the Cash Settlement Amount that would have been payable upon exercise (in the case of Warrants) or redemption (in the case of Certificates) of such Securities assuming they were Cash Settled Securities calculated pursuant to the terms of the relevant Final Terms, or in the case of lack of liquidity of the underlying, the fair market value of such Security less, except if Unwind Costs is specified as not applicable in the applicable Final Terms, the costs of unwinding any underlying related hedging arrangements (the "Guaranteed Cash Settlement Amount") and (ii) in the case of Securities where the obligations of the Issuer which fail to be satisfied constitute the delivery of the Entitlement to the Holders, the Guarantor will as soon as practicable following the failure by the Issuer to satisfy its obligations under such Securities deliver or procure delivery of such Entitlement using the method of delivery specified in the applicable Final Terms provided that, if in the opinion of the Guarantor, delivery of the Entitlement using such method is not practicable by reason of (A) a Settlement Disruption Event (as defined in Condition 5.1) or (B) if "Failure to Deliver due to Illiquidity" is specified as applying in the applicable Final Terms, a Failure to Deliver due to Illiquidity (as defined in Condition 15.1), in lieu of such delivery the Guarantor will make payment in respect of each such Security of, in the case of (A) above, the Guaranteed Cash Settlement Amount or, in the case of (B) above, the Failure to Deliver Settlement Price (as defined in Condition 15.2). Any payment of the Guaranteed Cash Settlement Amount or the Failure to Deliver Settlement Price, as the case may be, in respect of a Security shall constitute a complete discharge of the Guarantor's obligations in respect of such Security. Payment of the Guaranteed Cash Settlement Amount as the Failure to Deliver Settlement Price, as the case may be, will be made in such manner as shall be notified to the Holders in accordance with Condition 10.

# 5. GENERAL PROVISIONS RELATING TO PHYSICAL SETTLEMENT IN RESPECT OF SECURITIES

# 5.1 Settlement Disruption

If, in the opinion of the Calculation Agent, delivery of the Entitlement using the method of delivery specified in the applicable Final Terms or such commercially reasonable manner as the Calculation Agent has determined is not practicable by reason of a Settlement Disruption Event (as defined below) having occurred and continuing on any Settlement Date (in the case of Warrants) or Delivery Date (in

the case of Certificates), then such Settlement Date or Delivery Date, as the case may be, for such Securities shall be postponed to the first following Settlement Business Day in respect of which there is no such Settlement Disruption Event, provided that the Issuer may elect in good faith and in a commercially reasonable manner to satisfy its obligations in respect of the relevant Security or in the case of Warrants, if applicable, Unit, as the case may be, by delivering the Entitlement using such other commercially reasonable manner as it may select and in such event the Settlement Date or Delivery Date, as the case may be, shall be such day as the Issuer deems appropriate in connection with delivery of the Entitlement in such other commercially reasonable manner. For the avoidance of doubt, where a Settlement Disruption Event affects some but not all of the Relevant Assets comprising the Entitlement, the Settlement Date or Delivery Date, as the case may be, for the Relevant Assets not affected by the Settlement Disruption Event will be the originally designated Settlement Date or Delivery Date, as the case may be.

In the case of Warrants, in the event that a Settlement Disruption Event will result in the delivery on a Settlement Date of some but not all of the Relevant Assets comprising the Entitlement, the Calculation Agent shall determine in its discretion the appropriate *pro rata* portion of the Exercise Price to be paid by the relevant Holder in respect of that partial settlement.

For so long as delivery of the Entitlement is not practicable by reason of a Settlement Disruption Event, then in lieu of physical settlement and notwithstanding any other provision hereof, the Issuer may elect in good faith and in a commercially reasonable manner to satisfy its obligations in respect of the relevant Security or in the case of Warrants, if applicable, Unit, as the case may be, by payment to the relevant Holder of the Disruption Cash Settlement Price (as defined below) on the fifth Business Day following the date that notice of such election is given to the Holders in accordance with Condition 10. Payment of the Disruption Cash Settlement Price will be made in such manner as shall be notified to the Holders in accordance with Condition 10. The Calculation Agent shall give notice as soon as practicable to the Holders in accordance with Condition 10 that a Settlement Disruption Event has occurred. No Holder shall be entitled to any payment in respect of the relevant Security or in the case of Warrants, if applicable, Unit, as the case may be, in the event of any delay in the delivery of the Entitlement due to the occurrence of a Settlement Disruption Event and no liability in respect thereof shall attach to the Issuer or the Guarantor.

For the purposes hereof:

"Disruption Cash Settlement Price" means, in respect of any relevant Security or in the case of Warrants, if applicable, Unit, as the case may be, the fair market value of such Security or in the case of Warrants, if applicable, Unit, as the case may be (disregarding, where the Settlement Disruption Event affected some but not all of the Relevant Assets comprising the Entitlement and such non-affected Relevant Assets have been duly delivered as provided above, the value of such non-affected Relevant Assets), less, except if Unwind Costs is specified as not applicable in the applicable Final Terms, the cost to the Issuer and/or its Affiliates of unwinding any underlying related hedging arrangements all as determined by the Issuer in good faith and in a commercially reasonable manner, plus in the case of Warrants, if applicable and if already paid, the Exercise Price (or, where as provided above some Relevant Assets have been delivered, and a pro rata portion thereof has been paid, such *pro rata* portion);

"Settlement Business Day" has the meaning specified in the applicable Final Terms; and

"**Settlement Disruption Event**" means, in the opinion of the Calculation Agent or, if the proviso to Condition 4 applies, the Guarantor, an event beyond the control of the Issuer or, if the proviso to Condition 4 applies, the Guarantor as a result of which the Issuer or the Guarantor, as the case may be,

cannot make delivery of the Relevant Asset(s) using the method specified in the applicable Final Terms.

# 5.2 Failure to Deliver due to Illiquidity

"Failure to Deliver due to Illiquidity", if specified as applying in the applicable Final Terms, will be an Optional Additional Disruption Event, as described in Condition 15.1 below.

#### 5.3 Variation of Settlement

- (a) If the applicable Final Terms indicate that the Issuer has an option to vary settlement in respect of the Securities, and subject in the case of Warrants to a valid exercise of the Warrants in accordance with these Conditions, the Issuer may at its sole and absolute discretion in respect of each such Security or in the case of Warrants, if applicable, Unit, elect not to pay the relevant Holders the Cash Settlement Amount or to deliver or procure delivery of the Entitlement to the relevant Holders, as the case may be, but, in lieu thereof to deliver or procure delivery of the Entitlement or make payment of the Cash Settlement Amount on the Settlement Date (in the case of Warrants) or Redemption Date (in the case of Certificates) to the relevant Holders, as the case may be. Notification of such election will be given to Holders in accordance with Condition 10.
- (b) If specified in the applicable Final Terms, and subject in the case of Warrants to a valid exercise of Warrants in accordance with these Conditions, the Issuer shall, in respect of each such Security or in the case of Warrants, if applicable, each Unit, in lieu of delivering or procuring the delivery of the Entitlement to the relevant Holders, make payment of the Cash Settlement Amount on the Settlement Date (in the case of Warrants) or Redemption Date (in the case of Certificates) to the relevant Holders.

# 5.4 Issuer's option to Substitute Assets or to pay the Alternate Cash Amount

Following a valid exercise or redemption, as the case may be, of Securities in accordance with these Conditions, the Issuer may, in good faith and in a commercially reasonable manner in respect of such Securities, if the Calculation Agent determines (in good faith and in a commercially reasonable manner) that the Relevant Asset or Relevant Assets, as the case may be, comprise(s) shares which are not freely tradable, elect either (a) to substitute for the Relevant Asset or the Relevant Assets, as the case may be, an equivalent value (as determined by the Calculation Agent in good faith and in a commercially reasonable manner) of such other shares which the Calculation Agent determines, in good faith and in a commercially reasonable manner, are freely tradable (the "Substitute Asset" or the "Substitute Assets", as the case may be) or (b) not to deliver or procure the delivery of the Entitlement or the Substitute Asset or Substitute Assets, as the case may be, to the relevant Holders, but in lieu thereof to make payment to the relevant Holders on the Settlement Date of an amount equal to the fair market value of the Entitlement on the Valuation Date as determined by the Calculation Agent in good faith and in a commercially reasonable manner by reference to such sources as it considers appropriate (the "Alternate Cash Amount"). Notification of any such election will be given to Holders in accordance with Condition 10.

For the purposes hereof, a "freely tradable" share shall mean (i) with respect to the United States, a share which is registered under the Securities Act or not restricted under the Securities Act and which is not purchased from the issuer of such share and not purchased from an Affiliate of the issuer of such share or which otherwise meets the requirements of a freely tradable share for purposes of the Securities Act, in each case, as determined by the Calculation Agent in good faith and in a commercially reasonable manner or (ii) with respect to any other jurisdiction, a share not subject to any legal restrictions on transfer in such jurisdiction.

5.5 Commodity Securities shall not be Physical Delivery Securities.

# 6. GENERAL

None of the Issuer, the Guarantor (if applicable), the Calculation Agent and any Security Agent shall have any responsibility for any errors or omissions in the calculation of any Cash Settlement Amount or of any Entitlement.

The purchase of Securities does not confer on any Holder of such Securities any rights (whether in respect of voting, distributions or otherwise) attaching to any Relevant Asset.

## 7. ILLEGALITY AND FORCE MAJEURE

## 7.1 Illegality

If the Issuer determines that the performance of its obligations under the Securities has become illegal in whole or in part for any reason, the Issuer may, in the case of Warrants, cancel, or in the case of Certificates, redeem all but not some only of the Securities by giving notice to Holders in accordance with Condition 10.

If the Issuer cancels or redeems, as the case may be, the Securities then the Issuer will, if and to the extent permitted by applicable law, pay an amount to each Holder in respect of each Security, or in the case of Warrants, if Units are specified as applicable in the applicable Final Terms, each Unit, as the case may be, held by such Holder, which amount shall be equal to the fair market value of a Security or Unit, as the case may be, notwithstanding such illegality less, except if Unwind Costs is specified as not applicable in the applicable Final Terms, the cost to the Issuer and/or its Affiliates of unwinding any underlying related hedging arrangements plus, in the case of Warrants, if applicable and if already paid by or on behalf of the Holder, the Exercise Price, all as determined by the Calculation Agent in good faith and in a commercially reasonable manner. Payment will be made in such manner as shall be notified to the Holders in accordance with Condition 10.

Should any one or more of the provisions contained in these Terms and Conditions be or become invalid, the validity of the remaining provisions shall not in any way be affected thereby.

# 7.2 Force Majeure

If the Issuer determines that by reason of force majeure or act of state occurring after the Trade Date it becomes impossible or impracticable to perform in whole or in part its obligations under the Securities and/or any related hedging arrangements, the Issuer may, in the case of Warrants, cancel, or in the case of Certificates, redeem the Securities by giving notice to Holders in accordance with Condition 10.

For the purposes of this Condition 7.2, "force majeure" shall have the meaning ascribed to it by applicable law and shall also include the situation where the Issuer determines that by reason of the bankruptcy of the hedging counterparty in relation to the Securities, the Issuer and/or any of its Affiliates is not able to re-establish or substitute the relevant hedging arrangement it deems necessary to hedge the equity price risk or any other relevant price risk including but not limited to the currency risk of the Issuer with respect to the Securities.

If the Issuer cancels or redeems, as the case may be, the Securities then the Issuer will, if and to the extent possible or practicable, pay an amount (if any) to each Holder in respect of each Security, or in the case of Warrants, if Units are specified as applicable in the applicable Final Terms, each Unit, as the case may be, held by such Holder, which amount shall be equal to the fair market value (if any) of a Security or Unit, as the case may be, taking into account such force majeure or act of state less, except

if Unwind Costs is specified as not applicable in the applicable Final Terms, the cost to the Issuer and/or its Affiliates of unwinding any underlying related hedging arrangements plus, in the case of Warrants, if applicable and if already paid by or on behalf of the Holder, the Exercise Price, all as determined by the Calculation Agent in good faith and in a commercially reasonable manner. Any payment will be made in such manner as shall be notified to the Holders in accordance with Condition 10.

#### 8. PURCHASES

The Issuer may, but is not obliged to, at any time purchase Securities at any price in the open market or by tender or private treaty. Any Securities so purchased may be held or resold or surrendered for cancellation.

# 9. SECURITY AGENTS, DETERMINATIONS, MEETINGS PROVISIONS AND MODIFICATIONS

#### 9.1 Security Agents

The specified offices of each of the Security Agents are as set out at the end of these Terms and Conditions.

Each of the Issuer and the Guarantor (if applicable) reserves the right at any time to vary or terminate the appointment of any Security Agent and to appoint further or additional Security Agents, provided that no termination of appointment of the Security Agent shall become effective until a replacement Security Agent shall have been appointed and provided that, so long as any of the Securities are listed on a stock exchange or are admitted to trading by another relevant authority, there shall be a Security Agent having a specified office in each location required by the rules and regulations of the relevant stock exchange or other relevant authority. Notice of any termination of appointment and of any changes in the specified office of any of the Security Agents will be given to Holders in accordance with Condition 10. In acting under the Agency Agreement (as amended or supplemented from time to time), the Security Agent acts solely as agent of the Issuer and the Guarantor (if applicable), and does not assume any obligation or duty to, or any relationship of agency or trust for or with, the Holders and any determinations and calculations made in respect of the Securities by the Security Agent shall (save in the case of manifest error) be final, conclusive and binding on the Issuer, the Guarantor (if applicable), and the respective Holders.

## 9.2 Calculation Agent

In relation to each issue of Securities, the Calculation Agent (whether it be BNP Paribas, BNP Paribas Arbitrage S.N.C. or another entity) acts solely as agent of the Issuer and the Guarantor (if applicable), and does not assume any obligation or duty to, or any relationship of agency or trust for or with, the Holders. All calculations and determinations made in respect of the Securities by the Calculation Agent shall (save in the case of manifest error) be final, conclusive and binding on the Issuer, the Guarantor (if applicable), and the Holders. Because the Calculation Agent may be an Affiliate of the Issuer, potential conflicts of interest may exist between the Calculation Agent and the Holders, including with respect to certain determinations and judgments that the Calculation Agent must make.

The Calculation Agent may, with the consent of the Issuer, delegate any of its obligations and functions to a third party as it deems appropriate.

## 9.3 Determinations by the Issuer and the Guarantor

Any determination made by the Issuer or the Guarantor (if applicable), pursuant to these Terms and Conditions shall (save in the case of manifest error) be final, conclusive and binding on the Issuer, the Guarantor (if applicable), and the Holders.

#### 9.4 Meetings of Holders

If the relevant Final Terms specify that Holders will be grouped automatically for the defence of their common interests constituting a separate legal body called *masse* (the "Masse"), the Masse will be governed by the provisions of Articles L.228-46 *et seq* of the French *Code de commerce* subject to the provisions of sub-paragraph (i) below.

If the relevant Final Terms specify that Holders shall not be grouped in a Masse, a general meeting of Holders (the "**General Meeting**") may be convened to consider some matters relating to any series of Securities as provided hereunder in sub-paragraphs (ii) to (v) below.

#### (i) Representation

If the provisions of the Masse are specified as applicable in the applicable Final Terms, the below provisions will apply:

The names and addresses of the initial Representative of the Masse and its alternate will be set out in the relevant Final Terms. The Representative appointed in respect of the first tranche of any series of Securities will be the representative of the single Masse of all Tranches in such Series.

The Representative will be entitled to such remuneration in connection with its functions or duties as set out in the relevant Final Terms.

In the event of death, retirement or revocation of appointment of the Representative, such Representative will be replaced by another Representative. In the event of the death, retirement or revocation of appointment of the alternate Representative, an alternate will be elected by the general meeting of the Holders.

The place where a general meeting shall be held will be set out in the notice convening such general meeting.

If the provisions of the Masse are specified as applicable in the applicable Final Terms, Holders shall not be represented by any representative of such body.

# (ii) Powers of the General Meetings

The General Meeting is empowered to deliberate on any proposal relating to any matter affecting the interests of the Holders of the Securities and their rights, actions and benefits which now or in the future may accrue with respect to the Securities, including the:

(A) power to agree to any modification of the Securities including but not limited to, a modification of the Exercise Price (in the case of Warrants), Exercise Period (in the case of Warrants), Cash Settlement Amount, Entitlement, Expiration Date (in the case of Warrants), Redemption Date (in the case of Certificates), Settlement Date or more generally the modification of any term which can affect the amount to be paid under a Security or the scheduled payment date, which is proposed by the Issuer;

- (B) power to give any authority or approval which under the provisions of this Condition 9.4 is required to be given by a resolution of the General Meeting;
- (C) power to appoint any persons (whether Holders or not) to a committee or committees to confer upon any such committee or committees any powers or discretions which the Holders could themselves exercise by a resolution of the General Meeting; and
- (D) power to approve any contractual compromise or arrangement proposed to be made between the Issuer and the relevant Holders in respect of the rights of the Holders against the Issuer or against any of its property.

It is specified, however, that a General Meeting may not:

- I. appoint any person as the representative of the Holders of any series for all actions intended to defend the common interests of the Holders, and particularly to bring any court or arbitration action or proceedings, against the Issuer or any Agent; and
- II. agree on (a) any modification of the majority required to pass a resolution of the General Meeting, (b) any proposal relating to a change in the Issuer's corporate purpose or status, (c) any proposal for a settlement or a transaction concerning disputed rights or rights in respect of which court decisions have been handed down, or (d) proposals to merge or demerge the Issuer.

Any resolution passed at a General Meeting of the Holders of a series of Securities, duly convened and held in accordance with the provisions of this Condition, shall be binding upon all the Holders of such series of Securities whether present or not present at the meeting and whether or not voting and each of them shall be bound to give effect to the resolution accordingly and the passing of any resolution shall be conclusive evidence that the circumstances justify its passing.

General Meetings may deliberate validly on first convocation only if Holders present or represented hold at least a fifth of the Securities then, in the case of Warrants, remaining unexercised or, in the case of Certificates, outstanding. On second convocation, no quorum shall be required. Decisions at meetings shall be taken by a two-third majority of votes cast by Holders attending such General Meetings or represented thereat.

Decisions of General Meetings must be published in accordance with the provisions set forth in Condition 10 by the Issuer within 14 calendar days of the result being known provided that non-publication shall not invalidate the resolution.

## (iii) Convening and holding of the General Meeting

The General Meeting shall be convened by an authorised representative of the Issuer or by the liquidators or natural or physical persons performing equivalent functions during any possible winding-up or equivalent insolvency period and held, all with the same formal and deadline conditions as the shareholders' meetings of the Issuer including the provisions of Articles R. 225-66, R. 225-95, R. 225-101, R. 225-106 and R. 225-107 but excluding the provisions of Articles R. 225-72 to R. 225-74 of the French *Code de commerce*.

Any meeting unduly convened may be cancelled. However, the action to cancel this shall not be admissible when all the Holders of the relevant series are present or represented.

The day, time and place of the meeting and agenda of a meeting are determined at its discretion by the person convening it. However, one or more Holders holding at least one thirtieth of the relevant series of Securities then, in the case of Warrants, remaining unexercised or, in the case of Certificates, outstanding are entitled to require that draft resolutions be placed on the agenda. Such resolutions are placed on the agenda and put to the vote by the chairman of the meeting. The meeting shall not deliberate on an item which is not placed on the agenda. The agenda for the meeting may be amended on a second convening.

The meeting shall be chaired by a representative of the Issuer.

An attendance sheet is kept for each meeting. The decisions taken at each meeting are recorded in minutes signed by the members of the committee which are entered in a special register kept at the registered office of the Issuer. The elements that must be included in the attendance sheet and the minutes are the same as with respect to the shareholders' meetings of the Issuer.

All Holders of the relevant series of Securities are entitled to participate in the meeting or to be represented at it by the representative of their choice. Any Holder may vote by correspondence with the same formal and deadline conditions as the shareholders' meetings of the Issuer. Any contrary provision in the articles of association is deemed not to exist. When the quorum is calculated, only voting forms received by the Issuer before the date of the meeting in the manner and within the time limits being the same as for the shareholders' meetings of the Issuer shall be included in such calculation. Forms which do not indicate a voting intention or which express an abstention are treated as negative votes. If the articles of association of the Issuer so provide, Holders who participate in the meeting via videoconferencing or via a telecommunications medium which permits their identification are deemed to be present for calculation of the quorum and the majority.

The rights of each Holder to participate in General Meetings will be evidenced by the entries in the books of the relevant Account Holder of the name of such Holder on the third business day in Paris preceding the date set for the meeting of the relevant General Meeting at 00.00, Paris time. The voting right in General Meetings shall belong to the bare owner (*nu-propriétaire*) of the relevant Securities. Each Security shall confer the right to one vote.

Holders shall not be allowed individually to exercise control over the operations of the Issuer or to request notification of Issuer documents.

## (iv) Information to Holders

Each Holder will have the right, during the 15-day period preceding the holding of the relevant General Meeting, to consult or make a copy of the text of the resolutions which will be proposed and of the reports which will be presented at the General Meeting, all of which will be available for inspection by the relevant Holders at the registered office of the Issuer, at the specified offices of any of the Security Agents during usual business hours and at any other place specified in the notice of the General Meeting. The relevant Holders shall at all times have the same right with regard to the minutes and attendance sheets of the said General Meeting.

#### (v) Expenses

The Issuer will pay all expenses relating to the calling and holding of General Meetings and, more generally, all administrative expenses resolved upon by the General Meeting.

In the case of Certificates, it is expressly stipulated that no expenses may be imputed against interest payable under the Certificates.

#### 9.5 Modifications

The Issuer may modify these Terms and Conditions and/or the Agency Agreement (as amended or supplemented from time to time) without the consent of the Holders in any manner which the Issuer may deem necessary or desirable provided that such modification is not materially prejudicial to the interests of the Holders or such modification is of a formal, minor or technical nature or to cure, correct or supplement a manifest or proven error or to cure, correct or supplement any defective provision contained herein and/or therein or to comply with mandatory provisions of the law of the jurisdiction in which the Issuer is incorporated. Notice of any such modification will be given to the Holders in accordance with Condition 10 but failure to give, or non-receipt of, such notice will not affect the validity of any such modification.

#### 10. NOTICES

All notices to Holders shall be valid if:

- (a) delivered to the relevant Account Holder for communication by them to the Holders;
- (b) in the case of Securities held through Euroclear France listed on Euronext Paris or Euroclear Netherlands Securities listed on Euronext Amsterdam and in the case of OET Certificates and Call Payout 2300, published on the "Certificate" website of the Issuer ("www.produitsdebourse.bnpparibas.fr" or www.bnpparibasmarkets.be or www.bnpparibasmarkets.nl) or other website of the Issuer as may be notified to Holders; and
- (c) for so long as the Securities are listed on a stock exchange or are admitted to trading by another relevant authority, in accordance with the rules and regulations of the relevant stock exchange or other relevant authority. Any such notice shall be deemed to have been given on the second Business Day following such delivery or, if earlier, the date of such publication or, if published more than once, on the date of the first such publication.

#### 11. EXPENSES AND TAXATION

- 11.1 A Holder must pay all taxes, duties and/or expenses, including any applicable depository charges, transaction or exercise charges, stamp duty, stamp duty reserve tax, issue, registration, securities transfer and/or other taxes or duties arising from the disposal, exercise and settlement (in the case of Warrants) or redemption (in the case of Certificates) of the Securities and/or the delivery or transfer of the Entitlement (as applicable) pursuant to the terms of such Securities ("Security Expenses") relating to such Securities as provided above.
- 11.2 The Issuer shall deduct from amounts payable or from assets deliverable to Holders all Related Expenses, not previously deducted from amounts paid or assets delivered to Holders, as the Calculation Agent shall in good faith and in a commercially reasonable manner determine are attributable to the Securities.

For the avoidance of doubt, the Issuer shall not be liable for any Related Expenses and Holders shall be liable to pay the Related Expenses attributable to their Securities.

"Expenses" means Security Expenses and any Related Expenses.

"Related Expenses" means (a) all present, future, prospective, contingent or anticipated Taxes which are (or may be) or were (or may have been) withheld or payable under the laws, regulations or administrative practices of any state (or any political sub-division or authority thereof or therein) and (b) any other present, future, or contingent expenses (including without limitation, any applicable depositary charges, transaction charges, issue registration, securities transfer or other expenses) which are (or may be) or were (or may have been) payable, in each case in respect of or in connection with:

- (a) the issue, transfer or enforcement of the Securities;
- (b) any payment (or delivery of assets) to Holders;
- (c) a person or its agent's assets or any rights, distributions of dividends appertaining to such assets (had such an investor (or agent) purchased, owned, held, realised, sold or otherwise disposed of assets) in such a number as the Calculation Agent, acting in good faith and in a commercially reasonable manner, may determine to be appropriate as a hedge or related trading position in connection with the Securities; or
- (d) any of the Issuer's (or any Affiliates') other hedging arrangements in connection with the Securities.

"Taxes" means taxes, levies, imposts, duties, deductions, withholdings, assessments or other charges (including any stamp, registration or transfer tax, duty or other charge or tax on income, payments (or delivery of assets), profits, capital gains or, for the avoidance of doubt, any withholding or deduction required pursuant to (i) an agreement described in Section 1471(b) of the U.S. Internal Revenue Code of 1986 (the Code) or otherwise imposed pursuant to Sections 1471 through 1474 of the Code, any agreements or regulations thereunder, any official interpretations thereof, or any law implementing an intergovernmental approach thereto) together with any interest, additions to tax or penalties and (ii) Section 871(m) of the Code.

## 12. FURTHER ISSUES

The Issuer shall be at liberty from time to time without the consent of Holders to create and issue further Securities so as to be consolidated with and form a single series with the outstanding Securities.

#### 13. SUBSTITUTION OF THE ISSUER OR THE GUARANTOR

BNPP or any previous substituted company may, at any time, without the consent of the Holders, substitute for itself as guarantor in respect of the Securities any company (the "Substitute Guarantor"), being BNPP or any other company, subject to:

- (a) the creditworthiness of the Substitute Guarantor at such time being at least equal to the creditworthiness of BNPP (or of any previous substitute under this Condition), as determined by the Calculation Agent in good faith and in a commercially reasonable manner by reference to, inter alia, the long term senior debt ratings (if any) assigned by Standard & Poor's Ratings Services, a division of The McGraw-Hill Companies, Inc. and/or Moody's Investors Service Ltd. and/or Fitch Ratings Limited, or any successor rating agency or agencies thereto, or such other rating agency as the Calculation Agent determines to the Substitute Guarantor or, as the case may be, to BNPP (or to any previous substitute under this Condition);
- (b) the Substitute Guarantor having entered into a guarantee (the "Substitute Guarantee") in respect of the Securities in substantially the same form as the Guarantee and such other documents (if any) as may be necessary to give full effect to the substitution (the

"**Documents**") and (without limiting the generality of the foregoing) pursuant to which the Substitute Guarantor shall undertake in favour of each Holder to be bound by these Terms and Conditions and the provisions of the Agency Agreement (as amended or supplemented from time to time) as fully as if the Substitute Guarantor had been named in these Terms and Conditions, the Documents and the Agency Agreement (as amended or supplemented from time to time) as the guarantor in respect of the Securities in place of BNPP (or of any previous substitute under this Condition);

- (c) the Substitute Guarantee and the Documents having been delivered to BNP Paribas Securities Services to be held by BNP Paribas Securities Services for so long as any Securities remain, in the case of Warrants, unexercised or, in the case of Certificates, outstanding and for so long as any claim made against the Substitute Guarantor or the Issuer by any Holder in relation to the Securities, the Substitute Guarantee or the Documents shall not have been finally adjudicated, settled or discharged;
- (d) each stock exchange on which the Securities are listed having confirmed that following the proposed substitution of the Substitute Guarantor (or of any previous substitute under this Condition) it will continue to list the Securities has consented to such substitution (such consent not to be unreasonably withheld or delayed); and
- (e) BNPP (or any previous substitute under this Condition) having given at least 30 days' prior notice of the date of such substitution to the Holders in accordance with Condition 10.

#### 14. GOVERNING LAW

The Securities, the Agency Agreement (as amended or supplemented from time to time) and the Guarantee are governed by, and construed in accordance with, French law, and any action or proceeding in relation thereto ("**Proceedings**") shall be submitted to the jurisdiction of the competent courts in Paris within the jurisdiction of the Paris Court of Appeal (*Cour d'Appel de Paris*). BNPP B.V. elects domicile at the registered office of BNP Paribas currently located at 16 boulevard des Italiens, 75009 Paris.

# 15. ADDITIONAL DISRUPTION EVENTS AND OPTIONAL ADDITIONAL DISRUPTION EVENTS

## 15.1 Definitions

"Additional Disruption Event" means (i) if "Applicable" is specified in the applicable Final Terms, Change in Law and Hedging Disruption, (ii) if "Not applicable" is specified in the applicable Final Terms, none of Change in Law and Hedging, (iii) if "Change in Law does not apply to the Securities" is specified in the applicable Final Terms, Hedging Disruption and (iv) if "Hedging Disruption does not apply to the Securities" is specified in the applicable Final Terms, Change in Law; "Cancellation Event" means, that in the determination of the Calculation Agent, all or some of the Debt Instruments are redeemed prior to their stated maturity date for any reason, and as a result thereof it is impossible, impracticable or unduly onerous for the Issuer or its Affiliates to hedge the Issuer's obligations in respect of the Securities;

"Change in Law" means that, on or after the Trade Date (a) due to the adoption of or any change in any applicable law or regulation (including, without limitation, in respect of any tax law, solvency or capital requirements), or (b) due to the promulgation of or any change in the interpretation or application of any law or regulation by any court, tribunal or regulatory or other supervisory authority with competent jurisdiction (including any action taken by a taxing or financial authority or any

supervisory authority) or the combined effect thereof if occurring more than once, the Issuer determines in good faith and in a commercially reasonable manner that:

- (a) it has become illegal for it or any of its Affiliates to hold, acquire or dispose of any relevant hedge position relating to an Index (in the case of Index Securities), any relevant hedge position relating to a Share (in the case of Share Securities), any relevant hedge position relating to a Debt Instrument (in the case of Debt Securities) or any relevant hedge position relating to a Commodity or Commodity Index (in the case of Commodity Securities) (each a "Hedge"); or
- (b) it or any of its Affiliates would incur a materially increased cost (including, without limitation, in respect of any tax, solvency or capital requirements) in maintaining the Securities in issue or in holding, acquiring or disposing of any Hedge;

"Currency Event" means that, on or after the Trade Date, it has become impracticable, illegal or impossible for the Issuer or any of its Affiliates (a) to convert the relevant currency ("Local Currency") in which the Index, the Shares or the Debt Instruments or any options or futures contracts or other hedging arrangement in relation to the Index or the Shares or the Debt Instruments are denominated, into the Settlement Currency, or exchange or repatriate any funds in the Local Currency or the Settlement Currency outside of the country in which the Index, the Shares or the Debt Instruments or any options or futures contracts in relation to the Index or the Shares respectively are traded due to the adoption of, or any change in, any applicable law, rule, regulation, judgment, order, directive or decree of any Government Authority or otherwise, or (b) for the Calculation Agent to determine a rate or (in the determination of the Calculation Agent) a commercially reasonable rate at which the Local Currency can be exchanged for the Settlement Currency for payment under the Securities;

"Failure to Deliver due to Illiquidity" means, following the exercise of Physical Delivery Securities, in the opinion of the Calculation Agent, it is impossible or impracticable to deliver, when due, some or all of the Relevant Assets (the "Affected Relevant Assets") comprising the Entitlement, where such failure to deliver is due to illiquidity in the market for the Relevant Assets;

"Force Majeure Event" means that, on or after the Trade Date, the performance of the Issuer's obligations under the Securities is prevented or materially hindered or delayed due to:

- (a) any act (other than a Market Disruption Event), law, rule, regulation, judgment, order, directive, interpretation, decree or material legislative or administrative interference of any Government Authority or otherwise; or
- (b) the occurrence of civil war, disruption, military action, unrest, political insurrection, terrorist activity of any kind, riot, public demonstration and/or protest, or any other financial or economic reasons or any other causes or impediments beyond such party's control; or
- (c) any expropriation, confiscation, requisition, nationalisation or other action taken or threatened by any Government Authority that deprives the Issuer or any of its Affiliates, of all or substantially all of its assets in the Local Currency jurisdiction; or
- (d) the bankruptcy of the hedging counterparty of the Issuer or any of its Affiliates in relation to the Securities which results in the situation where it is impossible for the Issuer or any of its Affiliates to find another hedging counterparty in relation to the Securities in a timely manner;

provided that if an event would constitute both a Force Majeure as defined in Condition 7.2 and a Force Majeure Event, only Force Majeure Event shall be deemed applicable.

"Government Authority" means any nation, state or government, any province or other political subdivision thereof, any body, agency or ministry, any taxing, monetary, foreign exchange or other authority, court, tribunal or other instrumentality and any other entity exercising, executive, legislative, judicial, regulatory or administrative functions of or pertaining to government;

"Hedging Disruption" means that the Issuer and/or any of its Affiliates is unable, after using commercially reasonable efforts, to (a) acquire, establish, re-establish, substitute, maintain, unwind or dispose of any transaction(s) or asset(s) or any futures or option contracts it deems necessary to hedge the equity price risk or any other relevant price risk including but not limited to the currency risk of the Issuer issuing and performing its obligations with respect to the Securities, or (b) freely realise, recover, remit, receive, repatriate or transfer the proceeds of any such transaction(s), asset(s) or futures or options contract(s) or any relevant hedge positions relating to the Securities;

"Hedging Shares" means the number of components comprised in an Index (in the case of Index Securities) or the number of Shares (in the case of Share Securities) that the Issuer and/or any of its Affiliates deems necessary to hedge the equity or other price risk of entering into and performing its obligations with respect to the Securities;

"Increased Cost of Hedging" means that the Issuer and/or any of its Affiliates would incur a materially increased (as compared with circumstances existing on the Trade Date) amount of tax, duty, expense or fee (other than brokerage commissions) to (a) acquire, establish, re-establish, substitute, maintain, unwind or dispose of any transaction(s) or asset(s) or any futures or options contract on any Commodity or, in the case of a Commodity Index, Index Component (in the case of Commodity Securities) or, in respect of any Index Securities relating to a Custom Index, any relevant hedge positions relating to an Index, or, in respect of any Debt Securities, any relevant hedge positions relating to a Debt Instrument it deems necessary to hedge the market risk (including, without limitation, equity price risk, foreign exchange risk and interest risk) of the Issuer issuing and performing its obligations with respect to the Securities, or (b) realise, recover or remit the proceeds of any such transaction(s) or asset(s) or any such futures or options contract(s) or, in respect of any Index Securities relating to a Custom Index, any relevant hedge positions relating to an Index, or, in respect of any Debt Securities, any relevant hedge positions relating to a Debt Instrument, provided that any such materially increased amount that is incurred solely due to the deterioration of the creditworthiness of the Issuer and/or any of its Affiliates shall not be deemed an Increased Cost of Hedging;

"Increased Cost of Stock Borrow" means that the Issuer and/or any of its Affiliates would incur a rate to borrow any component security comprised in an Index (in the case of Index Securities) or any Share (in the case of Share Securities) that is greater than the Initial Stock Loan Rate;

"Initial Stock Loan Rate" means, in respect of a component security comprised in an Index (in the case of Index Securities) or a Share (in the case of Share Securities), the initial stock loan rate specified in relation to such Share, security, component or commodity in the applicable Final Terms;

"Insolvency Filing" means that a Share Company or Basket Company institutes or has instituted against it by a regulator, supervisor or any similar official with primary insolvency, rehabilitative or regulatory jurisdiction over it in the jurisdiction of its incorporation or organisation or the jurisdiction of its head or home office, or it consents to a proceeding seeking a judgment of insolvency or bankruptcy or any other relief under any bankruptcy or insolvency law or other similar law affecting creditors' rights, or a petition is presented for its winding-up or liquidation by it or such regulator,

supervisor or similar official or it consents to such a petition, provided that proceedings instituted or petitions presented by creditors and not consented to by the Share Company or Basket Company shall not be deemed an Insolvency Filing;

"Jurisdiction Event" means that, on or after the Trade Date, it has become impracticable, illegal or impossible for the Issuer or any of its Affiliates to purchase, sell, hold or otherwise deal (or to continue to do so in the future) in the Index, the Shares, the Debt Instruments or any options or futures contracts in relation to the Index, the Shares or the Debt Instruments in order for the Issuer to perform its obligations under the Securities or in respect of any relevant hedging arrangements in connection with the Securities (including, without limitation, any purchase, sale or entry into or holding of one or more securities positions, currency positions, stock loan transactions, derivatives position, commodity position or other instruments or arrangements (however described) by the Issuer and/or any of its Affiliates in order to hedge, either individually or on a portfolio basis, the Securities) or the costs of so doing would (in the sole and absolute determination of the Calculation Agent) be materially increased under the restriction or limitation of the existing or future law, rule, regulation, judgment, order, interpretation, directive or decree of any Government Authority or otherwise;

"Loss of Stock Borrow" means that the Issuer and/or any Affiliate is unable, after using commercially reasonable efforts, to borrow (or maintain a borrowing of) any component security comprised in an Index (in the case of Index Securities) or any Share (in the case of Share Securities) in an amount equal to the Hedging Shares at a rate equal to or less than the Maximum Stock Loan Rate;

"Maximum Stock Loan Rate" means in respect of a component security comprised in an Index (in the case of Index Securities) or a Share (in the case of Share Securities), the Maximum Stock Loan Rate specified in the applicable Final Terms;

"Optional Additional Disruption Event" means any of Cancellation Event, Currency Event, Failure to Deliver due to Illiquidity, Force Majeure Event, Increased Cost of Hedging, Increased Cost of Stock Borrow, Jurisdiction Event, Insolvency Filing, Loss of Stock Borrow and/or Stop-Loss Event, in each case if specified in the applicable Final Terms;

"Protected Amount" means the amount specified as such in the applicable Final Terms;

"Stop-Loss Event" means, in respect of a Share, the price of any Share as quoted on the relevant Exchange for such Share at the Scheduled Closing Time on any Scheduled Trading Day that is not a Disrupted Day in respect of such Share on or after the Trade Date or, if later, the Strike Date, is less than 5 per cent., or such percentage specified in the applicable Final Terms, of its Strike Price or, if no Strike Price is specified in the applicable Final Terms, the price given as the benchmark price for such Share in the applicable Final Terms, all as determined by the Calculation Agent.

- 15.2 If Additional Disruption Events are specified as applicable in the applicable Final Terms and an Additional Disruption Event and/or an Optional Additional Disruption Event occurs (other than in respect of Failure to Deliver due to Illiquidity), the Issuer acting in good faith and in a commercially reasonable manner may take the action described in (a) or, if applicable, (b), (c), (d) or (e), as the case may be, below:
  - (a) require the Calculation Agent to determine in good faith and in a commercially reasonable manner the appropriate adjustment, if any, to be made to any one or more of any Relevant Asset and/or the Entitlement and/or the Exercise Price (in the case of Warrants) and/or the Weighting and/or any of the other terms of these Terms and Conditions and/or the applicable Final Terms to account for the Additional Disruption Event and/or Optional Additional Disruption Event and determine the effective date of that adjustment;

- (b) in the case of Warrants, cancel the Warrants by giving notice to Holders in accordance with Condition 10. If the Warrants are so cancelled the Issuer will pay an amount to each Holder in respect of each Warrant or, if Units are specified in the applicable Final Terms, each Unit, as the case may be, held by him which amount shall be equal to the fair market value of a Warrant or a Unit, as the case may be, taking into account the Additional Disruption Event and/or Optional Additional Disruption Event less, except if Unwind Costs is specified as not applicable in the applicable Final Terms, the cost to the Issuer and/or its Affiliates of unwinding any underlying related hedging arrangements (unless provided for otherwise in the relevant Final Terms) plus, if applicable and already paid, the Exercise Price, all as determined by the Calculation Agent in good faith and in a commercially reasonable manner. Payments will be made in such manner as shall be notified to the Holders in accordance with Condition 10;
- (c) in the case of Certificates,
  - (i) unless Delayed Redemption on Occurrence of Additional Disruption Event and/or Optional Additional Disruption Event is specified in the applicable Final Terms, on giving notice to Holders in accordance with Condition 10, redeem all but not some only of the Certificates, each Certificate being redeemed by payment of an amount equal to the fair market value of a Certificate taking into account the Additional Disruption Event and/or Optional Additional Disruption Event less, except if Unwind Costs is specified as not applicable in the applicable Final Terms, the cost to the Issuer and/or its Affiliates of unwinding any underlying related hedging arrangements, all as determined by the Calculation Agent in good faith and in a commercially reasonable manner. Payments will be made in such manner as shall be notified to the Holders in accordance with Condition 10; or
  - if Delayed Redemption on Occurrence of Additional Disruption Event and/or (ii) Optional Additional Disruption Event is specified as being applicable in the applicable Final Terms, the Calculation Agent shall calculate the fair market value of each Certificate, taking into account the Additional Disruption Event and/or Optional Additional Disruption Event (the "Calculated Additional Disruption Amount") as soon as practicable following the occurrence of the Additional Disruption Event and/or Optional Additional Disruption Event (the "Calculated Additional Disruption Amount Determination Date") and on the Redemption Date shall redeem each Certificate at an amount calculated by the Calculation Agent equal to (x) the Calculated Additional Disruption Amount plus interest accrued from and including the Calculated Additional Disruption Amount Determination Date to but excluding the Redemption Date at a rate equal to Issuer's funding cost at such time or (y) if Principal Protected Termination Amount is specified as being applicable in the applicable Final Terms and if greater, the Protected Amount (specified in the applicable Final Terms); or
- (d) in the case of Index Securities linked to a Custom Index, the Calculation Agent may use commercially reasonable efforts to select a successor index with a substantially similar formula for and method of calculation as the Custom Index within twenty (20) Scheduled Custom Index Business Days of the occurrence of the relevant Additional Disruption Event or Optional Additional Disruption Event and, upon selection of such successor index (the "Successor Index"), the Calculation Agent shall promptly notify the Issuer and the Issuer will give notice to the Holders in accordance with Condition 10 and such index shall become the

Successor Index and deemed to be a "Custom Index" for the purposes of the Securities and the Calculation Agent will make such adjustment, if any, to one or more of the Terms and Conditions and/or the applicable Final Terms as the Calculation Agent acting in good faith and in a commercially reasonable manner determines appropriate to account for the substitution. Such substitution and any relevant adjustment to the Terms and Conditions and/or the applicable Final Terms will be deemed to be effective as of the date selected by the Calculation Agent in good faith and in a commercially reasonable manner which may, but need not be the date on which the relevant Additional Disruption Event or Optional Additional Disruption Event occurred; or

(e) in the case of Share Securities linked to a Basket of Shares, the Calculation Agent may adjust the Basket of Shares to include a Share selected by it in accordance with the criteria for Share selection set out below (each a "Substitute Share") for each Share (each an "Affected Share") which is affected by the Additional Disruption Event and/or Optional Additional Disruption Event and the Substitute Share will be deemed to be a "Share" and the relevant Issuer of such shares a "Basket Company" for the purposes of the Securities, and the Calculation Agent will make such adjustment, if any, to any one or more of any Relevant Asset and/or the Entitlement (where the Securities are Physical Delivery Securities) and/or the Exercise Price (in the case of Warrants) and/or the Weighting and/or any of the other terms of these Terms and Conditions and/or the applicable Final Terms as the Calculation Agent acting in good faith and in a commercially reasonable manner determines appropriate, provided that in the event that any amount payable under the Securities was to be determined by reference to the Initial Price of the Affected Share, the Initial Price of each Substitute Share will be determined by the Calculation Agent in accordance with the following formula:

Initial Price = 
$$A \times (B/C)$$

where:

"A" is the official closing price of the relevant Substitute Share on the relevant Exchange on the Substitution Date;

"B" is the Initial Price of the relevant Affected Share; and

"C" is the official closing price of the relevant Affected Share on the relevant Exchange on the Substitution Date.

Such substitution and the relevant adjustment to the Basket of Shares will be deemed to be effective as of the date selected by the Calculation Agent (the "Substitution Date") in good faith and in a commercially reasonable manner and specified in the notice referred to below which may, but need not, be the relevant date of the Additional Disruption Event and/or Optional Additional Disruption Event.

The Weighting of each Substitute Share in the Basket of Shares will be equal to the Weighting of the relevant Affected Share.

In order to be selected as a Substitute Share by the Calculation Agent acting in good faith and in a commercially reasonable manner, the relevant share must be a share which:

(i) is not already included in the Basket of Shares;

- (ii) the relevant issuer of such share belongs to the same economic sector as the Basket Company in respect of the Affected Share; and
- (iii) the relevant issuer of such share has a comparable market capitalisation, international standing and exposure as the Basket Company in respect of the Affected Share.

If a Failure to Deliver due to Illiquidity occurs:

- (A) subject as provided elsewhere in the Conditions, any Relevant Assets which are not Affected Relevant Assets, will be delivered on the originally designated Settlement Date (in the case of Warrants) or Redemption Date (in the case of Certificates) in accordance with Condition 5.1 and (in the case of Warrants) the Calculation Agent shall determine in its discretion the appropriate *pro rata* portion of the Exercise Price to be paid by the relevant Holder in respect of that partial settlement; and
- (B) in respect of any Affected Relevant Assets, in lieu of physical settlement and notwithstanding any other provision hereof, the Issuer may elect in good faith and in a commercially reasonable manner to satisfy its obligations in respect of the relevant Security or in the case of Warrants, if Units are specified in the applicable Final Terms, Unit, as the case may be, by payment to the relevant Holder of the Failure to Deliver Settlement Price on the fifth Business Day following the date that notice of such election is given to the Holders in accordance with Condition 10. Payment of the Failure to Deliver Settlement Price will be made in such manner as shall be notified to the Holders in accordance with Condition 10.

For the purposes hereof:

"Failure to Deliver Settlement Price" means, in respect of any relevant Security, or in the case of Warrants, if Units are specified in the applicable Final Terms, Unit, as the case may be, the fair market value of such Security or Unit, as the case may be (taking into account the Relevant Assets comprising the Entitlement which have been duly delivered as provided above), less, except if Unwind Costs is specified as not applicable in the applicable Final Terms, the cost to the Issuer and/or its Affiliates of unwinding any underlying related hedging arrangements, all as determined by the Issuer in good faith and in a commercially reasonable manner, plus, in the case of Warrants, if applicable and already paid, the Exercise Price (or, where as provided above some Relevant Assets have been delivered, and a *pro rata* portion thereof has been paid, such *pro rata* portion).

15.3 Upon the occurrence of an Additional Disruption Event and/or Optional Additional Disruption Event, if the Calculation Agent determines that an adjustment in accordance with the above provisions is necessary it shall notify the Issuer thereof as soon as practicable and the Issuer shall give notice as soon as practicable to the Holders in accordance with Condition 10 stating the occurrence of the Additional Disruption Event and/or Optional Additional Disruption Event, as the case may be, giving details thereof and the action proposed to be taken in relation thereto.

#### 16. KNOCK-IN EVENT AND KNOCK-OUT EVENT

16.1 If "Knock-in Event" is specified as applicable in the applicable Final Terms, then any payment and/or delivery, as applicable, under the relevant Securities which is expressed in the Conditions to be subject to a Knock-in Event, shall be conditional upon the occurrence of such Knock-in Event.

- 16.2 If "Knock-out Event" is specified as applicable in the applicable Final Terms, then any payment and/or delivery, as applicable, under the relevant Securities which is expressed in the Conditions to be subject to a Knock-out Event, shall be conditional upon the occurrence of such Knock-out Event.
- 16.3 In respect of Index Securities, Share Securities, Debt Securities and Futures Securities, if the Knock-in Valuation Time or the Knock-out Valuation Time specified in the applicable Final Terms is the Valuation Time and if on any Knock-in Determination Day or Knock-out Determination Day (a) in respect of Securities other than Custom Index Securities or Debt Securities, at any time during the one hour period that begins or ends at the Valuation Time the Level triggers the Knock-in Level or the Knock-out Level, a Trading Disruption, Exchange Disruption or Early Closure occurs or exists, or (b) in respect of Custom Index Securities or Debt Securities, a Custom Index Disruption event is occurring, then (i) if Disruption Consequences are specified as not applicable in the applicable Final Terms, a Knock-in Event or Knock-out Event may occur notwithstanding such Trading Disruption, Exchange Disruption, Early Closure or Custom Index Disruption event or (ii) if Disruption Consequences are specified as applicable in the applicable Final Terms, the Knock-in Event or the Knock-out Event shall be deemed not to have occurred; provided that if, by operation of this provision, no Knock-in Determination Day or Knock-out Determination Day would occur in the Knock-in Determination Period or Knock-out Determination Period, the Knock-in Period Ending Date or Knock-out Period Ending Date shall be treated as a Valuation Date and the Calculation Agent shall determine the Level as at the Knock-in Valuation Time or Knock-out Valuation Time in accordance with the provisions contained in the definition of "Valuation Date" for the purposes of determining the occurrence of a Knock-in Event or Knock-out Event.
- In respect of Commodity Securities or Currency Securities, if the Knock-in Valuation Time or the Knock-out Valuation Time specified in the applicable Final Terms is the Valuation Time and if any Knock-in Determination Day or Knock-out Determination Day is a Commodity Disrupted Day or a Disrupted Day, as applicable, then (i) if Disruption Consequences are specified as not applicable in the applicable Final Terms, a Knock-in Event or Knock-out Event may occur notwithstanding such day being a Commodity Disrupted Day or a Disrupted Day, as the case may be or (ii) if Disruption Consequences are specified as applicable in the applicable Final Terms, such Knock-in Determination Day or Knock-out Determination Day will be deemed not to be a Knock-in Determination Day or Knock-out Determination Day for the purposes of determining the occurrence of a Knock-in Event or a Knock-out Event.
- 16.5 In respect of Securities other than Custom Index Securities or Debt Securities, if the Knock-in Valuation Time or the Knock-out Valuation Time specified in the applicable Final Terms is any time or period of time during the regular trading hours on the relevant Exchange and if on any Knock-in Determination Day or Knock-out Determination Day and at any time during the one-hour period that begins or ends at the time on which the Level triggers the Knock-in Level or the Knock-out Level, (a) in the case of Index Securities, Share Securities and Futures Securities, a Trading Disruption, Exchange Disruption or Early Closure, (b) in the case of Currency Securities, a Disruption Event or (c) in the case of Commodity Securities, a Market Disruption Event, in each case occurs or exists, then (i) if Disruption Consequences are specified as not applicable in the applicable Final Terms, a Knock-in Event or Knock-out Event may occur notwithstanding such Trading Disruption, Exchange Disruption, Early Closure, Disruption Event or Market Disruption Event or (ii) if Disruption Consequences are specified as applicable in the applicable Final Terms, the Knock-in Event or the Knock-out Event shall be deemed not to have occurred, provided that, in the case of Securities other than Commodity Securities or Currency Securities, if, by operation of this provision, no Knock-in Determination Day or Knock-out Determination Day would occur in the Knock-in Determination Period or Knock-out Determination Period, the Knock-in Period Ending Date or Knock-out Period Ending Date shall be

treated as a Valuation Date and the Calculation Agent shall determine the Level as at the Knock-in Valuation Time or Knock-out Valuation Time in accordance with the provisions contained in the definition of "Valuation Date" for the purposes of determining the occurrence of a Knock-in Event or Knock-out Event.

16.6 Definitions relating to Knock-in Event/Knock-out Event

Unless otherwise specified in the applicable Final Terms:

"Knock-in Determination Day" means (a) each date, (b) each Scheduled Trading Day in the Knock-in Determination Period, (c) each Scheduled Custom Index Business Day in the Knock-in Determination Period, (d) each Commodity Business Day in the Knock-in Determination Period or (e) each Business Day in the Knock-in Determination Period, as specified in the applicable Final Terms;

"Knock-in Determination Period" means the period which commences on, and includes, the Knock in Period Beginning Date and ends on, and includes, the Knock-in Period Ending Date;

#### "Knock-in Event" means:

- (a) (in respect of a single Underlying Reference) that the Level is; or
- (b) (in respect of a Basket of Underlying References) that the amount determined by the Calculation Agent equal to the sum of the values of each Underlying Reference as the product of (x) the Level of such Underlying Reference and (y) the relevant Weighting is, or
- (c) (in case of a SPS Payout) the applicable Underlying Reference Value or the applicable Underlying Reference Intraday Value, as specified in the applicable Final Terms, is
- (A) "greater than", "greater than or equal to", "less than" or "less than or equal to" the Knock-in Level or, if applicable, (B) "within" the Knock-in Range Level, in each case as specified in the applicable Final Terms (x) on a Knock-in Determination Day or (y) in respect of a Knock-in Determination Period, specified in the applicable Final Terms;
- "Knock-in Level" means the other level, amount, number or percentage specified as such or otherwise determined in the applicable Final Terms, subject to adjustment from time to time in accordance with the provisions set forth in the Relevant Adjustment Provisions;

"Knock-in Observation Price Source" means the source specified as such in the applicable Final Terms;

"Knock-in Period Beginning Date" means the date specified as such in the applicable Final Terms or, if the Knock-in Period Beginning Date Day Convention is specified as applicable in the applicable Final Terms and such date is not a Scheduled Trading Day (in the case of Index Securities (other than Custom Index Securities), Share Securities, Debt Securities or Currency Securities), a Commodity Business Day (in the case of Commodity Securities), a Custom Index Business Day (in the case of Custom Index Securities) or Business Day (in the case of other Securities), the next following Scheduled Trading Day, Commodity Business Day, Custom Index Business Day or Business Day, as the case may be;

"Knock-in Period Ending Date" means the date specified as such in the applicable Final Terms or, if the Knock-in Period Ending Date Day Convention is specified as applicable in the applicable Final Terms and such date is not a Scheduled Trading Day (in the case of Index Securities (other than Custom Index Securities), Share Securities, Debt Securities or Currency Securities), a Commodity

Business Day (in the case of Commodity Securities), a Custom Index Business Day (in the case of Custom Index Securities) or Business Day (in the case of other Securities), the next following Scheduled Trading Day, Commodity Business Day, Custom Index Business Day or Business Day, as the case may be;

"Knock-in Range Level" means the range of Levels specified as such or otherwise determined in the applicable Final Terms, subject to adjustment from time to time in accordance with the provisions set forth in the Relevant Adjustment Provisions;

"Knock-in Valuation Time" means the time or period of time on any Knock-in Determination Day specified as such in the applicable Final Terms or in the event that the applicable Final Terms do not specify a Knock-in Valuation Time, the Knock-in Valuation Time shall be the Valuation Time;

"Knock-out Determination Day" means (a) each date, (b) each Scheduled Trading Day in the Knock-out Determination Period, (c) each Scheduled Custom Index Business Day in the Knock-out Determination Period, (d) each Commodity Business Day in the Knock-in Determination Period or (e) each Business Day in the Knock-out Determination Period as specified in the applicable Final Terms;

"Knock-out Determination Period" means the period which commences on, and includes, the Knock-out Period Beginning Date and ends on, and includes, the Knock-out Period Ending Date;

#### "Knock-out Event" means:

- (a) (in respect of a single Underlying Reference) that the Level is; or
- (b) (in respect of a Basket of Underlying References) that the amount determined by the Calculation Agent equal to the sum of the values of each Underlying References as the product of (x) the Level of such Underlying Reference and (y) the relevant Weighting is,

(A) "greater than", "greater than or equal to", "less than" or "less than or equal to" the Knock-out Level or, if applicable, (B) "within" the Knock-out Range Level, in each case, as specified in the applicable Final Terms (x) on a Knock-out Determination Day or (y) in respect of a Knock-out Determination Period, as specified in the applicable Final Terms;

"Knock-out Level" means the level, amount, number or percentage specified as such in the applicable Final Terms, subject to adjustment from time to time in accordance with the provisions set forth in the Relevant Adjustment Provisions;

"Knock-out Observation Price Source" means the source specified as such in the applicable Final Terms;

"Knock-out Period Beginning Date" means the date specified as such in the applicable Final Terms or, if the Knock-out Period Beginning Date Day Convention is specified as applicable in the applicable Final Terms and such date is not a Scheduled Trading Day (in the case of Index Securities (other than Custom Index Securities), Share Securities or Currency Securities), a Commodity Business Day (in the case of Commodity Securities), a Custom Index Business Day (in the case of Custom Index Securities) or Business Day (in the case of other Securities), the next following Scheduled Trading Day, Commodity Business Day, Custom Index Business Day or Business Day, as the case may be;

"Knock-out Period Ending Date" means the date specified as such in the applicable Final Terms or, if the Knock-out Period Ending Date Day Convention is specified as applicable in the applicable Final Terms and such date is not a Scheduled Trading Day (in the case of Index Securities (other than Custom Index Securities), Share Securities, Debt Securities or Currency Securities), a Commodity

Business Day (in the case of Commodity Securities), a Custom Index Business Day (in the case of Custom Index Securities) or Business Day (in the case of other Securities), the next following Scheduled Trading Day, Commodity Business Day, Custom Index Business Day or Business Day, as the case may be;

"Knock-out Range Level" means the range of Levels specified as such or otherwise determined in the applicable Final Terms, subject to adjustment from time to time in accordance with the provisions set forth in the Relevant Adjustment Provisions;

"Knock-out Valuation Time" means the time or period of time on any Knock-out Determination Day specified as such in the applicable Final Terms or in the event that the applicable Final Terms do not specify a Knock-out Valuation Time, the Knock-out Valuation Time shall be the Valuation Time;

"Level" means, for the purposes of this Condition 16, (i) the "official level", "official close", "last price", "bid price" or "asked price" of the Underlying Reference, as specified in the applicable Final Terms, published by the Knock in Observation Price Source or Knock-out Observation Price Source, as applicable, or (ii) if "Standard Level" is specified as applicable in the applicable Final Terms (a) in the case of Share Securities and Futures Securities, the price of the relevant Underlying Reference, (b) in the case of Index Securities and Custom Index Securities, the level of the relevant Underlying Reference (c) in the case of Commodity Securities, the Relevant Price, or (d) in the case of Currency Securities, the spot rate of exchange for the exchange of the Subject Currency into the Base Currency (expressed as the number of units (or part units) of such Subject Currency for which one unit of the Base Currency can be exchanged), in each case determined by the Calculation Agent as of the Knockin Valuation Time or Knock-out Valuation Time on any Knock-in Determination Day or Knock-out Determination Day, as applicable, or, in the case of the "official close" level, at such time as the official close is published by the Knock-in Observation Price Source or Knock-out Observation Price Source, as applicable;

## "Relevant Adjustment Provisions" means:

- (a) in the case of Index Securities, Index Condition 2 (Market Disruption) and Index Condition 3 (Adjustments to an Index);
- (b) in the case of Custom Index Securities, Index Condition 6 (Adjustments to a Custom Index and Custom Index Disruption);
- (c) in the case of Share Securities, Share Condition 2 (Market Disruption), Share Condition 3 (Potential Adjustment Events) and Share Condition 4 (Extraordinary Events);
- in the case of Debt Securities, Debt Condition 3 (Market Disruption), Debt Condition 4
   (Correction of Debt Instrument Price) and Debt Condition 5 (Redemption or Cancellation of a Debt Instrument);
- in the case of Commodity Securities, Commodity Condition 2 (Market Disruption) and Commodity Condition 3 (Consequences of a Market Disruption Event and Disruption Fallbacks);
- (f) in the case of Currency Securities, Currency Condition 2 (Disruption Events) and Currency Condition 3 (Consequences of a Disruption Event); and
- (g) in the case of Futures Securities, Futures Condition 3 (Adjustments to a Future); and

"Underlying Reference" means, for the purposes of this Condition 16, each Index, Custom Index, Share, Debt Instruments, Commodity, Commodity Index, Subject Currency, Future or other basis of reference to which the relevant Securities relate.

In respect of Debt Securities, if the Knock-in Valuation Time or the Knock-out Valuation Time 16.7 specified in the applicable Final Terms is any time or period of time during the regular trading hours on the exchange on which the relevant Debt Instrument is traded or on any exchange on which options contracts or futures contracts with respect to such Debt Instrument are traded and if on any Knock-in Determination Day or Knock-out Determination Day and at any time at which the Level triggers the Knock-in Level or the Knock-out Level, a Market Disruption Event has occurred or is occurring, then (i) if Disruption Consequences are specified as not applicable in the applicable Final Terms, a Knockin Event or Knock-out Event may occur notwithstanding such Market Disruption Event or (ii) if Disruption Consequences are specified as applicable in the applicable Final Terms, the Knock-in Event or the Knock-out Event shall be deemed not to have occurred, provided that if, by operation of this provision, no Knock-in Determination Day or Knock-out Determination Day would occur in the Knock-in Determination Period or Knock-out Determination Period, the Knock-in Period Ending Date or Knock-out Period Ending Date shall be treated as a Valuation Date and the Calculation Agent shall determine the Level as at the Knock-in Valuation Time or Knock-out Valuation Time in accordance with the provisions contained in the definition of "Valuation Date" for the purposes of determining the occurrence of a "Valuation Date" for the purposes of determining the occurrence of a Knock-in Event or Knock-out Event.

#### 17. TERMS APPLICABLE TO WARRANTS ONLY

Conditions 18 to 24 apply to Warrants only.

## 18. Definitions (Warrants)

"Actual Exercise Date" means the Exercise Date (in the case of European Style Warrants) or, subject to Condition 21, the date during the Exercise Period (in the case of American Style Warrants) on which the Warrant is actually or is deemed exercised or, if Automatic Exercise is specified in the applicable Final Terms, is automatically exercised (as more fully set out in Condition 21);

"Averaging Date" means, in respect of an Actual Exercise Date:

- (a) in the case of Index Securities (other than Index Securities relating to a Custom Index (other than a Component Security Index) or Basket of Custom Indices (each as defined in Annex 2)), Share Securities, Debt Securities or Futures Securities, each date specified as an Averaging Date in the applicable Final Terms or, if any such date is not a Scheduled Trading Day, the immediately following Scheduled Trading Day unless, in the opinion of the Calculation Agent any such day is a Disrupted Day. If any such day is a Disrupted Day, then:
  - (i) if "Omission" is specified as applying in the applicable Final Terms, then such date will be deemed not to be an Averaging Date for the purposes of determining the relevant Settlement Price provided that, if through the operation of this provision no Averaging Date would occur in respect of such Actual Exercise Date, then the provisions of the definition of "Valuation Date" will apply for purposes of determining the relevant level, price, value or amount on the final Averaging Date with respect to that Actual Exercise Date as if such Averaging Date were a Valuation Date that was a Disrupted Day; or

- (ii) if "Postponement" is specified as applying in the applicable Final Terms, then the provisions of the definition of "Valuation Date" will apply for the purposes of determining the relevant level, price, value or amount on that Averaging Date as if such Averaging Date were a Valuation Date that was a Disrupted Day irrespective of whether, pursuant to such determination, that deferred Averaging Date would fall on a day that already is or is deemed to be an Averaging Date; or
- (iii) if "Modified Postponement" is specified as applying in the applicable Final Terms then:
  - (A) where the Warrants are Index Securities relating to a single Index (other than a Component Security Index), Share Securities relating to a single Share or Futures Securities relating to a single Future, the Averaging Date shall be the first succeeding Valid Date (as defined below). If the first succeeding Valid Date has not occurred for a number of consecutive Scheduled Trading Days equal to the Specified Maximum Days of Disruption immediately following the original date that, but for the occurrence of another Averaging Date or Disrupted Day, would have been the final Averaging Date in respect of such Actual Exercise Date, then (I) that last such consecutive Scheduled Trading Day shall be deemed to be the Averaging Date (irrespective of whether that last such consecutive Scheduled Trading Day is already an Averaging Date), and (II) the Calculation Agent shall determine the relevant level, value or price for that Averaging Date in accordance with subparagraph (a)(i) of the definition of "Valuation Date" below; and
  - (B) where the Warrants are Index Securities relating to a single Component Security Index, the Calculation Agent shall determine the level of the Component Security Index for the Averaging Date in accordance with subparagraph (a)(ii) of the definition of "Valuation Date" below and the Averaging Date shall be deemed to be the earliest date on which the Calculation Agent determines the relevant level of the Component Security Index in accordance with the provisions of sub-paragraph (a)(ii) of the definition of "Valuation Date" below;
  - (C) where the Warrants are Index Securities relating to a Basket of Indices (other than a Basket of Component Security Indices), Share Securities relating to a Basket of Shares or Futures Securities relating to a Basket of Futures, the Averaging Date for each Index, Share or Future not affected by the occurrence of a Disrupted Day shall be the originally designated Averaging Date (the "Scheduled Averaging Date") and the Averaging Date for each Index, Share or Future affected by the occurrence of a Disrupted Day shall be the first succeeding Valid Date (as defined below) in relation to such Index, Share or Future. If the first succeeding Valid Date in relation to such Index, Share or Future has not occurred for a number of consecutive Scheduled Trading Days equal to the Specified Maximum Days of Disruption immediately following the original date that, but for the occurrence of another Averaging Date or Disrupted Day, would have been the final Averaging Date in respect of such Actual Exercise Date, then (I) that last such consecutive Scheduled Trading Day shall be deemed the

Averaging Date (irrespective of whether that last such consecutive Scheduled Trading Day is already an Averaging Date) in respect of such Index, Share or Future and (II) the Calculation Agent shall determine the relevant level, value, price or amount for that Averaging Date in accordance with subparagraph (a)(i) of the definition of "Valuation Date" below; or

- (D) where the Warrants are Index Securities relating to a Basket of Component Security Indices, the Averaging Date for each Component Security Index not affected by the occurrence of a Disrupted Day shall be the Scheduled Averaging Date, and for each Component Security Index affected (an "Affected Item") by the occurrence of a Disrupted Day, the Calculation Agent shall determine the level of the Component Security Index in accordance with the provisons of sub-paragraph (a)(iv) of the definition of "Valuation Date" below and the Averaging Date shall be deemed to be the earliest date on which the Calculation Agent determines the level of the Component Security Index in accordance with the provisions of sub-paragraph (a)(iv) of the definition of "Valuation Date" below; or
- (b) in the case of Commodity Securities, each date specified as such in the applicable Final Terms or, if any such date is not a Commodity Business Day, the immediately following Commodity Business Day unless, in the opinion of the Calculation Agent any such day is a day on which a Market Disruption Event has occurred or is continuing, in which case the provisions of Commodity Condition 3 (Consequences of a Market Disruption Event and Disruption Fallbacks) shall apply;

"Cash Settlement Amount" means, in relation to Cash Settled Warrants, the amount (which may never be less than zero) to which the Holder is entitled in the Settlement Currency in relation to each such Warrant or, if Units are specified in the applicable Final Terms, each Unit, as the case may be, equal to the Final Payout specified in the applicable Final Terms. The Cash Settlement Amount (if any) shall be rounded to the nearest sub-unit of the relevant Settlement Currency, half of any such sub-unit being rounded upwards or otherwise in accordance with applicable market convention, provided that:

- (a) if Rounding Convention 1 is specified as applicable in the applicable Final Terms, the Cash Settlement Amount shall be calculated using a maximum of four decimal places (with 0.0005 being rounded upwards) and shall be rounded to the second decimal place (with 0.005 being rounded upwards); or
- (b) if Rounding Convention 2 is specified as applicable in the applicable Final Terms, the Cash Settlement Amount shall not be subject to rounding but Securities of the same Series held by the same Holder will be aggregated for the purpose of determining the aggregate Cash Settlement Amount in respect of such Warrants and the aggregate of such Cash Settlement Amounts will be rounded down to the nearest whole sub-unit of the Settlement Currency in such manner as the Calculation Agent shall determine,

Provided That if the product of the Final Payout is zero, no amount shall be payable in respect of the relevant Warrant (and such Warrant shall expire worthless);

"Entitlement" means in relation to a Physical Delivery Warrant or, if Units are specified in the applicable Final Terms, each Unit, as the case may be, the quantity of the Relevant Asset or the Relevant Assets, as the case may be, which a Holder is entitled to receive on the Settlement Date in respect of each such Warrant or Unit, as the case may be, following payment of the Exercise Price (and

any other sums payable) (including Expenses as defined in Condition 11) rounded down as provided in Condition 21.3, as determined by the Calculation Agent including any documents evidencing such Entitlement which amount will be the Entitlement Amount specified in the applicable Final Terms;

#### "Exercise Business Day" means:

- (a) in the case of Cash Settled Warrants, a day that is a Business Day; and
- (b) in the case of Physical Delivery Warrants, a day that is a Business Day and a Scheduled Trading Day;

"Expiration Date" means the last day of the Exercise Period;

"Observation Date" means each date specified as an Observation Date in the applicable Final Terms or if any such date is not a Scheduled Trading Day (in the case of Index Securities (other than Index Securities relating to a Custom Index or Basket of Custom Indices), Share Securities, Debt Securities or Futures Securities) or Commodity Business Day (in the case of Commodity Securities), the immediately following Scheduled Trading Day or Commodity Business Day, as applicable. The provisions contained in the definition of "Averaging Date" shall apply if any such day is a Disrupted Day or, in the case of Commodity Securities, a day on which a Market Disruption Event has occurred or is continuing, mutatis mutandis as if references in such provisions to "Averaging Date" were to "Observation Date" unless Observation Day Disruption Consequences is specified as not applicable in the applicable Final Terms, in which case such date will be an Observation Date notwithstanding the occurrence of a Disrupted Day and (i) in the case of Index Securities (other than Index Securities relating to a Custom Index or Basket of Custom Indices), Share Securities, Debt Securities or Futures Securities, the provisions of (a)(i)(B) or (a)(iii)(B), as applicable, of the definition of "Valuation Date" will apply for the purposes of determining the relevant level, price or amount on such Observation Date as if such Observation Date were a Valuation Date that was a Disrupted Day or (ii) in the case of Commodity Securities the provisions of Commodity Condition 3 (Consequences of a Market Disruption Event and Disruption Fallbacks) will apply;

"Observation Period" means the period specified as the Observation Period in the applicable Final Terms;

#### "Settlement Date" means:

- (a) in relation to Cash Settled Warrants:
  - (i) (other than in respect of Commodity Securities) in relation to each Actual Exercise Date, (A) where Averaging is not specified in the applicable Final Terms, (x) the date specified in the applicable Final Terms or, if none, (y) the fifth Business Day following the Valuation Date provided that if the Warrants are Index Securities relating to a Basket of Indices, Debt Securities relating to a basket of Debt Instruments Share Securities relating to a Basket of Shares, or Futures Securities relating to a basket of Futures and the occurrence of a Disrupted Day has resulted in a Valuation Date for one or more Indices, Shares or Futures, as the case may be, being adjusted as set out in the definition of "Valuation Date" below, the Settlement Date shall be the fifth Business Day next following the last occurring Valuation Date in relation to any Index, Share, Debt Instrument or Future, as the case may be, or (B) where Averaging is specified in the applicable Final Terms, the fifth Business Day following the last occurring Averaging Date provided that where the Warrants are Index Securities relating to a Basket of Indices, Share Securities relating to a Basket

of Shares, Debt Securities relating to a basket of Debt Instruments or Futures Securities relating to a basket of Futures and the occurrence of a Disrupted Day has resulted in an Averaging Date for one or more Indices, Shares, Debt Instrument or Futures, as the case may be, being adjusted as set out in the definition of "Averaging Date" above, the Settlement Date shall be the fifth Business Day next following the last occurring Averaging Date in relation to any Index, Share, Debt Securities Commodity or Commodity Index or Future, as the case may be; or

- (ii) in respect of Commodity Securities, the date as specified in the applicable Final Terms; and
- (b) in relation to Physical Delivery Warrants, the date specified as such in the applicable Final Terms:

"Valid Date" means a Scheduled Trading Day that is not a Disrupted Day and on which another Averaging Date in relation to the Actual Exercise Date or another Observation Date does not or is deemed not to occur:

#### "Valuation Date" means:

- (a) in the case of Index Securities (other than Index Securities relating to a Custom Index or Basket of Custom Indices), Share Securities, Debt Securities or Futures Securities (x) the Scheduled Trading Day immediately preceding the Actual Exercise Date or (y) the Actual Exercise Date (or, if such date is not a Scheduled Trading Day the first Scheduled Trading Day following such date) or the first Scheduled Trading Day following the Actual Exercise Date of the relevant Warrant, as specified in the applicable Final Terms, unless in either case, in the opinion of the Calculation Agent, such day is a Disrupted Day. If such day is a Disrupted Day, then:
  - (i) where the Warrants are Index Securities relating to a single Index (other than a Component Security Index), Share Securities relating to a single Share, Debt Securities relating to a single Debt Instrument or Futures Securities relating to a single Future, the Valuation Date shall be the first succeeding Scheduled Trading Day that is not a Disrupted Day, unless each of the number of consecutive Scheduled Trading Days equal to the Specified Maximum Days of Disruption immediately following the Scheduled Valuation Date is a Disrupted Day. In that case, (A) the last such consecutive Scheduled Trading Day shall be deemed to be the Valuation Date, notwithstanding the fact that such day is a Disrupted Day, and (B) the Calculation Agent shall determine the relevant value, level or price:
    - (A) in the case of Index Securities, by determining the level of the Index as of the Valuation Time on the last such consecutive Scheduled Trading Day in accordance with the formula for and method of calculating the Index last in effect prior to the occurrence of the first Disrupted Day using the Exchange traded or quoted price as of the Valuation Time on the last such consecutive Scheduled Trading Day of each security comprised in the Index (or, if an event giving rise to a Disrupted Day has occurred in respect of the relevant security on the last such Scheduled Trading Day, its good faith estimate of the value for the relevant security as of the Valuation Time on the last such consecutive Scheduled Trading Day); or

- (B) in the case of Share Securities, Debt Securities or Futures Securities, in accordance with its good faith estimate of the relevant value or price as of the Valuation Time on the last such consecutive Scheduled Trading Day; or
- (ii) where the Warrants are Index Securities relating to a single Component Security Index, the Calculation Agent shall determine the relevant level for such Component Security Index using the formula for and method of calculating such Component Security Index last in effect prior to the occurrence of the first Disrupted Day using:
  - (A) in respect of each Component Security not affected by a Market Disruption Event on the Scheduled Valuation Date, the exchange traded or quoted price of such Component Security as of the Valuation Time on the Scheduled Valuation Date; and
  - (B) in respect of each Component Security affected (each, an "Affected Component Security") by a Market Disruption Event on the Scheduled Valuation Date, the exchange traded or quoted price for each Affected Component Security on the first succeeding Scheduled Trading Day on which no Market Disruption Event occurs or is continuing with respect to the Affected Component Security, unless each of the number of consecutive Scheduled Trading Days equal to the Specified Maximum Days of Disruption immediately following the Scheduled Valuation Date is a day on which a Market Disruption Event occurs or is continuing with respect to the Affected Component Security, in which case, the Calculation Agent shall determine the value, amount, level or price of such Affected Component Security using its good faith estimate of the value, amount, level or price of the relevant Affected Component Security as of the Valuation Time on the last such consecutive Scheduled Trading Day; and

the Valuation Date shall be deemed to be the earliest date on which the Calculation Agent determines the level of the Component Security Index in accordance with the above provisions; or

(iii) where the Warrants are Index Securities relating to a Basket of Indices (other than a Basket of Component Security Indices), Share Securities relating to a Basket of Shares, Debt Securities relating to a Basket of Debt Instruments or Futures Securities relating to a Basket of Futures, the Valuation Date for each Index, Share, Debt Instrument or Future, as the case may be, not affected by the occurrence of a Disrupted Day shall be the Scheduled Valuation Date, and the Valuation Date for each Index, Share, Debt Instrument, or Future affected, as the case may be (each an "Affected Item"), by the occurrence of a Disrupted Day shall be the first succeeding Scheduled Trading Day that is not a Disrupted Day relating to the Affected Item unless each of the number of consecutive Scheduled Trading Days equal to the Specified Maximum Days of Disruption immediately following the Scheduled Valuation Date is a Disrupted Day relating to the Affected Item. In that case, (A) the last such consecutive Scheduled Trading Day shall be deemed to be the Valuation Date for the Affected Item, notwithstanding the fact that such day is a Disrupted Day, and (B) the Calculation Agent shall determine the relevant value, level or price using, in relation to the Affected Item, the level, value or price as applicable, determined using:

- (A) in the case of an Index, the level of that Index as of the Valuation Time on the last such consecutive Scheduled Trading Day in accordance with the formula for and method of calculating that Index last in effect prior to the occurrence of the first Disrupted Day using the Exchange traded or quoted price as of the Valuation Time on the last such consecutive Scheduled Trading Day of each security comprised in that Index (or, if an event giving rise to a Disrupted Day has occurred in respect of the relevant security on the last such consecutive Scheduled Trading Day, its good faith estimate of the value for the relevant security as of the Valuation Time on the last such consecutive Scheduled Trading Day); or
- (B) in the case of a Share, Debt Instrument or Future its good faith estimate of the value for the Affected Item as of the Valuation Time on the last such consecutive Scheduled Trading Day; and
- (iv) where the Warrants are Index Securities relating to a Basket of Component Security Indices, the Valuation Date for each Component Security Index not affected by the occurrence of a Disrupted Day shall be the Scheduled Valuation Date, and for each Component Security Index affected (an "Affected Item") by the occurrence of a Disrupted Day, the Calculation Agent shall determine the level of that Component Security Index using the formula for and method of calculating that Component Security Index last in effect prior to the occurrence of the first Disrupted Day, using:
  - (A) in respect of each Component Security not affected by a Market Disruption Event on the Scheduled Valuation Date, the exchange traded or quoted price of such Component Security as of the Valuation Time on the Scheduled Valuation Date; and
  - (B) in respect of each Component Security affected (each, an "Affected Component Security") by a Market Disruption Event on the Scheduled Valuation Date, the exchange traded or quoted price for each Affected Component Security on the first succeeding Scheduled Trading Day on which no Market Disruption Event occurs or is continuing with respect to the Affected Component Security, unless each of the number of consecutive Scheduled Trading Days equal to the Specified Maximum Days of Disruption immediately following the Scheduled Valuation Date is a day on which a Market Disruption Event occurs or is continuing with respect to the Affected Component Security, in which case, the Calculation Agent shall determine the value, amount, level or price of such Affected Component Security using its good faith estimate of the value, amount, level or price of the relevant Affected Component Security as of the Valuation Time on the last such consecutive Scheduled Trading Day; and

the Valuation Date shall be deemed to be the earliest date on which the Calculation Agent determines the level of the Component Security Index in accordance with the above provisions; or

(b) in the case of Commodity Securities, the Final Pricing Date, and otherwise in accordance with the above provisions; and

"Valuation Time" means:

- (a) the Valuation Time specified in the applicable Final Terms; or
- (b) if not set out in the applicable Final Terms, in the case of Index Securities relating to a Composite Index, unless otherwise specified in the applicable Final Terms, (i) for the purposes of determining whether a Market Disruption Event has occurred (A) in respect of any Component Security, the Scheduled Closing Time on the Exchange in respect of such Component Security, and (B) in respect of any options contracts or futures contracts on such Index, the close of trading on the Related Exchange; and (ii) in all other circumstances, the time at which the official closing level of such Index is calculated and published by the Index Sponsor; or
- (c) if not set out in the applicable Final Terms, in the case of Index Securities relating to Indices other than Composite Indices or Share Securities, unless otherwise specified in the applicable Final Terms, the Scheduled Closing Time on the relevant Exchange on the relevant Strike Date, Valuation Date, Observation Date or Averaging Date, as the case may be, in relation to each Index or Share to be valued, provided that if the relevant Exchange closes prior to its Scheduled Closing Time and the specified Valuation Time is after the actual closing time for its regular trading session, then the Valuation Time shall be such actual closing time.

#### 19. FORM OF WARRANTS

Warrants are issued in dematerialised bearer form (*au porteur*). No physical document of title (including *certificats représentatifs* pursuant to Article R.211-7 of the French *Code Monétaire et Financier*) will be issued in respect of Warrants. Title of the Warrants will pass upon registration in the books of Euroclear France or Euroclear Netherlands, as the case may be.

Unless this possibility is expressly excluded in the applicable Final Terms and to the extent permitted by applicable French law, the Issuer may at any time request from the central depositary identification information of Holders of French Law Warrants in dematerialised bearer form (*au porteur*) such as the name or the company name, nationality, date of birth or year of incorporation and mail address or, as the case may be, email address of such Holders<sup>29</sup>.

## 20. TYPE (WARRANTS)

The applicable Final Terms will indicate whether the Warrants are American style Warrants ("American Style Warrants") or European style Warrants ("European Style Warrants"), in the case of Cash Settled Warrants whether automatic exercise ("Automatic Exercise") applies to the Warrants, whether settlement shall be by way of cash payment ("Cash Settled Warrants") or physical delivery ("Physical Delivery Warrants"), whether the Warrants are call Warrants ("Call Warrants") or put Warrants ("Put Warrants"), whether the Warrants may only be exercised in units ("Units") and whether Averaging ("Averaging") will apply to the Warrants. If Units are specified in the applicable Final Terms, Warrants must be exercised in Units and any Exercise Notice which purports to exercise Warrants in breach of this provision shall be void and of no effect.

#### 21. EXERCISE RIGHTS (WARRANTS)

#### 21.1 Exercise of Warrants

\_

The possibility for the Issuer of requesting from the central depositary identification information of Holders of French Law Warrants in dematerialised bearer form (*au porteur*) such as the name or company name, nationality, date of birth or year of incorporation and mail address or, as the case may be, email address of such Holders is provided by the *Ordonnance n°2014-863* du 31 juillet 2014 relative au droit des sociétés prise en application de l'article 3 de la loi n° 2014-1 du 2 janvier 2014 habilitant le Gouvernement à simplifier et sécuriser la vie des entreprises. This *Ordonnance* was adopted on 2 August 2014.

#### (a) American Style Warrants

American Style Warrants are exercisable on any Exercise Business Day during the Exercise Period.

The following provisions apply to Warrants held through Euroclear France ("Euroclear France Warrants") or Warrants held through Euroclear Netherlands ("Euroclear Netherlands Warrants"):

If (i) the Warrants are Cash Settled Warrants and Automatic Exercise is not specified as applying in the applicable Final Terms or (ii) if the Warrants are Physical Delivery Warrants, any American Style Warrant with respect to which no Exercise Notice (as defined below) has been delivered in the manner set out in Condition 22, at or prior to 10.00 a.m., Luxembourg or Brussels time, as appropriate, on the Expiration Date, shall become void.

If the Warrants are Cash Settled Warrants and Automatic Exercise is specified as applying in the applicable Final Terms, any such American Style Warrant shall be automatically exercised on the Expiration Date and the provisions of Condition 22.6 shall apply.

The Exercise Business Day during the Exercise Period on which an Exercise Notice is delivered prior to 10.00 a.m. (Local Time) to the relevant Clearing System or to the relevant Account Holder, and the copy thereof is received by the Principal Security Agent or, if the Warrants are Cash Settled Warrants and Automatic Exercise is specified as applying in the applicable Final Terms, the Expiration Date, is referred to herein as the "Actual Exercise Date". If any Exercise Notice is received by the relevant Clearing System or, as the case may be, the relevant Account Holder, or if the copy thereof is received by the Principal Security Agent, in each case, after 10.00 a.m. (Local Time) on any Exercise Business Day during the Exercise Period, such Exercise Notice will be deemed to have been delivered on the next Exercise Business Day, which Exercise Business Day shall be deemed to be the Actual Exercise Date, provided that any such Warrant in respect of which no Exercise Notice has been delivered in the manner set out in Condition 22 at or prior to 10.00 a.m. (Local Time) on the Expiration Date shall (A) (I) if the Warrants are Cash Settled Warrants and Automatic Exercise is not specified as applying in the applicable Final Terms or (II) if the Warrants and Automatic Exercise is specified as applying in the applicable Final Terms, be automatically exercised on the Expiration Date as provided above.

## (b) European Style Warrants

European Style Warrants are only exercisable on the Exercise Date.

The following provisions apply to Euroclear France Warrants or Euroclear Netherlands Warrants:

If (i) the Warrants are Cash Settled Warrants and Automatic Exercise is not specified as applying in the applicable Final Terms or (ii) the Warrants are Physical Delivery Warrants, any European Style Warrant with respect to which no Exercise Notice has been delivered in the manner set out in Condition 22, at or prior to 10.00 a.m. (Local Time) on the Actual Exercise Date, shall become void.

If the Warrants are Cash Settled Warrants and Automatic Exercise is specified as applying in the applicable Final Terms, any such European Style Warrant shall be automatically exercised on the Actual Exercise Date and the provisions of Condition 22.6 shall apply.

#### 21.2 Cash Settlement

If the Warrants are Cash Settled Warrants, each such Warrant or, if Units are specified in the applicable Final Terms, each Unit entitles its Holder, upon due exercise and subject, to receive from the Issuer on the Settlement Date the Cash Settlement Amount

If the Cash Settlement Amount is not an amount in the Settlement Currency, it will be converted into the Settlement Currency at the Exchange Rate specified in the applicable Final Terms for the purposes of determining the Cash Settlement Amount. If Aggregation is specified as applicable in the applicable Final Terms Warrants exercised at the same time by the same Holder will be aggregated for the purpose of determining the aggregate Cash Settlement Amounts payable in respect of such Warrants or Units, as the case may be.

## 21.3 Physical Settlement

If the Warrants are Physical Delivery Warrants, each such Warrant or, if Units are specified in the applicable Final Terms, each Unit, as the case may be, entitles its Holder, upon due exercise and subject, to receive from the Issuer on the Settlement Date the Entitlement subject to payment of the relevant Exercise Price and any other sums payable. The method of delivery of the Entitlement is set out in the applicable Final Terms.

If Aggregation is specified as applicable in the applicable Final Terms, Warrants or Units, as the case may be, exercised at the same time by the same Holder will be aggregated for the purpose of determining the aggregate Entitlements in respect of such Warrants or Units, as the case may be, provided that the aggregate Entitlements in respect of the same Holder will be rounded down to the nearest whole unit of the Relevant Asset or each of the Relevant Assets, as the case may be, in such manner as the Calculation Agent shall determine. Fractions of the Relevant Asset or of each of the Relevant Assets, as the case may be, and a cash adjustment will be made in respect thereof.

Following exercise of a Share Security which is a Physical Delivery Warrant, all dividends on the relevant Shares to be delivered will be payable to the party that would receive such dividend according to market practice for a sale of the Shares executed on the relevant Actual Exercise Date and to be delivered in the same manner as such relevant Shares. Any such dividends to be paid to a Holder will be paid to the account specified by the Holder in the relevant Exercise Notice as referred to in Condition 22.

Commodity Securities shall not be Physical Delivery Warrants.

#### 21.4 General

In relation to any Cash Settled Warrants where Automatic Exercise is specified as applying in the applicable Final Terms, the expressions "exercise", "due exercise" and related expressions shall be construed to apply to any such Cash Settled Warrants which are automatically exercised in accordance with the above provisions.

All references in this Condition to "**Luxembourg or Brussels time**" shall, where Warrants are cleared through an additional or alternative clearing system, be deemed to refer as appropriate to the time in the city where the relevant clearing system is located.

## 22. EXERCISE PROCEDURE (WARRANTS)

#### 22.1 Exercise Notice in respect of Warrants

Subject as provided in Condition 22.6, Warrants may only be exercised by the delivery, or the sending by fax, of a duly completed exercise notice (an "Exercise Notice") in the form set out in the Agency Agreement, as amended or supplemented from time to time, (copies of which form may be obtained from the relevant Clearing System or the relevant Account Holder (in the case of Euroclear France Warrants or Euroclear Netherlands Warrants) and the relevant Security Agents during normal office

hours) to the relevant Clearing System or, as the case may be, the relevant Account Holder, with a copy to the Principal Security Agent in accordance with the provisions set out in Condition 21 and this Condition.

- (a) In the case of Cash Settled Warrants, the Exercise Notice shall:
  - (i) specify the Series number of the Warrants and the number of Warrants being exercised and, if Units are specified in the applicable Final Terms, the number of Units being exercised;
  - (ii) specify the number of the Holder's securities account at the relevant Account Holder to be debited with the Warrants;
  - (iii) irrevocably instruct the relevant Account Holder to debit on or before the Settlement Date the Holder's securities account with the Warrants being exercised;
  - (iv) specify the number of the Holder's account at the relevant Account Holder to be credited with the Cash Settlement Amount (if any) for each Warrant or Unit, as the case may be, being exercised;
  - (v) include an undertaking to pay all Security Expenses, and an authority to the relevant Account Holder to deduct an amount in respect thereof from any Cash Settlement Amount due to such Holder and/or to debit a specified account of the Holder at the relevant Clearing System or as the case may be, the relevant Account Holder; and
  - (vi) authorise the production of such certification in any applicable administrative or legal proceedings,

all as provided in the Agency Agreement (as amended or supplemented from time to time).

- (b) In the case of Physical Delivery Warrants, the Exercise Notice shall:
  - (i) specify the series number of the Warrants and the number of Warrants being exercised and, if Units are specified in the applicable Final Terms, the number of Units being exercised;
  - (ii) specify the number of the Holder's securities account at the relevant Account Holder to be debited with the Warrants being exercised;
  - (iii) irrevocably instruct the relevant Account Holder to debit on or before the Settlement Date the Holder's securities account with the Warrants being exercised or Units, as the case may be, being exercised;
  - (iv) irrevocably instruct the relevant Account Holder to debit on the Actual Exercise Date a specified account of the Holder with such Account Holder with the aggregate Exercise Prices in respect of such Warrants or Units, as the case may be (together with any other amounts payable);
  - include an undertaking to pay all Security Expenses and an authority to the relevant Account Holder to debit a specified account of the Holder at the relevant Account Holder in respect thereof and to pay such Security Expenses;
  - (vi) include such details as are required by the applicable Final Terms for delivery of the Entitlement which may include account details and/or the name and address of any

person(s) into whose name evidence of the Entitlement is to be registered and/or any bank, broker or agent to whom documents evidencing the Entitlement are to be delivered and specify the name and the number of the Holder's account with the relevant Account Holder to be credited with any cash payable by the Issuer, either in respect of any cash amount constituting the Entitlement or any dividends relating to the Entitlement or as a result of the occurrence of a Settlement Disruption Event or a Failure to Deliver due to Illiquidity and the Issuer electing to pay the Disruption Cash Settlement Price or Failure to Deliver Cash Settlement Price, as applicable, or as a result of the Issuer electing to pay the Alternate Cash Amount;

- (vii) in the case of Currency Securities only, specify the number of the Holder's account at the relevant Account Holder to be credited with the amount due upon exercise of the Warrants or Units, as the case may be; and
- (viii) authorise the production of such certification in any applicable administrative or legal proceedings,

all as provided in the Agency Agreement (as amended or supplemented from time to time).

(c) If Condition 5.3(b) applies, the form of Exercise Notice required to be delivered will be different from that set out above. Copies of such Exercise Notice may be obtained from the relevant Account Holder and the Security Agents during normal office hours.

If Condition 5.3(b) applies, Holders will be required to deliver an Exercise Notice specifying appropriate information relating to the settlement of Cash Settled Warrants.

#### 22.2 Verification of the Holder

Upon receipt of an Exercise Notice, the relevant Account Holder shall verify that the person exercising the Warrants is the holder thereof according to the accounts of the relevant Account Holders. Subject thereto, the relevant Clearing System or, as the case may be, the relevant Account Holder will confirm to the Principal Security Agent the series number and the number of Warrants being exercised and the account details, if applicable, for the payment of the Cash Settlement Amount or, as the case may be, the details for the delivery of the Entitlement of each Warrant or Unit, as the case may be, being exercised. Upon receipt of such confirmation, the Principal Security Agent will inform the Issuer thereof. The relevant Account Holder will on or before the Settlement Date debit the securities account of the relevant Holder with the Warrants being exercised.

#### 22.3 Settlement

## (a) Cash Settled Warrants

If the Warrants are Cash Settled Warrants, the Issuer shall on the Settlement Date pay or cause to be paid the Cash Settlement Amount (if any) for each duly exercised Warrant or Unit, as the case may be, to the Holder's account specified in the relevant Exercise Notice for value on the Settlement Date less any Security Expenses.

## (b) Physical Delivery Warrants

Subject to payment of the aggregate Exercise Prices and payment of any Security Expenses with regard to the relevant Warrants or Units, as the case may be, the Issuer shall on the Settlement Date deliver, or procure the delivery of, the Entitlement for each duly exercised Warrant or Unit, as the case may be,

pursuant to the details specified in the Exercise Notice. Subject as provided in Condition 21.3, the Entitlement shall be delivered and evidenced in such manner as set out in the applicable Final Terms.

#### 22.4 Determinations

Any determination as to whether an Exercise Notice is duly completed and in proper form shall be made by the relevant Account Holder. Subject as set out below, any Exercise Notice so determined to be incomplete or not in proper form, or which is not copied to the Principal Security Agent or the Issuer, as the case may be, immediately after being delivered or sent to the relevant Account Holder as provided in Condition 22.1 above shall be null and void. In the absence of negligence or wilful misconduct on its part, none of the Issuer, the Guarantor (if applicable) shall be liable to any person with respect to any action taken or omitted to be taken by it in connection with such determination or the notification of such determination to a Holder.

If such Exercise Notice is subsequently corrected to the satisfaction of the relevant Account Holder, in consultation with the Principal Security Agent, it shall be deemed to be a new Exercise Notice submitted at the time such correction was delivered to the relevant Account Holder and the Principal Security Agent or the Issuer, as the case may be.

If (i) the Warrants are Cash Settled Warrants and Automatic Exercise is not specified as applying in the applicable Final Terms or (ii) the Warrants are Physical Delivery Warrants, any Warrant with respect to which the Exercise Notice has not been duly completed and delivered in the manner set out above by the cut-off time specified in Condition 21.1(a), in the case of American Style Warrants, or Condition 21.1(b), in the case of European Style Warrants, shall become void.

The relevant Account Holder shall use its best efforts promptly to notify the Holder submitting an Exercise Notice if, in consultation with the Principal Security Agent or the Issuer, as the case may be, it has determined that such Exercise Notice is incomplete or not in proper form. In the absence of negligence or wilful misconduct on its part, none of the Issuer, the Guarantor (if applicable), the Security Agents, the relevant Account Holder shall be liable to any person with respect to any action taken or omitted to be taken by it in connection with such determination or the notification of such determination to a Holder.

## 22.5 Delivery of an Exercise Notice

Delivery of an Exercise Notice shall constitute an irrevocable election by the relevant Holder to exercise the Warrants specified. After the delivery of such Exercise Notice, such exercising Holder may not transfer such Warrants.

## 22.6 Automatic Exercise

- (a) This Condition only applies if the Warrants are Cash Settled Warrants for which Automatic Exercise is specified as applying in the applicable Final Terms and Warrants are automatically exercised as provided in Condition 21.1(a) or Condition 21.1(b).
- (b) No Exercise Notice is required to be submitted or any other action required to be taken by any relevant Holder of a Warrant in order to receive the Cash Settlement Amount in respect of such Warrant, or if Units are specified in the applicable Final Terms, a Unit, as the case may be. The Issuer shall transfer or cause to be transferred to each Clearing System through which such Warrants are held an amount equal to the aggregate of the Cash Settlement Amounts in respect of the Warrants held in each such Clearing System and each such Clearing System shall, subject to having received such aggregate Cash Settlement Amount, on the Settlement Date credit the account of each Holder of such Warrant(s) in its

books with an amount equal to the aggregate Cash Settlement Amount relating to the Warrant(s) held by such Holder and on or before the Settlement Date debit such account with the number of Warrants exercised and in respect of which such Cash Settlement Amount is being paid. Neither the Issuer nor the Guarantor (if applicable) shall have any responsibility for the crediting by the relevant Clearing System of any such amounts to any such accounts.

#### 22.7 Exercise Risk

Exercise of the Warrants is subject to all applicable laws, regulations and practices in force on the relevant Exercise Date and none of the Issuer, the Guarantor (if applicable) or the Security Agents shall incur any liability whatsoever if it is unable to effect the transactions contemplated, after using all reasonable efforts, as a result of any such laws, regulations or practices. None of the Issuer, the Guarantor (if applicable), or the Agents shall under any circumstances be liable for any acts or defaults of the relevant Clearing System or, as the case may be, the relevant Account Holder in relation to the performance of its duties in relation to the Warrants.

## 22.8 Automatic Early Expiration

- (a) If "Automatic Early Expiration" is specified as applicable in the applicable Final Terms, then unless previously exercised or cancelled, if on (i) any Automatic Early Expiration Valuation Date (the "Relevant Automatic Early Expiration Valuation Date") or (ii) in respect of an Automatic Early Expiration Valuation Period, as specified in the applicable Final Terms, an Automatic Early Expiration Event occurs, then the Warrants will be automatically cancelled in whole, but not in part, on the relevant Automatic Early Expiration Date and the amount (if any) payable on the Automatic Early Expiration Settlement Date by the Issuer upon cancellation shall be equal to the relevant Automatic Early Expiration Payout Amount.
- (b) Definitions relating to Automatic Early Expiration
  - "AER Knock-out" means the occurrence (such date of occurrence the AER Knock-out Date) of a Knock-out Event and/or a Knock-in Event as specified in the applicable Final Terms;
  - "Automatic Early Expiration Date" means the Relevant Automatic Early Expiration Valuation Date or if such date is not a Business Day, the next following Business Day, and no Holder shall be entitled to any interest or further payment in respect of such delay;
  - "Automatic Early Expiration Event" means (i) if AER Knock-out is specified as applicable, an AER Knock-out occurs or (ii) if AER Knock-out is specified as not applicable (x) in the case of a single Underlying Reference, the Underlying Reference Level or (y) in the case of a Basket of Underlying References, the Basket Price is in each case, (A) "greater than", (B) "greater than or equal to", (C) "less than" or (D) "less than or equal to" the Automatic Early Expiration Level as specified in the applicable Final Terms;
  - "Automatic Early Expiration Level" means the level, amount, number or percentage specified as such in the applicable Final Terms, subject to adjustment from time to time in accordance with the provisions set forth in the Relevant Adjustment Provisions, as applicable;
  - "Automatic Early Expiration Payout Amount" means an amount in the Settlement Currency equal to the Automatic Early Redemption Payout set out in the applicable Final Terms, provided that if the product of the Automatic Early Redemption Payout is zero, no amount shall be payable on cancellation of the Warrant pursuant to this Condition and such Warrant shall expire worthless;

"Automatic Early Expiration Settlement Date" means the date specified as such in the applicable Final Terms;

"Automatic Early Expiration Valuation Time" means the time specified as such in the applicable Final Terms;

"Automatic Early Expiration Valuation Date" means (i) the AER Knock-out Date or (ii) each date specified as such in the applicable Final Terms or, if such date is not a Scheduled Trading Day (in the case of Index Securities (other than Custom Index Securities) or Share Securities or Debt Securities, a Custom Index Business Day (in the case of Custom Index Securities), a Commodity Business Day (in the case of Commodity Securities), Business Day (in the case of other Securities), as applicable, the next following Scheduled Trading Day, Custom Index Business Day, Commodity Business Day or Business Day, as applicable, unless in the case of Index Securities, Share Securities, Debt Securities or Commodity Securities, in the opinion of the Calculation Agent, any such day is a Disrupted Day (in respect of Index Securities (other than Custom Index Securities), Share Securities or Debt Securities), a Custom Index Disruption event is occurring on such day (in respect of Custom Index Securities) or a Market Disruption Event is occurring on such day (in respect of Commodity Securities). If any such day is a Disrupted Day, a day on which a Custom Index Disruption event is occurring or (except in the case of Commodity Securities) a day on which a Market Disruption Event is occurring, as applicable, then the corresponding provisions in the definition of "Valuation Date" shall apply mutatis mutandis as if references in such provisions to "Valuation Date" were to "Automatic Early Expiration Valuation Date" or (in the case of Commodity Securities) if any such day is a day on which a Market Disruption Event is occurring, then the provisions of "Pricing Date" shall apply mutatis mutandis as if references in such provision to "Pricing Date" were to "Automatic Early Expiration Valuation Date";

"Basket of Underlying References" means, for the purposes of this Condition 22.8, the Basket of Indices, Basket of Shares, Basket of Debt Instruments, Basket of Commodities, Basket of Commodity Indices, Basket of Futures or other basis of reference to which the value of the relevant Securities may relate, as specified in the applicable Final Terms;

"Basket Price" means, in respect of any Automatic Early Expiration Valuation Date, an amount determined by the Calculation Agent equal to the sum of the values for each Underlying Reference as the product of (a) the Underlying Reference Level of such Underlying Reference on such Automatic Early Expiration Valuation Date and (b) the relevant Weighting;

"Observation Price Source" means the source specified as such in the applicable Final Terms;

## "Relevant Adjustment Provisions" means:

- (a) in the case of Index Securities, Index Condition 2 (Market Disruption) and Index Condition 3 (Adjustments to an Index);
- (b) in the case of Custom Index Securities, Index Condition 6 (Adjustments to a Custom Index and Custom Index Disruption);
- (c) in the case of Share Securities, Share Condition 2 (Market Disruption), Share Condition 3 (Potential Adjustment Events) and Share Condition 4 (Extraordinary Events);
- in the case of Debt Securities, Debt Condition 3 (Market Disruption), Debt Condition 4
   (Correction of Debt Instrument Price) and Debt Condition 5 (Redemption or Cancellation of a Debt Instrument);

- (e) in the case of Commodity Securities, Commodity Condition 2 (Market Disruption), Commodity Condition 3 (Consequences of a Market Disruption Event and Disruption Fallbacks) and Commodity Condition 4 (Adjustments to a Commodity Index);
- (f) in the case of Currency Securities, Currency Condition 3 (Consequences of a Disruption Event); and
- (g) in the case of Futures Securities, Futures Condition 3 (Adjustments to a Future);

"Underlying Reference" means, for the purposes of this Condition 22.8 each Index, Custom Index, Share, Debt Instrument, Commodity, Commodity Index, Subject Currency, Future, or other basis of reference to which the relevant Securities relate; and

"Underlying Reference Level" means, in respect of any Automatic Early Expiration Valuation Date, (i) "official level", "official close", "last price", "bid price", or "asked price" of the Underlying Reference, as specified in the applicable Final Terms published by the Observation Price Source or (ii) if Standard Underlying Reference Level is specified as applicable in the applicable Final Terms (a) in the case of Share Securities and Futures Securities the price of the relevant Underlying Reference, (b) in the case of Index Securities and Custom Index Securities, the level of the relevant Underlying Reference, (c) in the case of Commodity Securities, the Relevant Price, or (d) in the case of Currency Securities, the spot rate of exchange for the exchange of the Subject Currency into the Base Currency (expressed as the number of units (or part units) of such Subject Currency for which one unit of the Base Currency can be exchanged), in each case, as determined by the Calculation Agent as of the Automatic Early Expiration Valuation Date or, in the case of the "official close" level, at such time on such Automatic Early Expiration Valuation Date as the "official close" level is published by the Observation Price Source.

#### 22.9 AER Rate Determination

Where the applicable Final Terms specify that the AER Rate is determined by reference to a Screen Rate, the provisions of Condition 29.6 will apply.

#### 23. MINIMUM AND MAXIMUM NUMBER OF WARRANTS EXERCISABLE

## 23.1 American Style Warrants

This Condition 23.1 applies only to American Style Warrants.

- (a) The number of Warrants exercisable by any Holder on any Actual Exercise Date or, in the case of Automatic Exercise, the number of Warrants held by any Holder on any Actual Exercise Date, in each case as determined by the Issuer, must not be less than the Minimum Exercise Number specified in the applicable Final Terms and, if specified in the applicable Final Terms, if a number greater than the Minimum Exercise Number, must be an integral multiple of the number specified in the applicable Final Terms. Any Exercise Notice which purports to exercise Warrants in breach of this provision shall be void and of no effect.
- (b) If the Issuer determines that the number of Warrants being exercised on any Actual Exercise Date by any Holder or a group of Holders (whether or not acting in concert) exceeds the Maximum Exercise Number (a number equal to the Maximum Exercise Number being the "Quota"), the Issuer may deem the Actual Exercise Date for the first Quota of such Warrants, selected at the discretion of the Issuer, to be such day and the Actual Exercise Date for each additional Quota of such Warrants (and any remaining number thereof) to be each of the

succeeding Exercise Business Days until all such Warrants have been attributed with an Actual Exercise Date, provided, however, that the deemed Actual Exercise Date for any such Warrants which would thereby fall after the Expiration Date shall fall on the Expiration Date. In any case where more than the Quota of Warrants are exercised on the same day by Holder(s), the order of settlement in respect of such Warrants shall be at the sole discretion of the Issuer.

## 23.2 European Style Warrants

This Condition 23.2 applies only to European Style Warrants.

The number of Warrants exercisable by any Holder on the Exercise Date, as determined by the Issuer, must be equal to the Minimum Exercise Number specified in the applicable Final Terms and, if specified in the applicable Final Terms, if a number greater than the Minimum Exercise Number, must be an integral multiple of the number specified in the applicable Final Terms. Any Exercise Notice which purports to exercise Warrants in breach of this provision shall be void and of no effect.

#### 24. TERMS APPLICABLE TO CERTIFICATES ONLY

Conditions 25 to 31 apply to Certificates only.

#### 25. **DEFINITIONS**

# "Averaging Date" means:

- (a) in the case of Index Securities (other than Index Securities relating to a Custom Index or Basket of Custom Indices (each as defined in Annex 2)), Share Securities, Debt Securities or Futures Securities, each date specified as an Averaging Date in the applicable Final Terms or, if any such date is not a Scheduled Trading Day, the immediately following Scheduled Trading Day unless, in the opinion of the Calculation Agent, any such day is a Disrupted Day. If any such day is a Disrupted Day, then:
  - (i) if "Omission" is specified as applying in the applicable Final Terms, then such date will be deemed not to be an Averaging Date for the purposes of determining the relevant Settlement Price provided that, if through the operation of this provision no Averaging Date would occur, then the provisions of the definition of "Valuation Date" will apply for the purposes of determining the relevant level, price, value or amount on the final Averaging Date as if such Averaging Date were a Valuation Date that was a Disrupted Day; or
  - (ii) if "Postponement" is specified as applying in the applicable Final Terms, then the provisions of the definition of "Valuation Date" will apply for the purposes of determining the relevant level, price, value or amount on that Averaging Date as if such Averaging Date were a Valuation Date that was a Disrupted Day irrespective of whether, pursuant to such determination, that deferred Averaging Date would fall on a day that already is or is deemed to be an Averaging Date; or
  - (iii) if "Modified Postponement" is specified as applying in the applicable Final Terms, then:
    - (A) where the Certificates are Index Securities relating to a single Index (other than a Component Security Index), Share Securities relating to a single Share or Futures Securities relating to single Future, the Averaging Date

shall be the first succeeding Valid Date (as defined below). If the first succeeding Valid Date has not occurred for a number of consecutive Scheduled Trading Days equal to the Specified Maximum Days of Disruption immediately following the original date that, but for the occurrence of another Averaging Date or Disrupted Day, would have been the final Averaging Date, then (I) that last such consecutive Scheduled Trading Day shall be deemed to be the Averaging Date (irrespective of whether that last such consecutive Scheduled Trading Day is already an Averaging Date), and (II) the Calculation Agent shall determine the relevant level, value or price for that Averaging Date in accordance with subparagraph (a)(i) of the definition of "Valuation Date" below; and

- (B) where the Certificates are Index Securities relating to a single Component Security Index, the Calculation Agent shall determine the level of the Component Security Index for the Averaging Date in accordance with subparagraph (a)(ii) of the definition of "Valuation Date" below and the Averaging Date shall be deemed to be the earliest date on which the Calculation Agent determines the level of the Component Security Index in accordance with the provisions of sub-paragraph (a)(ii) of the definition of "Valuation Date" below;
- (C) where the Certificates are Index Securities relating to a Basket of Indices (other than a Basket of Component Security Indices), Share Securities relating to a Basket of Shares or Futures Securities relating to a Basket of Futures, the Averaging Date for each Index, Share or Future not affected by the occurrence of a Disrupted Day shall be the originally designated Averaging Date (the "Scheduled Averaging Date") and the Averaging Date for each Index, Share or Future affected by the occurrence of a Disrupted Day shall be the first succeeding Valid Date (as defined below) in relation to such Index, Share or Future. If the first succeeding Valid Date in relation to such Index, Share or Future has not occurred for a number of consecutive Scheduled Trading Days equal to the Specified Maximum Days of Disruption immediately following the original date that, but for the occurrence of another Averaging Date or Disrupted Day, would have been the final Averaging Date, then (I) that last such consecutive Scheduled Trading Day shall be deemed the Averaging Date (irrespective of whether that last such consecutive Scheduled Trading Day is already an Averaging Date) in respect of such Index, Share or Future, and (II) the Calculation Agent shall determine the relevant level, price, value or amount for that Averaging Date in accordance with subparagraph (a)(ii) of the definition of "Valuation Date" below; or
- (D) where the Certificates are Index Securities relating to a Basket of Component Security Indices, the Averaging Date for each Component Security Index not affected by the occurrence of a Disrupted Day shall be the Scheduled Averaging Date, and for each Component Security Index affected (an "Affected Item") by the occurrence of a Disrupted Day, the Calculation Agent shall determine the level of the Component Security Index in accordance with the provisons of sub-paragraph (a)(iv) of the definition of "Valuation Date" below and the Averaging Date shall be

deemed to be the earliest date on which the Calculation Agent determines the level of the Component Security Index in accordance with the provisions of sub-paragraph (a)(iv) of the definition of "Valuation Date" below; or

- (b) in the case of Commodity Securities, each date specified as such in the applicable Final Terms or, if any such date is not a Commodity Business Day, the immediately following Commodity Business Day unless, in the opinion of the Calculation Agent, any such day is a day on which a Market Disruption Event has occurred or is continuing, in which case the provisions of Commodity Condition 3 (Consequences of a Market Disruption Event and Disruption Fallbacks) shall apply; or
- (c) in the case of Open End Certificates, the date designated as such by the Issuer acting in good faith, provided that such date is determined by the Issuer and notified to the Holders in accordance with Condition 10 at the latest on the tenth (10th) Business Day preceding the contemplated Averaging Date;

"Calculation Period" means each Interest Period, AER Calculation Period, FR Calculation Period, Call Calculation Period or Put Calculation Period, as applicable;

"Cash Settlement Amount" means, in relation to Cash Settled Certificates, the amount (which may never be less than zero) to which the Holder is entitled in the Settlement Currency in relation to each such Certificate equal to the Final Payout specified in the applicable Final Terms.

The Cash Settlement Amount (if any) shall be rounded to the nearest sub-unit of the relevant Settlement Currency, half of any such sub-unit being rounded upwards or otherwise in accordance with applicable market convention, provided that if Rounding Convention 2 is specified as applicable in the applicable Final Terms, the Cash Settlement Amount shall not be subject to rounding but Securities of the same Series held by the same Holder will be aggregated for the purpose of determining the aggregate Cash Settlement Amount in respect of such Certificates and the aggregate of such Cash Settlement Amounts will be rounded down to the nearest whole sub-unit of the Settlement Currency in such manner as the Calculation Agent shall determine,

provided that if the product of the Final Payout is zero, no amount shall be payable in respect of the relevant Certificate;

"Cut-off Date" means the date specified as such in the applicable Final Terms or if not so set out in respect of Physical Delivery Certificates, the third Business Day immediately preceding the Redemption Date;

"Entitlement" means in relation to a Physical Delivery Certificate, the quantity of the Relevant Asset or the Relevant Assets, as the case may be, which a Holder is entitled to receive on the Redemption Date in respect of each such Certificate following payment of any sums payable (including Expenses as defined in Condition 11 rounded down as provided in Condition 30.2(d) as determined by the Calculation Agent including any documents evidencing such Entitlement which amount will be the Entitlement Amount specified in the applicable Final Terms;

#### "Observation Date" means:

(a) in the case of Certificates other than Open End Certificates, each date specified as an Observation Date in the applicable Final Terms or if any such date is not a Scheduled Trading Day (in the case of Index Securities (other than Index Securities relating to a Custom Index or Basket of Custom Indices), Share Securities, Debt Securities or Futures Securities) or Commodity Business Day (in the case of Commodity Securities), the immediately following Scheduled Trading Day or Commodity Business Day, as applicable. The provisions contained in the definition of "Averaging Date" shall apply if any such day is a Disrupted Day or, in the case of Commodity Securities, a day on which a Market Disruption Event has occurred or is continuing, *mutatis mutandis* as if references in such provisions to "Averaging Date" were to "Observation Date" unless Observation Day Disruption Consequences is specified as not applicable in the applicable Final Terms, in which case such date will be an Observation Date notwithstanding the occurrence of a Disrupted Day and (i) in the case of Index Securities (other than Index Securities relating to a Custom Index or Basket of Custom Indices), Share Securities, Debt Securities or Futures Securities, the provisions of (a)(i)(B) or (a)(iii)(B), as applicable, of the definition of "Valuation Date" will apply for the purposes of determining the relevant level, price or amount on such Observation Date as if such Observation Date were a Valuation Date that was a Disrupted Day or (ii) in the case of Commodity Securities the provisions of Commodity Condition 3 (Consequences of a Market Disruption Event and Disruption Fallbacks) will apply; and

(b) in the case of Open End Certificates, the date designated as such by the Issuer acting in good faith, provided that such date is determined by the Issuer and notified to the Holders in accordance with Condition 10 at the latest on the tenth (10th) Business Day preceding the contemplated Observation Date;

"**Observation Period**" means the period specified as the Observation Period in the applicable Final Terms;

"Open End Certificate" means a Certificate in respect of which "Open End" is specified as applicable in the relevant Final Terms and which may be redeemed on a date determined by the Issuer in good faith, subject to the other provisions of these Terms and Conditions;

"Reference Banks" means the five major banks selected by the Calculation Agent in the interbank market (or, if appropriate, money, swap or over-the-counter index options market) that is most closely connected with the relevant rate (which, if EURIBOR is the relevant rate, shall be the euro-zone);

"Valid Date" means a Scheduled Trading Day that is not a Disrupted Day and on which another Averaging Date or another Observation Date does not or is deemed not to occur;

# "Valuation Date" means:

- (a) in the case of Index Securities (other than Index Securities relating to a Custom Index or Basket of Custom Indices), Share Securities, Debt Securities or Futures Securities, unless otherwise specified in the applicable Final Terms, the Interest Valuation Date and/or the Redemption Valuation Date (subject to paragraph (b) below in respect of Open End Certificates), as the case may be, specified in the applicable Final Terms or, if such day is not a Scheduled Trading Day, the immediately succeeding Scheduled Trading Day unless, in the opinion of the Calculation Agent, such day is a Disrupted Day. If such day is a Disrupted Day, then:
  - (i) where the Certificates are Index Securities relating to a single Index (other than a Component Security Index), Share Securities relating to a single Share, Debt Securities relating to a single Debt Instrument, Futures Securities relating to a single Future, the Valuation Date shall be the first succeeding Scheduled Trading Day that is not a Disrupted Day, unless each of the number of consecutive Scheduled Trading Days equal to the Specified Maximum Days of Disruption immediately following the

Scheduled Valuation Date is a Disrupted Day. In that case, (A) the last such consecutive Scheduled Trading Day shall be deemed to be the Valuation Date, notwithstanding the fact that such day is a Disrupted Day, and (B) the Calculation Agent shall determine the relevant value, level or price:

- (A) in the case of Index Securities, by determining the level of the Index as of the Valuation Time on the last such consecutive Scheduled Trading Day in accordance with the formula for and method of calculating the Index last in effect prior to the occurrence of the first Disrupted Day using the Exchange traded or quoted price as of the Valuation Time on the last such consecutive Scheduled Trading Day of each security comprised in the Index (or, if an event giving rise to a Disrupted Day has occurred in respect of the relevant security on the last such consecutive Scheduled Trading Day, its good faith estimate of the value for the relevant security as of the Valuation Time on the last such consecutive Scheduled Trading Day); or
- (B) in the case of Share Securities, Debt Securities or Futures Securities, in accordance with its good faith estimate of the relevant value, level or price as of the Valuation Time on the last such consecutive Scheduled Trading Day; or
- (ii) where the Certificates are Index Securities relating to a single Component Security Index, the Calculation Agent shall determine the relevant level for such Component Security Index using the formula for and method of calculating such Component Security Index last in effect prior to the occurrence of the first Disrupted Day using:
  - (A) in respect of each Component Security not affected by a Market Disruption Event on the Scheduled Valuation Date, the exchange traded or quoted price of such Component Security as of the Valuation Time on the Scheduled Valuation Date; and
  - (B) in respect of each Component Security affected (each, an "Affected Component Security") by a Market Disruption Event on the Scheduled Valuation Date, the exchange traded or quoted price for each Affected Component Security on the first succeeding Scheduled Trading Day on which no Market Disruption Event occurs or is continuing with respect to the Affected Component Security, unless each of the number of consecutive Scheduled Trading Days equal to the Specified Maximum Days of Disruption immediately following the Scheduled Valuation Date is a day on which a Market Disruption Event occurs or is continuing with respect to the Affected Component Security, in which case, the Calculation Agent shall determine the value, amount, level or price of such Affected Component Security using its good faith estimate of the value, amount, level or price of the relevant Affected Component Security as of the Valuation Time on the last such consecutive Scheduled Trading Day; and

the Valuation Date shall be deemed to be the earliest date on which the Calculation Agent determines the level of the Component Security Index in accordance with the above provisions; or

- (iii) where the Certificates are Index Securities relating to a Basket of Indices (other than a Basket of Component Security Indices), Share Securities relating to a Basket of Shares, Debt Securities relating to a Basket of Debt Instruments or Futures Securities relating to a basket of Futures, the Valuation Date for each Index, Share, Debt Instrument or Future, as the case may be, not affected by the occurrence of a Disrupted Day shall be the Scheduled Valuation Date, and the Valuation Date for each Index, Share, Debt Instrument or Future affected, as the case may be, (each an "Affected Item") by the occurrence of a Disrupted Day shall be the first succeeding Scheduled Trading Day that is not a Disrupted Day relating to the Affected Item unless each of the number of consecutive Scheduled Trading Days equal to the Specified Maximum Days of Disruption immediately following the Scheduled Valuation Date is a Disrupted Day relating to the Affected Item. In that case, (i) the last such consecutive Scheduled Trading Day shall be deemed to be the Valuation Date for the Affected Item, notwithstanding the fact that such day is a Disrupted Day, and (ii) the Calculation Agent shall determine the relevant value, level or price using, in relation to the Affected Item, the level or value as applicable, determined using:
  - (A) in the case of an Index, the level of that Index as of the Valuation Time on the last such consecutive Scheduled Trading Day in accordance with the formula for and method of calculating that Index last in effect prior to the occurrence of the first Disrupted Day using the Exchange traded or quoted price as of the Valuation Time on the last such consecutive Scheduled Trading Day of each security comprised in that Index (or, if an event giving rise to a Disrupted Day has occurred in respect of the relevant security on that last such consecutive Scheduled Trading Day, its good faith estimate of the value for the relevant security as of the Valuation Time on the last such consecutive Scheduled Trading Day); or
  - (B) in the case of a Share, Debt Instrument or Future, its good faith estimate of the value for the Affected Item as of the Valuation Time on that last such consecutive Scheduled Trading Day, and
- (iv) where the Certificates are Index Securities relating to a Basket of Component Security Indices, the Valuation Date for each Component Security Index not affected by the occurrence of a Disrupted Day shall be the Scheduled Valuation Date, and for each Component Security Index affected (an "Affected Item") by the occurrence of a Disrupted Day, the Calculation Agent shall determine the level of that Component Security Index using the formula for and method of calculating that Component Security Index last in effect prior to the occurrence of the first Disrupted Day, using:
  - (A) in respect of each Component Security not affected by a Market Disruption Event on the Scheduled Valuation Date, the exchange traded or quoted price of such Component Security as of the Valuation Time on the Scheduled Valuation Date; and
  - (B) in respect of each Component Security affected (each, an "Affected Component Security") by a Market Disruption Event on the Scheduled Valuation Date, the exchange traded or quoted price for each Affected Component Security on the first succeeding Scheduled Trading Day on which no Market Disruption Event occurs or is continuing with respect to the Affected Component Security, unless each of the number of consecutive

Scheduled Trading Days equal to the Specified Maximum Days of Disruption immediately following the Scheduled Valuation Date is a day on which a Market Disruption Event occurs or is continuing with respect to the Affected Component Security, in which case, the Calculation Agent shall determine the value, amount, level or price of such Affected Component Security using its good faith estimate of the value, amount, level or price of the relevant Affected Component Security as of the Valuation Time on the last such consecutive Scheduled Trading Day; and

the Valuation Date shall be deemed to be the earliest date on which the Calculation Agent determines the level of the Component Security Index in accordance with the above provisions; or

- (b) in the case of Open End Certificates and for the purposes of the "Provisions relating to Valuation on Redemption" set out in the applicable Final Terms, the date designated as the Redemption Valuation Date by the Issuer acting in good faith, provided that such date is determined by the Issuer and notified to the Holders in accordance with Condition 13 at the latest on the tenth (10th) Business Day preceding the contemplated Redemption Valuation Date; and
- (c) in the case of Commodity Securities, the Final Pricing Date,

and otherwise in accordance with the above provisions; and

#### "Valuation Time" means:

- (a) the Interest Valuation Time or the Valuation Time, as the case may be, specified in the applicable Final Terms; or
- (b) (i) in the case of Index Securities relating to a Composite Index, unless otherwise specified in the applicable Final Terms, (A) for the purposes of determining whether a Market Disruption Event has occurred: (x) in respect of any Component Security, the Scheduled Closing Time on the Exchange in respect of such Component Security, and (y) in respect of any options contracts or futures contracts on such Index, the close of trading on the Related Exchange; and (B) in all other circumstances, the time at which the official closing level of such Index is calculated and published by the Index Sponsor; or
  - (ii) in the case of Index Securities relating to Indices other than Composite Indices or Share Securities unless otherwise specified in the applicable Final Terms, the Scheduled Closing Time on the relevant Exchange on the relevant Strike Date, Valuation Date, Observation Date or Averaging Date, as the case may be, in relation to each Index or Share to be valued, provided that if the relevant Exchange closes prior to its Scheduled Closing Time and the specified Interest Valuation Time or Valuation Time, as the case may be, is after the actual closing time for its regular trading session, then the Interest Valuation Time or the Valuation Time, as the case may be, shall be such actual closing time.

# 26. FORM OF CERTIFICATES

Certificates are issued in dematerialised bearer form (au porteur). No physical document of title (including certificats représentatifs pursuant to Article R.211-7 of the French Code Monétaire et

*Financier*) will be issued in respect of Certificates. Title will pass upon registration of the transfer in the books of Euroclear France or Euroclear Netherlands, as the case may be.

Unless this possibility is expressly excluded in the applicable Final Terms and to the extent permitted by applicable French law, the Issuer may at any time request from the central depositary identification information of Holders of French Law Certificates in dematerialised bearer form (*au porteur*) such as the name or the company name, nationality, date of birth or year of incorporation and mail address or, as the case may be, email address of such Holders.<sup>30</sup>

## 27. TYPE (CERTIFICATES)

The applicable Final Terms will indicate whether settlement shall be by way of cash payment ("Cash Settled Certificates") or physical delivery ("Physical Delivery Certificates"), whether Cash Settled Certificates are redeemable in instalments and whether Averaging ("Averaging") will apply to the Certificates. If so specified in the applicable Final Terms, interest shall be payable in respect of the Certificates.

The applicable Final Terms will indicate if the Certificates are exercisable, if so whether Multiple Exercise applies and the relevant Exercise Date(s).

# 28. INTEREST (CERTIFICATES)

If so specified in the applicable Final Terms the Certificates will pay interest, such interest to be calculated on the basis of a fixed rate of interest ("Fixed Rate Certificates"), a floating rate of interest ("Floating Rate Certificates") or by reference to the performance of one or more Index, Share, Debt Instrument, Commodity, Currency, Futures or any other underlying security or any combination thereof in the manner specified in the applicable Final Terms (such Certificates, "Linked Interest Certificates"):

## (a) Interest on Fixed Rate Certificates

Each Fixed Rate Certificate pays interest calculated from (and including) the Interest Commencement Date at the rate(s) per annum equal to the Rate(s) of Interest. Interest will accrue in respect of each Interest Period (which expressions shall in these Terms and Conditions mean the period from (and including) an Interest Period End Date (or if none the Interest Commencement Date) to (but excluding) the next (or first) Interest Period End Date (each such latter date the "Interest Period End Final Date" for the relevant Interest Period)). Interest will be payable in arrear on the Interest Payment Date(s) in each year up to (and including) the Redemption Date. If an Interest Payment date falls after the Interest Period End Final Date in respect of the relevant Interest Period, no additional interest or other amount shall be payable as a result of such interest being payable on such later date. If a Business Day Convention is specified in the applicable Final Terms as applying to an Interest Period End Date or an Interest Payment Date and (i) if there is no numerically corresponding day on the calendar month in which an Interest Period End Date or Interest Payment Date, as the case may be, should occur or (ii) if any Interest Period End Date or Interest Payment Date, as the case may be, would otherwise fall on a day which is not a Business Day, then, if the Business Day Convention specified is:

\_

The possibility for the Issuer of requesting from the central depositary identification information of Holders of French Law Certificates in dematerialised bearer form (au porteur) such as the name or company name, nationality, date of birth or year of incorporation and mail address or, as the case may be, email address of such Holders is provided by the Ordonnance n°2014-863 du 31 juillet 2014 relative au droit des sociétés prise en application de l'article 3 de la loi n° 2014-1 du 2 janvier 2014 habilitant le Gouvernement à simplifier et sécuriser la vie des entreprises. This Ordonnance was adopted on 2 August 2014.

- the Following Business Day Convention, such Interest Period End Date or Interest Payment Date, as the case may be, shall be postponed to the next day which is a Business Day; or
- (ii) the Modified Following Business Day Convention, such Interest Period End Date or Interest Payment Date, as the case may be, shall be postponed to the next day which is a Business Day unless it would thereby fall into the next calendar month, in which event such Interest Period End Date or Interest Payment Date, as the case may be, shall be brought forward to the immediately preceding Business Day; or
- (iii) the Preceding Business Day Convention, such Interest Period End Date or Interest Payment Date, as the case may be, shall be brought forward to the immediately preceding Business Day.

If no Business Day Convention is specified as applicable to an Interest Period End Date in the applicable Final Terms, the amount of interest payable on each Interest Payment Date in respect of the Interest Period ending on (but excluding) the Interest Period End Final Date in respect of such Interest Period will amount to the Fixed Coupon Amount.

Interest shall be calculated by applying the Rate of Interest to the Notional Amount of each Certificate and if a Day Count Fraction is specified in the applicable Final Terms multiplying such sum by the applicable Day Count Fraction, and rounding the resultant figure to the nearest sub-unit of the relevant Settlement Currency, half of any such sub-unit being rounded upwards or otherwise in accordance with applicable market convention.

"sub-unit" means, with respect to any currency other than euro, the lowest amount of such currency that is available as legal tender in the country of such currency and, with respect to euro, means one cent.

- (b) Interest on Floating Rate Certificates and Linked Interest Certificates
  - (i) Interest, Interest Periods and Business Day Convention

Each Floating Rate Certificate and, subject to the provisions of Condition 28(c), each Linked Interest Certificate pays interest in respect of each Interest Period (which expression shall in these Terms and Conditions mean the period from (and including) an Interest Period End Date (or if none the Interest Commencement Date to (but excluding) the next (or first) Interest Period End Date (each such latter date the "Interest Period End Final Date" for the relevant Interest Period)). For the purposes of this Condition 28(b), "Interest Period End Date" shall mean either: (A) the Interest Period End Date(s) in each year specified in the applicable Final Terms or (B) if no Interest Period End Date(s) is/are specified in the applicable Final Terms, each date which falls the number of months or other period specified as the Specified Period in the applicable Final Terms after the preceding Interest Period End Date or, in the case of the first Interest Period End Date, after the Interest Commencement Date.

Interest will be payable in arrear on the Interest Payment Date(s) in each year up to (and including) the Redemption Date. If an Interest Payment Date falls after an Interest Period End Final Date in respect of the relevant Interest Period, no additional interest or other amount shall be payable as a result of such interest being payable on such later date.

If a Business Day Convention is specified in the applicable Final Terms as applying to an Interest Period End Date or an Interest Payment Date and (I) if there is no numerically corresponding day on the calendar month in which an Interest Period End Date or Interest Payment Date, as the case may be, should occur or (II) if any Interest Period End Date or Interest Payment Date, as the case may be, would otherwise fall on a day which is not a Business Day, then, if the Business Day Convention specified is:

- (A) in any case where Specified Periods are specified in accordance with (b)(i) above, the Floating Rate Convention, such Interest Period End Date or Interest Payment Date, as the case may be, (i) in the case of (I)above, shall be the last day that is a Business Day in the relevant month and the provisions of (B) below shall apply *mutatis mutandis* or (ii) in the case of (II) above, shall be postponed to the next day which is a Business Day unless it would thereby fall into the next calendar month, in which event (A) such Interest Period End Date or Interest Payment Date, as the case may be, shall be brought forward to the immediately preceding Business Day and (B) each subsequent Interest Period End Date or Interest Payment Date, as the case may be, shall be the last Business Day in the month which falls the Specified Period after the preceding applicable Interest Period End Date or Interest Payment Date, as the case may be, occurred; or
- (B) the Following Business Day Convention, such Interest Period End Date or Interest Payment Date, as the case may be, shall be postponed to the next day which is a Business Day; or
- (C) the Modified Following Business Day Convention, such Interest Period End Date or Interest Payment Date, as the case may be, shall be postponed to the next day which is a Business Day unless it would thereby fall into the next calendar month, in which event such Interest Period End Date or Interest Payment Date, as the case may be, shall be brought forward to the immediately preceding Business Day; or
- (D) the Preceding Business Day Convention, such Interest Period End Date or Interest Payment Date, as the case may be, shall be brought forward to the immediately preceding Business Day.

# (ii) ISDA Determination

Where ISDA Determination is specified in the applicable Final Terms as the manner in which the Rate of Interest or Rate is to be determined, such Rate of Interest or Rate, as the case may be, for each Interest Period will be the relevant ISDA Rate plus or minus (as indicated in the applicable Final Terms) the Margin (if any). For the purposes of this subparagraph (ii), "ISDA Rate" for an Interest Period means a rate equal to the Floating Rate that would be determined by the Calculation Agent under an interest rate swap transaction if the Calculation Agent were acting as Calculation Agent for that swap transaction under the terms of an agreement incorporating the 2006 ISDA Definitions as published by the International Swaps and Derivatives Association Inc. and as amended and updated as at the Issue Date of the Certificates (the "ISDA Definitions") and under which:

- (A) the Floating Rate Option is as specified in the applicable Final Terms;
- (B) the Designated Maturity is a period specified in the applicable Final Terms; and
- (C) the relevant Reset Date is either (I) if the applicable Floating Rate Option is based on the London interbank offered rate ("LIBOR") or on the Euro-zone inter-bank offered rate ("EURIBOR") for a currency, the first day of that Interest Period or (II) in any other case, as specified in the applicable Final Terms.

For the purposes of this subparagraph (ii), "Floating Rate", "Calculation Agent", "Floating Rate Option", "Designated Maturity" and "Reset Date" have the meanings given to those terms in the ISDA Definitions.

#### (iii) FBF Determination

Where so specified in the applicable Final Terms, interest will be payable on such dates, at such a rate (the "FBF Rate") and in such amounts, plus or minus (as indicated in the applicable Final Terms) the Margin (if any), as would have been payable (regardless of any event of default or termination event thereunder) by the Issuer if it had entered into an interest rate swap transaction governed by an agreement in the form of the Master Agreement relating to foreign exchange and derivatives transactions (an "FBF Agreement"), as in effect on the date of issue of the Certificates, published by the Fédération Bancaire Française and evidenced by a Confirmation (as defined in the FBF Agreement) with the holder of the relevant Certificate under which:

- (A) the Issuer was the Floating Amount Payer;
- (B) the Principal Security Agent (as defined herein) was the Agent (as defined in the FBF Agreement) or as otherwise specified in the applicable Final Terms;
- (C) the Interest Commencement Date was the Transaction Date;
- (D) the Notional Amount in respect of a Certificate was the Notional Amount;
- (E) the Interest Payment Dates were the Floating Amount Payment Dates; and
- (F) all other terms were as specified in the applicable Final Terms.

When the preceding sentence applies, in respect of each relevant Interest Payment Date:

- I. the amount of interest determined for such Interest Payment Date will be the Interest Amount for the relevant Interest Period for the purposes of these Terms and Conditions as though determined under subparagraph (v) below;
- II. the Rate of Interest for such Interest Period will be the Floating Rate (as defined in the FBF Agreement) determined by the Principal Security Agent in accordance with the preceding sentence; and

III. the Calculation Agent will be deemed to have discharged its obligations under subparagraph (v) below if it has determined the Rate of Interest and the Interest Amount payable on such Interest Payment Date in the manner provided in the preceding sentence.

## (iv) Screen Rate Determination

Where Screen Rate Determination is specified in the applicable Final Terms as the manner in which the Rate of Interest or Rate is to be determined, such Rate of Interest or Rate, as the case may be, for each Interest Period will, subject as provided below, be either:

- (A) the offered quotation; or
- (B) the arithmetic mean (rounded if necessary to the fifth decimal place, with 0.000005 being rounded upwards) of the offered quotations,

(expressed as a percentage rate per annum) for the Reference Rate(s) which appears or appear, as the case may be, on the Relevant Screen Page (or such replacement page on that service which displays the information) as at the Specified Time indicated in the applicable Final Terms (which will be 11.00 a.m., London time, in the case of LIBOR, or Brussels time, in the case of EURIBOR) on the Interest Determination Date in question plus or minus (as indicated in the applicable Final Terms) the Margin (if any), all as determined by the Calculation Agent. If five or more of such offered quotations are available on the Relevant Screen Page, the highest (or, if there is more than one such highest quotation, one only of such quotations) and the lowest (or, if there is more than one such lowest quotation, one only of such quotations) shall be disregarded by the Calculation Agent for the purpose of determining the arithmetic mean (rounded as provided above) of such offered quotations.

If the Relevant Screen Page is not available or if, in the case of subparagraph (A), no offered quotation appears or, in the case of subparagraph (B), fewer than three offered quotations appear, in each case as at the Specified Time, the Calculation Agent shall request each of the Reference Banks to provide the Calculation Agent with its offered quotation (expressed as a percentage rate per annum) for the Reference Rate at approximately the Specified Time on the Interest Determination Date in question. If two or more of the Reference Banks provide the Calculation Agent with offered quotations, the Rate of Interest or Rate, as the case may be, for the Interest Period shall be the arithmetic mean (rounded if necessary to the fifth decimal place with 0.000005 being rounded upwards) of the offered quotations plus or minus (as appropriate) the Margin (if any), all as determined by the Calculation Agent.

If on any Interest Determination Date one only or none of the Reference Banks provides the Calculation Agent with an offered quotation as provided in the preceding paragraph, the Rate of Interest or Rate, as the case may be, for the relevant Interest Period shall be the rate per annum which the Calculation Agent determines as being the arithmetic mean (rounded if necessary to the fifth decimal place, with 0.000005 being rounded upwards) of the rates, as communicated to (and at the request of) the Calculation Agent by the Reference Banks or any two or more of

them, at which such banks were offered, at approximately the Specified Time on the relevant Interest Determination Date, deposits in the Settlement Currency for a period equal to that which would have been used for the Reference Rate by leading banks in the inter-bank market applicable to the Reference Rate (which will be the London

inter-bank market, if the Reference Rate is LIBOR, or the Euro-zone inter-bank market, if the Reference Rate is EURIBOR) plus or minus (as appropriate) the Margin (if any) or, if fewer than two of the Reference Banks provide the Calculation Agent with offered rates, the offered rate for deposits in the Settlement Currency for a period equal to that which would have been used for the Reference Rate, or the arithmetic mean (rounded as provided above) of the offered rates for deposits in the Settlement Currency for a period equal to that which would have been used for the Reference Rate, at which, at approximately the Specified Time on the relevant Interest Determination Date, any one or more banks (which bank or banks is or are in the opinion of the Calculation Agent suitable for the purpose) informs the Calculation Agent it is quoting to leading banks in the inter-bank market applicable to the Reference Rate (which will be the London inter-bank market, if the Reference Rate is LIBOR, or the Euro-zone inter-bank market, if the Reference Rate is EURIBOR) plus or minus (as appropriate) the Margin (if any), provided that, if the Rate of Interest or Rate, as the case may be, cannot be determined in accordance with the foregoing provisions of this paragraph, the Rate of Interest or Rate, as the case may be, shall be determined as at the last preceding Interest Determination Date (though substituting, where a different Margin is to be applied to the relevant Interest Period from that which applied to the last preceding Interest Period, the Margin relating to the relevant Interest Period in place of the Margin relating to that last preceding Interest Period).

## (v) Determination of Rate of Interest and Calculation of Interest Amount

In the case of Floating Rate Certificates and Linked Interest Certificates the Calculation Agent will, on or as soon as practicable after each date on which the Rate of Interest is to be determined (the "Interest Determination Date"), determine the Rate of Interest (subject to any Minimum Interest Rate or Maximum Interest Rate specified in the applicable Final Terms) for the relevant Interest Period. In the case of Floating Rate Certificates and Linked Interest Certificates, the Calculation Agent will notify the Principal Security Agent of the Rate of Interest for the relevant Interest Period as soon as practicable after calculating the same.

The Calculation Agent will calculate the amount of interest (the "Interest Amount") payable on each Certificate for the relevant Interest Period by applying the Rate of Interest to the Notional Amount of such Certificate and multiplying such sum by the Day Count Fraction specified in the applicable Final Terms and rounding the resultant figure to the nearest sub-unit (defined above) of the relevant Specified Currency, one half of such a sub-unit being rounded upwards or otherwise in accordance with applicable market convention.

## (vi) Minimum and/or Maximum Interest Rate

If the applicable Final Terms specifies a Minimum Interest Rate for any Interest Period, then, in the event that the Rate of Interest in respect of such Interest Period determined in accordance with the provisions of subparagraphs (i), (ii), (iii) or (iv)

above (as appropriate) is less than such Minimum Interest Rate, the Rate of Interest for such Interest Period shall be such Minimum Interest Rate.

If the applicable Final Terms specifies a Maximum Interest Rate for any Interest Period, then, in the event that the Rate of Interest in respect of such Interest Period determined in accordance with the provisions of subparagraphs (i), (ii), (iii) or (iv) above (as appropriate) is greater than such Maximum Interest Rate, the Rate of Interest for such Interest Period shall be such Maximum Interest Rate.

# (vii) Notification of Rate of Interest and Interest Amount

The Calculation Agent will cause the Rate of Interest and each Interest Amount for each Interest Period and the relevant Interest Payment Date to be notified to the Principal Security Agent, the Issuer and the Guarantor (such notifications to occur no later than the Business Day following such determination), and (in the case of Certificates which are listed on Euronext Paris and the rules of such stock exchange so require) Euronext Paris and, if applicable, to any other stock exchange on which the relevant Certificates are for the time being listed. In addition, the Calculation Agent shall publish or cause to be published such Rate of Interest, Interest Amount and Interest Payment Date in accordance with Condition 10 as soon as possible after their determination but in no event later than the fourth Paris Business Day thereafter. Each Interest Amount and Interest Payment Date so notified may subsequently be amended (or appropriate alternative arrangements made by way of adjustment) in the event of an extension or shortening of the Interest Period. Any such amendment will be promptly notified to each stock exchange on which the relevant Certificates are for the time being listed and to the Holders in accordance with Condition 10. For the purposes of the Terms and Conditions, the expression "Paris Business Day" means a day (other than a Saturday or a Sunday) on which commercial banks are open for business in Paris. The determination of each Interest Rate and Interest Amount, the obtaining of each quote and the making of each determination or calculation by the Calculation Agent shall (in the absence of manifest error) be final and binding upon all parties.

#### (c) Day Count Fractions

"Day Count Fraction" means, in respect of the calculation of an amount of interest for any Calculation Period if "Actual/Actual (ICMA)" is specified in the applicable Final Terms:

- (i) in the case of Certificates where the number of days in the relevant period from (and including) the most recent Interest Period End Date (or, if none, the Interest Commencement Date) to (but excluding) the relevant payment date (the "Accrual Period") is equal to or shorter than the Determination Period during which the Accrual Period ends, the number of days in such Accrual Period divided by the product of (I) the number of days in such Determination Period and (II) the number of Determination Dates (as specified in the applicable Final Terms) that would occur in one calendar year; or
- (ii) in the case of Certificates where the Accrual Period is longer than the Determination Period during which the Accrual Period ends, the sum of:
  - (A) the number of days in such Accrual Period falling in the Determination Period in which the Accrual Period begins divided by the product of (a) the

number of days in such Determination Period and (b) the number of Determination Dates (as specified in the applicable Final Terms) that would occur in one calendar year; and

(B) the number of days in such Accrual Period falling in the next Determination Period divided by the product of (a) the number of days in such Determination Period and (b) the number of Determination Dates that would occur in one calendar year;

"**Determination Date(s)**" means the date(s) specified in the applicable Final Terms;

"**Determination Period**" means each period from (and including) a Determination Date to but excluding the next Determination Date (including, where either the Interest Commencement Date or the Interest Period End Date is not a Determination Date, the period commencing on the first Determination Date prior to, and ending on the first Determination Date falling after, such date);

- (i) if "Actual/Actual (ISDA)" or "Actual/Actual" is specified in the applicable Final Terms, the actual number of days in the Calculation Period divided by 365 (or, if any portion of that Calculation Period falls in a leap year, the sum of (1) the actual number of days in that portion of the Calculation Period falling in a leap year divided by 366 and (2) the actual number of days in that portion of the Calculation Period falling in a non-leap year divided by 365);
- (ii) if "Actual/365 (Fixed)" is specified in the applicable Final Terms, the actual number of days in the Calculation Period divided by 365;
- (iii) if "Actual/365 (sterling)" is specified in the applicable Final Terms, the actual number of days in the Calculation Period divided by 365 or, in the case of a Calculation Period ending in a leap year, 366;
- (iv) if "Actual/360" is specified in the applicable Final Terms, the actual number of days in the Calculation Period divided by 360;
- (v) if "30/360", "360/360" or "Bond Basis" is specified in the applicable Final Terms, the number of days in the Calculation Period divided by 360, calculated on a formula basis as follows:

Day Count Fraction= 
$$\frac{[360 \times (Y_2 - Y_1)] + [30 \times (M_2 - M_1)] + (D_2 - D_1)}{360}$$

where:

 $"Y_1"$  is the year, expressed as a number, in which the first day of the Calculation Period falls;

" $Y_2$ " is the year, expressed as a number, in which the day immediately following the last day of the Calculation Period falls;

"M<sub>1</sub>" is the calendar month, expressed as a number, in which the first day of the Calculation Period falls;

"M<sub>2</sub>" is the calendar month, expressed as a number, in which the day immediately following the last day of the Calculation Period falls;

" $D_1$ " is the first calendar day, expressed as a number, of the Calculation Period, unless such number is 31, in which case  $D_1$  will be 30; and

" $D_2$ " is the calendar day, expressed as a number, immediately following the last day included in the Calculation Period, unless such number would be 31 and  $D_1$  is greater than 29, in which case  $D_2$  will be 30;

(vi) if "30E/360" or "Eurobond Basis" is specified in the applicable Final Terms, the number of days in the Calculation Period divided by 360, calculated on a formula basis as follows:

Day Count Fraction= 
$$\frac{[360 \times (Y_2 - Y_1)] + [30 \times (M_2 - M_1)] + (D_2 - D_1)}{360}$$

where:

"Y<sub>1</sub>" is the year, expressed as a number, in which the first day of the Calculation Period falls;

"Y<sub>2</sub>" is the year, expressed as a number, in which the day immediately following the last day of the Calculation Period falls;

" $M_1$ " is the calendar month, expressed as a number, in which the first day of the Calculation Period falls;

"M<sub>2</sub>" is the calendar month, expressed as a number, in which the day immediately following the last day of the Calculation Period falls;

" $D_1$ " is the first calendar day, expressed as a number, of the Calculation Period, unless such number would be 31, in which case  $D_1$  will be 30; and

" $D_2$ " is the calendar day, expressed as a number, immediately following the last day included in the Calculation Period, unless such number would be 31, in which case  $D_2$  will be 30;

(vii) if "30E/360 (ISDA)" is specified in the applicable Final Terms, the number of days in the Calculation Period divided by 360, calculated on a formula basis as follows:

Day Count Fraction= 
$$\frac{[360 \times (Y_2 - Y_1)] + [30 \times (M_2 - M_1)] + (D_2 - D_1)}{360}$$

where:

"Y<sub>1</sub>" is the year, expressed as a number, in which the first day of the Calculation Period falls;

"Y<sub>2</sub>" is the year, expressed as a number, in which the day immediately following the last day of the Calculation Period falls;

 $"M_1"$  is the calendar month, expressed as a number, in which the first day of the Calculation Period falls;

"M<sub>2</sub>" is the calendar month, expressed as a number, in which the day immediately following the last day of the Calculation Period falls;

" $D_1$ " is the first calendar day, expressed as a number, of the Calculation Period, unless (A) that day is the last day of February or (B) such number would be 31, in which case  $D_1$  will be 30; and

" $D_2$ " is the calendar day, expressed as a number, immediately following the last day included in the Calculation Period, unless (A) that day is the last day of February but not the redemption date or (B) such number would be 31, in which case  $D_2$  will be 30.

Notwithstanding the foregoing, where the applicable Final Terms specifies that the relevant Day Count Fraction is "unadjusted", the Calculation Period and the Interest Amount payable on any date shall not, unless otherwise provided in the application Final Terms, be affected by the application of any Business Day Convention.

## (d) Interest on Linked Interest Certificates

In the case of Linked Interest Certificates the Rate of Interest shall be determined in the manner specified in the applicable Final Terms in accordance with the applicable Additional Terms and Conditions.

#### (e) Accrual of Interest

Each Certificate (or in the case of the redemption of part only of a Certificate, that part only of such Certificate) will cease to bear interest (if any) from the date for its redemption or exercise, as the case may be, unless such Certificate is redeemed early. If such Certificate is redeemed early, (i) if the applicable Final Terms specify that Accrual to Redemption is applicable, interest will cease to accrue on the due date for redemption or (ii) if the applicable Final Terms specify that Accrual to Redemption is not applicable, no interest shall accrue or be payable in respect of which the relevant payment date has not occurred on or prior to the due date for redemption of such Certificate, unless in either case payment of principal and/or delivery of all assets deliverable is improperly withheld or refused. In such event, interest will continue to accrue until whichever is the earlier of:

- (i) the date on which all amounts due in respect of such Certificate have been paid and/or all assets deliverable in respect of such Certificate have been delivered; and
- (ii) five days after the date on which the full amount of the moneys payable in respect of such Certificate has been received by the Principal Security Agent and/or all assets in respect of such Certificate have been received by any agent appointed by the Issuer to deliver such assets to Holders and notice to that effect has been given to the Holders in accordance with Condition 10.

## 29. REDEMPTION (CERTIFICATES)

## 29.1 General

Subject as provided in these Terms and Conditions and each Certificate will be redeemed by the Issuer:

(a) in the case of a Cash Settled Certificate, by payment of the Cash Settlement Amount; or

(b) in the case of a Physical Delivery Certificate, subject as provided in Condition 5 and Condition 30, by delivery of the Entitlement,

such redemption to occur in either case, subject as provided below, on the date falling on the fifth Business Day following the Valuation Date, unless specified otherwise in the applicable Final Terms (the "**Redemption Date**"). If (i) the date for payment of any amount in respect of the Certificates is not a Business Day, the holder thereof shall not be entitled to payment until the next following Business Day and shall not be entitled to any further payment in respect of such delay or (ii) the date for delivery of any Entitlement in respect of the Certificates is not a Settlement Business Day (as defined in Condition 5.1 above), the Holder thereof shall not be entitled to delivery of the Entitlement until the next following Settlement Business Day.

The Certificates may also be subject to automatic early redemption upon the occurrence of an Automatic Early Redemption Event, as defined in and in accordance with the provisions of Condition 29.6 if specified in the applicable Final Terms.

# 29.2 Issuer Call Option

If Issuer Call Option is specified in the applicable Final Terms, the Issuer may, having given not less than 15 days (or such Notice Period specified in the applicable Final Terms) before the giving of the notice referred to in (i), notice to the relevant Security Agent, (which notices shall be irrevocable and shall specify the date fixed for redemption), redeem all or some only of the Certificates then outstanding at the Optional Redemption Amount on the Option Redemption Date specified in the applicable Final Terms together, if appropriate, with interest accrued to (but excluding) the relevant Optional Redemption Date.

The "**Optional Redemption Amount**" in respect of each Certificate shall be an amount calculated by the Calculation Agent equal to

- (i) Notional Amount x the percentage (as specified in the applicable Final Terms), or
- (ii) the Call Payout, as specified in the applicable Final Terms

Provided that if the product of the Call Payout is zero, no amount shall be payable on redemption of such Certificate.

So long as the Certificates are listed on the official list of Euronext Paris ("Euronext Paris") or any other regulated stock exchange and admitted to trading on the regulated market of Euronext Paris and the rules of that stock exchange so require, the Issuer shall, once in each year in which there has been a partial redemption of the Certificates, cause to be published on the website of Euronext Paris (www.euronext.com) a notice specifying the aggregate nominal amount of Certificates outstanding.

## 29.3 Holder Put Option

If Holder Put Option is specified in the applicable Final Terms, upon the Holder of any Certificate giving to the Issuer not less than the minimum notice period nor more than the maximum notice period notice specified in the applicable Final Terms (the "Notice Period") the Issuer will, upon the expiry of such notice, redeem, subject to, and in accordance with, the terms specified in the applicable Final Terms, in whole (but not in part), such Certificate at the Optional Redemption Amount on the relevant Optional Redemption Date together, if appropriate, with interest accrued to (but excluding) the Optional Redemption Date.

The "**Optional Redemption Amount**" in respect of each Certificate shall be an amount calculated by the Calculation Agent equal to:

- (i) Notional Amount x the percentage (as specified in the applicable Final Terms) or
- (ii) the Put Payout, as specified in the applicable Final Terms,

Provided That if the product of the Put Payout is zero, no amount shall be payable on redemption of such Certificate.

If the Certificate is held through Euroclear France or Euroclear Netherlands, to exercise the right to require redemption of the Certificate the Holder of the Certificate must, within the Notice Period, give notice to the Security Agent concerned of such exercise in accordance with the standard procedures of Euroclear and Clearstream, Luxembourg, Euroclear France, Euroclear Netherlands and/or any other relevant Clearing System (which may include notice being given on his instruction by Euroclear or Clearstream, Luxembourg, Euroclear France, Euroclear Netherlands and/or any other relevant Clearing System or any common depositary for them to the Security Agent by electronic means) in a form acceptable to Euroclear and Clearstream, Luxembourg, Euroclear France, Euroclear Netherlands and/or any other relevant Clearing System from time to time.

# 29.4 Redemption in Instalments

If the applicable Final Terms specify that the Certificates are Instalment Certificates, each Certificate will be redeemed in the Instalment Amounts and on the Instalment Dates specified in the applicable Final Terms.

## 29.5 Open End Certificates

If "Open End" is specified as applicable in the relevant Final Terms, the Redemption Date of such Open End Certificates will, notwithstanding any provision to the contrary, be the date falling five (5) Business Days after the relevant Averaging Date, Observation Date, Strike Date or, as applicable, Valuation Date determined by the Issuer acting in good faith, provided that the relevant Averaging Date, Observation Date, Strike Date or Valuation Date so-determined by the Issuer is notified to the Holders at the latest ten (10) Business Days prior to the contemplated date in accordance with Condition 10.

If a Certificate is an Open End Certificate, "Knock-in Event" and "Knock-out Event" may not be specified as applicable in the relevant Final Terms in respect of such Certificate.

#### 29.6 Automatic Early Redemption (Certificates)

This Condition 29.6 applies to Index Securities, Share Securities, Debt Securities, Currency Securities, Commodity Securities and Futures Securities only.

(a) If "Automatic Early Redemption" is specified as applicable in the applicable Final Terms, then unless previously redeemed or purchased and cancelled, if on (i) any Automatic Early Redemption Valuation Date or (ii) in respect of an Automatic Early Redemption Valuation Period, as specified in the applicable Final Terms, an Automatic Early Redemption Event occurs, then the Certificates will be automatically redeemed in whole, but not in part, on the Automatic Early Redemption Date and the amount (if any) payable by the Issuer on such date upon redemption of each Certificate shall be equal to the relevant Automatic Early Redemption Amount.

- (b) Definitions relating to Automatic Early Redemption
  - "AER Knock-out" means the occurrence (such date of occurrence AER Knock-out Date) of a Knock-out Event and/or a Knock-in Event as specified in the applicable Final Terms;
  - "Automatic Early Redemption Amount" means an amount in the Settlement Currency equal to the Automatic Early Redemption Payout set out in the applicable Final Terms or, if not set out, an amount equal to the product of (i) the Notional Amount in respect of such Certificate and (ii) the relevant AER Rate relating to that Automatic Early Redemption Date provided that if the product of the Automatic Early Redemption Payout is zero, no amount shall be payable on redemption of the Certificate pursuant to this Condition;
  - "Automatic Early Redemption Date" means (i) the Interest Payment Date immediately following the Automatic Early Redemption Valuation Date on which an Automatic Early Redemption Event occurs, or, otherwise, (ii) each date specified as such in the applicable Final Terms, or if such date is not a Business Day, the next following Business Day, and no Holder shall be entitled to any interest or further payment in respect of such delay:

## "Automatic Early Redemption Event" means:

- (a) (A) in the case of a single Underlying Reference, the Underlying Reference Level is or (B) in the case of a Basket of Underlying References, the Basket Price is, (aa) "greater than", (bb) "greater than or equal to", (cc) "less than" or (dd) "less than or equal to" the Automatic Early Redemption Level as specified in the applicable Final Terms: or
- (b) if AER Knock-out is specified in the applicable Final Terms, an AER Knock-out occurs;
- (c) in case of SPS Payout, the Underlying Reference Value or the Underlying Reference Intraday Value, as specified in the applicable Final Terms, is (aa) "greater than", (bb) "greater than or equal to", (cc) "less than" or (dd) "less than or equal to" the Automatic Early Redemption Level as specified in the applicable Final Terms;
- "Automatic Early Redemption Level" means the level, amount, number or percentage specified as such in the applicable Final Terms, subject to adjustment from time to time in accordance with the provisions set forth in the Relevant Adjustment Provisions, as applicable;
- "Automatic Early Redemption Valuation Date" means (i) the AER Knock-out Date or (ii) each date specified as such in the applicable Final Terms or, if such date is not a Scheduled Trading Day (in the case of Index Securities (other than Custom Index Securities) or Share Securities or Debt Securities, a Custom Index Business Day (in respect of Custom Index Securities), a Commodity Business Day (in respect of Commodity Securities) or Business Day (in the case of other Securities), as applicable, the next following Scheduled Trading Day, Custom Index Business Day, Commodity Business Day or Business Day, as applicable, unless, in the case of Index Securities, Share Securities, Debt Securities or Commodity Securities, in the opinion of the Calculation Agent, any such day is a Disrupted Day (in the case of Index Securities (other than Custom Index Securities), Share Securities or Debt Securities, a Custom Index Disruption event is occurring on such day (in respect of Commodity Securities) or a Market Disruption Event is occurring on such day (in respect of Commodity Securities). If any such day is a Disrupted Day, a day on which a Custom Index Disruption event is occurring or (except in the case of Commodity Securities) a day on which

a Market Disruption Event is occurring, as applicable, then the corresponding provisions in the definition of "Valuation Date" shall apply *mutatis mutandis* as if references in such provisions to "Valuation Date" were to "Automatic Early Redemption Valuation Date" or (in the case of Commodity Securities) if any such day is a day on which a Market Disruption Event is occurring, then the provisions of "Pricing Date" shall apply *mutatis mutandis* as if references in such provision to "Pricing Date" were to "Automatic Early Redemption Valuation Date":

"Automatic Early Redemption Valuation Period" means the period specified as such in the applicable Final Terms;

"Automatic Early Redemption Valuation Time" means the time specified as such in the applicable Final Terms;

"Basket of Underlying References" means, for the purposes of this Condition 29.6, the Basket of Indices, Basket of Shares, Basket of Debt Instruments, Basket of Commodities, Basket of Commodity Indices, Basket of Futures or other basis of reference to which the value of the relevant Securities may relate, as specified in the applicable Final Terms;

"Basket Price" means, in respect of any Automatic Early Redemption Valuation Date, an amount determined by the Calculation Agent equal to the sum of the values for each Underlying Reference as the product of (a) the Underlying Reference Level of such Underlying Reference on such Automatic Early Redemption Valuation Date and (b) the relevant Weighting;

"Cumulative Coupon" means, in respect of an Automatic Early Redemption Valuation Date, (a) the sum of the values calculated for each Interest Period preceding the Current Interest Period as the product of (i) the Rate of Interest and (ii) the Day Count Fraction, in each case for such Interest Period plus (b) the product of (i) the Rate of Interest and (ii) the Day Count Fraction, in each case for the Current Interest Period;

"Current Interest Period" means, in respect of an Automatic Early Redemption Valuation Date, the Interest Period during which such Automatic Early Redemption Valuation Date falls;

"Observation Price Source" means the source specified as such in the applicable Final Terms;

# "Relevant Adjustment Provisions" means:

- (a) in the case of Index Securities, Index Condition 2 (Market Disruption) and Index Condition 3 (Adjustments to an Index);
- (b) in the case of Custom Index Securities, Index Condition 6 (Adjustments to a Custom Index and Custom Index Disruption);
- (c) in the case of Share Securities, Share Condition 2 (Market Disruption), Share Condition 3 (Potential Adjustment Events) and Share Condition 4 (Extraordinary Events);
- in the case of Debt Securities, Debt Condition 3 (Market Disruption), Debt Condition
   4 (Correction of Debt Instrument Price) and Debt Condition 5 (Redemption or Cancellation of a Debt Instrument;

- in the case of Commodity Securities, Commodity Condition 2 (Market Disruption),
   Commodity Condition 3 (Consequences of a Market Disruption Event and Disruption Fallbacks) and Commodity Condition 4 (Adjustments to a Commodity Index);
- (f) in the case of Currency Securities, Currency Condition 3 (Consequences of a Disruption Event); and
- (g) in the case of Futures Securities, Futures Condition 3 (Adjustments to a Future);

"Underlying Reference" means, for the purposes of this Condition 29.6 each Index, Custom Index, Share, Debt Instrument, Commodity, Commodity Index, Currency, Future or other basis of reference to which the relevant Securities relate; and

"Underlying Reference Level" means, in respect of any Automatic Early Redemption Valuation Date, (i) "official level", "official close", "last price", "bid price" or "asked price" of the Underlying Reference, as specified in the applicable Final Terms published by the Observation Price Source or (ii) if Standard Price is specified as applicable in the applicable Final Terms (a) in the case of Share Securities and Futures Securities, the price of the relevant Underlying Reference, (b) in the case of Index Securities and Custom Index Securities, the level of the relevant Underlying Reference, (c) in the case of Commodity Securities, the Relevant Price, or (d) in the case of Currency Securities, the spot rate of exchange for the exchange of the Subject Currency into the Base Currency (expressed as the number of units (or part units) of such Subject Currency for which one unit of the Base Currency can be exchanged), in each case, as determined by the Calculation Agent as of the Automatic Early Redemption Valuation Date or, in the case of the "official close" level, at such time on such Automatic Early Redemption Valuation Date as the "official close" level is published by the Observation Price Source.

# (c) Accrual

Notwithstanding Condition 28, if Accrual to Automatic Early Redemption is specified as applicable in the applicable Final Terms and an Automatic Early Redemption Event occurs on an Automatic Early Redemption Valuation Date, interest will cease to accrue on such Automatic Early Redemption Valuation Date.

## (d) AER Rate Determination

Where the applicable Final Terms specify that the AER Rate is determined by reference to a Screen Rate the AER Rate will, subject as provided below, be either:

- (i) the offered quotation; or
- (ii) the arithmetic mean (rounded if necessary to the fifth decimal place, with 0.000005 being rounded upwards) of the offered quotations,

(expressed as a percentage rate per annum) for the AER Reference Rate(s) which appears or appear, as the case may be, on the AER Screen Page (or such replacement page on that service which displays the information) as at the AER Specified Time indicated in the applicable Final Terms (which will be 11.00 a.m., London time, in the case of LIBOR, or Brussels time, in the case of EURIBOR) on the AER Reference Rate Determination Date in question plus or minus (as indicated in the applicable Final Terms) the AER Margin (if any), all as determined by the Calculation Agent. If five or more of such offered quotations are available on the AER

Screen Page, the highest (or, if there is more than one such highest quotation, one only of such quotations) and the lowest (or, if there is more than one such lowest quotation, one only of such quotations) shall be disregarded by the Calculation Agent for the purpose of determining the arithmetic mean (rounded as provided above) of such offered quotations.

If the AER Screen Page is not available or if, in the case of subparagraph (i), no offered quotation appears or, in the case of subparagraph (ii), fewer than three offered quotations appear, in each case as at the AER Specified Time, the Calculation Agent shall request each of the Reference Banks to provide the Calculation Agent with its offered quotation (expressed as a percentage rate per annum) for the AER Reference Rate at approximately the AER Specified Time on the AER Reference Rate Determination Date in question. If two or more of the Reference Banks provide the Calculation Agent with offered quotations, the AER Rate shall be the arithmetic mean (rounded if necessary to the fifth decimal place with 0.000005 being rounded upwards) of the offered quotations plus or minus (as appropriate) the AER Margin (if any), all as determined by the Calculation Agent.

If on any AER Reference Rate Determination Date one only or none of the Reference Banks provides the Calculation Agent with an offered quotation as provided in the preceding paragraph, the AER Rate shall be the rate per annum which the Calculation Agent determines as being the arithmetic mean (rounded if necessary to the fifth decimal place, with 0.000005 being rounded upwards) of the rates, as communicated to (and at the request of) the Calculation Agent by the Reference Banks or any two or more of them, at which such banks were offered, at approximately the AER Specified Time on the relevant AER Reference Rate Determination Date, deposits in the Settlement Currency for a period equal to that which would have been used for the AER Reference Rate by leading banks in the inter-bank market applicable to the AER Reference Rate (which will be the London inter-bank market, if the AER Reference Rate is LIBOR, or the Euro-zone inter-bank market, if the AER Reference Rate is EURIBOR) plus or minus (as appropriate) the AER Margin (if any) or, if fewer than two of the Reference Banks provide the Calculation Agent with offered rates, the offered rate for deposits in the Settlement Currency for a period equal to that which would have been used for the AER Reference Rate, or the arithmetic mean (rounded as provided above) of the offered rates for deposits in the Settlement Currency for a period equal to that which would have been used for the AER Reference Rate, at which, at approximately the AER Specified Time on the relevant AER Reference Rate Determination Date, any one or more banks (which bank or banks is or are in the opinion of the Calculation Agent suitable for the purpose) informs the Calculation Agent it is quoting to leading banks in the inter-bank market applicable to the AER Reference Rate (which will be the London inter-bank market, if the AER Reference Rate is LIBOR, or the Euro-zone inter-bank market, if the AER Reference Rate is EURIBOR) plus or minus (as appropriate) the AER Margin (if any) provided that, if the AER Rate cannot be determined in accordance with the foregoing provisions of this paragraph, the Calculation Agent shall determine the AER Rate from such source(s) as it in good faith may select.

If the applicable Final Terms specifies a Minimum AER Reference Rate then, in the event that the AER Reference Rate determined in accordance with the above provisions is less than such Minimum AER Reference Rate, the AER Rate shall be such Minimum AER Reference Rate.

If the applicable Final Terms specifies a Maximum AER Reference Rate then, in the event that the AER Reference Rate determined in accordance with the above provisions is greater

than such Maximum AER Reference Rate, the AER Rate shall be such Maximum AER Reference Rate

If the applicable Final Terms specifies a Maximum AER Reference Rate then, in the event that the AER Reference Rate determined in accordance with the above provisions is greater than such Maximum AER Reference Rate, the AER Rate shall be such Maximum AER Reference Rate.

## 30. PAYMENTS AND PHYSICAL DELIVERY (CERTIFICATES)

## 30.1 Payments

The Issuer or, failing which, the Guarantor (if any), shall pay or cause to be paid the Cash Settlement Amount (or in the case of Instalment Certificates, each Instalment Amount) for each Certificate by credit or transfer to the Holder's account with the relevant Account Holder for value on the Redemption Date (or (a) in the case of Instalment Certificates, on the relevant Instalment Date; or (b) if Multiple Exercise is specified as applicable in the applicable Final Terms, on the relevant Exercise Settlement Date) less any Expenses, such payment to be made in accordance with the rules of such Account Holder.

The Issuer, failing which, the Guarantor, shall pay or cause to be paid the Interest Amount for each Certificate in respect of each Interest Payment Date by credit or transfer to the Holder's account with the relevant Clearing System for value on the relevant Interest Payment Date, such payment to be made in accordance with the rules of such Clearing System.

The Issuer or the Guarantor, will be discharged by payment to, or to the order of, the relevant Clearing System the relevant Account Holder, in respect of the amount so paid. Each of the persons shown in the records of the relevant Clearing System or whose name appears in the account of the relevant Account Holder as the holder of a particular amount of the Certificates must look solely to the relevant Clearing System or, as the case may be, the relevant Account Holder for his share of each such payment so made to, or to the order of, such Clearing System or Account Holder.

In the case of OET Certificates, the Issuer shall confirm to the Principal Security Agent and to the relevant Account Holders (in the case of OET Certificates held through Euroclear France or Euroclear Netherlands) or Euroclear and Clearstream, Luxembourg (in the case of OET Certificates held through Euroclear or Clearstream, Luxembourg), the Cash Settlement Amount to be paid in respect of each OET Certificate.

If the determination of any amount in respect of interest due in respect of the Certificates on an Interest Payment Date (such date a "Scheduled Payment Date") is calculated by reference to the valuation of one or more Underlying Reference(s) and the date (or final date, as the case may be) for such valuation is postponed or delayed as provided in the Terms and Conditions to a date (such date the "Delayed Date") falling less than two Business Days preceding such Scheduled Payment Date, notwithstanding any provision to the contrary in the Terms and Conditions such Interest Payment Date shall be postponed to the day falling two Business Days following such Delayed Date and no interest, premium or other amount shall be payable on the Certificates in respect of such delay.

Payments will be subject in all cases to any fiscal or other laws and regulations applicable thereto in the place of payment.

## 30.2 Physical Delivery

#### (a) Asset Transfer Notices

In relation to Physical Delivery Certificates, in order to obtain delivery of the Entitlement(s) in respect of any Certificate, the relevant Holder must deliver to the relevant Account Holder (including Clearstream Luxembourg or Euroclear), not later than 10.00 a.m. (Local Time) on the Cut-off Date, a duly completed asset transfer notice (an "Asset Transfer Notice") in the form set out in the Agency Agreement (as amended or supplemented from time to time) in accordance with the provisions set out in this Condition.

Copies of the Asset Transfer Notice may be obtained during normal business hours from the specified office of any Security Agent.

## The Asset Transfer Notice shall:

- (i) specify the name, address and contact telephone number of the relevant Holder and the person from whom the Issuer may obtain details for the delivery of the Entitlement:
- (ii) specify the series number of the Certificates and the number of Certificates which are the subject of such notice;
- (iii) include such details as are required by the applicable Final Terms for delivery of the Entitlement which may include account details and/or the name and address of any person(s) into whose name evidence of the Entitlement is to be registered and/or any bank, broker or agent to whom documents evidencing the Entitlement are to be delivered and specify the name and number of the Holder's account with the relevant Clearing System or, as the case may be, the relevant Account Holder to be credited with any cash payable by the Issuer, either in respect of other cash amount constituting the Entitlement or any dividends relating to the Entitlement or as a result of the occurrence of a Settlement Disruption Event or a Failure to Deliver and the Issuer electing to pay the Disruption Cash Settlement Price or Failure to Deliver Cash Settlement Price, as applicable, or as a result of the Issuer electing to pay the Alternate Cash Amount:
- (iv) authorise the production of such certification in any applicable administrative or legal proceedings,

all as provided in the Agency Agreement (as amended or supplemented from time to time).

If Condition 5.3 applies, the form of Asset Transfer Notice required to be delivered will be different from that set out above. Copies of such Asset Transfer Notice may be obtained from the relevant Clearing System or, as the case may be, the relevant Account Holder and the relevant Security Agent.

# (b) Verification of the Holder

Upon receipt of an Asset Transfer Notice, the relevant Clearing System or, as the case may be, the relevant Account Holder shall verify that the person delivering the Asset Transfer Notice is the holder of the Certificates described therein according to its records. Subject thereto, the relevant Clearing System or, as the case may be, the relevant Account Holder will confirm to the Principal Security Agent the series number and number of Certificates the subject of such notice, the relevant account details and the details for the delivery of the Entitlement of each Certificate. Upon receipt of such confirmation, the Principal Security Agent will inform the Issuer thereof. The relevant Clearing System or, as the case may be, the relevant Account Holder will on or before the Delivery Date debit the securities account of the relevant Holder with the relevant Certificates.

### (c) Determinations and Delivery

Any determination as to whether an Asset Transfer Notice is duly completed and in proper form shall be made by the relevant Clearing System or, as the case may be, the relevant Account Holder, in consultation with the Principal Security Agent, and shall be conclusive and binding on the Issuer, the Guarantor (if applicable), the Security Agents and the relevant Holder. Subject as set out below, any Asset Transfer Notice so determined to be incomplete or not in proper form, or which is not copied to the Principal Security Agent immediately after being delivered or sent to the relevant Clearing System or, as the case may be, the relevant Account Holder, as provided in paragraph (a) above, shall be null and void.

If such Asset Transfer Notice is subsequently corrected to the satisfaction of the relevant Clearing System, or, as the case may be, the relevant Account Holder in consultation with the Principal Security Agent, it shall be deemed to be a new Asset Transfer Notice submitted at the time such correction was delivered to the relevant Clearing System, or, as the case may be, the relevant Account Holder and the Principal Security Agent.

The relevant Clearing System, or, as the case may be, the relevant Account Holder shall use its best efforts promptly to notify the Holder submitting an Asset Transfer Notice if, in consultation with the Principal Security Agent, it has determined that such Asset Transfer Notice is incomplete or not in proper form. In the absence of negligence or wilful misconduct on its part, none of the Issuer, the Guarantor (if applicable), the Security Agents or the relevant Clearing System or, as the case may be, the relevant Account Holder shall be liable to any person with respect to any action taken or omitted to be taken by it in connection with such determination or the notification of such determination to a Holder.

No Asset Transfer Notice may be withdrawn after receipt thereof by the relevant Clearing System, the relevant Account Holder or the relevant Security Agent, as the case may be, as provided above. After delivery of an Asset Transfer Notice, the relevant Holder may not transfer the Certificates which are the subject of such notice.

The Entitlement will be delivered at the risk of the relevant Holder, in the manner provided below on the Redemption Date (such date, subject to adjustment in accordance with this Condition, the "**Delivery Date**"), provided that the Asset Transfer Notice is duly delivered to the relevant Clearing System or the relevant Security Agent or, as the case may be, the relevant Account Holder with a copy to the Principal Security Agent, as provided above on or prior to the Cut-Off Date.

If a Holder fails to give an Asset Transfer Notice as provided herein with a copy to the Principal Security Agent, on or prior to the Cut-Off Date, then the Entitlement will be delivered or, as the case may be, Delivered as soon as practicable after the Redemption Date (in which case, such date of delivery shall be the Delivery Date), at the risk of such Holder in the manner provided herein. For the avoidance of doubt, in such circumstances such Holder shall not be entitled to any payment, whether of interest or otherwise, as a result of the Delivery Date or the Settlement Date, as the case may be, falling after the Redemption Date or the originally designated Settlement Date, as applicable, and no liability in respect thereof shall attach to the Issuer or the Guarantor (if applicable).

The Issuer shall at the risk of the relevant Holder, deliver or procure the delivery of the Entitlement, pursuant to the details specified in the Asset Transfer Notice or in such commercially reasonable manner as the Calculation Agent shall in good faith and in a commercially reasonable manner determine and notify to the person designated by the Holder in the relevant Asset Transfer Notice. All Expenses arising from the delivery of the Entitlement or Delivery of the Deliverable Obligations

comprising the Entitlement, as the case may be, in respect of such Certificates shall be for the account of the relevant Holder and no delivery of the Entitlement or Delivery of the Deliverable Obligations comprising the Entitlement, as the case may be, shall be made until all Expenses have been paid to the satisfaction of the Issuer by the relevant Holder.

# (d) General

If Aggregation is specified as applicable in the applicable Final Terms, certificates held by the same Holder will be aggregated for the purpose of determining the aggregate Entitlements in respect of such Certificates, provided that the aggregate Entitlements in respect of the same Holder will be rounded down to the nearest whole unit of the Relevant Asset, each of the Relevant Assets, the Deliverable Obligation or the Deliverable Obligations, as the case may be, in such manner as the Calculation Agent shall determine. Fractions of the Relevant Asset, of each of the Relevant Assets, the Deliverable Obligation or the Deliverable Obligations, as the case may be, will not be delivered and in lieu thereof a cash adjustment calculated by the Calculation Agent in good faith and in a commercially reasonable manner shall be paid to the Holder.

Following the Delivery Date of a Share Security all dividends on the relevant Shares Interests to be delivered will be payable to the party that would receive such dividend according to market practice for a sale of the Shares executed on the Delivery Date and to be delivered in the same manner as such relevant Shares. Any such dividends to be paid to a Holder will be paid to the account specified by the Holder in the relevant Asset Transfer Notice as referred to in Condition 30.2(a).

For such period of time after delivery or Delivery of the Entitlement as the Issuer or any person acting on behalf of the Issuer shall continue to be the legal owner of the securities or Deliverable Obligations comprising the Entitlement (the "Intervening Period"), none of the Issuer, the Guarantor (if applicable), the Calculation Agent nor any other person shall at any time (i) be under any obligation to deliver or procure delivery to any Holder any letter, certificate, notice, circular or any other document or, except as provided herein, payment whatsoever received by that person in respect of such securities, obligations or Deliverable Obligations, (ii) be under any obligation to exercise or procure exercise of any or all rights attaching to such securities, obligations or Deliverable Obligations or (iii) be under any liability to a Holder in respect of any loss or damage which such Holder may sustain or suffer as a result, whether directly or indirectly, of that person being registered during such Intervening Period as legal owner of such securities, obligations or Deliverable Obligations.

(e) Commodity Securities shall not be Physical Delivery Certificates.

# 31. PRESCRIPTION (CERTIFICATES)

Claims against the Issuer or the Guarantor (if applicable), for payment of principal, interest in respect of the Certificates shall become void unless made within 60 months from the Redemption Date and no claims shall be made after such date.

#### ANNEX 1

# ADDITIONAL TERMS AND CONDITIONS FOR PAYOUTS

The following terms and conditions (the "Payout Conditions"), subject to completion in the applicable Final Terms, relate to the payouts in respect of the Securities. In particular, certain sections of the Payout Conditions will be set out and completed in the applicable Final Terms. In the event of any inconsistency between the terms and conditions of the Securities (the "Conditions") and the Payout Conditions, the Payout Conditions shall prevail. The descriptions of the payouts, interest rates and entitlement amounts and/or related provisions included in italics below do not form part of the Payout Conditions, are included for information purposes only and are subject to the detailed terms of the relevant payout, interest rate or entitlement amount, as applicable. The nomenclature of ETS and SPS payouts is based on a combination of the European Structured Investment Products Association (EUSIPA) categorisation and BNPP's internal codification.

The Securities may not be a suitable investment for all investors. A potential investor should not invest in Securities which are complex financial instruments unless it has the expertise (either alone or with a financial adviser) to evaluate how the Securities will perform under changing conditions, the resulting effects on the value of the Securities and the impact this investment will have on the potential investor's overall investment portfolio.

#### 1. ETS PAYOUTS

General definitions in relation to ETS Payouts are set out below in Condition 1.4 of the Payout Conditions.

# 1.1 Final Payouts

The following final payouts (each a "Final Payout") shall apply to the Securities if specified in the applicable Final Terms:

# (a) ETS Final Payout 1250/4

If ETS Final Payout 1250/4 is specified as applicable in the applicable Final Terms:

(i) if the Underlying Reference Level has never been less than or equal to the Barrier Level at any time on any Observation Date during the Observation Period:

(ii) otherwise:

$$\frac{\text{Min[SettlementPriceFinal;Cap Leve]}}{\left[\text{Parityx} \, \text{ExchangeRateFinal}\right]}$$

Description of the Payout and explanation of how the value of investment is affected by the value of the underlying

If the Underlying Reference Level has never been less than or equal to the Barrier Level on any Observation Date during the Observation Period, the Payout will be equal to the Bonus Level (divided by the product of the Exchange Rate Final and Parity).

Otherwise, if the Underlying Reference Level has been less than or equal to the Barrier Level on any Observation Date during the Observation Period, the Payout will be equal to the Settlement Price on the Valuation Date (divided by the product of the Exchange Rate Final and Parity) subject to a maximum of the Cap Level (divided by the product of the Exchange Rate Final and Parity). The Cap Level is equal to the Bonus Level.

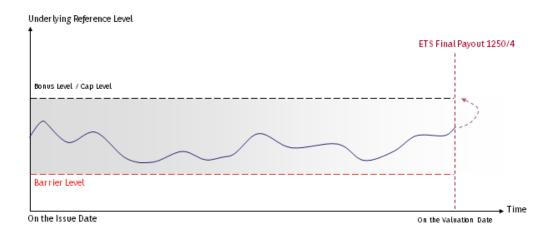
Fluctuations in the Exchange Rate of the relevant currency will also affect the value of the Securities.

#### **Graphical** examples

The illustrative examples below are hypothetical and represent positive, neutral and negative scenarios but **do not** depict every possible outcome or return. The hypothetical returns as described below **are not** indicative for the actual return of a particular product.

## **Positive scenario:**

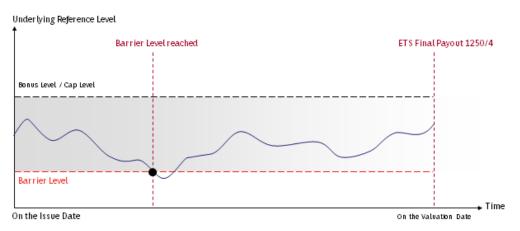
The Underlying Reference Level has never reached the Barrier Level during the Observation Period.



The Underlying Reference Level has never been less than or equal the Barrier Level on any Observation Date during the Observation Period as shown in the graphic above, then the Holder of Securities will receive a Payout equal to the Bonus Level.

## **Neutral scenario:**

The Underlying Reference Level has reached the Barrier Level AND the Underlying Reference Level on the Valuation Date is equal to its initial Level.

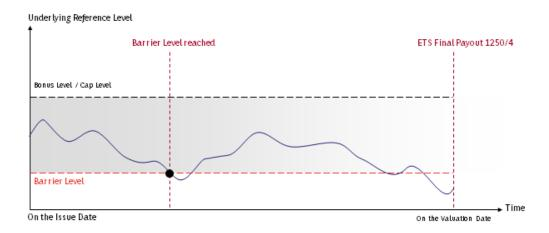


The Underlying Reference Level has been less than or equal the Barrier Level on any Observation Date during the Observation Period AND the Underlying Reference Level on the Valuation Date is equal to its initial Level, as shown in the graphic above.

In that case, the Holder of Securities will receive a Payout equal to the Settlement Price on the Valuation Date, subject to a maximum of the Cap Level (divided by the product of the Exchange Rate Final and Parity).

## **Negative scenarios:**

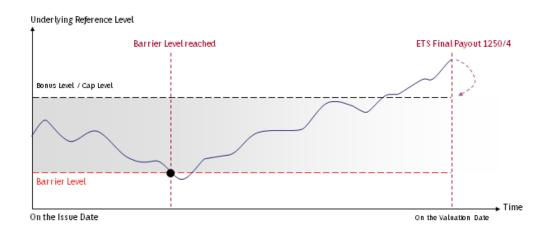
The Underlying Reference Level has reached the Barrier Level AND the Underlying Reference Level on the Valuation Date is below the Barrier Level.



The Underlying Reference Level has been less than or equal to the Barrier Level on any Observation Date during the Observation Period AND the Underlying Reference Level on the Valuation Date is below the Barrier Level, as shown in the graphic above.

In that case, the Holder of Securities will receive a Payout equal to the Settlement Price on the Valuation Date, subject to a maximum of the Cap Level (divided by the product of the Exchange Rate Final and Parity).

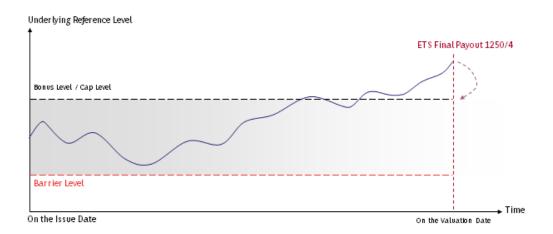
The Underlying Reference Level has reached the Barrier Level AND the Underlying Reference Level on the Valuation Date is greater than the Cap Level.



The Underlying Reference Level has been less than or equal to the Barrier Level on any Observation Date during the Observation Period AND the Underlying Reference Level on the Valuation Date is greater than the Cap Level, as shown in the graphic above.

In that case, the Holder of Securities will receive a Payout equal to the Settlement Price on the Valuation Date, subject to a maximum of the Cap Level (divided by the product of the Exchange Rate Final and Parity) and will not benefit from the complete upside due to the Cap Level.

The Underlying Reference Level has never reached the Barrier Level AND the Underlying Reference Level on the Valuation Date is greater than the Cap Level.



The Underlying Reference Level has never been less than or equal to the Barrier Level on any Observation Date during the Observation Period AND the Underlying Reference Level on the Valuation Date is greater than the Cap Level, as shown in the graphic above.

In that case, the Holder of Securities will receive a Payout equal to the Bonus Level (divided by the product of the Exchange Rate Final and Parity) and will not benefit from the complete upside due to the Bonus Level

# (b) ETS Final Payout 1320/1

If ETS Final Payout 1320/1 is specified as applicable in the applicable Final Terms:

(i) if the Underlying Reference Level has never been less than or equal to the Barrier Level at any time on any Observation Date during the Observation Period:

$$\frac{\text{Max}[\text{SettlementPriceFinal}; \text{BonusLeve}]}{[\text{Parity} \text{ExchangeRateFinal}]}; \text{ or }$$

(ii) otherwise:

## Description of the Payout

If the Underlying Reference Level has never been less than or equal to the Barrier Level during the Observation Period, the Payout will be equal to the maximum of the Bonus Level

(divided by the product of the Exchange Rate Final and Parity) and the Settlement Price on the Valuation Date (divided by the product of the Exchange Rate Final and Parity). Otherwise the Payout will be equal to the Settlement Price on the Valuation Date (divided by the Exchange Rate Final and Parity).

Fluctuations in the Exchange Rate Final of the relevant currency will also affect the value of the Securities.

# (c) ETS Final Payout 2100

If ETS Final Payout 2100 is specified as applicable in the applicable Final Terms:

- (i) if the Securities are specified in the applicable Final Terms as being Call Warrants:

  Max[0; Settlement Price Final Exercice Price]/[Parity×Exchange Rate Final]; Or
- (ii) if the Securities are specified in the applicable Final Terms as being Put Warrants:

  Max[0; Exercice Price Settlement Price Final]/[Parity × Exchange Rate Final].

## Description of the Payout

In the case of Call Warrants, the Payout will be equal to the excess (if any) of the Settlement Price on the Valuation Date over the Exercise Price (divided by the product of the Exchange Rate Final and Parity).

In the case of Put Warrants, the Payout will be equal to the excess (if any) of the Exercise Price over the Settlement Price on the Valuation Date (divided by the product of the Exchange Rate Final and Parity).

Fluctuations in the Exchange Rate Final of the relevant currency will also affect the value of the Securities.

# (d) **ETS Payout 2200/1**

If ETS Final Payout 2200/1 is specified as applicable in the applicable Final Terms:

(i) if the Securities are specified in the applicable Final Terms as being Call Securities:

$$\frac{\text{Max}(0;\text{SettlementPriceFinal-StrikePrice})}{[\text{Parity} \times \text{ExchangeRateFinal}]}.$$

(ii) if the Securities are specified in the applicable Final Terms as being Put Securities:

# Description of the Payout

The Payout will be equal to (i) in the case of Call Securities, the excess (if any) of the Settlement Price on the Valuation Date over the Strike Price, or (ii) in the case of Put Securities, the excess (if any) of the Strike Price over the Settlement Price on the Valuation Date, in each case divided by the product of the Exchange Rate Final and Parity.

If a Knock-out Event has occurred on any relevant determination day during the applicable determination period, in the case of Call Securities or Put Securities, then the Payout will equal zero and there will be no payment on redemption or exercise of the Securities. In that case, the applicable Automatic Early Redemption Payout will be triggered and payout 2200/1 will apply (as further described under clause 1.2 below).

A Knock-out Event shall be deemed to occur, (i) in the case of Call Securities, if the Underlying Reference Level is less than the Knock-out Level as specified in the applicable Final Terms, or (ii) in the case of Put Securities, if the Underlying Reference Level is equal to or greater than the Knock-out Level as specified in the applicable Final Terms, in each case on any Knock-out Determination Day during the Knock-out Determination Period.

Fluctuations in the Exchange Rate Final of the relevant currency will also affect the value of the Securities.

# (e) ETS Final Payout 2200/2

If ETS Final Payout 2200/2 is specified as applicable in the applicable Final Terms:

- (i) if the Securities are specified in the applicable Final Terms as being Call Securities:
  - (A) if no Knock-in Event has occurred on any Knock-in Determination Day during the Knock-in Determination Period, 0 (zero); or
  - (B) if a Knock-in Event has occurred on any Knock-in Determination Day during the Knock-in Determination Period but no Knock-out Event has occurred on any Knock-out Determination Day during the Knock-out Determination Period:

$$\frac{\text{Max}(0;\text{SettlementPriceFinal-StrikePrice})}{[\text{Parity}\times \text{ExchangeRateFinal}]}; \text{ or }$$

- (C) if both a Knock-in Event and a Knock-out Event have occurred on any relevant determination day during the applicable determination period, 0 (zero); or
- (ii) if the Securities are specified in the applicable Final Terms as being Put Securities:
  - (A) if no Knock-in Event has occurred on any Knock-in Determination Day during the Knock-in Determination Period, 0 (zero); or
  - (B) if a Knock-in Event on any Knock-in Determination Day during the Knock-in Determination Period has occurred but no Knock-out Event has occurred on any Knock-out Determination Day during the Knock-out Determination Period:

```
\[ \frac{\text{Max(0; Strike Price-SettlementPriceFinal)}}{[Parity\times ExchangeRateFinal]}; or
```

(C) if both a Knock-in Event and a Knock-out Event have occurred on any relevant determination day during the applicable determination period, 0 (zero).

# Description of the Payout and explanation of how the value of investment is affected by the value of the underlying

If no Knock-in Event has occurred on any Knock-in Determination Day during the Knock-in Determination Period, in the case of Call Securities or Put Securities, the Payout equals zero and there will be no payment on redemption or exercise of the Securities.

If a Knock-in Event has occurred and no Knock-out Event has occurred on any relevant determination day during the applicable determination period, the Payout will equal (i) in the case of Call Securities, the excess (if any) of the Settlement Price on the Valuation Date over the Strike Price, or (ii), in the case of Put Securities, the excess (if any) of the Strike Price over the Settlement Price on the Valuation Date, in each case divided by the product of the Exchange Rate Final and Parity.

If both a Knock-in Event and a Knock-out Event have occurred on any relevant determination day during the applicable determination period, in the case of Call Securities or Put Securities, then the Payout will equal zero and there will be no payment on redemption or exercise of the Securities. In that case, the applicable Automatic Early Redemption Payout will be triggered and Payout 2200/2 will apply (as further described under clause 1.2 below).

A Knock-in Event shall be deemed to occur, in the case of Call Securities or Put Securities, if the Underlying Reference Level is within the Knock-in Range Level on any Knock-in Determination Day during the Knock-in Determination Period as specified in the applicable Final Terms.

A Knock-out Event shall be deemed to occur, (i) in the case of Call Securities, if the Underlying Reference Level is less than the Knock-out Level as specified in the applicable Final Terms, or (ii) in the case of Put Securities, if the Underlying Reference Level is equal to or greater than the Knock-out Level as specified in the applicable Final Terms, in each case on any Knock-out Determination Day during the Knock-out Determination Period.

Fluctuations in the Exchange Rate of the relevant currency will also affect the value of the Securities.

# (f) ETS Final Payout 2210

If ETS Final Payout 2210 is specified as applicable in the applicable Final Terms:

(i) if the Securities are specified in the applicable Final Terms as being Call Securities:

$$Max \bigg(0; \bigg(\frac{Final\, Price - Capitalised\, Exercice\,\, Price}{Parity \times\, ConversionRate\, Final}\bigg)\bigg); \, or \\$$

(ii) if the Securities are specified in the applicable Final Terms as being Put Securities:

$$Max \left( 0; \left( \frac{\text{Capitalised Exercice Price - Final Price}}{\text{Parity} \times \text{ConversionRate Final}} \right) \right).$$

# Description of the Payout and explanation of how the value of investment is affected by the value of the underlying

#### Introduction

This Payout will enable investors to benefit from increasing markets in case of Call Securities and decreasing markets in case of Put Securities by amplifying the increase or decrease in the fluctuations of the Underlying Reference through the leverage effect, which may be favourable or unfavourable for the investors. The fact that the investor only finances a portion of the investment, the other portion being financed by the Issuer through what is referred to as the Financing Rate, creates a leverage effect. Therefore, the effect of the variations of the Underlying Reference is increased with the leverage effect as compared to a direct investment in the Underlying.

## Security Threshold

The Security Threshold corresponds to a percentage of the CEP determined by the Issuer.

The initial Security Threshold is equal to the product of the initial Capitalised Exercise Price (the "CEP<sub>Initial</sub>") and the Security Percentage, both as specified in the applicable Final Terms. The  $CEP_{Initial}$  is calculated by the Calculation Agent in accordance with the formula described in Annex 8 and is equal to the level specified as such in the applicable Final Terms.

The more the Underlying Reference Level is close to the Security Threshold the higher the leverage effect is.

An Automatic Early Redemption Event shall be deemed to occur, (i) in the case of Call Securities, if the Observation Price is less than or equal to the applicable Security Threshold as specified in the applicable Final Terms, or (ii) in the case of Put Securities, if the Observation Price is equal to or greater than the applicable Security Threshold as specified in the applicable Final Terms, in each case on any relevant determination day during the applicable determination period (the « Relevant Automatic Early Redemption Date »).

The likelihood that an Automatic Early Redemption Event occurs is increased by the repeated adjustment of the Capitalised Exercise Price even if the market price or value of the Underlying remains constant.

The Capitalised Exercise Price will be affected by the variations of the Financing Rate (as defined in Annex 8) which is affected in turn by the fluctuations in the Interbank Rate (as defined in Annex 8):

- For Call Securities, if the Interbank Rate is increasing, the value of the Financing Rate will increase and therefore the Capitalised Exercise Price will increase each day at a faster pace thus diminishing the Payout at a quicker pace for the same Underlying Reference Level. An increasing Interbank Rate has a negative impact for the holder of Call Securities.
- For Put Securities, if the Interbank Rate is increasing, the value of the Financing Rate will decrease and therefore the Capitalised Exercise Price will increase each day at a slower pace thus diminishing the value of the Payout at a slower pace for the same Underlying Reference Level. An increasing Interbank Rate has a positive impact for the holder of Put Securities.

## Automatic Early Redemption Event

If no Automatic Early Redemption Event has occurred and no Holder Put Option has been exercised, the Payout will be equal to (i) in the case of Call Securities, the excess (if any) of the Final Price on the Valuation Date over the Capitalised Exercise Price, or (ii), in the case of Put Securities, the excess (if any) of the Capitalised Exercise Price over the Final Price on the Valuation Date, in each case divided by the product of the Conversion Rate Final and Parity.

If no Automatic Early Redemption Event has occurred and a Holder Put Option has been exercised provided that the Issuer has not already designated the Valuation Date, the Payout will be equal to (i) in the case of Call Securities, the excess (if any) of the Final Price on the Valuation Date over the Capitalised Exercise Price, or (ii), in the case of Put Securities, the excess (if any) of the Capitalised Exercise Price over the Final Price on the Valuation Date, in each case divided by the product of the Conversion Rate Final and Parity. In that case, the Put Payout 2210 will apply (as further described under clause 1.3 below).

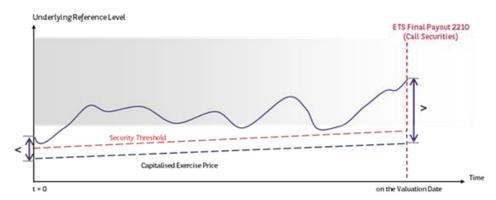
If an Automatic Early Redemption Event has occurred, the applicable Automatic Early Redemption Payout will be triggered and payout 2210/1 or Payout 2210/2 will apply (as further described under clause 1.2 below).

#### Graphical examples (for a Call Security)

The illustrative examples below are hypothetical and represent positive, neutral and negative scenarios but **do not** depict every possible outcome or return. The hypothetical returns as described below **are not** indicative for the actual return of a particular product.

#### Positive scenario:

No Automatic Early Redemption Event has occurred AND the increase of the Underlying Reference Level between t=0 and the Valuation Date has been superior to the increase of the Capitalised Exercise Price between t=0 and the Valuation Date.

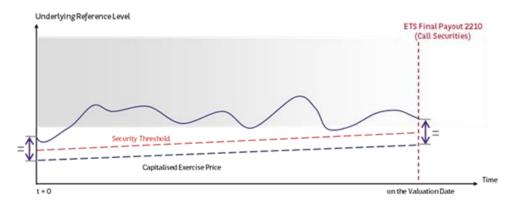


On the Valuation Date, the Underlying Reference Level (i.e. the « Observation Price ») has never reached the applicable Security Threshold. The Holder of Securities will receive a Payout equal to the excess of the Final Price on the Valuation Date over the Capitalised Exercise Price (divided by the product of the Conversion Rate Final and Parity). As the increase of the Underlying Reference Level between t=0 and the Valuation Date has been bigger than the increase of the Capitalised Exercise Price, the excess of the Final Price on the Valuation Date over the Capitalised Exercise Price (divided by the product of the Conversion Rate Final and Parity) is **more** than the excess of the Underlying Reference Level on t=0 over

the Capitalised Exercise Price at t=0 (divided by the product of the Conversion Rate at t=0 and Parity). Fluctuations in the Conversion Rate between t=0 and the Valuation Date will also be neutral. Therefore, the Holder of Securities has made a gain.

#### **Neutral scenario:**

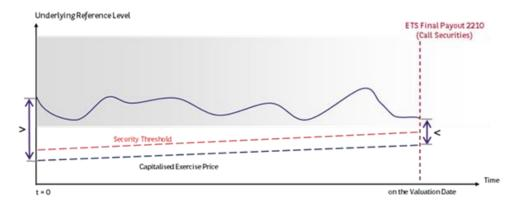
No Automatic Early Redemption Event has occurred AND the increase of the Underlying Reference Level between t=0 and the Valuation Date has been similar as the increase of the Capitalised Exercise Price between t=0 and the Valuation Date.



On the Valuation Date, the Underlying Reference Level (i.e. the « Observation Price ») has never reached the applicable Security Threshold. The Holder of Securities will receive a Payout equal to the excess of the Final Price on the Valuation Date over the Capitalised Exercise Price (divided by the product of the Conversion Rate Final and Parity). As the increase of the Underlying Reference Level between t=0 and the Valuation Date has been similar as the increase of the Capitalised Exercise Price, the excess of the Final Price on the Valuation Date over the Capitalised Exercise Price (divided by the product of the Conversion Rate Final and Parity) is similar to the excess of the Underlying Reference Level at t=0 over the Capitalised Exercise Price at t=0 (divided by the product of the Conversion Rate at t=0 and Parity). Fluctuations in the Conversion Rate between t=0 and the Valuation Date will also be neutral. Therefore, the Holder of Securities will not realise any gain or suffer any loss.

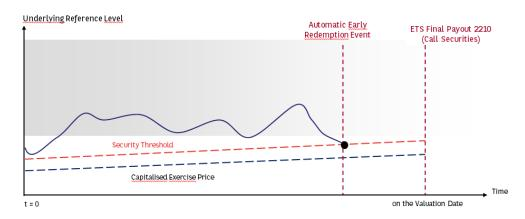
# **Negative scenarios:**

No Automatic Early Redemption Event has occurred AND the increase of the Underlying Reference Level between t=0 and the Valuation Date has been less than the increase of the Capitalised Exercise Price between t=0 and the Valuation Date.



On the Valuation Date, the Underlying Reference Level (i.e. the « Observation Price ») has never reached the applicable Security Threshold. The Holder of Securities will receive a Payout equal to the excess of the Final Price on the Valuation Date over the Capitalised Exercise Price (divided by the product of the Conversion Rate Final and Parity). As the increase of the Underlying Reference Level between t=0 and the Valuation Date has been less than the increase of the Capitalised Exercise Price, the excess of the Final Price on the Valuation Date over the Capitalised Exercise Price (divided by the product of the Conversion Rate Final and Parity) is less than the excess of the Underlying Reference Level on t=0 over the Capitalised Exercise Price at t=0 (divided by the product of the Conversion Rate at t=0 and Parity). Fluctuations in the Conversion Rate between t=0 and the Valuation Date will also be neutral. Therefore, the Holder of Securities will bear a loss.

## An Automatic Early Redemption Event has occured.



The Underlying Reference Level (i.e. the « Observation Price ») is less than or equal to the applicable Security Threshold on any Relevant Automatic Early Redemption Date. Then, the applicable Automatic Early Redemption Payout is triggered. In case of Automatic Early Redemption Payout 2210/1 (as set out in paragraph 1.2 below), the Payout shall be equal to the excess (if any) of the Final Price Early on the Automatic Early Redemption Date over the Capitalised Exercise Price (divided by the product of the Conversion Rate Early and Parity). In case of Automatic Early Redemption Payout 2210/2 (as set out in paragraph 1.2 below), the Payout shall be equal to zero and there will be no payment on redemption or exercise of the Securities.

# (g) ETS Final Payout 2300

If the Certificates are specified in the applicable Final Terms as being ETS 2300 Certificates:

- (i) in respect of a Bull Certificate, the Bull Cash Value on the relevant Valuation Date; or
- (ii) in respect of a Bear Certificate, the Bear Cash Value on the relevant Valuation Date, in each case, divided by the Exchange Rate on the relevant Valuation Date.

If in the determination of the Calculation Agent the last-traded price of the relevant Underlying Reference is at any time on any Exchange Business Day from and including the Issue Date (i) equal to or greater than the Reset Threshold (in the case of Bear Certificates) or (ii) equal to or less than the Reset Threshold (in the case of Bull Certificates) (a "Reset Event"), the Calculation Agent will calculate the Bull Cash Value or the Bear Cash Value, as

the case may be, for such Certificate for such day using the relevant formula set out below except that (i) references to Bear Cash Value<sub>(t-1)</sub> or Bull Cash Value<sub>(t-1)</sub>, as the case may be, shall be replaced by Cash Value<sub>(t-1)</sub> and (ii) Underlying Price<sub>(t-1)</sub> shall be replaced by Reset Price.

Where:

"Bear Cash Value" or "Bear Cash Value<sub>(t)</sub>" means, in respect of an Exchange Business Day, an amount calculated by the Calculation Agent in accordance with the following formula:

 $Bear\ Cash\ Value_{(t-1)}\times (1\ -\ UnderlyingPerformance_{(t)}\times Daily\ Leverage) + FinancingAmount_{(t)};$ 

"Bull Cash Value" or "Bull Cash Value<sub>(t)</sub>"means, in respect of an Exchange Business Day, an amount calculated by the Calculation Agent in accordance with the following formula:

Bull Cash Value<sub>(t-1)</sub> × (1 + Underlying Performance<sub>(t)</sub> × Daily Leverage) + Financing Amount<sub>(t)</sub>; and

"Valuation Date" means, other than in the case of OET Certificates, the earlier to occur of:

- (A) the date designated as such by the Issuer, acting in good faith, provided that such date is determined by the Issuer and notified to the Holders in accordance with Condition 10 at the latest on the tenth (10th) Relevant Business Day preceding the contemplated Valuation Date;
- (B) the date specified in the applicable Final Terms as the 2300 Final Valuation Date; or
- (C) if Put Payout 2300 and/or Call Payout 2300 is specified as applicable in the applicable Final Terms, the relevant Optional Redemption Valuation Date specified in the applicable Final Terms,

provided, in each case, that if such date is not a Relevant Business Day, the Valuation Date will be the next following Relevant Business Day. If, in respect of any Exchange Business Day (including the Valuation Date), the Settlement Price is not available or such Exchange Business Day is a Disrupted Day (in the case of Index Securities and Share Securities other than Index Securities in respect of which "Futures Price Valuation" is specified as applicable in the applicable Final Terms), the Calculation Agent will determine the Settlement Price for such Exchange Business Day acting in good faith and in a commercially reasonable manner by reference to such source(s) as it considers appropriate.

In the case of Index Securities in respect of which "Futures Price Valuation" is specified as applicable in the applicable Final Terms, if in respect of any Exchange Business Day (including the Valuation Date), the Settlement Price is not available before the Cut-off Time (other than as a result of a Non-Commencement or Discontinuance of the Exchange-traded Contract), the Calculation Agent will determine the Settlement Price for such Exchange Business Day acting in good faith and in a commercially reasonable manner by reference to such source(s) as it considers appropriate.

## Description of the Payout

Description of the Payout and explanation of how the value of investment is affected by the value of the Underlying

#### Introduction

In respect of (i) Bull Certificates the performance of the Bull Certificate over one day will be equal to the leveraged performance of the relevant Underlying Reference over that same day (which may be positive or negative) and in respect of (ii) Bear Certificates, the leveraged performance of the relevant Underlying Reference over one day (which may be positive or negative) will have the opposite effect on the performance of the Bear Certificate over that same day.

#### Financing Amount and Reset Threshold

In each case, the performance of the Bull Certificate or the Bear Certificate (as the case may be) will be adjusted by the applicable Financing Amount. The Financing Amount represents the cost of borrowing money to create leverage, the cost of hedging the Securities and the fee and therefore has an impact on the value of the Certificates.

Because the performance of the Certificates over any period longer than one day will be derived from the compounded daily performance of the Underlying Reference during that period, such Certificate's performance may differ significantly from the Daily Leverage times the overall performance of the Underlying Reference over that same period.

Bull Certificates and Bear Certificates include a feature, the Reset Threshold, which is a fixed percentage applied to the value of the Underlying Reference ascertained at the preceding Exchange Business Day. Should the last traded price of the Underlying Reference breach the Reset Threshold at any time, a Reset Event will be deemed to have occurred. The Reset Threshold will be reset intraday and will from then on be based on the Reset Price until the next Reset Event or the next Exchange Business Day whichever comes first.

#### Issuer Call Option and Holder Put Option

The Issuer may decide to early redeem the Bull Certificates or Bear Certificates (as the case may be) subject to prior written notice to the Holders of Securities (as further described under clause 1.6 below). Holders of Securities may also terminate their position in the Certificates by exercising the Holder Put Option upon given written notice to the Issuer (as further described under clause 1.3 below).

## Final Payout

The Holders of Securities will receive a Payout equal to the Bull Cash Value (in case of Bull Certificates) or Bear Cash Value (in case of Bear Certificates) on the relevant Valuation Date divided by the Exchange Rate on the relevant Valuation Date.

Fluctuations in the Exchange Rate of the relevant currency will also affect the value of the Certificates and the Bull Cash Value/Bear Cash Value.

#### Graphical examples (for a Bull Certificate)

The illustrative examples below are hypothetical and represent positive, neutral and negative scenarios for Bull Certificates but **do not** depict every possible outcome or return nor are Bear Certificates described. The hypothetical returns as described below **are not** indicative for the actual return of a particular product.

#### In the following scenarios:

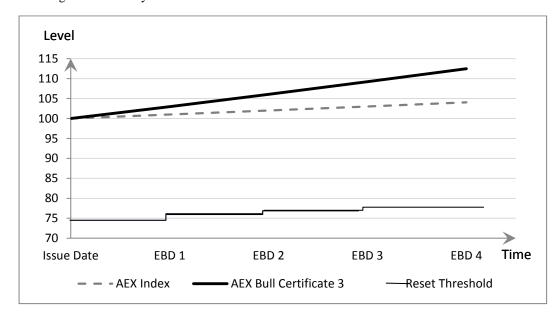
- -Underlying Reference is the AEX Index
- -Bull Certificate is the « AEX Bull Certificate 3 »
- -Daily Leverage is equal to 3
- -Financing Amount is EUR -0.016 per day
- -Reset Threshold Percentage is equal to 25%
- -Exchange Rate is not applicable

The Positive, Median and Negative scenarios are over a holding period of 4 Exchange Business Days (EBD). The Negative scenarios whereby the Reset Threshold has been reached by the Underlying Reference are over a holding period of two entire Exchange Business Days.

## Positive scenario: Positive performance of the Index

The increase of the level of the Underlying Reference between the Issue Date and the 4<sup>th</sup> Exchange Business Day has been positive over a consecutive number of Exchange Business Days.

The performance of the Underlying Reference is 1% per Exchange Business Day (EBD). On balance, the performance of the Underlying Reference between the Issue Date and the 4<sup>th</sup> Exchange Business Day is close to 4%.



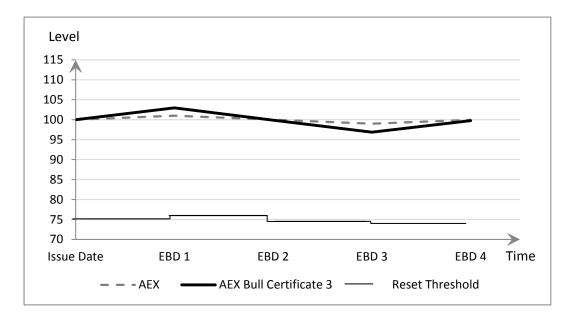
## EBD means Exchange Business Day

On the 4<sup>th</sup> Exchange Business Day, the Underlying Reference has never reached the Reset Threshold. The Holder of Securities will receive a Payout equal to the Bull Cash Value on the 4<sup>th</sup> Exchange Business Day which will be higher than the Bull Cash Value of 100 on the Issue Date. As the level of the Underlying Reference has been higher than the preceding Exchange Business Day one on each Exchange Business Day and the performance of the Underlying Reference has been greater than the accrued daily Financing Amounts between the Issue Date and the 4<sup>th</sup> Exchange Business Day, the performance of the Bull Certificate is higher than the performance of 4the Underlying Reference.

## Neutral scenario: Flat performance of the Index

The increase of the level of the Underlying Reference between the Issue Date and the 4<sup>th</sup> Exchange Business Day has been similar to the increase of the Financing Amount between the Issue Date and the 4<sup>th</sup> Exchange Business Day.

The performance of the Underlying Reference is 1% up on the  $1^{st}$  Exchange Business Day, 1% down on the  $2^{nd}$  and  $3^{rd}$  Exchange Business Day and 1% up on the  $4^{th}$  Exchange Business Day. On balance, the performance of the Underlying Reference between the Issue Date and the  $4^{th}$  Exchange Business Day is close to 0.



## EBD means Exchange Business Day

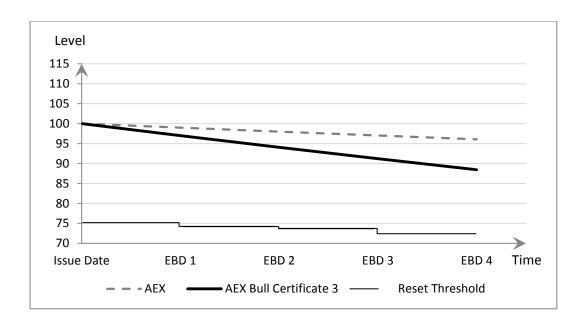
On the 4<sup>th</sup> Exchange Business Day, the last traded price of Underlying Reference has never reached the Reset Threshold. The Holder of Securities will receive a Payout equal to the Bull Cash Value on the 4<sup>th</sup> Exchange Business Day which will be slightly lower than the Bull Cash Value as at the Issue Date. The Payout will be slightly lower when the performance of the Underlying Reference is close to zero due to the negative impact of the accrued daily Financing Amounts.

## **Negative scenarios:**

There has been a decrease of the level of Underlying Reference between the Issue Date and the 4<sup>th</sup> Exchange Business Day. The Reset Threshold has been reached by the Underlying Reference is over a holding period of two entire Exchange Business Days.

## Negative scenario n°1: Negative performance of the Index

The performance of the Underlying Reference is -1% per Exchange Business Day. On balance, the performance of the Underlying Reference between the Issue Date and the 4<sup>th</sup> Exchange Business Day is close to -4%.



EBD means Exchange Business Day

On the 4<sup>th</sup> Exchange Business Day, the last traded price of the Underlying Reference has never reached the Reset Threshold. The Holder of Securities will receive a Payout equal to the Bull Cash Value on the 4<sup>th</sup> Exchange Business Day which will be lower than the Bull Cash Value as at the Issue Date.

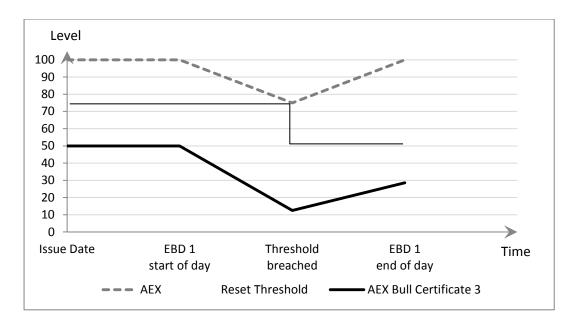
As the performance of the Underlying Reference between the Issue Date and the 4<sup>th</sup> Exchange Business Day has been negative and the accrued daily Financing Amounts over the same period has reduced the Bull Cash Value, the Bull Cash Value on the 4<sup>th</sup> Exchange Business Day is considerably lower than the Bull Cash Value as at the Issue Date reinforcing the negative performance of the Underlying Reference.

# Negative scenario n°2: Index rebound and Threshold breached (Reset Threshold has been reached intraday)

The performance of the Underlying Reference on the Issue Date is 0%, -25% during the 1<sup>st</sup> Exchange Business Day and then,-+42.9%. On balance, the performance of the Underlying Reference between the Issue Date and the 1<sup>st</sup> Exchange Business Day is 0%.

As the Reset Threshold is reached intraday during the 1<sup>st</sup> Exchange Business Day, an intraday recalculation of the Reset Threshold is triggered as shown in the graphic below.

Notwithstanding the subsequent rebound of the level of the Underlying Reference, the Bull Cash Value at the end of the 1<sup>st</sup> Exchange Business Day registers a loss of 42.9% whereas the performance of the Underlying Reference is 0%.



EBD means Exchange Business Day

As the last traded price of the Underlying Reference has reached the applicable Reset Threshold, the likelihood for the Holder to sell the Certificates at a price similar to the price paid at the Issue Date has considerably reduced. The value of the Certificates after the Reset Threshold has been reached intraday, will be calculated based on the Cash Value<sub>(t-1)</sub> Adjusted meaning a rebound of the level of the Underlying Reference will not result in the Bull Cash Value rebounding to the level of the Bull Cash Value before the Underlying Reference drop down to a negative performance.

Holders should be aware that under certain circumstances, the Bull Cash Value can reach a level close to zero.

#### 1.2 Automatic Early Redemption Payouts

If Automatic Early Redemption is specified as applicable in the applicable Final Terms and an Automatic Early Redemption Event occurs, the following Automatic Early Redemption payouts (each an "Automatic Early Redemption Payout") shall apply to the Securities if specified in the applicable Final Terms:

# (a) Automatic Early Redemption Payout 2200/1

If Automatic Early Redemption Payout 2200/1 is specified as applicable in the applicable Final Terms, 0 (zero).

Description of the Automatic Early Redemption Payout 2200/1 and explanation of how the value of investment is affected by the value of the underlying

If a Knock-out Event has occurred on any relevant determination day during the applicable determination period, in the case of Call Securities or Put Securities, then the Payout will equal zero and there will be no payment on redemption or exercise of the Securities.

A Knock-out Event shall be deemed to occur, (i) in the case of Call Securities, if the Underlying Reference Level is less than the Knock-out Level as specified in the applicable Final Terms, or (ii) in the case of Put Securities, if the Underlying Reference Level is equal to

or greater than the Knock-out Level as specified in the applicable Final Terms, in each case on any Knock-out Determination Day during the Knock-out Determination Period.

## (b) Automatic Early Redemption Payout 2200/2

If Automatic Early Redemption Payout 2200/2 is specified as applicable in the applicable Final Terms, 0 (zero).

# Description of the Automatic Early Redemption Payout 2200/2 and explanation of how the value of investment is affected by the value of the underlying

If both a Knock-in Event and a Knock-out Event have occurred on any relevant determination day during the applicable determination period, in the case of Call Securities or Put Securities, then the Payout will equal zero and there will be no payment on redemption or exercise of the Securities.

A Knock-in Event shall be deemed to occur, in the case of Call Securities or Put Securities, if the Underlying Reference Level is within the Knock-in Range Level on any Knock-in Determination Day during the Knock-in Determination Period as specified in the applicable Final Terms.

A Knock-out Event shall be deemed to occur, (i) in the case of Call Securities, if the Underlying Reference Level is less than the Knock-out Level as specified in the applicable Final Terms, or (ii) in the case of Put Securities, if the Underlying Reference Level is equal to or greater than the Knock-out Level as specified in the applicable Final Terms, in each case on any Knock-out Determination Day during the Knock-out Determination Period.

## (c) Automatic Early Redemption Payout 2210/1

If Automatic Early Redemption Payout 2210/1 is specified as applicable in the applicable Final Terms:

(i) if the Securities are specified in the applicable Final Terms as being Call Securities:

$$\mathbf{Max} \Bigg( 0; \Bigg( \frac{\mathbf{Final Price Early - Capitalisad \, Exercise Price}}{\mathbf{Parity \times \, Conversion Rate \, Early}} \Bigg) \Bigg);$$

(ii) if the Securities are specified in the applicable Final Terms as being Put Securities:

$$\mathbf{Max} \Bigg( 0; \Bigg( \frac{\mathbf{Capitalised} \ \mathbf{ExercisePrice-FinalPriceEarly}}{\mathbf{Parity} \times \mathbf{ConversionRateEarly}} \Bigg) \Bigg).$$

# Description of the Automatic Early Redemption Payout 2210/1 and explanation of how the value of investment is affected by the value of the underlying

An Automatic Early Redemption Event shall be deemed to occur, (i) in the case of Call Securities, if the Observation Price is less than or equal to the applicable Security Threshold as specified in the applicable Final Terms, or (ii) in the case of Put Securities, if the Observation Price is equal to or greater than the applicable Security Threshold as specified in the applicable Final Terms in each case on any relevant determination day during the applicable determination period (the « Relevant Automatic Early Redemption Date »).

In the case of (i) a Call Securities, if an Automatic Early Redemption Event has occurred, then the Payout will equal the excess (if any) of the Final Price Early on the Automatic Early Redemption Date over the Capitalised Exercise Price, divided by the product of the Conversion Rate Early and Parity,

In the case of (ii) a Put Securities, if an Automatic Early Redemption Event has occurred, then the Payout will equal the excess (if any) of the Capitalised Exercise Price over the Final Price Early on the Automatic Early Redemption Date, divided by the product of the Conversion Rate Early and Parity.

# (d) Automatic Early Redemption Payout 2210/2

If Automatic Early Redemption Payout 2210/2 is specified as applicable in the applicable Final Terms, 0 (zero).

# Description of the Automatic Early Redemption Payout 2210/2 and explanation of how the value of investment is affected by the value of the underlying

An Automatic Early Redemption Event shall be deemed to occur, (i) in the case of Call Securities, if the Observation Price is less than or equal to the applicable Security Threshold as specified in the applicable Final Terms, or (ii) in the case of Put Securities, if the Observation Price is equal to or greater than the applicable Security Threshold as specified in the applicable Final Terms in each case on any relevant determination day during the applicable determination period (the « Relevant Automatic Early Redemption Date »).

In the case of (i) a Call Securities, if an Automatic Early Redemption Event has occurred, then the Payout will equal zero (0) and there will be no payment on redemption or exercise of the Securities.

In the case of (ii) a Put Securities, if an Automatic Early Redemption Event has occurred, then the Payout will equal zero (0) and there will be no payment on redemption or exercise of the Securities.

#### 1.3 Holder Put Option Payouts

The following Holder Put Option Payouts (each a "Put Payout") shall apply to the Securities if specified in the applicable Final Terms:

#### (a) Put Payout 2210

If Put Payout 2210 is specified as applicable in the applicable Final Terms:

(i) if the Securities are specified in the applicable Final Terms as being Call Securities:

$$Max \left(0; \left(\frac{\text{Fin al Price - Capitalise d Exercise Price}}{\text{Parity x Conversion Rate Fin al}}\right)\right);$$

(ii) if the Securities are specified in the applicable Final Terms as being Put Securities:

$$Max \left(0; \left(\frac{\text{Fin al Price - Capitalise d Exercise Price}}{\text{Parity x Conversion Rate Fin al}}\right)\right)$$

# Description of the Put Payout 2210 and explanation of how the value of investment is affected by the value of the underlying

If the Holder has exercised its Holder Put Option provided that no Automatic Early Redemption Event has occurred and the Issuer has not already designated the Valuation Date, the Payout will be equal to (i) in the case of Call Securities, the excess (if any) of the Final Price on the Valuation Date over the Capitalised Exercise Price, or (ii), in the case of Put Securities, the excess (if any) of the Capitalised Exercise Price over the Final Price on the Valuation Date, in each case divided by the product of the Conversion Rate Final and Parity.

## (b) Put Payout 2300

If Put Payout 2300 is specified as applicable in the applicable Final Terms, the Put Payout shall be calculated on the same basis as ETS Final Payout 2300, save that references to "Valuation Date" therein and in the related provisions shall be deemed to be references to "the relevant Optional Redemption Valuation Date".

#### 1.4 General Definitions for ETS Payouts

"Barrier Level" means the number or amount specified as such in the applicable Final Terms or, if specified in the applicable Final Terms, the product of the Barrier Percentage and the Strike Level rounded upwards or downwards as determined by the Calculation Agent in good faith and in a commercially reasonable manner;

"Barrier Percentage" means the percentage comprised between 0% (inclusive) and 100% (inclusive) of the Strike Level as specified in the applicable Final Terms. The Bonus Level will only apply if the Underlying Reference Level has never reached the Barrier Level determined on the basis of the Barrier Percentage. A lower Barrier Percentage results in a lower risk of reaching the Barrier Level thus lowering the risk of a loss for the Holder as the Holder has a higher level of limited protection. A higher Barrier Percentage results in a higher risk of reaching the Barrier Level thus increasing the risk of a loss for the Holder as the Holder has a lower level of limited protection;

"Bonus Level" means the number or amount specified as such in the applicable Final Terms or, if specified in the applicable Final Terms, the product of the Bonus Percentage and the Strike Level rounded upwards or downwards as determined by the Calculation Agent in good faith and in a commercially reasonable manner;

"Bonus Percentage" means the percentage equal to, or higher than, 0% of the Strike Level as specified in the applicable Final Terms. If the Underlying Reference Level has never reached the Barrier Level, the Bonus Level will apply, such Bonus Level being determined on the basis of the Bonus Percentage. A lower Bonus Percentage results in a lower amount payable under the Payout and a higher Bonus Percentage results in a higher potential amount payable under the Payout;

"Cap Level" means the number or amount specified as such in the applicable Final Terms or, if specified in the applicable Final Terms, the product of the Cap Percentage and the Strike Level rounded upwards or downwards as determined by the Calculation Agent in good faith and in a commercially reasonable manner;

"Cap Percentage" means the percentage equal to, or higher than, 0% of the Strike Level as specified in the applicable Final Terms. If the Underlying Reference Level has reached the Barrier Level, the Bonus Level will not apply but the Cap Level may apply, such Cap Level being determined on the basis of the

Cap Percentage. A lower Cap Percentage results in a lower potential amount payable under the Payout. A higher Cap Percentage results in a higher potential amount payable under the Payout;

"Capitalised Exercise Price" is defined in Annex 8;

"Conversion Rate" means, in respect of a day, the rate of exchange (including any rates of exchange pursuant to which the relevant rate of exchange is derived) between the currency of the relevant Underlying Reference and the Settlement Currency, as specified as such in the applicable Final Terms on such day;

"Conversion Rate Early" means the Conversion Rate on (a) the Relevant Automatic Early Redemption Valuation Date or (b) the relevant Optional Redemption Valuation Date, as applicable;

"Conversion Rate Final" means the Conversion Rate on the Valuation Date;

"Exchange Rate" means, in respect of a day, the rate of exchange (including any rates of exchange pursuant to which the relevant rate of exchange is derived), between the currencies and from the source(s) and at the time in each case specified in the applicable Final Terms on such day;

"Exchange Rate Final" means the Exchange Rate on the Valuation Date;

"Final Price Early " is defined in Annex 8;

"Listing Date" means, in respect of any Securities, the date on which such Securities are first admitted to trading on any stock exchange or other trading or quotation system;

"Maximum Payout Amount" means the amount specified as such in the applicable Final Terms;

"n" means the number specified as such in the applicable Final Terms;

"Observation Price" is defined in Annex 8;

"Observation Price Source" means the source specified as such in the applicable Final Terms;

"Parity" means the number specified as such in the applicable Final Terms;

"Premium Percentage" means the percentage specified as such in the applicable Final Terms;

"Settlement Price Final" means the Settlement Price on the Valuation Date;

"Strike Level" means:

- (i) if the relevant Underlying Reference is an Index, the Closing Level;
- (ii) if the relevant Underlying Reference is a Share, the Closing Price, as specified in the applicable Final Terms;
- (iii) if the relevant Underlying Reference is a Commodity or a Commodity Index, the Relevant Price; or
- (iv) if the relevant Underlying Reference is a Debt Instrument, a Currency or Future, the Settlement Price.

in each case on the Strike Date;

"Strike Price" means (a) if the Securities are Certificates, the price, level or amount specified as such in the applicable Final Terms or (b) if the Securities are Warrants, the relevant Exercise Price;

"Underlying Reference" means, for the purposes of the ETS Payouts, each Index, Share, Debt Instrument, Commodity, Commodity Index, Subject Currency, Future or other basis of reference to which the relevant Securities relate; and

"Underlying Reference Level" means, in respect of a time and a day (i) "official level", "last price", "bid price" or "asked price" of the Underlying Reference, as specified in the applicable Final Terms published by the Observation Price Source or (ii) if Standard Underlying Reference Level is specified as applicable in the applicable Final Terms (a) in the case of Share Securities and Futures Securities the price of the relevant Underlying Reference, (b) in the case of Index Securities, the level of the relevant Underlying Reference, (c) in the case of Commodity Securities, the Relevant Price (on the basis that such day is deemed to be a Pricing Date), or (d) in the case of Currency Securities, the spot rate of exchange for the exchange of the Subject Currency into the Base Currency (expressed as the number of units (or part units) of such Subject Currency for which one unit of the Base Currency can be exchanged), or (e) in the case of Debt Securities, the bid price of the relevant Underlying Reference as determined by the Calculation Agent by reference to the bid price for such Underlying Reference appearing on the Relevant Screen Page, in each case for such time on such day.

#### 1.5 Additional Definitions for ETS Final Payout 2300

"Bear Cash Value<sub>(t-1)</sub>" means, in respect of an Exchange Business Day, the Bear Cash Value for the immediately preceding Exchange Business Day provided that the Bear Cash Value<sub>(t-1)</sub> for the Issue Date is Bear Cash Value Initial;

"Bear Cash Value Initial" means the amount specified as such in the applicable Final Terms;

"Bull Cash Value<sub>(t-1)</sub>" means, in respect of an Exchange Business Day, the Bull Cash Value for the immediately preceding Exchange Business Day provided that the Bull Cash Value<sub>(t-1)</sub> for the Issue Date is Bull Cash Value Initial;

"Bull Cash Value Initial" means the amount specified as such in the applicable Final Terms;

"Cash  $Value_{(t-1)}$ " means (i) in the case of a Bear Certificate, Bear Cash  $Value_{(t-1)}$  and (ii) in the case of a Bull Certificate, Bull Cash  $Value_{(t-1)}$ ;

"Cash Value<sub>(t-1)</sub> Adjusted" means an amount calculated by the Calculation Agent in accordance with the following formula:

 $(1 - Daily Leverage \times Reset Percentage) \times Cash Value_{(t-1)}$ 

Provided That the Cash Value<sub>(t-1)</sub> Adjusted shall not be less than 0.5% x Cash Value<sub>(t-1)</sub>.

"Constant Leverage Financing Rate<sub>(t)</sub>" means, in respect of an Exchange Business Day, a rate calculated in accordance with the following formula:

- (a) if the Securities are Rolling Futures Contract Securities:
  - Reference Interest Rate<sub>(t-1)</sub> Fixed Interest Margin Hedging Cost Fee; or
- (b) if the Securities are not Rolling Futures Contract Securities:
- (i) in respect of a Bull Certificate:

```
1.  (1-Daily\ Leverage) \times (Reference\ Interest\ Rate_{(t-1)} + Fixed\ Interest\ Margin) - Daily\ Leverage \times Hedging  Cost  - Fee 
 ; or
```

(ii) in respect of a Bear Certificate:

```
2. \hspace{1cm} (1+Daily\ Leverage) \times (Reference\ Interest\ Rate_{(t\text{-}1)}-Fixed\ Interest\ Margin) - Daily\ Leverage \times Hedging\ Cost-Fee.
```

"**Cut-off Time**" means if applicable the time specified as such in the applicable Final Terms and if not specified 7.00 p.m. (local time), in the case of a normal trading session and 3.00 p.m. (local time), in the case of half day trading session;

"Daily Leverage" means the positive number specified as such in the applicable Final Terms;

"Dividend Adjustment Amount" (i) in respect of OET Call Certificates and OET Put Certificates, has the meaning given to such term in the OET Certificate Conditions and (ii) otherwise, means, in respect of an Ex-Dividend Date, an amount determined by the Calculation Agent equal to:

- (i) with respect to Bull Certificates, (i) the sum of the cash dividends and/or other cash distributions payable in respect of the relevant Underlying Reference (or in the case of an Index, in respect of each Index Share (as defined below)) related to such Ex-Dividend Date net of applicable withholding taxes or deduction of taxes at the source by or on behalf of any applicable authority having power to tax in respect of such a dividend pursuant to the applicable double taxation treaty or domestic law prevailing at the time of the distribution multiplied by (ii) the Dividend Percentage; or
- (ii) with respect to Bear Certificates, (i) the sum of the gross cash dividends and/or other cash distributions payable in respect of the relevant Underlying Reference (or in the case of an Index, in respect of each Index Share (as defined below)) related to such Ex-Dividend Date multiplied by (ii) the Dividend Percentage;

"Dividend Percentage" means the percentage specified as such in the applicable Final Terms;

"**Ex-Dividend Date**" means, with respect to a Share or share comprising an Index (an "**Index Share**"), the date on which such Share or Index Share becomes "ex-dividend" as determined by the Calculation Agent;

"Fee" means the percentage specified as such in the applicable Final Terms;

"Financing Amount<sub>(t)</sub>" means, in respect of an Exchange Business Day:

Cash Value<sub>(t-1)</sub>× Constant Leverage Financing Rate<sub>(t)</sub>× Rate Period

"Fixed Interest Margin" means the percentage specified as such in the applicable Final Terms;

"Futures Rollover Adjustment Amount" means an amount, which may be positive or negative, calculated by the Calculation Agent representing the cost to the Issuer and/or its Affiliates of unwinding its hedging arrangements in the Current Exchange-traded Contract or the relevant Futures Contract, as the case may be, less the cost to the Issuer and/or its Affiliates of establishing hedging arrangements in the next Current Exchange-traded Contract or Futures Contract, as the case may be, in each case in respect of the relevant Futures Rollover Date, such amount to be allocated pro rata amongst the Securities;

"Hedging Cost" means the percentage specified as such in the applicable Final Terms. If at any time after the Issue Date the cost of hedging the Securities materially exceeds such specified percentage, the Calculation Agent may increase the Hedging Cost to reflect this change save that the Hedging Cost will not exceed the Maximum Hedging Cost;

"Maximum Hedging Cost" means the percentage specified as such in the applicable Final Terms;

"Rate Period" means the number of calendar days from but excluding such Exchange Business Day to and including the immediately preceding Exchange Business Day or, if such immediately preceding Exchange Business Day falls earlier than the Issue Date, the Issue Date, divided by 360;

"Reference Interest Rate<sub>(t-1)</sub>" means the rate specified as the Reference Interest Rate in the applicable Final Terms in respect of the immediately preceding Exchange Business Day or, if such immediately preceding Exchange Business Day falls earlier than the Issue Date, the Issue Date;

"Relevant Business Day" means an Exchange Business Day;

"Reset Percentage" is equal to the absolute value of:

(Reset Price – Underlying Price (t-1)) / Underlying Price (t-1).

"Reset Price" means the price of the relevant Underlying Reference, determined by the Calculation Agent on the basis of the price obtained by unwinding any underlying related hedging arrangements in respect of the relevant Security during the three-hour period immediately following the occurrence of a Reset Event. The three-hour period shall be counted during the opening hours of the relevant Exchange. Accordingly, if the period between the occurrence of the Reset Event and the official closing time of the relevant Exchange is less than three hours, then the period shall extend to the following Relevant Business Day, until a full period of three hours has passed since the occurrence of the Reset Event:

"Reset Threshold" means, in respect of an Exchange Business Day, an amount calculated by the Calculation Agent in accordance with the following formula:

- (a) in respect of a Bear Certificate:
  - $(1 + \text{Reset Threshold Percentage}) \times \text{Underlying Price}_{(t-1)}; \text{ or }$
- (b) in respect of a Bull Certificate:
  - (1 Reset Threshold Percentage)  $\times$  Underlying Price<sub>(t-1)</sub>

"Reset Threshold Percentage" means the percentage specified as such in the applicable Final Terms;

"Underlying Performance $_{(t)}$ " means, in respect of an Exchange Business Day, an amount calculated by the Calculation Agent in accordance with the following formula:

Underlying  $Price_{(t)}/Underlying Price_{(t-1)}$  -1.

"Underlying Price<sub>(t)</sub>" is (a)(i) if "Futures Price Valuation" is specified as applicable in the applicable Final Terms (A) if the relevant Exchange Business Day is the Valuation Date in respect of the relevant Security, the Settlement Price on such Exchange Business Day or (B) if the relevant Exchange Business Day is not the Valuation Date in respect of the relevant Security, the Settlement Price or, if First Traded Price Applicable is specified in the applicable Final Terms, the First Traded Price in each

case on such Exchange Business Day or (ii) if "Futures Price Valuation" is not specified as applicable in the applicable Final Terms, the Settlement Price on the relevant Exchange Business Day plus (b) if the Securities are not Rolling Futures Contract Securities and such Exchange Business Day is an Ex-Dividend Date for such Underlying Reference, the Dividend Adjustment Amount, in each case, other than where the Underlying Reference is a Share, multiplied by, if specified as applicable in the applicable Final Terms, the Exchange Rate on such Exchange Business Day;

"Underlying Price<sub>(t-1)</sub>" is (a)(i) if "Futures Price Valuation" is specified as applicable in the applicable Final Terms, the Settlement Price or, if First Traded Price Applicable is specified in the applicable Final Terms, the First Traded Price, in each case on the Exchange Business Day immediately preceding such Exchange Business Day or (ii) if "Futures Price Valuation" is not specified as applicable in the applicable Final Terms, the Settlement Price on the Exchange Business Day immediately preceding such Exchange Business Day plus (b) if the Securities are Rolling Futures Contract Securities and the relevant Exchange Business Day is a Futures Rollover Date, the Futures Rollover Adjustment Amount, in each case, other than where the Underlying Reference is a Share, multiplied by, if specified as applicable in the applicable Final Terms, the Exchange Rate on such Exchange Business Day.

## 1.6 **Issuer Call Option Payouts**

The following Issuer Call Option Payout (a "Call Payout") shall apply to the Securities if specified in the applicable Final Terms:

## Call Payout 2300

If Call Payout 2300 is specified as applicable in the applicable Final Terms, the Call Payout shall be calculated on the same basis as ETS Final Payout 2300, save that references to "Valuation Date" therein and in the related provisions shall be deemed to be references to "the relevant Optional Redemption Valuation Date".

## 2. SPS PAYOUTS

General definitions in relation to SPS Payouts are set out below in Condition 2.4 of the Payout Conditions.

## 2.1 Final Payouts

The following final payouts (each a "Final Payout") shall apply to the Securities if specified in the applicable Final Terms:

# (a) SPS Final Payout 3000 – Reverse Convertibles Securities

If SPS Final Payout 3000 - Reverse Convertible Securities is specified as applicable in the applicable Final Terms, the Final Payout per Certificate is the amount in Settlement Currency, determined by the Calculation Agent as:

(i) if no Knock-in Event has occurred:

NA x Constant Percentage 1

(ii) else:

NA x MAX[Constant Percentage 2 – Gearing x Put Option; 0%]

Where:

#### "Put Option" means

Min Max (Strike Percentage-Final Underlying Reference Value, Floor Percentage), Cap Percentage

# Description of Payout and explanation of how the value of investment is affected by the value of the underlying

The Payout will be an amount per Certificate in the Settlement Currency equal to:

- *if no Knock-in Event has occurred, the Notional Amount per Certificate, multiplied by the Constant Percentage 1* (plus the applicable coupon rate if any as specified in the Final Terms);
- if a Knock-in Event has occurred, the Notional Amount per Certificate, multiplied by the difference (if positive) of (i) Constant Percentage 2 and (ii) 100% (Gearing) of the Put Option. The Put Option, is determined by the difference between (i) the Strike Percentage and (ii) the performance of the Underlying Reference (calculated as being the Final Underlying Reference Value) such difference been floored at the Floor Percentage and capped at the Cap Percentage;
- Fluctuations in the Exchange Rate of the relevant currency will also affect the value of the Securities, when FX Conversion is specified as applicable in the Final Terms.

## Graphical examples

The illustrative examples below are hypothetical and represent positive, neutral and negative scenarios but **do not** depict every possible outcome or return. The hypothetical returns as described below **are not** indicative for the actual return of a particular product.

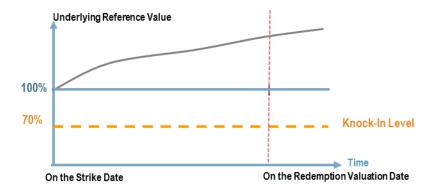
#### In the following scenarios:

- Gearing is equal to 100%;
- Strike Percentage is equal to 100%;
- Constant Percentage 1 is equal to 100%;
- Constant Percentage 2 is equal to 100%;
- Floor Percentage is equal to 0%;
- Knock-in Level is equal to 70%
- Cap Percentage is equal to 100%;
- One Knock-in Determination Day being the Redemption Valuation Date (for the avoidance of doubt, there might be multiple Knock-in Determination Days).

#### Positive scenario:

#### The Underlying Reference performs positively and no Knock-in Event has occurred.

The Underlying Reference performs positively; the Underlying Reference Value on the Redemption Valuation Date is above its initial value and no Knock-in Event has occurred, which allows the Holder of Securities to benefit from capital protection (i.e. 100% in this example).

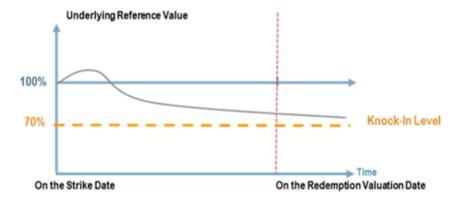


The Holder of Securities will receive an amount equal to the Notional Amount per Certificate, multiplied by (i) the Constant Percentage 1 (i.e. 100% in this example) plus (ii) the applicable coupon rate (if any).

## Neutral scenario:

## Negative performance of the Underlying Reference but no Knock-in Event has occurred.

The Underlying Reference Value (75% in the example) on the Redemption Valuation Date is less than its initial value but above the Knock-in Level. Therefore no Knock-in Event has occurred.

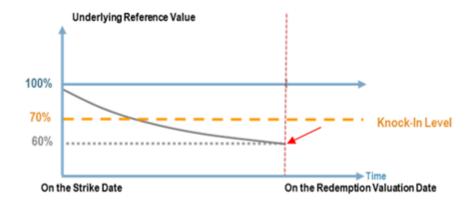


The Holder of Securities will receive an amount equal to the Notional Amount per Certificate, multiplied by (i) the Constant Percentage 1 (i.e. 100% in this example) plus (ii) the applicable coupon rate (if any).

#### Negative scenario:

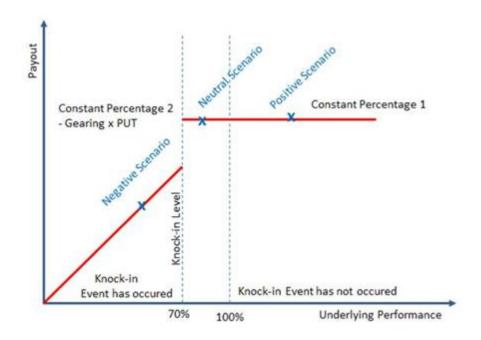
## Negative performance of the Underlying Reference and a Knock-in Event has occurred.

On the Redemption Valuation Date the Underlying Reference Value is less than its initial level (60% in this example) and below the Knock-in Level. Therefore a Knock-in Event has occurred.



The Holder of Securities will receive an amount equal to the Notional Amount per Certificate, multiplied by (i) the difference of (x) the Constant Percentage 2 minus (y) 100% (Gearing) of the value of the "Put Option" (equal to 60% in this example, calculated as  $60\% = 100\% - 100\% \times \text{Max}[(100\%-60\%); 0\%])$  plus (ii) the applicable coupon rate (if any). The Holder of Securities has made a loss as the Underlying Reference has performed negatively and at a lower level than the Knock-in Level in this specific case.

## Illustration for all three scenarios



## (b) SPS Final Payout 3001 – Vanilla Call Securities

If SPS Final Payout 3001 - Vanilla Call Securities is specified as applicable in the applicable Final Terms:

NA x Constant Percentage1 + Gearing \* Max (Final Underlying Reference Value - Strike Percentage; Floor Percentage)

Description of Payout and explanation of how the value of investment is affected by the value of the underlying

- The Payout per Certificate will be an amount in the Settlement Currency equal to the Notional Amount per Certificate, multiplied by the sum of (i) the Constant Percentage 1 and (ii) 100% (Gearing) of the excess of the performance of the Underlying Reference (calculated as the Final Underlying Reference Value) over the Strike Percentage, subject to a Floor Percentage.
- Fluctuations in the Exchange Rate of the relevant currency will also affect the value of the Securities, when FX Conversion is specified as applicable in the Final Terms.

#### Graphical examples

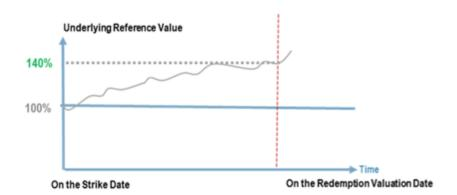
The illustrative examples below are hypothetical and represent positive, neutral and negative scenarios but **do not** depict every possible outcome or return. The hypothetical returns as described below **are not** indicative for the actual return of a particular product.

*In the following scenarios:* 

- Gearing is equal to 100%;
- Strike Percentage is equal to 100%;
- Constant Percentage 1 is equal to 100%;
- Floor Percentage is equal to 0%.

## Positive scenario:

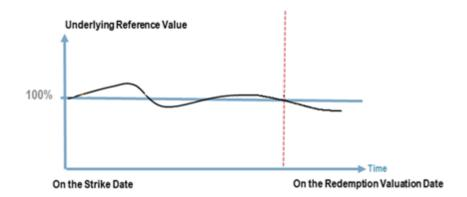
The Underlying Reference performs positively; the Underlying Reference Value on the Redemption Valuation Date is above the Strike Percentage.



On the Redemption Date, the Holder of the Certificate will receive an amount equal to the Notional Amount per Certificate, multiplied by the sum of (i) the Constant Percentage 1 and (ii) 100% (Gearing) of the performance of the Underlying Reference Value (i.e.  $140\%=100\%+100\%\times(140\%-100\%)$ ) in this example) plus the applicable coupon rate (if any), such performance being calculated as the difference between the Final Underlying Reference Value and the Strike Percentage The Holder of Securities has made a gain as the Underlying Reference has performed positively.

#### Neutral scenario:

The Underlying Reference Value on the Redemption Valuation Date is equal to the Strike Percentage.

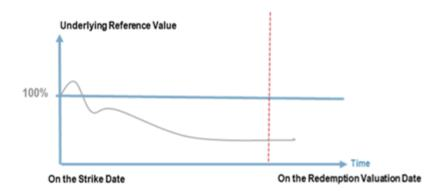


On the Redemption Valuation Date, the Underlying Reference Value is equal to the Strike Percentage (so neither a positive or negative performance of the Underlying Reference), then the Holder of Securities will receive an amount equal to the Notional Amount per Certificate, multiplied by the sum of (i) a fixed percentage (i.e. 100% in this example) equal to the sum of the Constant Percentage 1 (i.e. 100%) plus (ii) the applicable coupon rate (if any). In case the Floor Percentage is above 0%, then the Holder of the Certificate will receive additionally the Floor Percentage, multiplied with the Gearing.

#### Negative scenario:

The Underlying Reference performs negatively;

The Underlying Reference Value on the Redemption Valuation Date is less than Strike Percentage.



In this scenario, Holder of Securities will benefit from capital protection: on the Redemption Date, the Holder of Securities will receive an amount equal to the Notional Amount per Certificate, multiplied by sum of (i) the Constant Percentage 1 (i.e. 100%) plus (ii) the applicable coupon rate (if any). In case the Floor Percentage is above 0%, then the Holder of the Certificate will receive additionally the Floor Percentage, multiplied with the Gearing.

## 2.2 Automatic Early Redemption Payout

If Automatic Early Redemption is specified as applicable in the applicable Final Terms and an Automatic Early Redemption Event occurs, the following Automatic Early Redemption payout (each an "Automatic Early Redemption Payout") shall apply to the Securities if specified in the applicable Final Terms:

#### **SPS Automatic Early Redemption Payout**

If SPS Automatic Early Redemption Payout is specified as applicable in the applicable Final Terms and an Automatic Early Redemption Event occurs, the Payout per Certificate for the relevant Automatic Early Redemption Date is the amount in Settlement Currency, determined by the Calculation Agent as:

 $NA \times (AER Redemption Percentage + AER Rate(i))$ 

Where:

"AER Redemption Percentage" means the percentage specified as such in the applicable Final Terms; and

"AER Rate(i)" means the rate or the rates (if different rates apply for different Automatic Early Redemption Valuation Dates(i)) specified as such or determined in the manner set out in the applicable Final Terms.

#### 2.3 Coupon Rate Payouts

The following Coupon Rate(s) will apply to the Securities if specified in the applicable Final Terms:

## (a) Coupon Rate Payout 3000/1 - Digital Coupon

If Coupon Rate Payout 3000/1 - Digital Coupon is specified as applicable in the applicable Final Terms:

- (i) If the Digital Coupon Condition is satisfied in respect of Interest Valuation Date<sub>(i)</sub>:
  - NA x Rate(i); or
- (ii) if the Digital Coupon Condition is not satisfied in respect of Interest Valuation Date(i):

NA x zero.

Where:

"**Digital Coupon Condition**" means that the Underlying Reference Value, is (a) greater than, (b) less than, (c) equal to or greater than or (d) less than or equal to, as specified in the applicable Final Terms, the Barrier Level in respect of the relevant Interest Valuation Date.

"Barrier Level" means the number, amount or percentage specified as such in the applicable Final Terms.

#### Description of Coupon Rate Payout 3000/1 - Digital Coupon

A Digital Coupon provides that the Securities bear or pay interest at a specified rate for a relevant period if the Digital Coupon Condition is met. If the Digital Coupon Condition is not met then the Securities will pay no interest for the relevant period.

# (b) Coupon Rate Payout 3000/2 – Snowball Digital Coupon

If Coupon Rate Payout 3000/2 - Snowball Digital Coupon is specified as applicable in the applicable Final Terms:

(i) if the Snowball Digital Coupon Condition is satisfied in respect of Interest Valuation Date<sub>(i)</sub>:

NA x (Rate<sub>(i)</sub> +SumRate<sub>i)</sub>); or

(ii) if the Snowball Digital Coupon Condition is not satisfied in respect of Interest Valuation Date<sub>(i)</sub>:

NA x zero.

Where:

"Snowball Date" means each date on which the relevant Snowball Digital Coupon Condition is satisfied;

"Snowball Digital Coupon Condition" means that the Underlying Reference Value is (a) greater than, (b) less than, (c) equal to or greater than or (d) less than or equal to, as specified in the applicable Final Terms, the Snowball Level in respect of the relevant Interest Valuation Date;

"Snowball Level" means the number, amount or percentage specified as such in the applicable Final Terms; and

"SumRate<sub>(i)</sub>" means the sum of Rate(i) for each Interest Valuation Date, in the period from (but excluding) the last occurring Snowball Date (or if none the Issue Date) to (but excluding) the relevant Interest Valuation Date.

## Description of Coupon Rate Payout 3000/2 - Snowball Digital Coupon

A Snowball Digital Coupon provides that the Securities bear or pay interest on the basis of a Snowball Digital Coupon Condition being met, with a memory effect which allows any interest not paid in respect of a relevant period to be paid at a later date if certain conditions are met.

#### Graphical examples

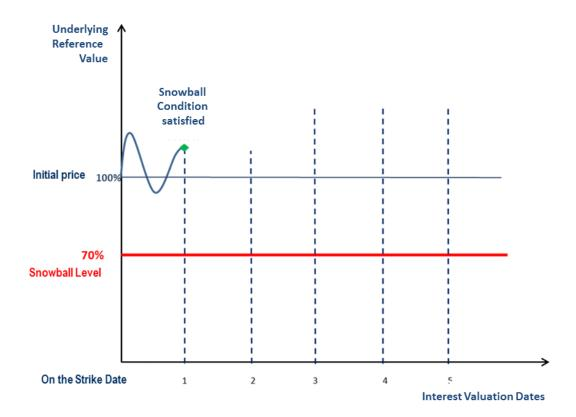
In the below examples, the Snowball Digital Coupon.

In these illustrative examples:

- the Snowball Digital Coupon Condition is satisfied when the Underlying Reference Value (in the present example the performance of a Share) for the relevant Interest Valuation Date (each annual observation date (i) from 1 to 5) is equal to or greater than the Snowball Level (70%); and
- *The Rate is* 6.5%.

## Illustration of the Snowball Digital Coupon:

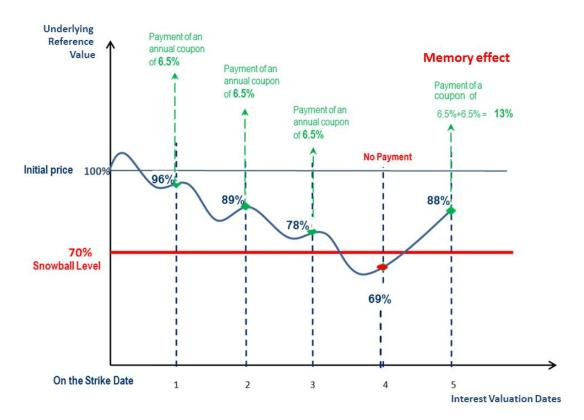
The Underlying Reference Value is greater than the Snowball Level on the first annual Valuation Date.



On the first Interest Valuation Date , the Underlying Reference Value is (i) greater than the Snowball Level, the Snowball Digital Coupon Condition is satisfied, then a coupon will be paid (Rate<sub>(i=1)</sub>= 6.5%; SumRate<sub>(i=1)</sub>= 0%). The coupon received by the Holder of the Certificate is 6.5% of the Notional Amount per Certificate.

## Illustration of the memory effect:

The Underlying Reference Value is greater than the Snowball Level on the first three annual Valuation Dates, below the Snowball Level on the fourth Interest Valuation Date and greater than the Snowball Level on the last Interest Valuation Date.



On each Interest Valuation Date(i) from 1 to 3, the Underlying Reference Value is greater than 70%, then the Snowball Digital Coupon (i) will be equal to 6.5%. The Snowball Date will be each relevant Interest Valuation Date (i) from 1 to 3 and the Holder of Securities will receive a coupon rate of 6.5% of the Notional Amount per Certificate on each relevant Interest Payment Date (i) from 1 to 3.

On the fourth Interest Valuation Date ( i=4), the Underlying Reference Value is less than 70%, then the Snowball Digital Coupon Condition is not satisfied and the Snowball Digital Coupon is zero, no coupon will be paid with respect to the fourth Interest Valuation Date (i=4) and the Snowball Date is the third Interest Valuation Date (i=3).

On the fifth (last) Interest Valuation Date, the Underlying Reference Value is greater than 70%, then the Snowball Digital Coupon (i) will be equal to the sum of the 6.5% coupon for the fifth Interest Valuation Date (i=5) and the coupon of 6.5% which has not been paid in the previous year 4 (i=4) (the memory effect).

Therefore, on the last Interest Payment Date, the Holder of Securities will receive a Snowball Digital Coupon of 13% (being equal to 6.5% + 6.5% due to the memory effect) of the Notional Amount per Certificate.

## 2.4 General Definitions for SPS Payouts

"Cap Percentage" means the percentage equal to, or higher than, 0% of the Strike Level as specified in the applicable Final Terms, which is used in SPS Final Payout 3000 - Reverse Convertible Securities (if a Knock-in Event has occurred) to limit the value of the optional component. The Put Option will apply and possibly reduce the Payout, such Put Option being capped by the Cap Percentage. A lower Cap Percentage results in a higher potential amount payable under the Payout. A higher Cap Percentage results in a lower potential amount payable under the Payout;

"Constant Percentage 1" means the percentage, specified as such in the applicable Final Terms, which is used to calculate the fixed component of the SPS Final Payout 3000 – Reverse Convertible Securities (in case no Knock-in Event has occurred) or of the SPS Final Payout 3001 – Vanilla Call Securities. A lower Constant Percentage 1 results in a lower potential amount payable under the Payout. A higher Constant Percentage 1 results in a higher potential amount payable under the Payout;

"Constant Percentage 2" means the percentage, specified as such in the applicable Final Terms, which is used to calculate the optional component of the SPS Final Payout 3000 – Reverse Convertible Securities (if a Knock-in Event has occurred). A lower Constant Percentage 2 results in a lower potential amount payable under the Payout. A higher Constant Percentage 2 results in a higher potential amount payable under the Payout;

"Final Underlying Reference Value" means, in respect of an Underlying Reference, the Underlying Reference Value on the Redemption Valuation Date;

"Floor Percentage" means the percentage, specified as such in the applicable Final Terms, which is used to floor the optional component of the SPS Final Payout 3000 – Reverse Convertible Securities (if a Knock-in Event has occurred) or of the SPS Final Payout 3001 – Vanilla Call Securities. In the case of the SPS Final Payout 3000 – Reverse Convertible Securities, assuming a positive Gearing, a lower Floor Percentage results in a higher potential amount payable under the Payout and a higher Floor Percentage results in a lower potential amount payable under the Payout. In the case of the SPS Final Payout 3001 – Vanilla Call Securities, assuming a positive Gearing, a lower Floor Percentage results in a lower potential amount payable under the Payout and a higher Floor Percentage results in a higher potential amount payable under the Payout;

"Gearing" means the percentage, specified as such in the applicable Final Terms, which is used to calculate the optional component of the SPS Final Payout 3000 – Reverse Convertible Securities (if a Knock-in Event has occurred) or of the SPS Final Payout 3001 – Vanilla Call Securities. Such multiplication factor is used to determine the exposure of the Security to the optional component of such Payouts. In the case of the SPS Final Payout 3000 – Reverse Convertible Securities, a lower Gearing results in a higher potential amount payable under the Payout and a higher Gearing results in a lower potential amount payable under the Payout 3001 – Vanilla Call Securities, a lower Gearing results in a lower potential amount payable under the Payout and a higher Gearing results in a higher potential amount payable under the Payout;

"NA" means, in respect of a Certificate, the Notional Amount per Certificate, as specified in the applicable Final Terms;

"Rate<sub>(i)</sub>" means, in respect of an Interest Valuation Date; the fixed rate specified in the applicable Final Terms; and

"SPS Valuation Date" means each Valuation Date, Knock-in Determination Day, Automatic Early Redemption Valuation Date or Strike Date, specified as such in the applicable Final Terms;

"Strike Percentage" means the percentage, specified as such in the applicable Final Terms, used as strike in the optional component of the SPS Final Payout 3000 – Reverse Convertible Securities (if a Knock-in Event has occurred) or of SPS Final Payout 3001 – Vanilla Call Securities. In the case of the SPS Final Payout 3000 – Reverse Convertible Securities, a lower Strike Percentage results in a higher potential amount payable under the Payout and a higher Strike Percentage results in a lower potential amount payable under the Payout. In the case of the SPS Final Payout 3001 – Vanilla Call Securities, a lower Strike Percentage results in a higher potential amount payable under the Payout and a higher Strike Percentage results in a lower potential amount payable under the Payout;

"Underlying Reference" means, for the purposes of the ETS Payouts, each Index, Share, Debt Instrument, Commodity, Commodity Index, Subject Currency, Future or other basis of reference to which the relevant Securities relate; and

"Underlying Reference Value" means, (i) the Single Underlying Reference Value or (ii) the Basket Value or (iii) the Best Value or (iv) the Worst Value.

## 2.5 **Basic Value Definitions for SPS Payouts**

"Best Value" means, in respect of a SPS Valuation Date, the highest Single Underlying Reference Value for any Underlying Reference in the Basket in respect of such SPS Valuation Date;

"Worst Value" means, in respect of a SPS Valuation Date, the lowest Single Underlying Reference Value for any Underlying Reference in the Basket in respect of such SPS Valuation Date;

"Basket Value" means, in respect of a SPS Valuation Date, the sum of the values calculated for each Underlying Reference in the Basket as (a) the Single Underlying Reference Value for such Underlying Reference in respect of such SPS Valuation Date multiplied by (b) the relevant Underlying Reference Weighting;

"Underlying Reference Weighting" means, in respect of an Underlying Reference, the number, amount or percentage specified as such for such Underlying Reference in the applicable Final Terms;

"Single Underlying Reference Value" means, in respect of an Underlying Reference and a SPS Valuation Date, (a) (i) the Underlying Reference Closing Price Value for such Underlying Reference in respect of such SPS Valuation Date (ii) divided by the relevant Underlying Reference Strike Price and (b) if FX Conversion is specified as applicable in the applicable Final Terms, multiplied by FX Value;

"**FX Value**" means, in respect of an Underlying Reference and a day, Underlying Reference FX Level for such day divided by Underlying Reference FX Strike Level;

"Underlying Reference FX Level" means, in respect of an Underlying Reference and a day, the rate of exchange between the currencies (including any rates of exchange pursuant to which the relevant rate of exchange is derived) and determined from the source(s) and at the time, in each case specified in the applicable Final Terms for such Underlying Reference on such day;

"Underlying Reference FX Strike Level" means in respect of an Underlying Reference: (a) the rate specified as such in the applicable Final Terms; or (b) if FX Closing Level is specified as applicable in the applicable Final Terms, the Underlying Reference FX Level for such Underlying Reference on the Strike Date;

"Underlying Reference Closing Price Value" means, in respect of a SPS Valuation Date:

- (a) if the relevant Underlying Reference is an Index or Custom Index, the Closing Level;
- (b) if the relevant Underlying Reference is a Share, the Closing Price;

in each case in respect of such day;

"Underlying Reference Strike Price" means, in respect of an Underlying Reference: (i) the amount specified as such in the applicable Final Terms; or (ii) if Strike Price Closing Value is specified as applicable in the applicable Final Terms, the Underlying Reference Closing Price Value for such Underlying Reference on the Strike Date;

"Underlying Reference Intraday Value" means (i) the Single Underlying Reference Intraday Value or (ii) the Best Intraday Value or (ii) the Worst Intraday Value;

"Best Intraday Value" means, in respect of a SPS Valuation Date, the highest Single Underlying Reference Intraday Value for any Underlying Reference in the Basket in respect of such SPS Valuation Date;

"Worst Intraday Value" means, in respect of a SPS Valuation Date, the lowest Single Underlying Reference Intraday Value for any Underlying Reference in respect of such SPS Valuation Date;

"Single Underlying Reference Intraday Value" means, in respect of an Underlying Reference and a SPS Valuation Date, (a) (i) the Underlying Reference Intraday Price Value for such Underlying Reference in respect of such SPS Valuation Date (ii) divided by the relevant Underlying Reference Strike Price, and (b) if FX Conversion is specified as applicable in the applicable Final Terms, multiplied by FX Value;

"Underlying Reference Intraday Price Value" means: (a) if the relevant Underlying Reference is an Index, the Intraday Level; or (b) if the relevant Underlying Reference is a Share, the Intraday Price;

"Intraday Price" means, in respect of a Share and any time on a Scheduled Trading Day, the published or quoted price of such Share at such time on such day as determined by the Calculation Agent, subject as provided in Share Security Condition 3 (Potential Adjustment Events) and Share Security Condition 4 (Extraordinary Events) (as amended where "GDR/ADR" is specified as applicable); and

"Intraday Level" means, in respect of an Index and any time on a Scheduled Trading Day, the level of such Index at such time on such day as determined by the Calculation Agent, subject as provided in Index Condition 3 (Adjustments to an Index).

#### 3. FORMULAE CONSTITUENTS AND COMPLETION

The constituent parts (each a "Formula Constituent") of any formula (each a "Formula") used in the Payout Conditions and which are to be specified in the applicable Final Terms may be replaced in the applicable Final Terms by the prescribed amount, level, percentage or other value, as applicable for such Formula Constituent.

If a Formula Constituent has a value of either 0 (zero) or 1 (one), or is not applicable in respect of the relevant Securities, then the related Formula may be simplified in the applicable Final Terms by deleting such Formula Constituent.

#### 4. CALCULATION AGENT

The calculation or determination by the Calculation Agent of any amount or of any state of affairs, circumstance, event or other matter, or the formation of any opinion or the exercise of any discretion required or permitted to be determined, formed or exercised by the Calculation Agent pursuant to the Securities shall (in the absence of manifest error) be final and binding on the Issuer, the Guarantor (if applicable) and the Holders. Whenever the Calculation Agent is required to make any determination it may, *inter alia*, decide issues of construction and legal interpretation. In performing its duties pursuant to the Securities, the Calculation Agent shall, unless otherwise specified, act in good faith and in a commercially reasonable manner. Any delay, deferral or forbearance by the Calculation Agent in the performance or exercise of any of its obligations or its discretion under the Securities shall not affect the validity or binding nature of any later performance or exercise of such obligation or discretion, and none of the Calculation Agent, the Issuer or the Guarantor (if applicable) shall, in the absence of wilful

misconduct and gross negligence, bear any liability in respect of, or consequent upon, any such delay,

deferral or forbearance.

#### ANNEX 2

## ADDITIONAL TERMS AND CONDITIONS FOR INDEX SECURITIES

If specified as applicable in the applicable Final Terms, (a) the additional Terms and Conditions for Index Securities set out below (the "Index Conditions") and (b) the terms and conditions applicable to Securities specified in the applicable Final Terms as Index Securities shall comprise terms and conditions of Securities (the "Conditions") and the Index Conditions, in each case together with any other additional terms and conditions specified in the applicable Final Terms and subject to completion in the applicable Final Terms. In the event of any inconsistency between (i) the Conditions, as applicable, and (ii) the Index Conditions, the Index Conditions shall prevail. References in the Index Conditions to "Security" or "Securities" shall be deemed to be references to "Security" and "Securities" as the context admits.

#### 1. Definitions

"Basket of Indices" means a basket composed of each Index specified in the applicable Final Terms in the weightings specified in the applicable Final Terms;

"Clearance System" means the principal domestic clearance system customarily used for settling trades in the relevant securities:

"Clearance System Days" means, in respect of a Clearance System, any day on which such Clearance System is (or, but for the occurrence of an event which results in the Clearance System being unable to clear the transfer of a relevant security would have been) open for the acceptance and execution of settlement instructions:

"Closing Level" means, in respect of an Index and a Scheduled Trading Day, the official closing level of such Index on such day as determined by the Calculation Agent, subject as provided in Index Condition 3 (Adjustments to an Index);

"Component Security" means, in respect of a Composite Index, each component security of such Index;

"Component Security Index" means any Index specified as such in the applicable Final Terms or, if not so specified, any Index which the Calculation Agent determines to be such an Index;

"Composite Index" means any Index which is either a Component Security Index or a Multi-Exchange Index;

#### "Disrupted Day" means:

- (a) in respect of any Composite Index, any Scheduled Trading Day on which (i) the Index Sponsor fails to publish the level of such Index, (ii) the Related Exchange fails to open for trading during its regular trading session, or (iii) a Market Disruption Event has occurred; and
- (b) in respect of an Index that is not a Composite Index, any Scheduled Trading Day on which (i) the relevant Exchange and/or any Related Exchange fails to open for trading during its regular trading session or (ii) a Market Disruption Event has occurred;

#### "Early Closure" means:

(a) in respect of a Composite Index, the closure on any Exchange Business Day of the Exchange in respect of any Component Security or the Related Exchange prior to its Scheduled Closing

Time unless such earlier closing is announced by such Exchange or Related Exchange (as the case may be) at least one hour prior to the earlier of (i) the actual closing time for the regular trading session on such Exchange or Related Exchange (as the case may be) on such Exchange Business Day and (ii) the submission deadline for orders to be entered into the Exchange or Related Exchange system for execution at the relevant Valuation Time on such Exchange Business Day; and

(b) in the case of an Index which is not a Composite Index, the closure on any Exchange Business Day of any relevant Exchange(s) relating to securities that comprise 20 per cent. or more of the level of the relevant Index or any Related Exchange(s) prior to its Scheduled Closing Time unless such earlier closing time is announced by such Exchange(s) or such Related Exchange(s), as the case may be, at least one hour prior to the earlier of (i) the actual closing time for the regular trading session on such Exchange(s) or such Related Exchange(s) on such Exchange Business Day and (ii) the submission deadline for orders to be entered into the Exchange or Related Exchange system for execution at the Valuation Time on such Exchange Business Day;

## "Exchange" means:

- (a) in the case of a Composite Index, in respect of each Component Security, the principal stock exchange on which such Component Security is principally traded, as determined by the Calculation Agent; and
- (b) in the case of any Index which is not a Composite Index, in respect of such Index, each exchange or quotation system specified as such for such Index in the applicable Final Terms, any successor to such exchange or quotation system or any substitute exchange or quotation system to which trading in the securities comprising such Index has temporarily relocated (provided that the Calculation Agent has determined that there is comparable liquidity relative to the securities comprising such Index on such temporary substitute exchange or quotation system as on the original Exchange);

"Exchange Business Day" means either (a) in the case of a single Index, Exchange Business Day (Single Index Basis) or (b) in the case of a Basket of Indices, (i) Exchange Business Day (All Indices Basis) or (ii) Exchange Business Day (Per Index Basis), in each case as specified in the applicable Final Terms, provided that if no such specification is made in the applicable Final Terms, Exchange Business Day (All Indices Basis) shall apply;

"Exchange Business Day (All Indices Basis)" means any Scheduled Trading Day on which (a) in respect of any Indices other than Composite Indices, each Exchange and each Related Exchange, if any, are open for trading during their respective regular trading session(s) in respect of such Indices, notwithstanding any such Exchange or Related Exchange closing prior to their Scheduled Closing Time and (b) in respect of any Composite Indices, (i) the Index Sponsor publishes the level of such Composite Indices and (ii) each Related Exchange, if any, is open for trading during its regular trading session in respect of such Composite Indices, notwithstanding any such Related Exchange closing prior to its Scheduled Closing Time;

"Exchange Business Day (Per Index Basis)" means, in respect of an Index, any Scheduled Trading Day on which (a) in respect of an Index other than a Composite Index, the relevant Exchange and the relevant Related Exchange, if any, in respect of such Index are open for trading during their regular trading session(s), notwithstanding any such Exchange or Related Exchange closing prior to its Scheduled Closing Time and (b) in respect of a Composite Index, (i) the relevant Index Sponsor

publishes the level of such Composite Index and (ii) the Related Exchange, if any, is open for trading during its regular trading session in respect of such Composite Index, notwithstanding such Related Exchange closing prior to its Scheduled Closing Time;

"Exchange Business Day (Single Index Basis)" means any Scheduled Trading Day on which (a) in respect of an Index other than a Composite Index, the relevant Exchange and the relevant Related Exchange, if any, are open for trading during their regular trading session(s), notwithstanding any such relevant Exchange or relevant Related Exchange closing prior to its Scheduled Closing Time and (b) in respect of a Composite Index (i) the relevant Index Sponsor publishes the level of such Composite Index and (ii) the relevant Related Exchange, if any, is open for trading during its regular trading session in respect of such Composite Index, notwithstanding such Related Exchange closing prior to its Scheduled Closing Time;

#### "Exchange Disruption" means:

- (a) in respect of a Composite Index, any event (other than an Early Closure) that disrupts or impairs (as determined by the Calculation Agent) the ability of market participants in general to effect transactions in, or obtain market values for (i) any Component Security on the Exchange in respect of such Component Security or (ii) in futures or options contracts relating to such Index on the Related Exchange; and
- (b) in the case of an Index which is not a Composite Index, any event (other than an Early Closure) that disrupts or impairs (as determined by the Calculation Agent) the ability of market participants in general (i) to effect transactions in, or obtain market values for, on any relevant Exchange(s) in securities that comprise 20 per cent. or more of the level of the relevant Index, or (ii) to effect transactions in, or obtain market values for, futures or options contracts relating to the relevant Index on any relevant Related Exchange;

"Index" and "Indices" mean, subject to adjustment in accordance with this Annex 2, the index or indices specified in the applicable Final Terms and related expressions shall be construed accordingly;

"Index Correction Period" means (a) the period specified in the applicable Final Terms, or (b) if none is so specified, one Settlement Cycle;

"Index Sponsor" means, in relation to an Index, the corporation or other entity that (a) is responsible for setting and reviewing the rules and procedures and the methods of calculation and adjustments, if any, related to such Index and (b) announces (directly or through an agent) the level of such Index on a regular basis during each Scheduled Trading Day, which as of the Issue Date is the index sponsor specified for such Index in the applicable Final Terms;

"Intraday Level" means, in respect of an Index and any time on a Scheduled Trading Day, the level of such Index at such time on such day as determined by the Calculation Agent, subject as provided in Index Condition 3 (Adjustments to an Index);

"Multi-Exchange Index" means any Index specified as such in the applicable Final Terms, or if not so specified, any Index which the Calculation Agent determines to be such an Index;

"Related Exchange" means, in relation to an Index, each exchange or quotation system specified as such for such Index in the applicable Final Terms, any successor to such exchange or quotation system or any substitute exchange or quotation system to which trading in futures or options contracts relating to such Index has temporarily relocated (provided that the Calculation Agent has determined that there is comparable liquidity relative to the futures or options contracts relating to such Index on such

temporary substitute exchange or quotation system as on the original Related Exchange), provided that where "All Exchanges" is specified as the Related Exchange in the applicable Final Terms, "**Related Exchange**" shall mean each exchange or quotation system where trading has a material effect (as determined by the Calculation Agent) on the overall market for futures or options contracts relating to such Index;

"Scheduled Trading Day" means either (a) in the case of a single Index, Scheduled Trading Day (Single Index Basis) or (b) in the case of a Basket of Indices, (i) Scheduled Trading Day (All Indices Basis) or (ii) Scheduled Trading Day (Per Index Basis), in each case as specified in the applicable Final Terms, provided that if no such specification is made in the applicable Final Terms, Scheduled Trading Day (All Indices Basis) shall apply;

"Scheduled Trading Day (All Indices Basis)" means any day on which (a) in respect of any Indices other than Composite Indices, each Exchange and each Related Exchange, if any, are scheduled to be open for trading during their respective regular trading session(s) in respect of such Indices, and (b) in respect of any Composite Indices, (i) the Index Sponsor is scheduled to publish the level of such Composite Indices and (ii) each Related Exchange, if any, is scheduled to be open for trading during its regular trading session in respect of such Composite Indices;

"Scheduled Trading Day (Per Index Basis)" means, in respect of an Index, any day on which (a) in respect of an Index other than a Composite Index, the relevant Exchange and the relevant Related Exchange, if any, in respect of such Index are scheduled to be open for trading during their respective regular trading session(s), and (b) in respect of a Composite Index, (i) the relevant Index Sponsor is scheduled to publish the level of such Composite Index and (ii) the relevant Related Exchange, if any, is scheduled to be open for trading during its regular trading session in respect of such Composite Index;

"Scheduled Trading Day (Single Index Basis)" means any day on which (a) in respect of an Index other than a Composite Index, the relevant Exchange and the relevant Related Exchange, if any, are scheduled to be open for trading during their respective regular trading session(s), and (b) in respect of a Composite Index (i) the relevant Index Sponsor is scheduled to publish the level of such Composite Index and (ii) the relevant Related Exchange, if any, is scheduled to be open for trading during its regular trading session in respect of such Composite Index;

"Settlement Cycle" means, in respect of an Index, the period of Clearance System Days following a trade in the security comprising such Index on the Exchange in which settlement will customarily occur according to the rules of such Exchange;

"Settlement Price" means, unless otherwise stated in the applicable Final Terms, in relation to each Security or, in the case of Warrants, if Units are specified in the applicable Final Terms, each Unit, as the case may be, subject to the provisions of this Annex 2 and as referred to in "Strike Date", "Averaging Date", "Observation Date" or "Valuation Date", as the case may be:

(a) in the case of Index Securities relating to a Basket of Indices and in respect of each Index comprising the Basket of Indices, an amount (which shall be deemed to be a monetary value on the same basis as the Exercise Price (in the case of Warrants) or in the Index Currency (in the case of Certificates)) equal to the official closing level or official opening level, as specified in the applicable Final Terms, for such Index as determined by the Calculation Agent or, if so specified in the applicable Final Terms, the level of such Index determined by the Calculation Agent as set out in the applicable Final Terms at the Valuation Time on (i) if Averaging is not specified in the applicable Final Terms, the relevant Settlement Price Date or

- (ii) if Averaging is specified in the applicable Final Terms, an Averaging Date and, in either case, multiplied by the relevant Weighting; and
- (b) in the case of Index Securities relating to a single Index, an amount (which shall be deemed to be a monetary value on the same basis as the Exercise Price (in the case of Warrants) or in the Index Currency (in the case of Certificates)) equal to the official closing level or official opening level, as specified in the applicable Final Terms, of the Index as determined by the Calculation Agent or, if so specified in the applicable Final Terms, the level of the Index determined by the Calculation Agent as set out in the applicable Final Terms at the Valuation Time on (i) if Averaging is not specified in the applicable Final Terms, the relevant Settlement Price Date or (ii) if Averaging is specified in the applicable Final Terms, an Averaging Date;

"Settlement Price Date" means the Strike Date, an Observation Date or the Valuation Date or if the Securities are ETS 2300 Certificates, an Exchange Business Day and the Valuation Date, as the case may be; and

# "Trading Disruption" means:

- in respect of a Composite Index, any suspension of or limitation imposed on trading by the relevant Exchange or Related Exchange or otherwise and whether by reason of movements in price exceeding limits permitted by the relevant Exchange or Related Exchange or otherwise:

   (i) relating to any Component Security on the Exchange in respect of such Component Security; or (ii) in futures or options contracts relating to such Index on the Related Exchange; and
- (b) in the case of an Index which is not a Composite Index, any suspension of or limitation imposed on trading by the relevant Exchange or Related Exchange or otherwise and whether by reason of movements in price exceeding limits permitted by the relevant Exchange or Related Exchange or otherwise: (i) relating to securities that comprise 20 per cent. or more of the level of the relevant Index; or (ii) in futures or options contracts relating to the relevant Index on any relevant Related Exchange.

## 2. Market Disruption

## "Market Disruption Event" means:

- (a) in respect of a Composite Index either:
  - (i) (A) the occurrence or existence, in respect of any Component Security, of:
    - (B) a Trading Disruption in respect of such Component Security, which the Calculation Agent determines is material, at any time during the one hour period that ends at the relevant Valuation Time in respect of the Exchange on which such Component Security is principally traded;
    - (C) an Exchange Disruption in respect of such Component Security, which the Calculation Agent determines is material, at any time during the one-hour period that ends at the relevant Valuation Time in respect of the Exchange on which such Component Security is principally traded; or
    - (D) an Early Closure in respect of such Component Security; and

- (ii) in respect of a Multi-Exchange Index only, the aggregate of all Component Securities in respect of which a Trading Disruption, an Exchange Disruption or an Early Closure occurs or exists comprises 20 per cent. or more of the level of such Index; or
- (iii) the occurrence or existence, in respect of futures or options contracts relating to such Index, of: (A) a Trading Disruption; (B) an Exchange Disruption, which in either case the Calculation Agent determines is material, at any time during the one-hour period that ends at the Valuation Time in respect of the Related Exchange; or (C) an Early Closure, in each case in respect of such futures or options contracts.

In the case of a Multi-Exchange Index, for the purposes of determining whether a Market Disruption Event exists in respect of a Component Security at any time, if a Market Disruption Event occurs in respect of such Component Security at that time, then the relevant percentage contribution of that Component Security to the level of such Index shall be based on a comparison of (x) the portion of the level of such Index attributable to that Component Security to (y) the overall level of such Index, in each case using the official opening weightings as published by the Index Sponsor as part of the market "opening data"; and

(b) in the case of Indices other than Composite Indices, the occurrence or existence of (i) a Trading Disruption, (ii) an Exchange Disruption, which in either case the Calculation Agent determines is material, at any time during the one hour period that ends at the relevant Valuation Time, or (iii) an Early Closure. For the purposes of determining whether a Market Disruption Event in respect of such Index exists at any time, if a Market Disruption Event occurs in respect of a security included in such Index at any time, then the relevant percentage contribution of that security to the level of the Index shall be based on a comparison of (A) the portion of the level of such Index attributable to that security and (B) the overall level of such Index, in each case immediately before the occurrence of such Market Disruption Event.

The Calculation Agent shall give notice as soon as practicable to the Holders in accordance with Condition 10 of the occurrence of a Disrupted Day on any day that, but for the occurrence of a Disrupted Day, would have been the Strike Date, an Averaging Date, an Observation Date, the Automatic Early Redemption Valuation Date or a Valuation Date, as the case may be.

## 3. Adjustments to an Index

#### 3.1 Successor Index Sponsor Calculates and Reports an Index

If a relevant Index is (a) not calculated and announced by the Index Sponsor but is calculated and announced by a successor sponsor (the "Successor Index Sponsor") acceptable to the Calculation Agent, or (b) replaced by a successor index using, in the determination of the Calculation Agent, the same or a substantially similar formula for and method of calculation as used in the calculation of that Index, then in each case that index (the "Successor Index") will be deemed to be the Index.

## 3.2 Modification and Cessation of Calculation of an Index

If (a) on or prior to the Strike Date, the last Averaging Date, the last Observation Date or the last Valuation Date, the relevant Index Sponsor makes or announces that it will make a material change in the formula for or the method of calculating a relevant Index or in any other way materially modifies that Index (other than a modification prescribed in that formula or method to maintain that Index in the event of changes in constituent stock and capitalisation and other routine events) (an "Index Modification"), or permanently cancels a relevant Index and no Successor Index exists (an "Index Cancellation"), or (b) on the Strike Date, an Averaging Date, an Observation Date or a Valuation Date,

the Index Sponsor or (if applicable) the Successor Index Sponsor fails to calculate and announce a relevant Index (an "**Index Disruption**" and, together with an Index Modification and an Index Cancellation, each an "**Index Adjustment Event**"), then:

- (a) the Calculation Agent shall determine if such Index Adjustment Event has a material effect on the Securities and, if so, shall calculate the relevant value, level or price using, in lieu of a published level for that Index, the level for that Index as at the Valuation Time on the Strike Date, that Valuation Date, that Observation Date or that Averaging Date, as the case may be, as determined by the Calculation Agent in accordance with the formula for and method of calculating that Index last in effect prior to the change, failure or cancellation, but using only those securities that comprised that Index immediately prior to that Index Adjustment Event; or
- (b) in the case of Warrants, the Issuer may cancel the Warrants by giving notice to Holders in accordance with Condition 10. If the Warrants are so cancelled, the Issuer will pay an amount to each Holder in respect of each Warrant, or if Units are specified in the applicable Final Terms, each Unit being cancelled at an amount equal to the fair market value of a Warrant or a Unit, as the case may be, taking into account the Index Adjustment Event, less, except if Unwind Costs is specified as not applicable in the applicable Final Terms, the cost to the Issuer and/or its Affiliates of unwinding any underlying related hedging arrangements, all as determined by the Calculation Agent in good faith and in a commercially reasonable manner. Payments will be made in such manner as shall be notified to the Holders in accordance with Condition 10; or

#### (c) in the case of Certificates:

- (i) unless Delayed Redemption on Occurrence of Index Adjustment Event is specified as being applicable in the applicable Final Terms, the Issuer may redeem the Securities by giving notice to Holders in accordance with Condition 10. If the Securities are so redeemed the Issuer will pay an amount to each Holder in respect of each Security being redeemed at an amount equal to the fair market value of such Security taking into account the Index Adjustment Event, less, except if Unwind Costs is specified as not applicable in the applicable Final Terms, the cost to the Issuer and/or its Affiliates of unwinding any underlying related hedging arrangements, all as determined by the Calculation Agent in good faith and in a commercially reasonable manner. Payments will be made in such manner as shall be notified to the Holders in accordance with Condition 10; or
- if Delayed Redemption on Occurrence of Index Adjustment Event is specified as being applicable in the applicable Final Terms, the Calculation Agent shall calculate the fair market value of each Security taking into account the Index Adjustment Event (the "Calculated Index Adjustment Amount") as soon as practicable following the occurrence of the Index Adjustment Event (the "Calculated Index Adjustment Amount Determination Date") and on the Redemption Date shall redeem each Security at an amount calculated by the Calculation Agent equal to (x) the Calculated Index Adjustment Amount plus interest accrued from and including the Calculated Index Adjustment Amount Determination Date to but excluding the Redemption Date or the Maturity Date, as the case may be, at a rate equal to Issuer's funding cost at such time or (y) if Principal Protected Termination Amount is specified as being applicable in the applicable Final Terms and if greater, the Notional Amount (in the case of a Certificate).

#### 3.3 Notice

The Calculation Agent shall, as soon as practicable, notify the relevant Security Agent of any determination made by it pursuant to paragraph 3.2 above and the action proposed to be taken in relation thereto and such Security Agent shall make available for inspection by Holders copies of any such determinations.

#### 4. Correction of Index

With the exception of any corrections published after the day which is three Exchange Business Days prior to the due date for any payment under the Securities, if the Index published on a given day and used or to be used by the Calculation Agent to make any determination under the Securities is subsequently corrected and the correction is published by the relevant Index Sponsor or (if applicable) the relevant Successor Index Sponsor, (a) in respect of a Composite Index, no later than five Exchange Business Days following the date of the original publication, or (b) in respect of an Index which is not a Composite Index, within the number of days equal to the Index Correction Period of the original publication, the level to be used shall be the level of the Index as so corrected. Corrections published after the day which is three Exchange Business Days prior to a due date for payment under the Securities will be disregarded by the Calculation Agent for the purposes of determining the relevant amount to be paid.

#### 5. Custom Index

Index Conditions 6 to 8 apply if "Custom Index" is specified as applicable in the applicable Final Terms. In the event of any inconsistency between the provisions of Index Conditions 6 to 8 and the other Index Conditions, the provisions of Index Conditions 6 to 8 shall prevail.

#### 6. Adjustments to a Custom Index and Custom Index Disruption

## 6.1 Successor Index Sponsor Calculates and Reports an Index

If a relevant Custom Index is (a) not calculated and announced by the Index Sponsor but is calculated and announced by a successor sponsor (the "Successor Custom Index Sponsor") acceptable to the Calculation Agent, or (b) replaced by a successor custom index using, in the determination of the Calculation Agent, the same or a substantially similar formula for and method of calculation as used in the calculation of that Custom Index, then in each case that custom index (the "Successor Custom Index") will be deemed to be the Custom Index.

## 6.2 Modification and Cessation of Calculation of a Custom Index and Custom Index Disruption

If (a) on or prior to the Strike Date, the last Valuation Date, the last Observation Date or the last Averaging Date, the relevant Index Sponsor makes or announces that it will make a material change in the formula for or the method of calculating a relevant Custom Index or in any other way materially modifies that Custom Index (other than a modification prescribed in that formula or method to maintain that Custom Index in the event of changes in constituent components and capitalisation, contracts or commodities and other routine events) (a "Custom Index Modification"), or permanently cancels a relevant Custom Index and no Successor Custom Index exists (a "Custom Index Cancellation"), or (b) on the Strike Date, a Valuation Date, an Observation Date or an Averaging Date, the Index Sponsor or (if applicable) the Successor Custom Index Sponsor fails to calculate and announce a relevant Custom Index or it is not a Custom Index Business Day (a "Custom Index Disruption Event" and, together with a Custom Index Modification and a Custom Index Cancellation, each a "Custom Index Adjustment Event"), then:

- (a) in the case of Custom Index Securities relating to a single Custom Index where Scheduled Custom Index Business Days (Single Index Basis) is specified as applicable in the applicable Final Terms, then:
  - (i) if the Custom Index Adjustment Event is a Custom Index Disruption Event which occurs or is occurring on the last Valuation Date, last Averaging Date or last Observation Date, then such Valuation Date, Averaging Date or Observation Date, as the case may be, shall be the first succeeding Scheduled Custom Index Business Day on which a Custom Index Disruption Event is not occurring, unless there is a Custom Index Disruption Event on each of the number of consecutive Scheduled Custom Index Business Days equal to the Specified Maximum Days of Disruption immediately following the scheduled Valuation Date, Averaging Date or Observation Date, as the case may be, in which case the last such consecutive Scheduled Custom Index Business Day shall be deemed to be the Valuation Date, Averaging Date or Observation Date, as the case may be, notwithstanding the Custom Index Disruption Event and the Calculation Agent shall determine the relevant level, value or price by using commercially reasonable efforts to determine the level of the Custom Index as of the Valuation Time on the last such consecutive Scheduled Custom Index Business Day in accordance with the formulae for and method of calculating the Custom Index last in effect prior to the occurrence of the Custom Index Disruption Event and using its good faith estimate of the value for the components of the Custom Index;
  - (ii) following a Custom Index Modification or Custom Index Cancellation at any time or a Custom Index Disruption Event (which in the latter case occurs or is occurring on the Strike Date, an Averaging Date (other than the last Averaging Date), an Observation Date (other than the last Observation Date) or a Valuation Date (other than the last Valuation Date), the Calculation Agent shall determine if such Custom Index Adjustment Event has a material effect on the Securities and, if so:
    - if the Custom Index Adjustment Event is a Custom Index Disruption Event (A) which occurs or is occurring on the Strike Date, an Averaging Date or Observation Date, the Calculation Agent may determine that the Strike Date, relevant Averaging Date or Observation Date, as the case may be, shall be the first succeeding Scheduled Custom Index Business Day (in the case of the Strike Date) or Valid Date (in the case of an Averaging Date or Observation Date, as the case may be) unless there is a Custom Index Disruption Event on each of the number of consecutive Scheduled Custom Index Business Days equal to the Specified Maximum Days of Disruption immediately following the Scheduled Strike Date, Averaging Date or Observation Date, as the case may be, in which case the Calculation Agent may determine that the last such consecutive Scheduled Custom Index Business Day shall be deemed to be the Strike Date, Averaging Date or Observation Date, as the case may be (irrespective, in the case of an Averaging Date or Observation Date, of whether that last consecutive Scheduled Custom Index Business Day is already an Averaging Date or Observation Date, as the case may be) and may determine the relevant level, value or price by using commercially reasonable efforts to determine a level of the Custom Index as of the Valuation Time on the last such consecutive Scheduled Custom Index Business Day in accordance with the formulae for

- and method of calculating the Custom Index last in effect prior to the occurrence of the Custom Index Disruption Event and using its good faith estimate of the value for the components of the Custom Index; or
- (B) the Calculation Agent may use commercially reasonable efforts to select a successor index with a substantially similar strategy as the original Custom Index and, upon selection of such index, the Calculation Agent shall promptly notify the Holders in accordance with Condition 10 and such index shall become the Successor Custom Index and shall be deemed to be the "Custom Index" for the purpose of the Securities and the Calculation Agent will make such adjustment, if any, to one or more of the terms of the Securities as the Calculation Agent acting in good faith and in a commercially reasonable manner determines appropriate; or
- (C) the Calculation Agent may determine in good faith and in a commercially reasonable manner such other appropriate adjustments, if any, to be made to the terms of the Securities to account for the Custom Index Adjustment Event and determine the effective date of those adjustments; or
- (D) in the case of Warrants, the Calculation Agent may require the Issuer to cancel the Warrants in which case it will so notify the Issuer and the Issuer will give notice to Holders in accordance with Condition 10. If the Warrants are so cancelled the Issuer will pay an amount to each Holder in respect of each Warrant being cancelled at an amount equal to the fair market value of each Warrant, taking into account the Custom Index Adjustment Event, less, except if Unwind Costs is specified as not applicable in the applicable Final Terms, the cost to the Issuer and/or its Affiliates of unwinding any underlying related hedging arrangements, all as determined by the Calculation Agent in good faith and in a commercially reasonable manner. Payments will be made in such manner as shall be notified to the Holders in accordance with Condition 10; or

## (E) in the case of Certificates:

- I. unless Delayed Redemption on Occurrence of Custom Index Adjustment Event is specified as being applicable in the applicable Final Terms, the Issuer may redeem the Certificates by giving notice to Holders in accordance with Condition 10. If the Securities are so redeemed the Issuer will pay an amount to each Holder in respect of each Security being redeemed at an amount equal to the fair market value of such Security taking into account the Custom Index Adjustment Event, less, except if Unwind Costs is specified as not applicable in the applicable Final Terms, the cost to the Issuer and/or its Affiliates of unwinding any underlying related hedging arrangements, as determined by the Calculation Agent in good faith and in a commercially reasonable manner. Payments will be made in such manner as shall be notified to the Holders in accordance with Condition 10; or
- II. if Delayed Redemption on Occurrence of Custom Index Adjustment Event is specified as being applicable in the applicable

Final Terms, the Calculation Agent shall calculate the fair market value of each Security taking into account the Custom Index Adjustment Event (the "Calculated Custom Index Adjustment Event Amount") as soon as practicable following the occurrence of the Custom Index Adjustment Event (the "Calculated Custom Index Adjustment Event Amount Determination Date") and on the Redemption Date shall redeem each Security at an amount calculated by the Calculation Agent equal to the Calculated Custom Index Adjustment Event Amount plus interest accrued from and including the Calculated Custom Index Adjustment Event Amount Determination Date to but excluding the Redemption Date at a rate equal to the Issuer's funding cost at such time; or

- (F) in the case of a Custom Index Modification which occurs on the last Valuation Date, last Averaging Date or last Observation Date only, the Calculation Agent may elect to calculate the level of the Custom Index, using in lieu of the published level for the Custom Index as of the Valuation Date, Averaging Date or Observation Date, as the case may be, the level of the Custom Index as of that date determined by the Calculation Agent in accordance with the formula for and method of calculating the Custom Index last in effect prior to the Custom Index Modification but using only those components that comprised the Custom Index prior to the Custom Index Modification.
- (b) in the case of Custom Index Securities relating to a Basket of Custom Indices where Scheduled Custom Index Business Days (All Indices Basis) is specified as applicable in the applicable Final Terms, then:
  - (i) if the Custom Index Adjustment Event is a Custom Index Disruption Event which occurs or is occurring in respect of any Custom Index (each an "Affected Custom **Index**") on the last Valuation Date, last Averaging Date or last Observation Date, then such Valuation Date, Averaging Date or Observation Date, as the case may be, for all Custom Indices in the Basket of Custom Indices shall be the first succeeding Scheduled Custom Index Business Day on which a Custom Index Disruption Event is not occurring in respect of any of the Custom Indices in the Basket of Custom Indices, unless there is a Custom Index Event in respect of any one of the Custom Indices in the Basket of Custom Indices on each of the number of consecutive Scheduled Custom Index Business Days equal to the Specified Maximum Days of Disruption immediately following the scheduled Valuation Date, Averaging Date or Observation Date, as the case may be, in which case the last such consecutive Scheduled Custom Index Business Day shall be deemed to be the Valuation Date, Averaging Date or Observation Date, as the case may be, for all Custom Indices in the Basket of Custom Indices, notwithstanding the Custom Index Disruption Event in respect of an Affected Custom Index and the Calculation Agent shall determine the relevant level, value or price by using (X) in respect of any Custom Index which is not an Affected Custom Index, the method provided for in these Index Conditions and (Y) in respect of any Custom Index in the Basket of Custom Indices which is an Affected Custom Index, commercially reasonable efforts to determine the level of the relevant Custom Index as of the Valuation Time on the last such consecutive Scheduled Custom Index Business Day in accordance with the formulae for and

- method of calculating the relevant Custom Index last in effect prior to the occurrence of the Custom Index Disruption Event and using its good faith estimate of the value for the components of the Custom Index;
- (ii) following a Custom Index Modification or Custom Index Cancellation at any time or a Custom Index Disruption Event (which in the latter case occurs or is occurring on the Strike Date, an Averaging Date (other than the last Averaging Date) or an Observation Date (other than the last Observation Date) or a Valuation Date (other than the last Valuation Date) the Calculation Agent shall determine if such Custom Index Adjustment Event has a material effect on the Securities and, if so:
  - (A) if the Custom Index Adjustment Event is a Custom Index Disruption Event which occurs or is occurring on the Strike Date, an Averaging Date or Observation Date, the Calculation Agent may determine that the Strike Date, relevant Averaging Date or Observation Date, as the case may be, for all Custom Indices in the Basket of Custom Indices shall be the first succeeding Scheduled Custom Index Business Day (in the case of the Strike Date) or Valid Date (in the case of an Averaging Date or Observation Date, as the case may be) on which a Custom Index Disruption Event is not occurring in respect of any Custom Index (each an "Affected Custom **Index**") comprised in the Basket of Custom Indices unless there is a Custom Index Disruption Event on each of the number of consecutive Scheduled Custom Index Business Days equal to the Specified Maximum Days of Disruption immediately following the Scheduled Strike Date, Averaging Date or Observation Date, as the case may be, in which case the Calculation Agent may determine that the last such consecutive Scheduled Custom Index Business Day shall be deemed to be the Strike Date, Averaging Date or Observation Date, as the case may be (irrespective, in the case of an Averaging Date or Observation Date, of whether that last consecutive Scheduled Custom Index Business Day is already an Averaging Date or Observation Date, as the case may be) for all Custom Indices in the Basket of Custom Indices and may determine the relevant level, value or price by using (X) in respect of any Custom Index in the Basket of Custom Indices which is not an Affected Custom Index, the method provided for these Security Conditions and (Y) in respect of any Custom Index in the Basket of Custom Indices which is an Affected Custom Index, commercially reasonable efforts to determine a level of the relevant Custom Index as of the Valuation Time on the last such consecutive Scheduled Custom Index Business Day in accordance with the formulae for and method of calculating the relevant Custom Index last in effect prior to the occurrence of the Custom Index Disruption Event and using its good faith estimate of the value for the components of the Custom Index; or
  - (B) the Calculation Agent may use commercially reasonable efforts to select a successor index with a substantially similar strategy as the original Custom Index and, upon selection of such index, the Calculation Agent shall promptly notify the Holders in accordance with Condition 10 and such index shall become the Successor Custom Index and shall be deemed to be a "Custom Index" for the purpose of the Securities and the Calculation Agent will make such adjustment, if any, to one or more of the terms of the

- Securities as the Calculation Agent acting in good faith and in a commercially reasonable manner determines appropriate; or
- (C) the Calculation Agent may determine in good faith and in a commercially reasonable manner such other appropriate adjustments, if any, to be made to the terms of the Securities to account for the Custom Index Adjustment Event and determine the effective date of those adjustments; or
- (D) in the case of Warrants, the Calculation Agent may require the Issuer to cancel the Warrants in which case it will so notify the Issuer and the Issuer will give notice to Holders in accordance with Condition 10. If the Warrants are so cancelled, the Issuer will pay an amount to each Holder in respect of each Warrant being cancelled at an amount equal to the fair market value of each Warrant, taking into account the Custom Index Adjustment Event, less, except if Unwind Costs is specified as not applicable in the applicable Final Terms, the cost to the Issuer and/or its Affiliates of unwinding any underlying related hedging arrangements, all as determined by the Calculation Agent in good faith and in a commercially reasonable manner. Payments will be made in such manner as shall be notified to the Holders in accordance with Condition 10; or

### (E) in the case of Certificates:

- I. unless Delayed Redemption on Occurrence of Custom Index Adjustment Event is specified as being applicable in the applicable Final Terms, the Issuer may redeem the Securities by giving notice to Holders in accordance with Condition 10. If the Securities are so redeemed the Issuer will pay an amount to each Holder in respect of each Security being redeemed at an amount equal to the fair market value of such Security taking into account the Custom Index Adjustment Event, less, except if Unwind Costs is specified as not applicable in the applicable Final Terms, the cost to the Issuer and/or its Affiliates of unwinding any underlying related hedging arrangements, all as determined by the Calculation Agent in good faith and in a commercially reasonable manner. Payments will be made in such manner as shall be notified to the Holders in accordance with Condition 10; or
- II. if Delayed Redemption on Occurrence of Custom Index Adjustment Event is specified as being applicable in the applicable Final Terms, the Security Agent shall calculate the fair market value of each Certificate taking into account the Custom Index Adjustment Event (the "Calculated Custom Index Adjustment Event Amount") as soon as practicable following the occurrence of the Custom Index Adjustment Event (the "Calculated Custom Index Adjustment Event Amount Determination Date") and on the Redemption Date shall redeem each Security at an amount calculated by the Calculation Agent equal to the Calculated Custom Index Adjustment Event Amount plus interest accrued from and including the Calculated Custom Index Adjustment Event Amount

Determination Date to but excluding the Redemption Date at a rate equal to the Issuer's funding cost at such time; or

- (F) in the case of a Custom Index Modification which occurs in respect of a Custom Index in the Basket of Custom Indices which occurs on the last Valuation Date, last Averaging Date or last Observation Date only, the Calculation Agent may elect to calculate the level of such Custom Index, using in lieu of the published level for the Custom Index as of the Valuation Date, Averaging Date or Observation Date, as the case may be, the level of the Custom Index as of that date determined by the Calculation Agent in accordance with the formula for and method of calculating the Custom Index last in effect prior to the Custom Index Modification but using only those components that comprised the Custom Index prior to the Custom Index Modification.
- (c) in the case of Custom Index Securities relating to a Basket of Custom Indices where Scheduled Custom Index Business Days (Per Index Basis) is specified as applicable in the applicable Final Terms, then:
  - (i) if the Custom Index Adjustment Event is a Custom Index Disruption Event which occurs or is occurring on the last Valuation Date, last Averaging Date or last Observation Date, then the Valuation Date, Averaging Date or Observation Date, as the case may be, for each Custom Index not affected by the occurrence of the Custom Index Disruption Event shall be the scheduled last Valuation Date, last Averaging Date or last Observation Date, as the case may be, and the Valuation Date, Averaging Date or Observation Date, as the case may be, for each Custom Index in the Basket of Custom Indices affected by the Custom Index Disruption Event (each an "Affected Custom Index") shall be the first succeeding Scheduled Custom Index Business Day on which a Custom Index Disruption Event is not occurring in respect of such Affected Custom Index, unless there is a Custom Index Disruption Event on each of the number of consecutive Scheduled Custom Index Business Days equal to the Specified Maximum Days of Disruption immediately following the scheduled Valuation Date, Averaging Date or Observation Date, as the case may be, in which case the last such consecutive Scheduled Custom Index Business Day shall be deemed to be the Valuation Date, Averaging Date or Observation Date, as the case may be, for the relevant Affected Custom Index and the Calculation Agent shall determine the relevant level, value or price by using commercially reasonable efforts to determine the level of the relevant Affected Custom Index as of the Valuation Time on the last such consecutive Scheduled Custom Index Business Day in accordance with the formulae for and method of calculating the relevant Affected Custom Index last in effect prior to the occurrence of the Custom Index Disruption Event and using its good faith estimate of the value for the components of the Affected Custom Index;
  - (ii) following a Custom Index Modification or Custom Index Cancellation at any time or a Custom Index Disruption Event(which in the latter case occurs or is occurring on the Strike Date, an Averaging Date (other than the last Averaging Date) or an Observation Date (other than the last Observation Date) the Calculation Agent shall determine if such Custom Index Adjustment Event has a material effect on the Securities and, if so:

- (A) if the Custom Index Adjustment Event is a Custom Index Disruption Event which occurs or is occurring on the Strike Date, an Averaging Date or Observation Date, the Calculation Agent may determine that the Strike Date, relevant Averaging Date or Observation Date, as the case may be, for each Custom Index in the Basket of Custom Indices not affected by the occurrence of the Custom Index Disruption Event shall be the Scheduled Strike Date, Averaging Date or Observation Date, as the case may be, and the Strike Date, Averaging Date or Observation Date, as the case may be, for each Custom Index in the Basket of Custom Indices affected by the Custom Index Disruption Event (each an "Affected Custom Index") shall be the first succeeding Scheduled Custom Index Business Day (in the case of the Strike Date) or Valid Date (in the case of an Averaging Date or Observation Date, as the case may be) on which a Custom Index Disruption Event is not occurring in respect of such Affected Custom Index unless there is a Custom Index Disruption Event on each of the number of consecutive Scheduled Custom Index Business Days equal to the Specified Maximum Days of Disruption immediately following the Scheduled Strike Date, Averaging Date or Observation Date, as the case may be, in which case the Calculation Agent may determine that the last such consecutive Scheduled Custom Index Business Day shall be deemed to be the Strike Date, Averaging Date or Observation Date, as the case may be (irrespective, in the case of an Averaging Date or Observation Date, of whether that last consecutive Scheduled Custom Index Business Day is already an Averaging Date or Observation Date, as the case may be) for the relevant Affected Custom index and may determine the relevant level, value or price by using commercially reasonable efforts to determine a level of the relevant Affected Custom Index as of the Valuation Time on the last such consecutive Scheduled Custom Index Business Day in accordance with the formulae for and method of calculating the relevant Affected Custom Index last in effect prior to the occurrence of the Custom Index Disruption Event and using its good faith estimate of the value for the components of the Custom Index; or
- (B) the Calculation Agent may use commercially reasonable efforts to select a successor index with a substantially similar strategy as the original Custom Index and, upon selection of such index, the Calculation Agent shall promptly notify the Holders and such index shall become the Successor Custom Index and shall be deemed to be the "Custom Index" for the purpose of the Securities and the Calculation Agent will make such adjustment, if any, to one or more of the terms of the Securities as the Calculation Agent acting in good faith and in a commercially reasonable manner determines appropriate; or
- (C) the Calculation Agent may determine in good faith and in a commercially reasonable manner such other appropriate adjustments, if any, to be made to the terms of the Securities to account for the Custom Index Adjustment Event and determine the effective date of those adjustments; or
- (D) in the case of Warrants, the Calculation Agent may require the Issuer to cancel the Warrants, in which case it will so notify the Issuer and the Issuer

will give notice to Holders in accordance with Condition 10. If the Warrants are so cancelled, the Issuer will pay an amount to each Holder in respect of each Warrant being cancelled at an amount equal to the fair market value of a Warrant, taking into account the Custom Index Adjustment Event, less, except if Unwind Costs is specified as not applicable in the applicable Final Terms, the cost to the Issuer and/or its Affiliates of unwinding any underlying related hedging arrangements, all as determined by the Calculation Agent in good faith and in a commercially reasonable manner. Payments will be made in such manner as shall be notified to the Holders in accordance with Condition 10; or

# (E) in the case of Certificates;

- I. unless Delayed Redemption on Occurrence of Custom Index Adjustment Event is specified as being applicable in the applicable Final Terms, the Calculation Agent may require the Issuer to redeem the Securities, which case it will so notify the Issuer and the Issuer will give notice to the Holders in accordance with Condition 10. If the Securities are so redeemed, the Issuer will pay an amount to each Holder in respect of each Security being redeemed at an amount equal to the fair market value of such Security taking into account the Custom Index Adjustment Event, less, except if Unwind Costs is specified as not applicable in the applicable Final Terms, the cost to the Issuer and/or its Affiliates of unwinding any underlying related hedging arrangements, all as determined by the Calculation Agent in good faith and in a commercially reasonable manner. Payments will be made in such manner as shall be notified to the Holders in accordance with Condition 10; or
- II. if Delayed Redemption on Occurrence of Custom Index Adjustment Event is specified as being applicable in the applicable Final Terms, the Calculation Agent shall calculate the fair market value of each Security taking into account the Custom Index Adjustment Event (the "Calculated Custom Index Adjustment Event Amount") as soon as practicable following the occurrence of the Custom Index Adjustment Event (the "Calculated Custom Index Adjustment Event Amount Determination Date") and on the Redemption Date shall redeem each Security at an amount calculated by the Calculation Agent equal to the Calculated Custom Index Adjustment Event Amount plus interest accrued from and including the Calculated Custom Index Adjustment Event Amount Determination Date to but excluding the Redemption Date at a rate equal to the Issuer's funding cost at such time; or
- (F) in the case of a Custom Index Modification which occurs in respect of a Custom Index in the Basket on the last Valuation Date, last Averaging Date or last Observation Date only, the Calculation Agent may elect to calculate the level of such Custom Index, using in lieu of the published level for the Custom Index as of the Valuation Date, Averaging Date or Observation

Date, as the case may be, the level of the Custom Index as of that date determined by the Calculation Agent in accordance with the formula for and method of calculating the Custom Index last in effect prior to the Custom Index Modification but using only those components that comprised the Custom Index prior to the Custom Index Modification.

### 6.3 **Notice**

The Calculation Agent shall, as soon as practicable, notify the relevant Security Agent of any determination made by it pursuant to Index Condition 6.2 above and the action proposed to be taken in relation thereto and such Security Agent shall make available for inspection by Holders copies of any such determinations.

### 7. Correction of Custom Index

With the exception of any corrections published after the day which is three Scheduled Custom Index Business Days prior to the due date for any payment under the Securities calculated by reference to the level of a Custom Index, if the level of the Custom Index published on a given day and used or to be used by the Calculation Agent to make any determination under the Securities, is subsequently corrected and the correction published by the relevant Index Sponsor within the number of days equal to the Custom Index Correction Period of the original publication, the level to be used shall be the level of the Custom Index as so corrected. Corrections published after the day which is three Scheduled Custom Index Business Days prior to a due date for payment under the Securities calculated by reference to the level of the Custom Index will be disregarded by the Calculation Agent for the purposes of determining the relevant amount to be paid.

# 8. Definitions relating to Custom Indices

"Averaging Date" means the dates specified as such in the applicable Final Terms or, if any such day is not a Scheduled Custom Index Business Day, the immediately succeeding Scheduled Custom Index Business Day unless, in the opinion of the Calculation Agent, such day is a Disrupted Day, in which case the provisions of Index Condition 6.2 (Modification and Cessation of Calculation of a Custom Index and Custom Index Disruption) shall apply;

"Banking Day" means any week day except for 25 December and 1 January in any year;

"Basket" and "Basket of Custom Indices" means a basket comprised of two or more Custom Indices;

"Closing Level" means, in respect of a Custom Index and a Customs Index Business Day, the level of such Custom Index published by the Index Sponsor in respect of such day as determined by the Calculation Agent, subject as provided in Condition 6 (Adjustments to a Custom Index and Custom Index Disruption);

"Custom Index" or "Custom Indices" mean, subject to adjustment in accordance with this Annex 2, any index or indices specified as such in the applicable Final Terms;

"Custom Index Business Day" means either (a) in the case of a single Index, Custom Index Business Day (Single Index Basis) or (b) in the case of a Basket of Indices, Custom Index Business Day (All Indices Basis) or Custom Index Business Day (Per Index Basis), in each case as specified in the applicable Final Terms, provided that if no such specification is made in the applicable Final Terms, Custom Index Business Day (All Indices Basis) shall apply;

"Custom Index Business Day (All Indices Basis)" means any Scheduled Custom Index Business Day in respect of which (a) the level of the Custom Index is calculated and made available and (b) it is a Custom Index Trading Day in respect of all Indices in the Basket;

"Custom Index Business Day (Per Index Basis)" means, in respect of an Index, any Scheduled Custom Index Business Day in respect of which (a) the level of the Custom Index is calculated and made available and (b) it is Custom Index Trading Day;

"Custom Index Business Day (Single Index Basis)" means any Scheduled Custom Index Business Day on which (a) the level of the Custom Index is calculated and made available and (b) it is a Custom Index Trading Day;

"Custom Index Correction Period" means the period specified in the applicable Final Terms or if none is so specified, ten (10) Scheduled Custom Index Business Days following the date on which the original level was calculated and made available by the Index Sponsor and being the date after which all corrections to the level of the Custom Index shall be disregarded for the purposes of any calculations to be made using the level of the Custom Index;

"Custom Index Trading Day" means, in respect of a Custom Index, any day with respect to which the Issuer and/or any of its Affiliates determines in good faith and in a commercially reasonable manner it is able to acquire, establish, re-establish, substitute, maintain, unwind or dispose of any asset it deems necessary to hedge its obligations in respect of such Custom Index under the Securities;

"**Disrupted Day**" means any Scheduled Custom Index Business Day on which a Custom Index Disruption has occurred or is continuing in the sole and absolute discretion of the Calculation Agent;

"Index Sponsor" means, in relation to a Custom Index, the corporation or other entity that (a) is responsible for setting and reviewing the rules and procedures and the methods of calculation and adjustments, if any, related to such Custom Index and (b) ensures the calculation and publication of the level of such Custom Index on a regular basis (directly or through an agent) in accordance with the rules of the Custom Index, which as of the Issue Date of the Securities is the index sponsor specified for such Custom Index in the applicable Final Terms;

"Intraday Level" means, in respect of a Custom Index and any time on a Custom Index Business Day, the level of such Custom Index published by the Index Sponsor in respect of such time or such day as determined by the Calculation Agent, subject as provided in Index Condition 6 (Adjustments to a Custom Index and Custom Index Disruption);

"Observation Dates" means the dates specified as such in the applicable Final Terms or, if any such day is not a Scheduled Custom Index Business Day, the immediately succeeding Scheduled Custom Index Business Day unless, in the opinion of the Calculation Agent, such day is a Disrupted Day, in which case the provisions of Index Condition 6.2 (Modification and Cessation of Calculation of a Custom Index and Custom Index Disruption) below shall apply;

"**Observation Period**" means the period specified as the Observation Period in the applicable Final Terms;

"Scheduled Custom Index Business Day" means either (a) in the case of a single Index, Scheduled Custom Index Business Day (Single Index Basis) or (b) in the case of a Basket of Custom Indices, Scheduled Custom Index Business Day (All Indices Basis) or Scheduled Custom Index Business Day (Per Index Basis), in each case as specified in the applicable Final Terms, provided that if no such

specification is made in the applicable Final Terms, Scheduled Custom Index Business Day (All Indices Basis) shall apply;

"Scheduled Custom Index Business Day (All Indices Basis)" means any Banking Day (a) in respect of which the level of the Custom Index is scheduled to be calculated and made available and (b) that is a Custom Index Trading Day in respect of all Custom Indices in the Basket of Custom Indices;

"Scheduled Custom Index Business Day (Per Index Basis)" means in respect of an Index, any Banking Day (a) on which the level of the Custom Index is scheduled to be calculated and made available and (b) that is a Custom Index Trading Day;

"Scheduled Custom Index Business Day (Single Index Basis)" means any Banking Day on which (a) the level of the Custom Index is scheduled to be calculated and made available and (b) that is a Custom Index Trading Day;

"Settlement Price" means, unless otherwise stated in the applicable Final Terms, in relation to each Cash Settled Security, subject to the provisions of this Annex and as referred to in "Valuation Date" or "Averaging Date" or "Observation Date", as the case may be:

- (a) in the case of Index Securities relating to a Basket of Custom Indices and in respect of each Index comprising the Basket of Custom Indices, an amount (which shall be deemed to be a monetary value in the Index Currency) equal to the level for each such Custom Index as determined by the Calculation Agent or, if so specified in the applicable Final Terms, the level of each such Index determined by the Calculation Agent as set out in the applicable Final Terms at the Valuation Time on (a) if Averaging is not specified in the applicable Final Terms, any of the "Strike Date", "Knock-in Determination Day", "Knock-out Determination Day", "Observation Date" or the Valuation Date or (b) if Averaging is specified in the applicable Final Terms, an Averaging Date and, in either case, multiplied by the relevant Weighting; and
- (b) in the case of Index Securities relating to a single Index, an amount equal to the level of the Custom Index as published by the Index Sponsor as determined by the Calculation Agent or, if so specified in the applicable Final Terms, the level of the Index determined by the Calculation Agent as set out in the applicable Final Terms at the Valuation Time on (a) if Averaging is not specified in the applicable Final Terms, any of the "Strike Date", "Knock-in Determination Day", "Knock-out Determination Day", "Observation Date" or the Valuation Date or (b) if Averaging is specified in the applicable Final Terms, an Averaging Date;

"Specified Maximum Days of Disruption" means the number of days specified in the applicable Final Terms, or if not so specified, twenty (20) Scheduled Custom Index Business Days;

"Strike Date" means the date(s) specified as such in the applicable Final Terms or, if any such day is not a Scheduled Custom Index Business Day, the immediately succeeding Scheduled Custom Index Business Day unless, in the opinion of the Calculation Agent, such day is a Disrupted Day, in which case the provisions of Index Condition 6.2 (Modification and Cessation of Calculation of a Custom Index and Custom Index Disruption) above shall apply;

"Strike Price" means, subject as referred to in "Strike Date" above:

(a) in the case of Index Securities relating to a single Index, an amount equal to the level of the Index as published by the Index Sponsor as determined by the Calculation Agent or, if so specified in the applicable Final Terms, the level of the Custom Index determined by the

Calculation Agent as set out in the applicable Final Terms at the Valuation Time on the Strike Date; and

(b) in the case of Index Securities relating to a Basket of Custom Indices and in respect of each Custom Index comprising the Basket of Custom Indices, an amount equal to the level of each such Custom Index published by the relevant Index Sponsor, in each case as determined by the Calculation Agent or, if so specified in the applicable Final Terms, the level of such Custom Index determined by the Calculation Agent as set out in the applicable Final Terms at the Valuation Time on the Strike Date multiplied by the relevant Weighting.

"Valid Date" means a Scheduled Custom Index Business Day that is not a Disrupted Day and on which another Averaging Date or another Observation Date does not occur;

"Valuation Date" means, the date (in the case of Warrants), or the Interest Valuation Date and/or Automatic Early Redemption Valuation Date and/or Redemption Valuation Date (in the case of Certificates), as the case may be, specified in the applicable Final Terms or, if such day is not a Scheduled Custom Index Business Day, the immediately succeeding Scheduled Custom Index Business Day unless, in the opinion of the Calculation Agent, such day is a Disrupted Day, in which case the provisions of Index Condition 6.2 (Modification and Cessation of Calculation of a Custom Index and Custom Index Disruption) shall apply;

"Valuation Time" means, unless otherwise specified in the applicable Final Terms, the time by reference to which the Index Sponsor determines the level of the Index in its sole and absolute discretion.

# 9. Futures Price Valuation

9.1 If "Futures Price Valuation" is specified as applicable in relation to an Index in the applicable Final Terms, in respect of such Index, the following provisions shall apply to these Index Conditions:

"First Traded Price" means, in relation to each Cash Settled Security or, in the case of Warrants, if Units are specified in the applicable Final Terms, each Unit, as the case may be, subject to the provisions of this Annex 2:

- (a) in the case of Index Securities relating to a Basket of Indices and in respect of each Index comprising the Basket of Indices, an amount (which shall be deemed to be a monetary value in the same currency as the Exercise Price (in the case of Warrants) or the Index Currency (in the case of Certificates)) equal to the Actual First Traded Price of the relevant Current Exchange-traded Contract in respect of such Index as determined by the Calculation Agent on the relevant Exchange Business Day, multiplied by the relevant Weighting; and
- (b) in case of Index Securities relating to a single Index, an amount (which shall be deemed to be a monetary value in the same currency as the Exercise Price (in the case of Warrants) or the Index Currency (in the case of Certificates)) equal to the Actual First Traded Price of the relevant Current Exchange-traded Contract in respect of the Index as determined by the Calculation Agent on the relevant Exchange Business Day.

"Settlement Price" means, in relation to each Cash Settled Security or, in the case of Warrants, if Units are specified in the applicable Final Terms, each Unit, as the case may be, subject to the provisions of this Annex 2:

- (a) in the case of Index Securities relating to a Basket of Indices and in respect of each Index comprising the Basket of Indices, an amount (which shall be deemed to be a monetary value in the same currency as the Exercise Price (in the case of Warrants) or the Index Currency (in the case of Certificates)) equal to the Official Settlement Price of the relevant Current Exchange-traded Contract in respect of such Index as determined by the Calculation Agent on (i) if Averaging is not specified in the applicable Final Terms, the relevant Settlement Price Date or (ii) if Averaging is specified in the applicable Final Terms, an Averaging Date and, in either case, multiplied by the relevant Weighting; and
- (b) in the case of Index Securities relating to a single Index, an amount (which shall be deemed to be a monetary value in the same currency as the Exercise Price (in the case of Warrants) or the Index Currency (in the case of Certificates)) equal to the Official Settlement Price of the relevant Current Exchange-traded Contract in respect of the Index as determined by the Calculation Agent on (i) if Averaging is not specified in the applicable Final Terms, the relevant Settlement Price Date or (ii) if Averaging is specified in the applicable Final Terms, an Averaging Date.

For the purposes of determining whether a day is a Scheduled Trading Day where Futures Price Valuation applies in relation to any Index or (in the case of a Basket of Indices any constituent Index) any reference to such Index or constituent Index in the definition of Scheduled Trading Day will be deemed not to apply and instead a Scheduled Trading Day must be a day on which the Official Settlement Price or, if First Traded Price Applicable is specified in the applicable Final Terms, the Actual First Traded Price, as applicable, is published by the relevant Futures or Options Exchange in relation to each such Index to which Futures Price Valuation applies.

Where Futures Price Valuation applies in relation to any Index or (in the case of a Basket of Indices) any constituent Index, an Exchange Business Day must be a day on which the relevant Futures or Options Exchange in relation to each such Index is open for trading during their regular trading session(s), notwithstanding any such Futures or Options Exchange closing prior to its scheduled weekday closing time on such Exchange Business Day, without regard to after hours or any other trading outside of the regular trading session hours.

Notwithstanding the definition of the Valuation Date in the Index Condition 8, the Disrupted Day provisions in the Conditions and/or these Index Conditions will not apply in relation to any Index or (in the case of a Basket of Indices, any Index comprising the Basket) in respect of which Futures Price Valuation applies, unless there is a Non-Commencement or Discontinuance of the Exchange-traded Contract, in which case the Disrupted Day provisions will apply to the relevant Index or constituent Index.

### For these purposes:

"Actual First Traded Price" means the price at which the relevant Exchange-traded Contract is first traded on the relevant Futures or Options Exchange or its clearing house after 5:29:59 p.m. (Central European Time) as appearing first on the list of prices for such time published on the Relevant Futures or Options Exchange Website (as specified in the applicable Final Terms) or the Relevant FTP Screen Page (as specified in the applicable Final Terms), as applicable, or, if such Relevant Futures or Options Exchange Website or Relevant FTP Screen Page is not available, such replacement website or page as

the Calculation Agent shall select or, subject to Index Condition 9.4 (*Non-Commencement or Discontinuance of an Exchange-traded Contract*), if the Relevant Futures or Options Exchange Website Relevant FTP Screen Page is not available and the Calculation Agent determines that no replacement website or page exists or no such price is published after such time, the price determined by the Calculation Agent in good faith and in a commercially reasonable manner by reference to such sources as it considers appropriate.

"Current Exchange-traded Contract" means (a) if the Securities are not Rolling Futures Contract Securities, the Exchange-traded Contract and (b) if the Securities are Rolling Futures Contract Securities, the futures contract determined pursuant to Index Condition 9.2 (Rolling Futures Contract Securities) below.

"Exchange-traded Contract" means, in relation to an Index, the futures or options contract(s) specified as such for the Index in the applicable Final Terms, in each case, identified by reference to (a) the Index to which it relates, (b) the Futures or Options Exchange on which each such contract is traded and (c)(i) if the Securities are not Rolling Futures Contract Securities, the delivery or expiry month of such contract or (ii) if the Securities are Rolling Futures Contract Securities, the specified period of each such contract and the Futures Rollover Date.

"Futures or Options Exchange" means, in respect of an Index, the relevant exchange specified in the description of the Exchange-traded Contract for such Index in the applicable Final Terms.

# "Futures Rollover Date" means either:

- (a) the date specified as such in the applicable Final Terms; or
- (b) the date selected by the Calculation Agent in good faith and in a commercially reasonable manner within the period ("**Futures Rollover Period**") specified in the applicable Final Terms.

"Non-Commencement or Discontinuance of the Exchange-traded Contract" means there is no Official Settlement Price or, if is specified in the applicable Final Terms, the Actual First Traded Price, as applicable, as a result of the fact that trading in the Exchange-traded Contract never commences or is permanently discontinued at any time on or prior to Valuation Date, Observation Date, Averaging Date or other date for valuation or observation or other relevant date, as the case may be, of the relevant Index.

"Official Settlement Price" means the official daily settlement price (howsoever described under the rules of the relevant Futures or Options Exchange or its clearing house) of the relevant Exchange-traded Contract published by the relevant Futures or Options Exchange or its clearing house and as determined by the Calculation Agent.

# 9.2 Rolling Futures Contract Securities

If the applicable Final Terms specify that the Securities are "Rolling Futures Contract Securities", the Securities will be valued by reference to futures contracts relating to the Index that have delivery or expiry months that do not correspond with the term of the Securities. In such case, on or prior to the Issue Date, the Calculation Agent will select an Exchange-traded Contract and for each following day until the Futures Rollover Date such futures contract will be the Current Exchange-traded Contract. On each Futures Rollover Date the Calculation Agent will select another Exchange-traded Contract and such contract shall be the Current Exchange-traded Contract until the next occurring Futures Rollover Date. Notwithstanding the provisions of 9.3 (Adjustments to an Exchange-traded Contract) or 9.4

(Non-Commencement or Discontinuance of an Exchange-traded Contract) if on a Futures Rollover Date a Non-Commencement or Discontinuance of an Exchange-traded Contract occurs and it is impossible or materially impracticable for the Calculation Agent to select an Exchange-traded Contract and/or at such time hedge the Issuer's obligations in respect of the Securities then:

(a) in the case of Warrants, the Issuer may cancel the Warrants by giving notice to Holders in accordance with Condition 10. If the Warrants are so cancelled, the Issuer will pay an amount to each Holder in respect of each Warrant, or if Units are specified in the applicable Final Terms, each Unit being cancelled at an amount equal to the fair market value of a Warrant or a Unit, as the case may be, taking into account the Non-Commencement or Discontinuance of the Exchange-traded Contract, less, except if Unwind Costs is specified as not applicable in the applicable Final Terms, the cost to the Issuer and/or its Affiliates of unwinding any underlying related hedging arrangements, all as determined by the Calculation Agent in good faith and in a commercially reasonable manner. Payments will be made in such manner as shall be notified to the Holders in accordance with Condition 10; or

# (b) in the case of Certificates:

- (i) unless Delayed Redemption on Occurrence of Index Adjustment Event is specified as being applicable in the applicable Final Terms, the Issuer may redeem the Securities by giving notice to Holders in accordance with Condition 10. If the Securities are so redeemed the Issuer will pay an amount to each Holder in respect of each Security being redeemed at an amount equal to the fair market value of such Security taking into account the Non-Commencement or Discontinuance of the Exchange-traded Contract, less, except if Unwind Costs is specified as not applicable in the applicable Final Terms, the cost to the Issuer and/or its Affiliates of unwinding any underlying related hedging arrangements, all as determined by the Calculation Agent in good faith and in a commercially reasonable manner. Payments will be made in such manner as shall be notified to the Holders in accordance with Condition 10; or
- if Delayed Redemption on Occurrence of Index Adjustment Event is specified as being applicable in the applicable Final Terms, the Calculation Agent shall calculate the fair market value of each Security taking into account the Non-Commencement or Discontinuance of the Exchange-traded Contract (the "Calculated Contract Adjustment Amount") as soon as practicable following the occurrence of the Non-Commencement or Discontinuance of the Exchange-traded Contract (the "Calculated Contract Adjustment Amount Determination Date") and on the Redemption Date shall redeem each Security at an amount calculated by the Calculation Agent equal to (x) the Calculated Contract Adjustment Amount plus interest accrued from and including the Calculated Contract Adjustment Amount Determination Date to but excluding the Redemption Date at a rate equal to Issuer's funding cost at such time or (y) if Principal Protected Termination Amount is specified as being applicable in the applicable Final Terms and if greater, the Notional Amount.

# 9.3 Adjustments to an Exchange-traded Contract

Without duplication of Index Condition 3 (Adjustments to an Index) or Index Condition 4 (Correction of Index) (which shall govern in the event of a conflict), in the event that the terms of an Exchange-traded Contract are changed or modified by the Futures or Options Exchange, the Calculation Agent

shall make the appropriate adjustment, if any, to any of the Conditions and/or the applicable Final Terms to account for such change or modification.

# 9.4 Non-Commencement or Discontinuance of an Exchange-traded Contract

Where there is a Non-Commencement or Discontinuance of an Exchange-traded Contract, the Official Settlement Price or Actual First Traded Price, as applicable, for any Valuation Date, Observation Date, Averaging Date or any other relevant date for valuation or observation, as the case may be, of the relevant Index shall be deemed to be the level of the relevant Index at the close of the regular trading session on the relevant Exchange or, in the case of a Composite Index, the time at which the official closing level of the Index is calculated and published by the Index Sponsor, in each case on the Valuation Date, Observation Date, Averaging Date or other relevant date.

### 9.5 Correction of the Official Settlement Price or Actual First Traded Price

With the exception of any corrections published after the day which is three Business Days prior to the due date for any payment under the Securities, if the Official Settlement Price or Actual First Traded Price published on a given day and used or to be used by the Calculation Agent to make any determination under the Securities is subsequently corrected and the correction is published by the relevant Futures or Options Exchange, (a) in respect of a Composite Index, no later than five Business Days following the date of the original publication, or (b) in respect of an Index which is not a Composite Index, within the number of days equal to the Index Correction Period of the original publication, the Official Settlement Price or Actual First Traded Price, as applicable, to be used shall be the Official Settlement Price or Actual First Traded Price, as applicable, as so corrected. Corrections published after the day which is three Business Days prior to a due date for payment under the Securities will be disregarded by the Calculation Agent for the purposes of determining the relevant amount to be paid.

### ANNEX 3

# ADDITIONAL TERMS AND CONDITIONS FOR SHARE SECURITIES

If specified as applicable in the applicable Final Terms, the terms and conditions applicable to Securities specified in the applicable Final Terms as Share Securities shall comprise the terms and conditions of Securities (the "Conditions") and the additional Terms and Conditions for Share Securities set out below (the "Share Conditions"), in each case together with any other additional terms and conditions specified in the applicable Final Terms and subject to completion in the applicable Final Terms. In the event of any inconsistency between the Conditions and the Share Conditions, the Share Conditions shall prevail.

### 1. Definitions

"Basket Company" means each company specified as such in the applicable Final Terms and "Basket Companies" means all such companies;

"Basket of Shares" means (a) a basket composed of Shares of each Basket Company specified in the applicable Final Terms in the weightings or numbers of Shares of each Basket Company specified in the applicable Final Terms or (b) a Relative Performance Basket;

"Clearance System" means the principal domestic clearance system customarily used for settling trades in the relevant Share;

"Clearance System Days" means, in respect of a Clearance System, any day on which such Clearance System is (or, but for the occurrence of an event which results in the Clearance System being unable to clear the transfer of a relevant security would have been) open for the acceptance and execution of settlement instructions:

"Closing Price" means, in respect of a Share and a Scheduled Trading Day, the official closing price of such Share on such day as determined by the Calculation Agent, subject as provided in Share Condition 3 (Potential Adjustment Events) and Share Condition 4 (Extraordinary Events) (as amended where "GDR/ADR" is specified as applicable);

"Disrupted Day" means any Scheduled Trading Day on which a relevant Exchange or any Related Exchange fails to open for trading during its regular trading session or on which a Market Disruption Event has occurred;

"Early Closure" means the closure on any Exchange Business Day of the relevant Exchange(s) or any Related Exchange(s) prior to its Scheduled Closing Time unless such earlier closing time is announced by such Exchange(s) or such Related Exchange(s), as the case may be, at least one hour prior to the earlier of (a) the actual closing time for the regular trading session on such Exchange(s) or such Related Exchange(s) on such Exchange Business Day and (b) the submission deadline for orders to be entered into the Exchange or Related Exchange system for execution at the Valuation Time on such Exchange Business Day;

"Exchange" means, in respect of a Share, each exchange or quotation system specified as such for such Share in the applicable Final Terms, any successor to such exchange or quotation system or any substitute exchange or quotation system to which trading in the Share has temporarily relocated (provided that the Calculation Agent has determined that there is comparable liquidity relative to such Share on such temporary substitute exchange or quotation system as on the original Exchange);

"Exchange Business Day" means either (a) in the case of a single Share, Exchange Business Day (Single Share Basis) or (b) in the case of a Basket of Shares, (i) Exchange Business Day (All Shares Basis) or (ii) Exchange Business Day (Per Share Basis), in each case as specified in the applicable Final Terms, provided that, if no such specification is made in the applicable Final Terms, Exchange Business Day (Per Share Basis) shall apply;

"Exchange Business Day (All Shares Basis)" means, in respect of a Basket of Shares, any Scheduled Trading Day on which each Exchange and each Related Exchange, if any, are open for trading in respect of all Shares comprised in the Basket of Shares during their respective regular trading session(s) notwithstanding any such Exchange or Related Exchange closing prior to their Scheduled Closing Time;

"Exchange Business Day (Per Share Basis)" means, in respect of a Share, any Scheduled Trading Day on which the relevant Exchange and the relevant Related Exchange, if any, in respect of such Share are open for trading during their respective regular trading session(s), notwithstanding any such relevant Exchange or relevant Related Exchange closing prior to their Scheduled Closing Time;

"Exchange Business Day (Single Share Basis)" means any Scheduled Trading Day on which the relevant Exchange and the relevant Related Exchange, if any, are open for trading during their respective regular trading session(s), notwithstanding any such relevant Exchange or relevant Related Exchange closing prior to their Scheduled Closing Time;

"Exchange Disruption" means any event (other than an Early Closure) that disrupts or impairs (as determined by the Calculation Agent) the ability of market participants in general (a) to effect transactions in, or obtain market values for, the Share on the Exchange or (b) to effect transactions in, or obtain market values for, futures or options contracts on or relating to the Share on any relevant Related Exchange;

"Extraordinary Event Effective Date" means, in respect of an Extraordinary Event, the date on which such Extraordinary Event occurs, as determined by the Calculation Agent in good faith and in a commercially reasonable manner;

"Intraday Price" means, in respect of a Share and any time on a Scheduled Trading Day, the published or quoted price of such Share at such time on such day as determined by the Calculation Agent, subject as provided in Share Condition 3 (Potential Adjustment Events) and Share Condition 4 (Extraordinary Events) (as amended where "GDR/ADR" is specified as applicable);

"Protected Amount" means the amount specified as such in the applicable Final Terms.

"Related Exchange" means, in relation to a Share, each exchange or quotation system specified as such for such Share in the applicable Final Terms, any successor to such exchange or quotation system or any substitute exchange or quotation system to which trading in futures or options contracts relating to such Share has temporarily relocated (provided that the Calculation Agent has determined that there is comparable liquidity relative to the futures or options contracts relating to such Share on such temporary substitute exchange or quotation system as on the original Related Exchange), provided that where "All Exchanges" is specified as the Related Exchange in the applicable Final Terms, "Related Exchange" shall mean each exchange or quotation system where trading has a material effect (as determined by the Calculation Agent) on the overall market for futures or options contracts relating to such Share;

"Relative Performance Basket" means a basket composed of Shares of each Basket Company specified in the applicable Final Terms where no weighting shall be applicable and where the Cash

Settlement Amount shall be determined by reference to the Share which is either (a) the best performing, or (b) the worst performing, in each case as specified in the applicable Final Terms;

"Scheduled Trading Day" means either (a) in the case of a single Share, Scheduled Trading Day (Single Share Basis) or (b) in the case of a Basket of Shares, (i) Scheduled Trading Day (All Shares Basis) or (ii) Scheduled Trading Day (Per Share Basis), in each case as specified in the applicable Final Terms, provided that, if no such specification is made in the applicable Final Terms, Scheduled Trading Day (Per Share Basis) shall apply;

"Scheduled Trading Day (All Shares Basis)" means, in respect of a Basket of Shares, any day on which each Exchange and each Related Exchange are scheduled to be open for trading in respect of all Shares comprised in the Basket of Shares during their respective regular trading session(s);

"Scheduled Trading Day (Per Share Basis)" means, in respect of a Share, any day on which the relevant Exchange and the relevant Related Exchange in respect of such Share are scheduled to be open for trading during their respective regular trading session(s);

"Scheduled Trading Day (Single Share Basis)" means any day on which the relevant Exchange and the relevant Related Exchange are scheduled to be open for trading during their respective regular trading session(s);

"Settlement Cycle" means in respect of a Share, the period of Clearance System Days following a trade in the Share on the Exchange in which settlement will customarily occur according to the rules of such Exchange;

"Settlement Price" means, in relation to each Cash Settled Security, or, in the case of Warrants, if Units are specified in the applicable Final Terms, each Unit, as the case may be, subject to the provisions of this Annex 3 and as referred to in "Strike Date", "Averaging Date", "Observation Date" or "Valuation Date", as the case may be:

in the case of Share Securities relating to a Basket of Shares and in respect of each Share (a) comprising the Basket of Shares, an amount equal to the official closing price, as specified in the applicable Final Terms, (or the price at the Valuation Time on the relevant Settlement Price Date or an Averaging Date, as the case may be, if so specified in the applicable Final Terms) quoted on the relevant Exchange for such Share on (i) if Averaging is not specified in the applicable Final Terms, the relevant Settlement Price Date or (ii) if Averaging is specified in the applicable Final Terms, an Averaging Date, or, other than in the case of ETS 2300 Certificates, if in the opinion of the Calculation Agent, any such official closing price (or the price at the Valuation Time on the relevant Settlement Price Date or such Averaging Date, as the case may be, if so specified in the applicable Final Terms) cannot be so determined and the relevant Settlement Price Date or Averaging Date, as the case may be, is not a Disrupted Day, an amount determined by the Calculation Agent to be equal to the arithmetic mean of the closing fair market buying price (or the fair market buying price at the Valuation Time on the relevant Settlement Price Date or such Averaging Date, as the case may be, if so specified in the applicable Final Terms) and the closing fair market selling price (or the fair market selling price at the Valuation Time on the relevant Settlement Price Date or such Averaging Date, as the case may be, if so specified in the applicable Final Terms) for such Share whose official closing price (or the price at the Valuation Time on the relevant Settlement Price Date or such Averaging Date, as the case may be, if so specified in the applicable Final Terms) cannot be determined based, at the Calculation Agent's discretion, either on the arithmetic mean of the foregoing prices or middle market quotations provided to it by two or more financial

institutions (as selected by the Calculation Agent) engaged in the trading of such Share or on such other factors as the Calculation Agent shall decide), multiplied by the relevant Weighting, such value to be converted, if so specified in the applicable Final Terms, into the Settlement Currency at the Exchange Rate, all as determined by or on behalf of the Calculation Agent; and

(b) in the case of Share Securities relating to a single Share, an amount equal to the official closing price, as specified in the applicable Final Terms, (or the price at the Valuation Time on the relevant Settlement Price Date or an Averaging Date, as the case may be, if so specified in the applicable Final Terms) quoted on the relevant Exchange for such Share on (i) if Averaging is not specified in the applicable Final Terms, the relevant Settlement Price Date or (ii) if Averaging is specified in the applicable Final Terms, an Averaging Date, or other than in the case of ETS 2300 Certificates, if, in the opinion of the Calculation Agent, any such official closing price (or the price at the Valuation Time on the relevant Settlement Price Date or such Averaging Date, as the case may be, if so specified in the applicable Final Terms) cannot be so determined and the relevant Settlement Price Date or Averaging Date, as the case may be, is not a Disrupted Day, an amount determined by the Calculation Agent to be equal to the arithmetic mean of the closing fair market buying price (or the fair market buying price at the Valuation Time on the relevant Settlement Price Date or such Averaging Date, as the case may be, if so specified in the applicable Final Terms) and the closing fair market selling price (or the fair market selling price at the Valuation Time on the relevant Settlement Price Date or such Averaging Date, as the case may be, if so specified in the applicable Final Terms) for the Share based, at the Calculation Agent's discretion, either on the arithmetic mean of the foregoing prices or middle market quotations provided to it by two or more financial institutions (as selected by the Calculation Agent) engaged in the trading of the Share or on such other factors as the Calculation Agent shall decide), such amount to be converted, if so specified in the applicable Final Terms, into the Settlement Currency at the Exchange Rate and such converted amount to be the Settlement Price, all as determined by or on behalf of the Calculation Agent;

"Settlement Price Date" means the Strike Date, an Observation Date or the Valuation Date or if the Securities are ETS 2300 Certificates, an Exchange Business Day and the Valuation Date, as the case may be;

"Shares" and "Share" mean, subject to adjustment in accordance with this Annex 3, in the case of an issue of Securities relating to a Basket of Shares, each share and, in the case of an issue of Securities relating to a single Share, the share, specified in the applicable Final Terms and related expressions shall be construed accordingly;

"Share Company" means, in the case of an issue of Securities relating to a single Share, the company that has issued such Share;

"Share Correction Period" means (a) the period specified in the applicable Final Terms, or (b) if none is so specified, one Settlement Cycle; and

"Trading Disruption" means any suspension of or limitation imposed on trading by the relevant Exchange or Related Exchange or otherwise and whether by reason of movements in price exceeding limits permitted by the relevant Exchange or any Related Exchange or otherwise (a) relating to the Share on the Exchange; or (b) in futures or options contracts relating to the Share on any relevant Related Exchange.

# 2. Market Disruption

"Market Disruption Event" means, in relation to Securities relating to a single Share or a Basket of Shares, in respect of a Share, the occurrence or existence of (a) a Trading Disruption, (b) an Exchange Disruption, which in either case the Calculation Agent determines is material, at any time during the one hour period that ends at the relevant Valuation Time, or (c) an Early Closure.

The Calculation Agent shall give notice as soon as practicable to the Holders in accordance with Condition 10, of the occurrence of a Disrupted Day on any day that, but for the occurrence of a Disrupted Day, would have been the Strike Date, an Averaging Date, an Observation Date, the Automatic Early Redemption Valuation Date or a Valuation Date as the case may be.

# 3. Potential Adjustment Events

"Potential Adjustment Event" means any of the following:

- a subdivision, consolidation or reclassification of relevant Shares (unless resulting in a Merger Event) or a free distribution or dividend of any such Shares to existing holders by way of bonus, capitalisation or similar issue;
- (b) a distribution, issue or dividend to existing holders of the relevant Shares of (i) such Shares or (ii) other share capital or securities granting the right to payment of dividends and/or the proceeds of liquidation of the Basket Company or Share Company, as the case may be, equally or proportionately with such payments to holders of such Shares or (iii) share capital or other securities of another issuer acquired or owned (directly or indirectly) by the Basket Company or Share Company, as the case may be, as a result of a spin-off or other similar transaction or (iv) any other type of securities, rights or warrants or other assets, in any case for payment (in cash or in other consideration) at less than the prevailing market price as determined by the Calculation Agent and/or a distribution in respect of the Underlying Shares of property other than cash, shares or rights relating to any Underlying Shares to the holder of the Underlying Shares;
- (c) an extraordinary dividend as determined by the Calculation Agent;
- (d) a call by a Basket Company or Share Company, as the case may be, in respect of relevant Shares that are not fully paid;
- (e) a repurchase by the Basket Company or its subsidiaries or Share Company or its subsidiaries, as the case may be, of relevant Shares whether out of profits or capital and whether the consideration for such repurchase is cash, securities or otherwise;
- (f) in respect of a Basket Company or Share Company, as the case may be, an event that results in any shareholder rights being distributed or becoming separated from shares of common stock or other shares of the capital stock of such Basket Company or Share Company, as the case may be, pursuant to a shareholder rights plan or arrangement directed against hostile takeovers that provides upon the occurrence of certain events for a distribution of preferred stock, warrants, debt instruments or stock rights at a price below their market value as determined by the Calculation Agent, provided that any adjustment effected as a result of such an event shall be readjusted upon any redemption of such rights; or
- (g) any other event that may have, in the opinion of the Calculation Agent, a diluting or concentrative effect on the theoretical value of the relevant Shares.

"Potential Adjustment Event Effective Date" means, in respect of a Potential Adjustment Event, the date on which such Potential Adjustment Event is announced by the relevant Basket Company or Share Company, as the case may be, as determined by the Calculation Agent in good faith and in a commercially reasonable manner.

Following the declaration by the Basket Company or Share Company, as the case may be, of the terms of any Potential Adjustment Event, the Calculation Agent will, in good faith and in a commercially reasonable manner, determine whether such Potential Adjustment Event has a diluting or concentrative effect on the theoretical value of the Shares and, if so, will (a) make the corresponding adjustment, if any, to any one or more of any Relevant Asset and/or the Entitlement (where the Securities are Physical Delivery Securities) and/or the Exercise Price (in the case of Warrants) and/or the Weighting and/or any of the other terms of these Terms and Conditions and/or the applicable Final Terms as the Calculation Agent acting in good faith and in a commercially reasonable manner determines appropriate to account for that diluting or concentrative effect (provided that no adjustments will be made to account solely for changes in volatility, expected dividends, stock loan rate or liquidity relative to the relevant Share) and (b) determine the effective date of that adjustment. The Calculation Agent may, but need not, determine the appropriate adjustment by reference to the adjustment in respect of such Potential Adjustment Event made by an options exchange to options on the Shares traded on that options exchange.

Upon the making of any such adjustment by the Calculation Agent, the Calculation Agent shall give notice as soon as practicable to the Holders in accordance with Condition 10, stating the adjustment to any Relevant Asset and/or the Entitlement (where the Securities are Physical Delivery Securities) and/or the Exercise Price (in the case of Warrants) and/or the Weighting and/or any of the other terms of these Terms and Conditions and/or the applicable Final Terms and giving brief details of the Potential Adjustment Event and the Potential Adjustment Event Effective Date.

# 4. Extraordinary Events

4.1 The occurrence of any of De-Listing, Insolvency, Merger Event, Nationalisation, Tender Offer (unless Tender Offer is specified as not applicable in the applicable Final Terms), Conversion Event, or, if specified as applicable in the applicable Final Terms, Illiquidity, Listing Change or Listing Suspension, as the case may be, shall be deemed to be an "Extraordinary Event", the consequences of which are set forth in Share Condition 4.2:

"De-Listing" means, in respect of any relevant Shares, the Exchange announces that pursuant to the rules of such Exchange, such Shares cease (or will cease) to be listed, traded or publicly quoted on the Exchange for any reason (other than a Merger Event or Tender Offer) and are not immediately relisted, re-traded or re-quoted on (a) where the Exchange is located in the United States, any of the New York Stock Exchange, the American Stock Exchange or the NASDAQ National Market System (or their respective successors) or (b) a comparable exchange or quotation system located in the same country as the Exchange (or, where the Exchange is within the European Union, in a member state of the European Union).

"Illiquidity" means, in respect of Share Securities relating to a Basket of Shares, that, in the determination of the Calculation Agent, during any period of five consecutive Scheduled Trading Days falling after the Issue Date (the "Relevant Period"), (a) the difference between the bid prices and the ask prices in respect of a Share during the Relevant Period is greater than 1 per cent. (on average), and/or (b) the average purchase price or the average selling price, determined by the Calculation Agent from the order book of the relevant Share on the relevant Exchange during the Relevant Period, in relation to the purchase or sale of Shares with a value equal to or greater than EUR 10,000.00, is

greater than MID plus 1 per cent. (in relation to a purchase of Shares) or lower than the MID minus 1 per cent. (in relation to a sale of Shares). For these purposes, "**MID**" means an amount equal to (i) the sum of the bid price and the ask price, in each case for the relevant Share at the relevant time, (ii) divided by two.

"Insolvency" means that by reason of the voluntary or involuntary liquidation, bankruptcy, insolvency, dissolution or winding-up of or any analogous proceeding affecting the Basket Company or Share Company, as the case may be, (a) all the Shares of that Basket Company or Share Company, as the case may be, are required to be transferred to a trustee, liquidator or other similar official or (b) holders of the Shares of that Basket Company or Share Company, as the case may be, become legally prohibited from transferring them.

"Listing Change" means, in respect of any relevant Shares, that such Shares cease (or will cease) to be listed, traded or publicly quoted on the listing compartment or the relevant market of the Exchange on which such Shares were listed, traded or publicly quoted on the Issue Date of the relevant Securities, for any reason (other than a Merger Event or Tender Event).

"Listing Suspension" means, in respect of any relevant Shares, that the listing of such Shares on the Exchange has been suspended.

"Merger Event" means, in respect of any relevant Shares, any:

- (a) reclassification or change of such Shares that results in a transfer of or an irrevocable commitment to transfer all of such Shares outstanding to another entity or person,
- (b) consolidation, amalgamation, merger or binding share exchange of a Basket Company or Share Company, as the case may be, with or into another entity or person (other than a consolidation, amalgamation, merger or binding share exchange in which such Basket Company or Share Company, as the case may be, is the continuing entity and which does not result in a reclassification or change of all of such Shares outstanding),
- (c) takeover offer, tender offer, exchange offer, solicitation, proposal or other event by any entity or person to purchase or otherwise obtain 100 per cent. of the outstanding Shares of the Basket Company or Share Company, as the case may be, that results in a transfer of or an irrevocable commitment to transfer all such Shares (other than such Shares owned or controlled by such other entity or person), or
- (d) consolidation, amalgamation, merger or binding share exchange of the Basket Company or its subsidiaries or the Share Company or its subsidiaries, as the case may be, with or into another entity in which the Basket Company or Share Company, as the case may be, is the continuing entity and which does not result in a reclassification or change of all such Shares outstanding but results in the outstanding Shares (other than Shares owned or controlled by such other entity) immediately prior to such event collectively representing less than 50 per cent. of the outstanding Shares immediately following such event,

in each case if the relevant Extraordinary Event Effective Date is on or before (i) in the case of Cash Settled Securities, the last occurring Valuation Date or where Averaging is specified in the applicable Final Terms, the final Averaging Date in respect of the relevant Security or (ii) in the case of Physical Delivery Securities, the relevant Settlement Date (in the case of Warrants) or Redemption Date (in the case of Certificates).

"Nationalisation" means that all the Shares or all or substantially all the assets of the Basket Company or Share Company, as the case may be, are nationalised, expropriated or are otherwise transferred to any governmental agency, authority, entity or instrumentality thereof.

"Tender Offer" means a takeover offer, tender offer, exchange offer, solicitation, proposal or other event by any entity or person that results in such entity or person purchasing, or otherwise obtaining or having the right to obtain, by conversion or other means, greater than 50 per cent. and less than 100 per cent. of the outstanding voting shares of the Basket Company or Share Company, as the case may be, as determined by the Calculation Agent, based upon the making of filings with governmental or self-regulatory agencies or such other information as the Calculation Agent deems relevant.

4.2 Consequences of the occurrence of an Extraordinary Event:

If an Extraordinary Event occurs in relation to a Share, the Issuer acting in good faith and in a commercially reasonable manner may take the action described in (a), (b), (c) (in the case of Warrants), (d) (in the case of Certificates) or (e) (in each case, if applicable) or, in the case of Securities relating to a Basket of Shares (f) below:

- (a) require the Calculation Agent to determine in good faith and in a commercially reasonable manner the appropriate adjustment, if any, to be made to any one or more of any Relevant Asset and/or the Entitlement (in each case where the Securities are Physical Delivery Securities) and/or the Exercise Price (in the case of Warrants) and/or the Weighting and/or any of the other terms of these Terms and Conditions and/or the applicable Final Terms to account for the relevant Extraordinary Event and determine the effective date of that adjustment. The relevant adjustments may include, without limitation, adjustments to account for changes in volatility, expected dividends, stock loan rate or liquidity relevant to the Shares or to the Securities. The Calculation Agent may (but need not) determine the appropriate adjustment by reference to the adjustment in respect of the relevant Extraordinary Event made by any options exchange to options on the Shares traded on that options exchange. In addition, in relation to a Basket of Shares, the Calculation Agent may adjust the Basket of Shares in accordance with the provisions of subparagraph (f) below;
- (b) in the case of Share Securities relating to a Basket of Shares, cancel (in the case of Warrants) or redeem (in the case of Certificates) in part by giving notice to Holders in accordance with Condition 10. If the Securities are so cancelled or redeemed, as the case may be, in part the portion (the "Settled Amount") of each Security, or, in the case of Warrants, if Units are specified in the applicable Final Terms, each Unit, as the case may be, representing the affected Share(s) shall be cancelled or redeemed, as the case may be, and the Issuer will:
  - (i) pay to each Holder in respect of each Security or Unit, as the case may be, held by him an amount equal to the fair market value of the Settled Amount taking into account the relevant Extraordinary Event, less, except if Unwind Costs is specified as not applicable in the applicable Final Terms, the cost to the Issuer and/or its Affiliates of unwinding any underlying related hedging arrangements, all as determined by the Calculation Agent in good faith and in a commercially reasonable manner; and
  - (ii) require the Calculation Agent to determine in good faith and in a commercially reasonable manner the appropriate adjustment, if any, to be made to any one or more of any Relevant Asset and/or the Entitlement (in each case where the Securities are Physical Delivery Securities) and/or the Exercise Price (in the case of Warrants)

and/or the Weighting and/or any of the other terms of these Terms and Conditions and/or the applicable Final Terms to account for such cancellation or redemption, as the case may be, in part.

For the avoidance of doubt the remaining part of each Security or Unit, as the case may be, after such cancellation or redemption, as the case may be, and adjustment shall remain outstanding with full force and effect. Payments will be made in such manner as shall be notified to the Holders in accordance with Condition 10;

- (c) in the case of Warrants, on giving notice to Holders in accordance with Condition 10, cancel all but not some only of the Warrants, or if Units are specified in the applicable Final Terms, Units, as the case may be, by payment of an amount equal to the fair market value of a Warrant or Unit, as the case may be, taking into account the relevant Extraordinary Event, less, except if Unwind Costs is specified as not applicable in the applicable Final Terms, the cost to the Issuer and/or its Affiliates of unwinding any underlying related hedging arrangements, plus if already paid, the Exercise Price, all as determined by the Calculation Agent in good faith and in a commercially reasonable manner. Payments will be made in such manner as shall be notified to the Holders in accordance with Condition 10;
- (d) in the case of Certificates;
  - (i) unless Delayed Redemption on Occurrence of an Extraordinary Event is specified as being applicable in the applicable Final Terms, on giving notice to Holders in accordance with Condition 10 redeem all but not some only of the Securities at the amount equal to the fair market value of such Security taking into account the relevant Extraordinary Event, less, except if Unwind Costs is specified as not applicable in the applicable Final Terms, the cost to the Issuer and/or its Affiliates of unwinding any underlying related hedging arrangements, all as determined by the Calculation Agent in good faith and in a commercially reasonable manner. Payments will be made in such manner as shall be notified to the Holders in accordance with Condition 10; or
  - if Delayed Redemption on Occurrence of an Extraordinary Event is specified as being applicable in the applicable Final Terms, the Calculation Agent shall calculate the fair market value of such Security, taking into account the relevant Extraordinary Event (the "Calculated Extraordinary Event Amount") as soon as practicable following the occurrence of the relevant Extraordinary Event (the "Calculated Extraordinary Event Amount Determination Date") and on the Redemption Date shall redeem each Security at an amount calculated by the Calculation Agent equal to (x) the Calculated Extraordinary Event Amount plus interest accrued from and including the Calculated Extraordinary Event Amount Determination Date to but excluding the Redemption Date at a rate equal to Issuer's funding cost at such time or (y) if Principal Protected Termination Amount is specified as applicable in the applicable Final Terms and if greater, the Protected Amount (specified in the applicable Final Terms); or
- (e) following such adjustment to the settlement terms of options on the Shares traded on such exchange(s) or quotation system(s) as the Issuer acting in good faith and in a commercially reasonable manner shall select (the "Options Exchange"), require the Calculation Agent to make a corresponding adjustment to any one or more of any Relevant Asset and/or the Entitlement (in each case where the Securities are Physical Delivery Securities) and/or the

Exercise Price (in the case of Warrants) and/or the Weighting and/or any of the other terms of these Terms and Conditions and/or the applicable Final Terms, which adjustment will be effective as of the date determined by the Calculation Agent to be the effective date of the corresponding adjustment made by the Options Exchange. If options on the Shares are not traded on the Options Exchange, the Calculation Agent will make such adjustment, if any, to any one or more of any Relevant Asset and/or the Entitlement (in each case where the Securities are Physical Delivery Securities) and/or the Exercise Price (in the case of Warrants) and/or the Weighting and/or any of the other terms of these Terms and Conditions and/or the applicable Final Terms as the Calculation Agent acting in good faith and in a commercially reasonable manner determines appropriate, with reference to the rules and precedents (if any) set by the Options Exchange to account for the relevant Extraordinary Event, that in the determination of the Calculation Agent would have given rise to an adjustment by the Options Exchange if such options were so traded; or

(f) on or after the relevant Extraordinary Event Effective Date, the Calculation Agent may adjust the Basket of Shares to include a Share selected by it in accordance with the criteria for Share selection set out below (each, a "Substitute Share") for each Share (each, an "Affected Share") of each Basket Company (each, an "Affected Basket Company") which is affected by such Extraordinary Event and the Substitute Share will be deemed to be a "Share" and the Issuer of such shares a "Basket Company" for the purposes of the Securities, and the Calculation Agent will make such adjustment, if any, to any one or more of any Relevant Asset and/or the Entitlement (in each case where the Securities are Physical Delivery Securities) and/or the Exercise Price (in the case of Warrants) and/or the Weighting and/or any of the other terms of these Terms and Conditions and/or the applicable Final Terms as the Calculation Agent acting in good faith and in a commercially reasonable manner determines appropriate, provided that (i) in the case of Certificates, in the event that any amount payable under the Securities was to be determined by reference to the Initial Price of the Affected Share, the Initial Price of each Substitute Share will be determined by the Calculation Agent in accordance with the following formula, and (ii) in the case of Warrants, the Exercise Price will be determined by the Calculation Agent in accordance with the following formula:

Initial Price (in the case of Notes or Certificat es)/Exerci se Price (in the case of Warrants) =  $A \times (B/C)$ 

# where:

"A" is the official closing price of the relevant Substitute Share on the relevant Exchange on the Substitution Date;

"B" is, in the case of Warrants, the Exercise Price, or, in the case of Certificates, the Initial Price of the relevant Affected Share; and

"C" is the official closing price of the relevant Affected Share on the relevant Exchange on the Substitution Date.

Such substitution and the relevant adjustment to the Basket of Shares will be deemed to be effective as of the date selected by the Calculation Agent (the "Substitution Date") in good faith and in a commercially reasonable manner and specified in the notice referred to below which may, but need not, be the relevant Extraordinary Event Effective Date.

The Weighting of each Substitute Share in the Basket of Shares will be equal to the Weighting of the relevant Affected Share.

In order to be selected as a Substitute Share, the relevant share must satisfy the following criteria, in the sole and absolute discretion of the Calculation Agent:

- (i) where the relevant Extraordinary Event is a Merger Event or a Tender Offer and the relevant share is not already included in the Basket of Shares, the relevant share shall be an ordinary share of the entity or person (other than the Affected Basket Company) involved in the Merger Event or the making of the Tender Offer, that is, or that as of the relevant Extraordinary Event Effective Date is promptly scheduled to be, (A) publicly quoted, traded or listed on an exchange or quotation system located in the same country as the relevant Exchange (or, where the relevant Exchange is within the European Union, in any member state of the European Union) and (B) not subject to any currency exchange controls, trading restrictions or other trading limitations; or
- (ii) where the relevant Extraordinary Event is a Merger Event or a Tender Offer and a share would otherwise satisfy the criteria set out in paragraph (i) above, but such share is already included in the Basket of Shares, or in the case of an Extraordinary Event other than a Merger Event or a Tender Offer:
  - (A) the Issuer of the share shall belong to the same economic sector as the Affected Basket Company; and
  - (B) the Issuer of the share shall have a comparable market capitalisation, international standing and exposure as the Affected Basket Company.

Upon the occurrence of an Extraordinary Event, if the Calculation Agent determines that an adjustment in accordance with the above provisions is necessary it shall notify the Issuer thereof as soon as practicable, and the Issuer shall give notice as soon as practicable to the Holders in accordance with Condition 10, stating the occurrence of the Extraordinary Event, giving details thereof and the action proposed to be taken in relation thereto including, in the case of a Share Substitution, the identity of the Substitute Shares and the Substitution Date.

### 5. Correction of Share Price

With the exception of any corrections published after the day which is three Exchange Business Days prior to the due date for any payment under the Securities, if the price of the relevant Share published on a given day and used or to be used by the Calculation Agent to make any determination under the Securities is subsequently corrected and the correction is published by the relevant Exchange within the number of days equal to the Share Correction Period of the original publication, the price to be used shall be the price of the relevant Share as so corrected. Corrections published after the day which is three Exchange Business Days prior to a due date for payment under the Securities will be disregarded by the Calculation Agent for the purposes of determining the relevant amount.

# 6. Dividend Payment

If "Dividend Payment" is specified as being applicable in the applicable Final Terms, the following provisions shall apply to the Securities:

(a) In the event that on or after the Issue Date a Cash Dividend is paid by the Share Company or Basket Company, as the case may be, notwithstanding any provisions in these Terms and Conditions to the contrary, the Calculation Agent shall calculate (i) the relevant Distributed Amount and (ii) the relevant Dividend Date.

- As soon as practicable following the Dividend Date, the Issuer shall give notice (a "Cash Dividend Notice") to the Holders in accordance with Condition 10, of the Cash Dividend and the relevant Cash Dividend Payment Date and the Issuer, or failing which the Guarantor shall pay to each Holder on the Cash Dividend Payment Date an amount equal to the Cash Dividend Amount in respect of each Security held by him on the Cash Dividend Payment Date, provided that if the relevant Dividend Date has not occurred prior to the Actual Exercise Date (in the case of Warrants), the Redemption Date (in the case of Certificates), the Issuer shall not be obliged to pay such Cash Dividend Amount and the Issuer and/or the Guarantor (if applicable) shall have no further obligation in respect thereof.
- (c) The Cash Dividend Notice shall specify the manner in which the Cash Dividend Amount shall be paid to each Holder.

For the purposes of this Share Condition 6 the following definitions shall apply:

"Cash Dividend" means any cash dividend paid by the Share Company or Basket Company in respect of a Share:

"Cash Dividend Amount" means, in respect of a Security, an amount calculated by the Calculation Agent equal to the Distributed Amount less a *pro rata* share of Dividend Expenses, such amount to be converted into the Settlement Currency at an exchange rate determined by the Calculation Agent in good faith and in a commercially reasonable manner on or as soon as practicable after the Dividend Date;

"Cash Dividend Payment Date" means, in respect of a Cash Dividend, the date specified as such in the relevant Cash Dividend Notice;

"Distributed Amount" means, in respect of a Cash Dividend, the amount of such dividend paid by the Share Company in respect of a Share, as determined by the Calculation Agent in good faith and in a commercially reasonable manner;

"Dividend Date" means, in respect of a Cash Dividend, the date on which such Cash Dividend would be received by a holder of the Share as determined by the Calculation Agent in good faith and in a commercially reasonable manner; and

"Dividend Expenses" means all present, future or contingent withholding, capital gain, profit, transactional or business tax or other similar tax or duty (including stamp duty) and/or expenses (including any applicable depositary charges, transaction charges, issue, registration, transfer and/or other expenses) which the Calculation Agent determines have been or may be deducted and/or may arise or may have arisen in respect of the Cash Dividend and/or any payment of the Cash Dividend Amount in respect of the Securities.

### 7. GDR/ADR

Share Conditions 8 to 10 (inclusive) apply where "GDR/ADR" is specified as applicable in the applicable Final Terms.

# 8. Definitions relating to GDR/ADR

"ADR" means an American Depositary Receipt;

"Conversion Event" means any event which in the sole and absolute determination of the Calculation Agent results (or will result) in the GDRs and/or ADRs being converted into Underlying Shares or any other listed Securities of the issuer of the Underlying Shares;

"GDR" means a Global Depositary Receipt; and

"Underlying Shares" means the shares underlying an ADR or GDR, as the case may be.

# 9. General

Save where specifically provided under the Final Terms, all references in the Conditions and the Share Conditions to the "Shares" shall be deemed to be to the GDRs or ADRs, as applicable, and/or the Underlying Shares, references to the "Share Company" or "Basket Company", as applicable, shall be deemed to be to the issuer of the GDRs or ADRs, as the case may be, and the issuer of the Underlying Shares, and references to the "Exchange" shall be deemed to be to the exchange or quotation system on which the GDRs or ADRs, as the case may be, are listed and the exchange or quotation system on which the Underlying Shares are listed, and with such additional or alternative modifications as the Calculation Agent may consider necessary or otherwise desirable provided that any such amendment is not materially prejudicial to the holders of Securities.

# 10. Share Event

Upon the occurrence of a Share Event, the Issuer acting in good faith and in a commercially reasonable manner may take the action described in paragraphs (a), (b), (c) (in the case of Warrants), (d) (in the case of Certificates), (e) or (f), as applicable, of Share Condition 4.2. The Issuer shall give notice as soon as practicable to the Holders in accordance with Condition 10, stating the occurrence of the Share Event, giving details thereof and the action proposed to be taken in relation thereto.

"Share Event" means each of the following events:

- (a) written instructions have been given by the Issuer or a Qualified Investor to the depositary of the Underlying Shares to withdraw or surrender the Underlying Shares;
- (b) the termination of the deposit agreement in respect of the Underlying Shares.

If an event constitutes both a Share Event and an Additional Disruption Event, the Calculation Agent shall have absolute discretion to determine which of these events such event constitutes.

#### ANNEX 4

# ADDITIONAL TERMS AND CONDITIONS FOR DEBT SECURITIES

If specified as applicable in the applicable Final Terms, the terms and conditions applicable to Securities specified in the applicable Final Terms as Debt Securities shall comprise the terms and conditions of Securities (the "Conditions") and the additional Terms and Conditions for Debt Securities set out below (the "Debt Conditions"), in each case together with any other additional terms and conditions specified in the applicable Final Terms and subject to completion in the applicable Final Terms. In the event of any inconsistency between the Conditions, as applicable, and the Debt Conditions, the Debt Conditions shall prevail.

### 1. Settlement Price

"Settlement Price" means, unless otherwise stated in the applicable Final Terms, in relation to each Cash Settled Security, or in the case of Warrants, if Units are specified in the applicable Final Terms, each Unit, as the case may be, subject as referred to in "Averaging Date" or "Valuation Date":

- in the case of Debt Securities relating to a basket of Debt Instruments, an amount equal to the sum of the values calculated for each Debt Instrument as (x) the bid price for such Debt Instrument as determined by or on behalf of the Calculation Agent by reference to the bid price for such Debt Instrument appearing on the Relevant Screen Page at the Valuation Time on (a) if Averaging is not specified in the applicable Final Terms, the Valuation Date or (b) if Averaging is specified in the applicable Final Terms, an Averaging Date, or if such price is not available, the arithmetic mean of the bid prices for such Debt Instrument at the Valuation Time on such Averaging Date or the Valuation Date, as the case may be, as received by it from two or more market-makers (as selected by the Calculation Agent) in such Debt Instrument, such bid prices to be expressed as a percentage of the nominal amount of such Debt Instrument (y) multiplied by the product of the nominal amount of such Debt Instrument and the relevant Weighting; and
- (b) in the case of Debt Securities relating to a single Debt Instrument, an amount equal to (x) Reference Price for such Debt Instrument appearing on the Relevant Screen Page at the Valuation Time as determined by the Calculation Agent on (a) if Averaging is not specified in the applicable Final Terms, the Valuation Date or (b) if Averaging is specified in the applicable Final Terms, an Averaging Date, or if such price is not available, the arithmetic mean of the Reference Prices for such Debt Instrument at the Valuation Time on such Averaging Date or the Valuation Date, as the case may be, as received by it from two or more market-makers (as selected by the Calculation Agent) in such Debt Instrument, such bid prices to be expressed as a percentage of the nominal amount of the Debt Instrument (y) multiplied by the nominal amount of such Debt Instrument.

# 2. Exchange Business Day

"Exchange Business Day" means a day on which commercial banks and foreign exchange markets settle payments and are open for general business (including dealings in foreign exchange and foreign currency deposits) in the Exchange Business Day Centre(s) specified in the applicable Final Terms.

# 3. Market Disruption

"Market Disruption Event" shall mean, in respect of a Debt Instrument, the suspension of or limitation imposed on trading either on any exchange on which such Debt Instrument is traded or on

any exchange on which options contracts or futures contracts with respect to such Debt Instrument are traded if, in the determination of the Calculation Agent, such suspension or limitation is material.

The Issuer shall give notice as soon as practicable to the Holders in accordance with Condition 10, as applicable, that a Market Disruption Event has occurred.

# 4. Correction of Debt Instrument Price

With the exception of any corrections published after the day which is three Business Days prior to the due date for any payment under the Securities, if the price of the relevant Debt Instrument published on a given day and used or to be used by the Calculation Agent to make any determination under the Securities, is subsequently corrected and the correction published by the relevant exchange within the number of days equal to the Debt Instrument Correction Period of the original publication, the price to be used shall be the price of the relevant Debt Instrument as so corrected. Corrections published after the day which is three Exchange Business Days prior to a due date for payment under the Securities will be disregarded by the Calculation Agent for the purposes of determining the relevant amount to be paid.

# 5. Redemption or Cancellation of a Debt Instrument

Notwithstanding Condition 15, if on or prior to the last Averaging Date or the last Valuation Date, any Debt Instrument is redeemed (including any early redemption) or cancelled by the relevant Debt Instrument Issuer (a "**Debt Instrument Redemption Event**"), then, except as may be limited in the case of U.S. Securities:

in the case of Warrants, the Issuer may cancel the Warrants by giving notice to Holders in accordance with Condition 10. If the Warrants are so cancelled, the Issuer will pay an amount to each Holder in respect of each Warrant, or if Units are specified in the applicable Final Terms, each Unit being cancelled equal to the fair market value of a Warrant or a Unit, as the case may be, taking into account the Debt Instrument Redemption Event, less, except if Unwind Costs is specified as not applicable in the applicable Final Terms, the cost to the Issuer and/or its Affiliates of unwinding any underlying related hedging arrangements, all as determined by the Calculation Agent in good faith and in a commercially reasonable manner. Payments will be made in such manner as shall be notified to the Holders in accordance with Condition 10; or

### (b) in the case of Certificates:

(i) unless Delayed Redemption on Occurrence of Debt Instrument Redemption Event is specified as being applicable in the applicable Final Terms, the Issuer may redeem the Securities by giving notice to Holders in accordance with Condition 10, as applicable. If the Securities are so redeemed the Issuer will pay an amount to each Holder in respect of each Security being redeemed at an amount equal to the fair market value of such Security taking into account the Debt Instrument Redemption Event, less, except if Unwind Costs is specified as not applicable in the applicable Final Terms, the cost to the Issuer and/or its Affiliates of unwinding any underlying related hedging arrangements, all as determined by the Calculation Agent in good faith and in a commercially reasonable manner. Payments will be made in such manner as shall be notified to the Holders in accordance with Condition 10 as applicable; or

(ii) if Delayed Redemption on Occurrence of Debt Instrument Redemption Event is specified as being applicable in the applicable Final Terms, the Calculation Agent shall calculate the fair market value of each Security taking into account the Debt Instrument Redemption Event (the "Calculated Index Adjustment Amount") as soon as practicable following the occurrence of the Debt Instrument Redemption Event (the "Calculated Index Adjustment Amount Determination Date") and on the Redemption Date (in the case of Certificates) shall redeem each Security at an amount calculated by the Calculation Agent equal to (x) the Calculated Index Adjustment Amount plus interest accrued from and including the Calculated Index Adjustment Amount Determination Date to but excluding the Redemption Date or the Maturity Date, as the case may be, at a rate equal to Issuer's funding cost at such time or (y) if Principal Protected Termination Amount is specified as being applicable in the applicable Final Terms and if greater, the Protected Amount (specified in the applicable Final Terms) (in the case of a Certificate).

The Calculation Agent shall, as soon as practicable, notify the relevant Security Agent, of any determination made by it pursuant to this Debt Condition 5 and the action proposed to be taken in relation thereto and such Security Agent, as the case may be, shall make available for inspection by Holders copies of any such determinations.

# 6. Futures Price Valuation

If "Futures Price Valuation" is specified as applicable in the applicable Final Terms the following provisions shall apply to these Debt Conditions:

"Settlement Price" means an amount equal to the Daily Settlement Price of the relevant Current Exchange traded Contract as determined by the Calculation Agent on (i) if Averaging is not specified in the applicable Final Terms, the Valuation Date or (ii) if Averaging is specified in the applicable Final Terms, an Averaging Date.

For the purposes of determining whether a day is a Scheduled Trading Day where Futures Price Valuation applies, "Scheduled Trading Day" will be deemed to mean a day on which the Daily Settlement Price of the relevant Current Exchange-traded Contract is scheduled to be published by the relevant Futures or Options Exchange.

If Futures Price Valuation applies the Disrupted Day provisions in the Conditions and/or these Debt Conditions will not apply in relation to any Current Exchange-traded Contract.

For these purposes:

"Current Exchange-traded Contract" means (a) if the Securities are not Rolling Futures Contract Securities, the Exchange-traded Contract and (b) if the Securities are Rolling Futures Contract Securities, the futures contract determined pursuant to Debt Condition 7 (Rolling Futures Contract Securities) below.

"Daily Settlement Price" means the daily settlement price (howsoever described under the rules of the relevant Futures or Options Exchange or its clearing house) of the relevant Exchange-traded Contract published by the relevant Futures or Options Exchange or its clearing house and as determined by the Calculation Agent.

"Exchange-traded Contract" means the futures or options contract(s) specified as such in the applicable Final Terms, in each case, identified by reference to (a) the Synthetic Debt Instrument to

which it relates, (b) the Futures or Options Exchange on which each such contract is traded and (c)(i) if the Securities are not Rolling Futures Contract Securities, the delivery or expiry month of such contract or (ii) if the Securities are Rolling Futures Contract Securities, the specified period of each such contract and the Futures Rollover Date.

"**Futures or Options Exchange**" means the relevant exchange specified in the description of the Exchange traded Contract in the applicable Final Terms or any successor to such exchange.

### "Futures Rollover Date" means either:

- (a) the date specified as such in the applicable Final Terms; or
- (b) the date selected by the Calculation Agent in good faith and in a commercially reasonable manner within the period ("Futures Rollover Period") specified in the applicable Final Terms.

"Non-Commencement or Discontinuance of an Exchange-traded Contract" means there is no Daily Settlement Price as a result of the fact that trading in the Exchange-traded Contract never commences or is permanently discontinued at any time on or prior to the Valuation Date, Averaging Date or other date for valuation or observation or other relevant date, as the case may be, of the relevant Current Exchange-traded Contract.

Debt Condition 3 (Market Disruption), Debt Condition 4 (Correction of Debt Instrument Price) and Debt Condition 5 (Redemption or Cancellation of a Debt Instrument) will not apply if Futures Price Valuation applies.

If Futures Price Valuation applies, references in the Conditions, Payout Conditions and OET Certificate Conditions to a "Debt Instrument" or "Debt Instruments" are deemed to be references to a Current Exchange-traded Contract or "Current Exchange-traded Contracts", as applicable.

# 7. Rolling Futures Contract Securities

If the applicable Final Terms specify that the Securities are "Rolling Futures Contract Securities", the Securities will be valued by reference to futures contracts relating to the Synthetic Debt Instrument that have delivery or expiry months that do not correspond with the term of the Securities. In such case, on or prior to the Issue Date, the Calculation Agent will select an Exchange-traded Contract and for each following day until the Futures Rollover Date such futures contract will be the Current Exchange-traded Contract. On each Futures Rollover Date the Calculation Agent will select another Exchange-traded Contract and such contract shall be the Current Exchange-traded Contract until the next occurring Futures Rollover Date. Notwithstanding the provisions of Debt Condition 8 (Adjustments to an Exchange-traded Contract) or Debt Condition 9 (Non-Commencement or Discontinuance of an Exchange-traded Contract occurs and it is impossible or materially impracticable for the Calculation Agent to select an Exchange-traded Contract and/or at such time hedge the Issuer's obligations in respect of the Securities then:

(a) in the case of Warrants, the Issuer may cancel the Warrants by giving notice to Holders in accordance with Condition 10. If the Warrants are so cancelled, the Issuer will pay an amount to each Holder in respect of each Warrant, or if Units are specified in the applicable Final Terms, each Unit being equal to the fair market value of a Warrant or a Unit, as the case may be, taking into account the Non-Commencement or Discontinuance of the Exchange-traded Contract, less, except if Unwind Costs is specified as not applicable in the applicable Final

Terms, the cost to the Issuer and/or its Affiliates of unwinding any underlying related hedging arrangements, all as determined by the Calculation Agent in good faith and in a commercially reasonable manner. Payments will be made in such manner as shall be notified to the Holders in accordance with Condition 10; or

# (b) in the case of Certificates:

- (i) unless Delayed Redemption on Non-Commencement or Discontinuance of an Exchange-traded Contract is specified as being applicable in the applicable Final Terms, the Issuer may redeem the Securities by giving notice to Holders in accordance with Condition 10, as applicable. If the Securities are so redeemed the Issuer will pay an amount to each Holder in respect of each Security being redeemed equal to the fair market value of such Security taking into account the Non-Commencement or Discontinuance of the Exchange-traded Contract, less, except if Unwind Costs is specified as not applicable in the applicable Final Terms, the cost to the Issuer and/or its Affiliates of unwinding any underlying related hedging arrangements, all as determined by the Calculation Agent in good faith and in a commercially reasonable manner. Payments will be made in such manner as shall be notified to the Holders in accordance with Condition 10, as applicable; or
- (ii) if Delayed Redemption on Non-Commencement or Discontinuance of an Exchangetraded Contract is specified as being applicable in the applicable Final Terms, the Calculation Agent shall calculate the fair market value of each Security taking into account the Non-Commencement or Discontinuance of the Exchange-traded Contract (the "Calculated Contract Adjustment Amount") as soon as practicable following the occurrence of the Non-Commencement or Discontinuance of the Exchangetraded Contract (the "Calculated Contract Adjustment Amount Determination Date") and on the Redemption Date (in the case of Certificates shall redeem each Security at an amount calculated by the Calculation Agent equal to (x) the Calculated Contract Adjustment Amount plus interest accrued from and including the Calculated Contract Adjustment Amount Determination Date to but excluding the Redemption Date (in the case of Certificates) at a rate equal to Issuer's funding cost at such time or (y) if Principal Protected Termination Amount is specified as being applicable in the applicable Final Terms and if greater, the Protected Amount (specified in the applicable Final Terms) (in the case of Certificates).

# 8. Adjustments to an Exchange-traded Contract

In the event that the terms of an Exchange-traded Contract are changed or modified by the Futures or Options Exchange, the Calculation Agent shall make the appropriate adjustment, if any, to any of the Conditions and/or the applicable Final Terms to account for such change or modification.

# 9. Non-Commencement or Discontinuance of an Exchange-traded Contract

Where there is a Non-Commencement or Discontinuance of an Exchange-traded Contract, the Issuer acting in good faith and in a commercially reasonable manner may take the action described in (a) or (b) below or require the Calculation Agent to take the action described in (c) below:

(a) in the case of Warrants, cancel the Warrants by giving notice to Holders in accordance with Condition 10. If the Warrants are so cancelled, the Issuer will pay an amount to each Holder in respect of each Warrant, or if Units are specified in the applicable Final Terms, each Unit being cancelled equal to the fair market value of a Warrant or a Unit, as the case may be,

taking into account the Non-Commencement or Discontinuance of an Exchange-traded Contract, less, except if Unwind Costs is specified as not applicable in the applicable Final Terms, the cost to the Issuer and/or its Affiliates of unwinding any underlying related hedging arrangements, all as determined by the Calculation Agent in good faith and in a commercially reasonable manner. Payments will be made in such manner as shall be notified to the Holders in accordance with Condition 10;

# (b) in the case of Certificates:

- (i) unless Delayed Redemption on Non-Commencement or Discontinuance of an Exchange traded Contract is specified as being applicable in the applicable Final Terms, the Issuer may redeem the Securities by giving notice to Holders in accordance with Condition 10, as applicable. If the Securities are so redeemed the Issuer will pay an amount to each Holder in respect of each Security being redeemed equal to the fair market value of such Security taking into account the Non-Commencement or Discontinuance of an Exchange-traded Contract, less, except if Unwind Costs is specified as not applicable in the applicable Final Terms, the cost to the Issuer and/or its Affiliates of unwinding any underlying related hedging arrangements, all as determined by the Calculation Agent in good faith and in a commercially reasonable manner. Payments will be made in such manner as shall be notified to the Holders in accordance with Condition 10 as applicable; or
- (ii) if Delayed Redemption on Non-Commencement or Discontinuance of an Exchangetraded Contract is specified as being applicable in the applicable Final Terms, the Calculation Agent shall calculate the fair market value of each Security taking into account the Non-Commencement or Discontinuance of an Exchange-traded Contract (the "Calculated Contract Adjustment Amount") as soon as practicable following the Non-Commencement or Discontinuance of an Exchange-traded Contract (the "Calculated Contract Adjustment Amount Determination Date") and on the Redemption Date (in the case of Certificates) shall redeem each Security at an amount calculated by the Calculation Agent equal to (x) the Calculated Contract Adjustment Amount plus interest accrued from and including the Calculated Contract Adjustment Amount Determination Date to but excluding the Redemption Date or the Maturity Date, as the case may be, at a rate equal to Issuer's funding cost at such time or (y) if Principal Protected Termination Amount is specified as being applicable in the applicable Final Terms and if greater, the Protected Amount (specified in the applicable Final Terms) (in the case of a Certificate); or
- (c) replace the relevant Exchange-traded Contract affected by the Non-Commencement or Discontinuance of an Exchange-traded Contract (the "Affected Exchange-traded Contract") with a substitute Exchange-traded Contract (the "Substitute Exchange-traded Contract") selected by the Calculation Agent in good faith and in a commercially reasonable manner which has similar contract specifications to those of the Affected Exchange-traded Contract and (ii) make such adjustments to adjust such terms of the Securities as it determines in good faith and in a commercially reasonable manner to be appropriate to preserve the economic position of the Holders prior to such replacement. Such replacement will be deemed to be effective as of the date selected by the Calculation Agent, acting in good faith and in a commercially reasonable manner, and specified in the notice referred to below. The Substitute Exchange-traded Contract will be deemed to be an "Exchange-traded Contract" for the purposes of the Securities.

Notwithstanding the foregoing, the Calculation Agent will adjust any relevant terms of the Securities as it determines appropriate to preserve the economic equivalent of the obligations of the Issuer under the Securities.

# 10. Correction of the Daily Settlement Price

With the exception of any corrections published after the day which is three Business Days prior to the due date for any payment under the Securities, if the Daily Settlement Price published on a given day and used or to be used by the Calculation Agent to make any determination under the Securities is subsequently corrected and the correction is published by the relevant Futures or Options Exchange, within the number of days equal to the Daily Settlement Price Correction Period of the original publication, the Daily Settlement Price to be used shall be the Daily Settlement Price as so corrected. Corrections published after the day which is three Business Days prior to a due date for payment under the Securities will be disregarded by the Calculation Agent for the purposes of determining the relevant amount to be paid.

### 11. Definitions

"Clearance System" means the principal domestic clearance system customarily used for settling trades in the relevant securities or contracts.

"Clearance System Days" means, in respect of a Clearance System, any day on which such Clearance System is (or, but for the occurrence of an event which results in the Clearance System being unable to clear the transfer of a relevant security would have been) open for the acceptance and execution of settlement instructions.

"Daily Settlement Price Correction Period" means the period specified as such in the applicable Final Terms or if none, one Settlement Cycle.

"**Debt Instrument Correction Period**" means the period specified as such in the applicable Final Terms or if none, one Settlement Cycle.

"Debt Instrument Issuer" means, in respect of a Debt Instrument, the issuer of such Debt Instrument.

"Disrupted Day" means any Scheduled Trading Day on which a Market Disruption Event has occurred.

"Protected Amount" means the amount specified as such in the applicable Final Terms.

"**Reference Price**" means, in respect of a Debt Instrument, the bid price, mid price, offer price, bid yield, mid yield or offer yield specified as such for such Debt Instrument in the applicable Final Terms.

"Scheduled Trading Day" means an Exchange Business Day.

"Settlement Cycle" means, in respect of a Debt Security or Exchange-traded Contract, the period of Clearance System Days following a trade in such security or contract, as the case may be, on the relevant exchange in which settlement will customarily occur according to the rules of such exchange."

#### ANNEX 5

# ADDITIONAL TERMS AND CONDITIONS FOR COMMODITY SECURITIES

If specified as applicable in the applicable Final Terms, the terms and conditions applicable to Securities specified in the applicable Final Terms as Commodity Securities shall comprise the terms and conditions of Securities (the "Conditions") and the additional Terms and Conditions for Commodity Securities set out below (the "Commodity Conditions"), in each case together with any other additional terms and conditions specified in the applicable Final Terms and subject to completion in the applicable Final Terms. In the event of any inconsistency between the Conditions and the Commodity Conditions, the Commodity Conditions shall prevail.

### 1. Definitions

"Basket Component" means any Commodity or Commodity Index comprised in a Basket of Commodities;

"Basket of Commodities" means a basket comprising two or more Commodities and/or Commodity Indices;

"Commodity" means, subject to adjustment in accordance with this Annex, the commodity (or commodities) or futures contract on a commodity (or commodities) specified in the applicable Final Terms, and related expressions shall be construed accordingly and for the avoidance of doubt, each of climatic variables, freight rates and emissions allowances may be a Commodity for the purposes of this Annex and the applicable Final Terms;

# "Commodity Business Day" means:

- (a) in respect of a Commodity or a Commodity Index:
  - (i) where the Commodity Reference Price for the relevant Commodity or Commodity Index is announced or published by an Exchange, any day that is (or, but for the occurrence of a Market Disruption Event, would have been) a day on which each relevant Exchange is open for trading during its regular trading sessions and notwithstanding any such Exchange closing prior to its scheduled closing time; or
  - (ii) a day in respect of which the relevant Price Source published (or, but for the occurrence of a Market Disruption Event, would have published) a price for the relevant Commodity or Commodity Index; or
- (b) in the case of a Basket of Commodities, a day on which the Commodity Reference Price in respect of all of the Basket Components is scheduled to be published or announced in accordance with (i) and (ii) above;

"Commodity Disrupted Day" means any day on which a Market Disruption Event has occurred;

# "Commodity Fallback Value" means:

(i) in respect of any Commodity, the arithmetic mean of the quotations provided to the Calculation Agent by each of the Reference Dealers as its Commodity Reference Price for the relevant Pricing Date of the relevant Commodity, provided that if only three such quotations are so provided, the Commodity Fallback Value shall be the Commodity Reference Price remaining after disregarding the Commodity Reference Prices having the highest and lowest values (or if more than one such highest or lowest, one only of them). If fewer than three such

- quotations are so provided, it will be deemed that such value cannot be determined and the relevant value shall be the good faith estimate of the Calculation Agent; or
- (ii) in respect of any Commodity Index or Basket of Commodities, the price for such Commodity Index or Basket of Commodities, as the case may be, in respect of the relevant Pricing Date determined by the Calculation Agent using the current applicable method of calculating such Commodity Index or the method for determining the value of the Basket of Commodities, as the case may be, as set out in the applicable Final Terms using the price or level for each Index Component or Basket Component, as the case may be, determined as follows:
  - (a) in respect of each Index Component or Basket Component, as the case may be, which is not affected by the Market Disruption Event, the closing price or level or settlement price, as applicable, of such Index Component or Basket Component, as the case may be, on such Pricing Date; and
  - (b) in respect of each Index Component or Basket Component, as the case may be, which is affected by the Market Disruption Event (each an "Affected Item"), the closing price or level or settlement price, as applicable, for such Affected Item on the first succeeding Pricing Date that is not a Commodity Disrupted Day, unless each of the number of consecutive Pricing Dates equal to the Specified Maximum Days of Disruption immediately following the Scheduled Pricing Date is a Commodity Disrupted Day. In that case, (i) the last such consecutive Pricing Date shall be deemed to be the Pricing Date for the Affected Item, notwithstanding the fact that such day is a Commodity Disrupted Day, and (ii) the Calculation Agent shall determine the price or level of such Affected Item based upon the price at which the Issuer is able to sell or otherwise realise any hedge positions in respect of the Securities during the period of five Commodity Business Days following the last such consecutive Pricing Date;

"Commodity Index" means each index specified as such in the applicable Final Terms or an index comprising one or more commodities, contracts for the future delivery of a commodity, indices linked to a single commodity or indices comprised of multiple commodities (each an "Index Component");

"Commodity Reference Price" means, in respect of any Commodity or any Commodity Index, the Commodity Reference Price specified in the applicable Final Terms;

"**Delivery Date**" means, in respect of a Commodity Reference Price, the relevant date or month for delivery of the underlying Commodity (which must be a date or month reported or capable of being determined from information reported in or by the relevant Price Source) as follows:

- (a) if the Securities are not Rolling Futures Contract Securities:
  - (i) if a date is, or a month and year are, specified in the applicable Final Terms, that date or that month and year;
  - (ii) if a Nearby Month is specified in the applicable Final Terms, the month of expiration of the relevant Futures Contract; and

- (iii) if a method is specified in the applicable Final Terms for the purpose of determining the Delivery Date, the date or the month and year determined pursuant to that method;
- (b) if the Securities are Rolling Futures Contract Securities, the delivery date for a futures contract selected by the Calculation Agent acting in good faith and in a commercially reasonable manner on the Futures Rollover Date or if none the Issue Date.

"Disappearance of Commodity Reference Price" means (a) the permanent discontinuation of trading, in the relevant Futures Contract on the relevant Exchange or (b) the disappearance of, or of trading in, the relevant Commodity or Index Component or (c) the disappearance or permanent discontinuance or unavailability of a Commodity Reference Price, notwithstanding the availability of the related Price Source or the status of trading in the relevant Futures Contract, Commodity or Index Component;

"Disruption Fallback" means a source or method that may give rise to an alternative basis for determining the Relevant Price in respect of a specified Commodity Reference Price when a Market Disruption Event occurs or exists on a day that is a Pricing Date (or, if different, the day on which prices for that Pricing Date would, in the ordinary course, be published or announced by the Price Source). A Disruption Fallback is applicable if it is specified in the applicable Final Terms or, if no Disruption Fallback is specified, the Calculation Agent shall determine the relevant actions in accordance with Commodity Condition 3 (Consequences of a Market Disruption Event and Disruption Fallbacks).

"Exchange" means, in respect of a Commodity, the exchange or principal trading market for such Commodity specified in the applicable Final Terms or in the Commodity Reference Price and in the case of a Commodity Index, the exchange or principal trading market for each Index Component comprising such Commodity Index;

"Final Pricing Date" or "Final Interest Pricing Date" means the date specified as such in the applicable Final Terms. References in these Conditions to "Final Pricing Date" shall be deemed to apply mutatis mutandis in respect of any "Final Interest Pricing Date";

"Futures Contract" means, in respect of a Commodity Reference Price, the contract for future delivery of a contract size in respect of the relevant Delivery Date relating to the Commodity referred to in that Commodity Reference Price;

#### "Futures Rollover Date" means either:

- (a) the date specified as such in the applicable Final Terms; or
- (b) the date selected by the Calculation Agent in good faith and in a commercially reasonable manner within the period ("Futures Rollover Period") specified in the applicable Final Terms.

# "Index Component Disruption Event" means:

(a) the Commodity Reference Price published by the Price Source on any Pricing Date includes, or is derived from, a price for one or more Index Components published on any date between the Issue Date and such Pricing Date that is not a price published by the usual exchange or price source, but is a price determined by the Price Source; or

(b) the Commodity Reference Price published by the Price Source on any Pricing Date includes, or is derived from, a price for one or more Index Components published by the usual exchange or price source on any date between the Issue Date and such Pricing Date that, in the opinion of the Calculation Agent, has been calculated or published subject to the occurrence of market disruption or similar, or otherwise not in accordance with the usual, then-current, method used by such exchange or price source;

"Initial Pricing Date" or "Initial Interest Pricing Date" means the date specified as such in the applicable Final Terms. References in these Conditions to "Initial Pricing Date" shall be deemed to apply *mutatis mutandis* in respect of any "Initial Interest Pricing Date";

"Intraday Price" means, in respect of a Commodity, Commodity Index or Index Component and any time on a Pricing Date, the Relevant Price of such Commodity, Commodity Index or Index Component at such time on such day, as determined by the Calculation Agent, subject as provided in Commodity Condition 3 (Consequences of a Market Disruption Event and Disruption Fallbacks) and if applicable Commodity Condition 4 (Adjustments to a Commodity Index);

"Limit Price Event" means that the settlement price of any Commodity or Index Component has increased or decreased from the previous day's published settlement price by an amount equal to the maximum amount permitted under the applicable exchange rules for such Commodity or Index Component.

"Material Change in Content" means the occurrence since the Trade Date of a material change in the content, composition or constitution of the relevant Commodity or Futures Contract or, in the case of a Commodity Index, Index Component;

"Material Change in Formula" means the occurrence since the Trade Date of a material change in the formula for or the method of calculating the relevant Commodity Reference Price or any Index Component used to calculate the Commodity Reference Price;

"Nearby Month", when preceded by a numerical adjective, means, in respect of a Delivery Date and a Pricing Date, the month of expiration of the Futures Contract identified by that numerical adjective, so that, for example, (a) "First Nearby Month" means the month of expiration of the first Futures Contract to expire following that Pricing Date; (b) "Second Nearby Month" means the month of expiration of the second Futures Contract to expire following that Pricing Date; and (c) "Sixth Nearby Month" means the month of expiration of the sixth Futures Contract to expire following that Pricing Date;

"Price Source" means the publication (or such other origin of reference, including an Exchange or Index Sponsor or Index Calculation Agent) containing (or reporting) the Specified Price (or prices from which the Specified Price is calculated) specified in the relevant Commodity Reference Price;

"**Price Source Disruption**" means (a) the failure of the Price Source to announce or publish the Specified Price (or the information necessary for determining the Specified Price) for the relevant Commodity Reference Price, or (b) the temporary or permanent discontinuance or unavailability of the Price Source;

"Pricing Date" or "Interest Pricing Date" means each date specified in the Final Terms as being the Initial Pricing Date, an Averaging Date, an Observation Date, an Automatic Early Redemption Valuation Date or the Final Pricing Date or if any such date is not a Commodity Business Day, the immediately succeeding Commodity Business Day, unless, in the opinion of the Calculation Agent, such day is a Commodity Disrupted Day, in which case,

the relevant Pricing Date or Interest Pricing Date, as applicable, shall be the first succeeding Commodity Business Day that is not a Commodity Disrupted Day, unless each of the number of consecutive Commodity Business Days equal to the Specified Maximum Days of Disruption immediately following the Scheduled Pricing Date or Scheduled Interest Pricing Date, as the case may be, is a Commodity Disrupted Day. In that case, (A) the last such consecutive Commodity Business Day shall be deemed to be the Pricing Date or Interest Pricing Date, as the case may be, notwithstanding the fact that such day is a Commodity Disrupted Day, and (B) the Calculation Agent shall take action in accordance with the provisions of Commodity Condition 3 (Consequences of a Market Disruption Event and Disruption Fallbacks). References in these Conditions to "Pricing Date" shall be deemed to apply *mutatis mutandis* in respect of any "Interest Pricing Date";

"Reference Dealers" means four leading dealers in the relevant Commodities market selected by the Calculation Agent;

"Relevant Price" means, for any Pricing Date, the price, expressed as a price per unit of the Commodity, the price of the Commodity Index or any Index Component, determined with respect to that day for the specified Commodity Reference Price calculated as provided in these Commodity Conditions and the applicable Final Terms;

"Scheduled Pricing Date" or "Scheduled Interest Pricing Date" means any original date that, but for the occurrence of an event causing a Market Disruption Event, would have been a Pricing Date. References in these Conditions to "Scheduled Pricing Date" shall be deemed to apply *mutatis mutandis* in respect of any "Scheduled Interest Pricing Date";

"Settlement Price" means, in respect of Commodity Warrants only, the Relevant Price, or, in the case of a Basket of Commodities, the sum of the values calculated in respect of each Basket Component as the Relevant Price of such Basket Component multiplied by the relevant Weighting;

"Specified Maximum Days of Disruption" means five (5) Commodity Business Days or such other number of Specified Maximum Days of Disruption specified in the applicable Final Terms;

"Specified Price" means, in respect of a Commodity Reference Price for a Commodity Index, (A) the closing or (B) daily official level of such Commodity Index and in respect of any other Commodity Reference Price, any of the following prices (which must be a price reported in or by, or capable of being determined from information reported in or by, the relevant Price Source), as specified in the applicable Final Terms (and, if applicable, as of the time so specified): (a) the high price; (b) the low price; (c) the average of the high price and the low price; (d) the closing price; (e) the opening price; (f) the bid price; (g) the asked price; (h) the average of the bid price and the asked price; (i) the settlement price; (j) the official settlement price; (k) the official price; (l) the morning fixing; (m) the afternoon fixing; (n) the spot price; (o) the arithmetic average of bid and offer prices at 5.30pm (CET time) on the Pricing Date;

"Tax Disruption" means the imposition of, change in or removal of an excise, severance, sales, use, value-added, transfer, stamp, documentary, recording or similar tax on, or measured by reference to, the relevant Commodity, or in the case of a Commodity Index or any Index Component (other than a tax on, or measured by reference to overall gross or net income) by any government or taxation authority after the Trade Date, if the direct effect of such imposition, change or removal is to raise or lower the Relevant Price on the day that would otherwise be a Pricing Date from what it would have been without that imposition, change or removal; and

"Trading Disruption" means the material suspension of, or the material limitation imposed on, trading in the relevant Futures Contract or the Commodity or, in the case of a Commodity Index, Index Component on the Exchange or in any additional futures contract, options contract, commodity index or commodity on any Exchange as specified in the applicable Final Terms. For these purposes:

- (a) a suspension of the trading in the Futures Contract, Commodity or Index Component, as the case may be, on any Commodity Business Day shall be deemed to be material only if:
  - (i) all trading in the Futures Contract, Commodity or Index Component, as the case may be, is suspended for the entire Pricing Date; or
  - (ii) all trading in the Futures Contract, Commodity or Index Component, as the case may be, is suspended subsequent to the opening of trading on the Pricing Date, trading does not recommence prior to the regularly scheduled close of trading in such Futures Contract, Commodity or Index Component, as the case may be, on such Pricing Date and such suspension is announced less than one hour preceding its commencement; and
- (b) a limitation of trading in the relevant Futures Contract, Commodity or Index Component, as the case may be, on any Commodity Business Day shall be deemed to be material only if the relevant Exchange establishes limits on the range within which the price of the relevant Futures Contract, Commodity or Index Component, as the case may be, may fluctuate and the closing or settlement price of the relevant Futures Contract, Commodity or Index Component, as the case may be, on such day is at the upper or lower limit of that range.

# 2. Market Disruption

"Market Disruption Event" means, in respect of a relevant Commodity or Commodity Index and as determined by the Calculation Agent, the occurrence or existence of:

- (a) in the case of all Commodities and each Commodity Index, a Price Source Disruption, Trading Disruption, Disappearance of Commodity Reference Price, Limit Price Event; and in addition
- (b) in the case of each Commodity Index and all Commodities other than Gold, Silver, Platinum or Palladium, Material Change in Formula, Material Change in Content and/or Tax Disruption; and in addition
- (c) in the case of a Commodity Index, an Index Component Disruption Event.

The Calculation Agent shall give notice as soon as practicable to Holders, in accordance with Condition 10, of the occurrence of a Market Disruption Event and the action proposed to be taken in relation thereto.

# 3. Consequences of a Market Disruption Event and Disruption Fallbacks

Upon a Market Disruption Event occurring or continuing on any Pricing Date (or, if different, the day on which prices for that Pricing Date would, in the ordinary course, be published by the Price Source), the Calculation Agent may, in good faith and in a commercially reasonable manner, take the action described in (a), (b) or (c) below:

(a) the Calculation Agent shall determine if such event has a material effect on the Securities and, if so shall calculate the relevant Interest Amount (in the case of Certificates) and/or Cash

Settlement Amount and/or make any other relevant calculation using, in lieu of a published price or level for that Commodity or Commodity Index, as the case may be, the price or level for that Commodity or Commodity Index as determined by the Calculation Agent using the Commodity Fallback Value; or

(b) the Calculation Agent may substitute the relevant Commodity, Commodity Reference Price or Index Component with a Commodity, Commodity Reference Price or Index Component, as the case may be, selected by it in accordance with the criteria set out below (each, a "Substitute Commodity", "Substitute Commodity Reference Price" or a "Substitute Index Component") for each Commodity, Commodity Reference Price or Index Component, as the case may be, (each, an "Affected Commodity", "Affected Commodity Reference Price" or "Affected Index Component", as the case may be), which is affected by the Market Disruption Event and the Substitute Commodity, Substitute Commodity Reference Price or Substitute Index Component, as the case may be, will be deemed to be a "Commodity", "Commodity Reference Price" or an "Index Component", as the case may be, for the purposes of the Securities, and the Calculation Agent will make such adjustment, if any, to any one or more of the Exercise Price (in the case of Warrants) and/or the Weighting and/or any of the other terms of these Terms and Conditions and/or the applicable Final Terms as the Calculation Agent acting in good faith and in a commercially reasonable manner determines appropriate, provided that in the event that any amount payable under the Securities was to be determined by reference to the initial price of the Commodity, the Commodity Reference Price or the Index Component, as the case may be, the initial price or level of each Substitute Commodity, Substitute Commodity Reference Price or Substitute Index Component, as the case may be, will be determined by the Calculation Agent in good faith and in a commercially reasonable manner.

In order to be selected as a Substitute Commodity, the Substitute Commodity shall be valued on the basis of a futures contract on similar terms to, with a delivery date corresponding with and relating to the same Commodity as the Affected Commodity.

In order to be selected as a Substitute Commodity Reference Price, the Substitute Commodity Reference Price shall be a benchmark, price or quotation selected by the Calculation Agent, acting in good faith and a commercially reasonable manner and which in its determination is or will be used by market participants as a substitute for the Affected Commodity Reference Price.

In order to be selected as a Substitute Index Component, the Substitute Index Component shall be an alternative futures contract or commodity index relating to a futures contract on similar terms to the Affected Index Component.

Such substitution and the relevant adjustment(s) will be deemed to be effective as of the date selected by the Calculation Agent (the "**Substitution Date**") in good faith and in a commercially reasonable manner which may, but need not, be the relevant date of the Market Disruption Event. Such substitution will be notified to the Holders as soon as practicable after the Substitution Date in accordance with Condition 10; or

(c) the Issuer shall cancel (in the case of Warrants) or redeem (in the case of Certificates) all but not some only of the Securities, each Security being cancelled or redeemed by payment of an amount equal to the fair market value of such Security, less, except if Unwind Costs is specified as not applicable in the applicable Final Terms, the cost to the Issuer of unwinding any underlying related hedging arrangements, all as determined by the Calculation Agent in

good faith and in a commercially reasonable manner. Payment shall be made in such manner as shall be notified to the Holders in accordance with Condition 10.

# 4. Adjustments to a Commodity Index

(a) Successor Index Sponsor Calculates and Reports a Commodity Index

If a relevant Commodity Index is (a) not calculated and announced by the Index Sponsor but is calculated and announced by a successor sponsor (the "Successor Index Sponsor") acceptable to the Calculation Agent, or (b) replaced by a successor commodity index using, in the determination of the Calculation Agent, the same or a substantially similar formula for and method of calculation as used in the calculation of that Commodity Index, then in each case that commodity index (the "Successor Commodity Index") will be deemed to be the Commodity Index.

(b) Modification and Cessation of Calculation of a Commodity Index

If (a) on or prior to the last Averaging Date, the last Observation Date, the Final Interest Pricing Date or the Final Pricing Date, the relevant Index Sponsor makes or announces that it will make a material change in the formula for or the method of calculating a relevant Commodity Index or in any other way materially modifies that Commodity Index (other than a modification prescribed in that formula or method to maintain the Commodity Index in the event of changes in constituent contracts or commodities and other routine events) (a "Commodity Index Modification"), or permanently cancels a relevant Commodity Index and no Successor Commodity Index exists (a "Commodity Index Cancellation"), or (b) on any Averaging Date, Observation Date, Interest Pricing Date or other Pricing Date, the Index Sponsor or (if applicable) the Successor Index Sponsor fails to calculate and announce a relevant Commodity Index (a "Commodity Index Disruption" and, together with a Commodity Index Modification and a Commodity Index Cancellation, each a "Commodity Index Adjustment Event"):

- (i) the Calculation Agent shall determine if such Commodity Index Adjustment Event has a material effect on the Securities and, if so, shall calculate the Relevant Price using, in lieu of a published level for that Commodity Index, the Commodity Fallback Value; or
- the Issuer may cancel (in the case of Warrants) or redeem (in the case of Certificates) the Securities by giving notice to Holders in accordance with Condition 10. If the Securities are so cancelled or redeemed, the Issuer will pay an amount to each Holder in respect of each Security being cancelled or redeemed at an amount equal to the fair market value of a Security, taking into account the Commodity Index Adjustment Event, less, except if Unwind Costs is specified as not applicable in the applicable Final Terms, the cost to the Issuer and/or its Affiliates of unwinding any underlying related hedging arrangements, all as determined by the Calculation Agent in good faith and in a commercially reasonable manner. Payments will be made in such manner as shall be notified to the Holders in accordance with Condition 10.

# 5. Correction of Commodity Reference Price

With the exception of any corrections published after the day which is three Commodity Business Days prior to the due date for any payment under the Securities, if the Commodity Reference Price published on a given day and used or to be used by the Calculation Agent to make any determination under the Securities is subsequently corrected and the correction published by the relevant Exchange or any other person responsible for the publication or announcement of the Commodity Reference Price within 30

calendar days of the original publication, the price to be used shall be the price of the relevant Commodity as so corrected. Corrections published after the day which is three Commodity Business Days prior to a due date for payment under the Securities will be disregarded by the Calculation Agent for the purposes of determining the relevant amount.

# 6. Rolling Futures Contract Securities

If the applicable Final Terms specify that the Securities are "Rolling Futures Contract Securities", the Commodity Reference Price in respect of the Securities will be valued by reference to rolling futures contracts each of which have delivery months that do not correspond with the term of the Securities. In such case, on or prior to the Issue Date, the Calculation Agent will select the relevant Futures Contract and for each following day until the Futures Rollover Date such futures contract will be the Futures Contract for the purposes of the Commodity Reference Price. On each Futures Rollover Date, the Calculation Agent will select another Futures Contract and such contract shall be the Futures Contract for the purposes of the Commodity Reference Price until the next occurring Futures Rollover Date. If on a Futures Rollover Date a Market Disruption Event or a Commodity Index Adjustment Event occurs and it is impossible or materially impracticable for the Calculation Agent to select a Futures Contract and/or at such time hedge the Issuer's obligations in respect of the Securities then the provisions of Commodity Condition 3 (Consequences of a Market Disruption Event and Disruption Fallbacks) and Commodity Condition 4 (Adjustments to a Commodity Index), as applicable, shall apply to the Securities.

#### ANNEX 6

# ADDITIONAL TERMS AND CONDITIONS FOR CURRENCY SECURITIES

If specified as applicable in the applicable Final Terms, the terms and conditions applicable to Securities specified in the applicable Final Terms as Currency Securities shall comprise the terms and conditions of Securities (the "Conditions") and the additional Terms and Conditions for Currency Securities set out below (the "Currency Conditions"), in each case together with any other additional terms and conditions specified in the applicable Final Terms and subject to completion in the applicable Final Terms. In the event of any inconsistency between the Conditions, as applicable, and the Currency Conditions, the Currency Conditions shall prevail.

#### 1. Definitions

"Averaging Date" means the dates specified as such in the applicable Final Terms or, if any such day is not a Scheduled Trading Day, the immediately succeeding Scheduled Trading Day unless, in the opinion of the Calculation Agent, any such day is a Disrupted Day, in which case the provisions of Currency Condition 3 (Consequences of a Disruption Event) shall apply;

"Dual Exchange Rate" means that any of the Base Currency, Subject Currency and/or Subject Currencies, splits into dual or multiple currency exchange rates;

"**Disrupted Day**" means any Scheduled Trading Day on which the Calculation Agent determines that a Disruption Event has occurred;

"Illiquidity Disruption" means the occurrence of any event in respect of any of the Base Currency, Subject Currency and/or Subject Currencies whereby it becomes impossible for the Calculation Agent or Issuer to obtain a firm quote for such currency in an amount deemed necessary by the Calculation Agent or Issuer to hedge its obligations under the Securities (in one or more transaction(s)) on the relevant Averaging Date or any Settlement Price Date (or, if different, the day on which rates for such Averaging Date or Settlement Price Date would, in the ordinary course, be published or announced by the relevant price source);

"Knock-in Averaging Date" means the dates specified as such in the applicable Final Terms or, if any such day is not a Scheduled Trading Day, the immediately succeeding Scheduled Trading Day unless, in the opinion of the Calculation Agent, any such day is a Disrupted Day, in which case the provisions of Currency Condition 3 (Consequences of a Disruption Event) shall apply;

"Protected Amount" means the amount specified as such in the applicable Final Terms.

"**Price Source**" means the published source, information vendor or provider containing or reporting the rate or rates from which the Settlement Price is calculated as specified in the applicable Final Terms;

"**Price Source Disruption**" means that it becomes impossible to obtain the rate or rates from which the Settlement Price is calculated;

"Scheduled Trading Day" means a day on which commercial banks are open (or, but for the occurrence of a Disruption Event would have been open) for business (including dealings in foreign exchange in accordance with the market practice of the foreign exchange market) in the principal financial centres of the Base Currency and Subject Currency or Subject Currencies;

"Settlement Price Date" means each Averaging Date, Strike Day, Strike Date, Knock-in Observation Date, Observation Date or Valuation Date, as the case may be;

"**Specified Maximum Days of Disruption**" means the number of days specified in the applicable Final Terms, or if not so specified, five (5) Scheduled Trading Days;

"Strike Date" means the Strike Date specified in the applicable Final Terms or, if such day is not a Scheduled Trading Day, the immediately succeeding Scheduled Trading Day unless, in the opinion of the Calculation Agent, any such day is a Disrupted Day, in which case the provisions of Currency Condition 3 (Consequences of a Disruption Event) shall apply;

"Strike Day" means each date specified as such in the applicable Final Terms;

"Strike Period" means the period specified as such in the applicable Final Terms;

"Valuation Date" means the date (in the case of Warrants), or the Interest Valuation Date and/or the Redemption Valuation Date (in the case of Certificates) specified in the applicable Final Terms or, if such day is not a Scheduled Trading Day, the immediately succeeding Scheduled Trading Day unless, in the opinion of the Calculation Agent, any such day is a Disrupted Day, in which case the provisions of Currency Condition 3 (Consequences of a Disruption Event) shall apply;

"Valuation Time" means, unless otherwise specified in the applicable Final Terms, the time at which the Price Source publishes the relevant rate or rates from which the Settlement Price is calculated; and

"Valid Date" means a Scheduled Trading Day that is not a Disrupted Day and on which another Averaging Date does not or is not deemed to occur.

# 2. Disruption Events

The occurrence of any of the following events, in respect of any Base Currency, Subject Currency and/or Subject Currencies, shall be a Disruption Event:

- (a) Price Source Disruption;
- (b) Illiquidity Disruption;
- (c) Dual Exchange Rate; or
- (d) any other event that, in the opinion of the Calculation Agent, is analogous to (a), (b) or (c).

The Calculation Agent shall give notice as soon as practicable to Holders in accordance with Condition 10, of the occurrence of a Disrupted Day on any day that but for the occurrence of the Disrupted Day would have been an Averaging Date, Settlement Price Date, Knock-in Determination Day or Knock-out Determination Day, as the case may be.

# 3. Consequences of a Disruption Event

Upon a Disruption Event occurring or continuing on any Settlement Price Date (or, if different, the day on which prices for that date would, in the ordinary course, be published by the Price Source) as determined by the Calculation Agent, the Calculation Agent shall apply the applicable Disruption Fallback in determining the consequences of the Disruption Event.

"Disruption Fallback" means a source or method that may give rise to an alternative basis for determining the Settlement Price when a Disruption Event occurs or exists on a day that is a Settlement

Price Date (or, if different, the day on which prices for that date would, in the ordinary course, be published or announced by the Price Source). The Calculation Agent shall take the relevant actions specified in either (a), (b) (in the case of Warrants) or (c) (in the case of Certificates) below.

- (a) if a Settlement Price Date is a Disrupted Day, the Calculation Agent will determine that the relevant Settlement Price Date, as the case may be, shall be the first succeeding Scheduled Trading Day that is not a Disrupted Day (in the case of any Settlement Price Date) or Valid Date (in the case of an Averaging Date or Strike Day) unless each of the number of consecutive Scheduled Trading Days equal to the Specified Maximum Days of Disruption immediately following the originally scheduled Settlement Price Date is a Disrupted Day in which case the Calculation Agent may determine that the last such consecutive Scheduled Trading Day shall be deemed to be the Settlement Price Date (irrespective of whether that last consecutive Scheduled Trading Day is already a Settlement Price Date) and may determine the Settlement Price by using commercially reasonable efforts to determine a level for the Subject Currency as of the Valuation Time on the last such consecutive Scheduled Trading Day taking into consideration all available information that in good faith it deems relevant; or
- (b) in the case of Warrants, if any Settlement Price Date is a Disrupted Day but is not the final Valuation Date on giving notice to Holders in accordance with Condition 10, the Issuer shall cancel all but not some only of the Warrants, each Warrant being cancelled by payment of an amount equal to the fair market value of such Warrant, less, except if Unwind Costs is specified as not applicable in the applicable Final Terms, the cost to the Issuer of unwinding any underlying related hedging arrangements, all as determined by the Calculation Agent in good faith and in a commercially reasonable manner. Payment shall be made in such manner as shall be notified to the Holders in accordance with Condition 10; or

### (c) in the case of Certificates:

- (i) in the case of Certificates, if any Settlement Price Date is a Disrupted Day but is not the Redemption Valuation Date, and where Delayed Redemption on Occurrence of a Disruption Event is specified as not applicable in the applicable Final Terms, on giving notice to Holders in accordance with Condition 10, the Issuer shall redeem all but not some only of the Securities, each Security being redeemed by payment of an amount equal to the fair market value of such Security, less, except if Unwind Costs is specified as not applicable in the applicable Final Terms, the cost to the Issuer of unwinding any underlying related hedging arrangements, all as determined by the Calculation Agent in good faith and in a commercially reasonable manner. Payment shall be made in such manner as shall be notified to the Holders in accordance with Condition 10; or
- if any Settlement Price Date is a Disrupted Day but is not the Redemption Valuation Date, and if Delayed Redemption on Occurrence of a Disruption Event is specified as being applicable in the applicable Final Terms, the Calculation Agent shall calculate the fair market value of each Security (the "Calculated Currency Disruption Amount") as soon as practicable following the occurrence of the Disruption Event (the "Calculated Currency Disruption Amount Determination Date") and on the Redemption Date shall redeem each Security at an amount calculated by the Calculation Agent equal to (x) the Calculated Currency Disruption Amount plus interest accrued from and including the Calculated Currency Disruption Amount Determination Date to but excluding the Redemption Date at a rate equal to Issuer's funding cost at such time or (y) if Principal Protected Termination Amount is

specified as being applicable in the applicable Final Terms and if greater, the Protected Amount (specified in the applicable Final Terms); and/or

(d) notwithstanding any provisions in the Conditions to the contrary, postpone any payment date related to such Settlement Price Date (or, if different, the day on which prices for that date would, in the ordinary course, be provided or announced by the Price Source), as the case may be (including the Redemption Date, Maturity Date or Settlement Date, as applicable) until the Business Day following the date on which a Disruption Event is no longer subsisting and no interest or other amount shall be paid by the Issuer in respect of such postponement.

### 4. Settlement Price

"Settlement Price" means, in respect of a Subject Currency and a Settlement Price Date, and subject to Currency Condition 3 above, an amount equal to the spot rate of exchange appearing on the Relevant Screen Page at the Valuation Time on such Settlement Price Date, for the exchange of such Subject Currency into the Base Currency (expressed as the number of units (or part units) of the Subject Currency for which one unit of the Base Currency can be exchanged) or, if such rate is not available, the arithmetic mean (rounded, if necessary, to four decimal places (with 0.00005 being rounded upwards)) as determined by or on behalf of the Calculation Agent of the bid and offer Subject Currency/Base Currency exchange rates (expressed as aforesaid) at the Valuation Time on the relevant Settlement Price Date, of two or more leading dealers (as selected by the Calculation Agent) on a foreign exchange market (as selected by the Calculation Agent), Provided That if the relevant rate of exchange is derived from two or more rates of exchange, the Settlement Price shall be calculated by the Calculation Agent as provided above acting in good faith and in a commercially reasonable manner on the basis of each such rate of exchange.

#### ANNEX 7

#### ADDITIONAL TERMS AND CONDITIONS FOR FUTURES SECURITIES

If specified as applicable in the applicable Final Terms, the terms and conditions applicable to Securities specified in the applicable Final Terms as Futures Securities shall comprise the terms and conditions of Securities (the "Conditions") and the additional Terms and Conditions for Futures Securities set out below (the "Futures Conditions"), in each case together with any other additional terms and conditions specified in the applicable Final Terms and subject to completion in the applicable Final Terms. In the event of any inconsistency between the Conditions, as applicable, and the Futures Conditions, the Futures Conditions shall prevail.

#### 1. Definitions

"Basket of Futures" means a basket composed of each Future specified in the applicable Final Terms in the weightings specified in the applicable Final Terms;

"Clearance System" means the principal domestic clearance system customarily used for settling trades in the relevant Future(s);

"Clearance System Days" means, in respect of a Clearance System, any day on which such Clearance System is (or, but for the occurrence of an event which results in the Clearance System being unable to clear the transfer of a relevant security would have been) open for the acceptance and execution of settlement instructions;

"**Disrupted Day**" means any Scheduled Trading Day on which a relevant Exchange fails to open for trading during its regular trading session(s) or on which a Market Disruption Event has occurred;

"Early Closure" means the closure on any Exchange Business Day of the relevant Exchange(s) prior to its Scheduled Closing Time unless such earlier closing time is announced by such Exchange(s), at least one hour prior to the earlier of (a) the actual closing time for the regular trading session on such Exchange(s) on such Exchange Business Day and (b) the submission deadline for orders to be entered into the Exchange for execution at the Valuation Time on such Exchange Business Day;

"Exchange" means, in relation to a Future, each exchange or quotation system specified as such in the applicable Final Terms, any successor to such exchange or quotation system or any substitute exchange or quotation system to which trading in the Future has temporarily relocated (provided that the Calculation Agent has determined that there is comparable liquidity relative to such Future on such temporary substitute exchange or quotation system as on the original Exchange);

"Exchange Business Day" means either (a) in the case of a single Future, Exchange Business Day (Single Future Basis) or (b) in the case of a Basket of Futures, Exchange Business Day (All Futures Basis) or Exchange Business Day (Per Future Basis), in each case as specified in the applicable Final Terms, provided that, if no such specification is made in the applicable Final Terms, Exchange Business Day (Per Future Basis) shall apply;

"Exchange Business Day (All Futures Basis)" means, in respect of all Futures comprised in a Basket of Futures, any Scheduled Trading Day on which each Exchange is, in respect of such Futures, open for trading during its regular trading session(s) notwithstanding such Exchange closing prior to its Scheduled Closing Time;

"Exchange Business Day (Per Future Basis)" means, in respect of a Future, any Scheduled Trading Day on which the relevant Exchange in respect of such Future is open for trading during its regular trading session(s), notwithstanding such relevant Exchange closing prior to its Scheduled Closing Time;

"Exchange Business Day (Single Future Basis)" means any Scheduled Trading Day on which the relevant Exchange is open for trading during its respective regular trading session(s), notwithstanding such relevant Exchange closing prior to its Scheduled Closing Time;

"Exchange Disruption" means any event (other than an Early Closure) that disrupts or impairs (as determined by the Calculation Agent) the ability of market participants in general to effect transactions in, or obtain market values for, the Futures on the Exchange;

"Future" or "Futures" means, subject to adjustments in accordance with this Annex, in the case of an issue of Securities relating to a single Future, the futures contract and, in the case of an issue of Securities relating to a Basket of Futures, each futures contract, specified in the applicable Final Terms, and related expressions shall be construed accordingly;

"Futures Correction Period" means (a) the period specified in the applicable Final Terms, or (b) if none is so specified, one Settlement Cycle;

"Protected Amount" means the amount specified as such in the applicable Final Terms.

"Scheduled Trading Day" means either (a) in the case of a single Future, Scheduled Trading Day (Single Future Basis) or (b) in the case of a Basket of Futures, Scheduled Trading Day (All Futures Basis) or Scheduled Trading Day (Per Future Basis), in each case as specified in the applicable Final Terms, provided that, if no such specification is made in the applicable Final Terms, Exchange Business Day (Per Future Basis) shall apply;

"Scheduled Trading Day (All Futures Basis)" means, in respect of all Futures comprising the Basket of Futures, any day on which each Exchange is, in respect of such Futures, scheduled to be open for trading during its regular trading session(s);

"Scheduled Trading Day (Per Future Basis)" means, in respect of a Future, any day on which the relevant Exchange is scheduled to be open for trading during its regular trading session(s);

"Scheduled Trading Day (Single Future Basis)" means any day on which the relevant Exchange is scheduled to be open for trading during its regular trading session(s);

"Settlement Cycle" means, in respect of a Future, the period of Clearance System Days following a trade in the Future on the Exchange on which settlement will customarily occur according to the rules of such Exchange;

"Settlement Price" means, unless otherwise stated in the applicable Final Terms, in relation to each Cash Settled Security, subject to the provisions of this Annex and as referred to in "Averaging Date", "Observation Date", "Strike Date" or "Valuation Date" as the case may be:

(a) in the case of Futures Securities relating to a Basket of Futures and in respect of each Futures comprising the basket, an amount equal to the official closing price (or the price at the Valuation Time on an Averaging Date or the Valuation Date, as the case may be, if so specified in the applicable Final Terms) quoted on the relevant Exchange for such Future on (i) if Averaging is not specified in the applicable Final Terms, the Valuation Date or (ii) if

Averaging is specified in the applicable Final Terms, an Averaging Date and, in either case, multiplied by the relevant Weighting; and

(b) in the case of Futures Securities relating to a single Future, an amount equal to the official price (or the price at the Valuation Time on an Averaging Date or the Valuation Date, if so specified in the applicable Final Terms) quoted on the relevant Exchange for such Future on (i) if Averaging is not specified in the applicable Final Terms, the Valuation Date or (ii) if Averaging is specified in the applicable Final Terms, an Averaging Date;

"**Trading Disruption**" means any suspension of or limitation imposed on trading by the relevant Exchange or otherwise and whether by reason of movements in price exceeding limits permitted by the relevant Exchange or otherwise relating to the Futures on the Exchange.

# 2. Market Disruption

"Market Disruption Event" means, in relation to Securities relating to a single Future or a Basket of Futures, in respect of a Future the occurrence or existence of (a) a Trading Disruption, (b) an Exchange Disruption, which in either case the Calculation Agent determines is material, at any time during the one hour period that ends at the relevant Valuation Time, or (c) an Early Closure.

The Calculation Agent shall give notice as soon as practicable to the Holders in accordance with Condition 10, of the occurrence of a Disrupted Day on any day that, but for the occurrence of a Disrupted Day, would have been an Averaging Date, or an Observation Date, a Valuation Date or the Strike Date.

#### 3. Adjustments to a Future

# 3.1 Futures Modification, Futures Replacement or Futures De-Listing

If, on or prior to the last Valuation Date, the last Observation Date or the last Averaging Date, (a) the relevant Exchange makes or announces that it will make a material change in the conditions of the Future(s) (a "Futures Modification"), (b) the relevant Exchange replaces the Future by a new Future contract to be substituted to the Future (a "Futures Replacement") or (c) the relevant Exchange announces that the relevant Future cease (or will cease) to be listed, traded or publicly quoted on the Exchange for any reason and is not immediately re-listed, re-traded or re-quoted on an exchange or quotation system located in the same country as the Exchange (or, where the Exchange is within the European Union, in a member state of the European Union) (a "Futures De-Listing" and, together with a Futures Modification and a Futures Replacement, each a "Futures Adjustment Event"), then:

- (a) following the occurrence of a Futures Modification or a Futures Replacement, the Calculation Agent shall determine if such Futures Modification or Futures Replacement has a material effect on the Securities and, if so, shall use the Future(s) so modified or replaced in lieu of the initial Future with respect to the relevant Securities; or
- (b) in the case of Warrants, the Issuer may cancel the Warrants by giving notice to Holders in accordance with Condition 10. If the Warrants are so cancelled the Issuer will pay an amount to each Holder in respect of each Warrant or, if Units are specified in the applicable Final Terms, each Unit, being cancelled an amount equal to the fair market value of a Warrant or a Unit, as the case may be, taking into account the Futures Adjustment Event, less, except if Unwind Costs is specified as not applicable in the applicable Final Terms, the cost to the Issuer and/or its Affiliates of unwinding any underlying related hedging arrangements, all as determined by the Calculation Agent in good faith and in a commercially reasonable manner.

Payments will be made in such manners as shall be notified to the Holders in accordance with Condition 10; or

### (c) in the case of Certificates;

- (i) unless Delayed Redemption on Occurrence of Futures Adjustment Event is specified as being applicable in the applicable Final Terms, the Issuer may redeem the Securities by giving notice to Holders in accordance with Condition 10. If the Securities are so redeemed the Issuer will pay an amount to each Holder in respect of each Security being redeemed at an amount equal to the fair market value of a Security taking into account the Futures Adjustment Event, less, except if Unwind Costs is specified as not applicable in the applicable Final Terms, the cost to the Issuer and/or its Affiliates of unwinding any underlying related hedging arrangements, all as determined by the Calculation Agent in good faith and in a commercially reasonable manner. Payments will be made in such manner as shall be notified to the Holders in accordance with Condition 10; or
- (ii) if Delayed Redemption on Occurrence of Futures Adjustment Event is specified as being applicable in the applicable Final Terms, the Calculation Agent shall calculate the fair market value of each Security taking into account the Futures Adjustment Event (the "Calculated Futures Adjustment Amount") as soon as practicable following the occurrence of the Futures Adjustment Event (the "Calculated Futures Adjustment Amount Determination Date") and on the Redemption Date (in the case of Certificates) shall redeem each Security at an amount calculated by the Calculation Agent equal to (x) the Calculated Futures Adjustment Amount plus interest accrued from and including the Calculated Futures Adjustment Amount Determination Date to but excluding the Redemption Date (in the case of Certificates) at a rate equal to Issuer's funding cost at such time or (y) if Principal Protected Termination Amount is specified as being applicable in the applicable Final Terms and if greater, the Protected Amount (specified in the applicable Final Terms) (in the case of Certificates); or

# 3.2 Notice

The Calculation Agent shall, as soon as practicable, notify the relevant Security Agent of any determination made by it pursuant to paragraph 3.1 above and the action proposed to be taken in relation thereto and the Calculation Agent shall make available for inspection by Holders copies of any such determinations.

#### 4. Correction of Futures Price

With the exception of any corrections published after the day which is three Exchange Business Days prior to the due date for any payment under the Securities, if the price of the relevant Future(s) published on a given day and used or to be used by the Calculation Agent to make any determination under the Securities, is subsequently corrected and the correction published by the relevant Exchange within the number of days equal to the Futures Correction Period of the original publication, the price to be used shall be the price of the relevant Future(s) as so corrected. Corrections published after the day which is three Exchange Business Days prior to a due date for payment under the Securities will be disregarded by the Calculation Agent for the purposes of determining the relevant amount.

#### ANNEX 8

#### ADDITIONAL TERMS AND CONDITIONS FOR OET CERTIFICATES

If specified as applicable in the applicable Final Terms, (a) the terms and conditions applicable to Certificates specified in the applicable Final Terms as OET Certificates shall comprise the terms and conditions of the Securities (the "Conditions") and the additional Terms and Conditions for OET Certificates set out below (the "OET Certificate Conditions"), in each case together with any other additional terms and conditions specified in the applicable Final Terms and subject to completion in the applicable Final Terms. In the event of any inconsistency between (i) the Conditions and (ii) the OET Certificate Conditions, the Conditions shall prevail.

#### 1. Definitions

"Automatic Early Redemption Amount" means an amount in the Settlement Currency equal to the Automatic Early Redemption Payout set out in the applicable Final Terms. If the product of the Automatic Early Redemption Payout is zero, no amount shall be payable on redemption of the Certificate pursuant to OET Certificate Condition 2;

The Automatic Early Redemption Amount shall be rounded to the nearest sub-unit of the relevant Settlement Currency half of any such sub-unit being rounded upwards or otherwise in accordance with applicable market convention;

"Automatic Early Redemption Event" means that, as determined by the Calculation Agent, at the Observation Time(s) on an Automatic Early Redemption Valuation Date (the "Relevant Automatic Early Redemption Valuation Date"):

- (a) with respect to an OET Call Certificate, the Observation Price is less than or equal to the applicable Security Threshold; or
- (b) with respect to an OET Put Certificate, the Observation Price is greater than or equal to the applicable Security Threshold;

"Automatic Early Redemption Valuation Date" means each Relevant Business Day from (and including) the Issue Date (notwithstanding the occurrence of (in the case of Index OET Certificates, Share OET Certificates or Currency OET Certificates) a Disrupted Day, (in the case of Commodity OET Certificates, a Commodity Disrupted Day or (otherwise) a Market Disruption Event);

"Capitalised Exercise Price" or "CEP $_t$ " means, in respect of a calendar day (day $_t$ ), an amount calculated according to the following provisions:

1. If "Unrounded Capitalised Exercise Price" is specified as applicable in the applicable Final Terms, the "UCEP t" in respect of a calendar day (day t) rounded upwards or downwards in accordance with the Capitalised Exercise Price Rounding Rule specified in the applicable Final Terms:

$$UCEP_t = UCEP_{t-1} * (1 + Financing Rate_{t-1})^{1/360}$$

Except that:

(a) with respect to Share OET Certificates and Index OET Certificates (where dividends on the Index Shares (as defined below) are not reinvested in the relevant Index), and

where dayt is an Ex-Dividend Date, the Unrounded Capitalised Exercise Price will be calculated as follows:

UCEP<sub>t</sub> = UCEP<sub>t-1</sub>\*(1+ Financing Rate<sub>t-1</sub>)<sup>1/360</sup> – Dividend Adjustment Amount

(b) with respect to Rolling Futures Contract Securities, and where dayt is a Futures Rollover Date, the Unrounded Capitalised Exercise Price will be calculated as:

$$UCEP_t = UCEP_{t-1} * (1 + Financing Rate_{t-1})^{1/360} + Futures Rollover Adjustment Amount$$

(c) with respect to Index OET Call Certificates (where dividends on the Index Shares (as defined below) are reinvested in the relevant Index), and where dayt is an Ex-Dividend Date, the Unrounded Capitalised Exercise Price will be calculated as follows:

2. If "Capitalised Exercise Price" is specified as applicable in the applicable Final Terms, the CEP t, in respect of a calendar day (dayt) calculated as follows and rounded upwards or downwards in accordance with the Capitalised Exercise Price Rounding Rule specified in the applicable Final Terms:

$$CEP_t = CEP_{t-1} * (1 + FinancingRate_{t-1})^{1/360}$$

Except that:

(a) with respect to Share OET Certificates and Index OET Certificates (where dividends on the Index Shares (as defined below) are not reinvested in the relevant Index), and where dayt is an Ex-Dividend Date, the Capitalised Exercise Price will be calculated as follows and rounded upwards or downwards in accordance with the Capitalised Exercise Price Rounding Rule specified in the applicable Final Terms:

$$CEP_{t} = CEP_{t-1} * (1 + Financing \ Rate_{t-1})^{1/360} - Dividend \ Adjustment \ Amount$$

(b) with respect to Rolling Futures Contract Securities, and where dayt is a Futures Rollover Date, the Capitalised Exercise Price will be calculated as follows and rounded upwards or downwards in accordance with the Capitalised Exercise Price Rounding Rule specified in the applicable Final Terms:

$$\mathsf{CEP}_t = \mathsf{CEP}_{t-1} * \big( \mathsf{1} + \mathsf{FinancingRate}_{t-1} \big)^{1/360} + \mathsf{FuturesRollover} \\ \mathsf{AdjustmenAmount}$$

(c) with respect to Index OET Call Certificates (where dividends on the Index Shares (as defined below) are reinvested in the relevant Index), and where dayt is an Ex-Dividend Date, the Capitalised Exercise Price will be calculated as follows and rounded upwards or downwards in accordance with the Capitalised Exercise Price Rounding Rule specified in the applicable Final Terms:

for the purposes of this definition:

"Applicable Withholding Tax" means the applicable withholding taxes or deduction of taxes at the source by or on behalf of any applicable authority having power to tax in respect of cash dividends and/or other cash distributions payable in respect of the relevant Index Share pursuant to the applicable double taxation treaty or domestic law prevailing at the time of the distribution:

"CEP<sub>t-1</sub>" means the Capitalised Exercise Price applicable on day<sub>t-1</sub>, provided that the Capitalised Exercise Price applicable on the Issue Date ("CEPInitial") shall be equal to the Exercise Price;

"Dividend Adjustment Amount" means, in respect of an Ex-Dividend Date, an amount determined by the Calculation Agent equal to:

- (a) with respect to OET Call Certificates, (i) the sum of the cash dividends and/or other cash distributions payable in respect of the relevant Underlying Reference (or in the case of an Index, in respect of each Index Share) related to such Ex-Dividend Date net of applicable withholding taxes or deduction of taxes at the source by or on behalf of any applicable authority having power to tax in respect of such a dividend pursuant to the applicable double taxation treaty or domestic law prevailing at the time of the distribution multiplied by (ii) the Dividend Percentage; or
- (b) with respect to OET Put Certificates, (i) the sum of the gross cash dividends and/or other cash distributions payable in respect of the relevant Underlying Reference (or in the case of an Index, in respect of each Index Share) related to such Ex-Dividend Date multiplied by (ii) the Dividend Percentage;

"Dividend Percentage" means the percentage specified as such in the applicable Final Terms;

"Exercise Price" means the price determined by the Calculation Agent and specified as such in the applicable Final Terms;

"Financing Rate<sub>t-1</sub>" means, the Financing Rate applicable on day<sub>t-1</sub>;

"Futures Rollover Adjustment Amount" means an amount, which may be positive or negative, calculated by the Calculation Agent representing the cost to the Issuer and/or its Affiliates of unwinding its hedging arrangements in the Current Exchange-traded Contract or the relevant Futures Contract, as the case may be, less the cost to the Issuer and/or its Affiliates of establishing hedging arrangements in the next Current Exchange-traded Contract or Futures Contract, as the case may be, in each case in respect of the relevant Futures Rollover Date, such amount to be allocated pro rata amongst the Certificates; and

"UCEPt-1" means the Unrounded Capitalised Exercise Price applicable on dayt-1, provided that the Unrounded Capitalised Exercise Price applicable on the Issue Date ("UCEPInitial") shall be equal to the Exercise Price;

The Capitalised Exercise Price will be made available (subject to technical failure) during normal business hours on any Local Business Day during the term of the OET Certificates, on the OET Website(s) specified in the applicable Final Terms or such other website as may be notified to the Holders;

"Conversion Rate" means, in respect of a day, the rate of exchange (including any rates of exchange pursuant to which the relevant rate of exchange is derived) between the currency of the relevant Underlying Reference and the Settlement Currency, as specified as such in the applicable Final Terms on such day;

"Ex-Dividend Date" means, with respect to a Share (in respect of which a dividend is paid) or share comprising an Index (an "Index Share"), the date on which such Share or Index Share becomes "ex-dividend" as determined by the Calculation Agent;

"Final Price" means the Settlement Price or, in the case of Commodity Securities, the Relevant Price on the Valuation Date or Optional Redemption Valuation Date, as applicable;

"Final Price Early" means the price of the relevant Underlying Reference, determined by the Calculation Agent on the basis of the price obtained by unwinding any underlying related hedging arrangements in respect of the relevant OET Certificates during the three-hour period immediately following the occurrence of the relevant Automatic Early Redemption Event, provided that (i) the Final Price Early in respect of an OET Call Certificate will be no lower than the lowest Observation Price and (ii) the Final Price Early in respect of an OET Put Certificate will be no greater than the highest Observation Price, in each case determined by the Calculation Agent during such three-hour period, or otherwise, during the opening hours of the relevant Exchange. With respect to OET Certificates relating to an Index or Share the above-mentioned three-hour period shall be counted during the opening hours of the relevant Exchange. Accordingly, if the period between the occurrence of the Automatic Early Redemption Event and the official closing time of the relevant Exchange is less than three hours, then the observation period shall extend to the following Relevant Business Day, until a full period of three hours has passed since the occurrence of the Automatic Early Redemption Event. With respect to Currency OET Certificates and Commodity OET Certificates, if a period during a Relevant Business Day is specified in the applicable Final Terms as the Observation Time and the period between the occurrence of the Automatic Early Redemption Event and the end of that period is less than the above mentioned three-hour period, then the observation period shall extend to the following Relevant Business Day beginning at 8:00 am (CET time) until a full period of three hours has passed since the occurrence of the Automatic Early Redemption Event;

"Financing Rate" means, if applicable, in respect of a calendar day (day<sub>t</sub>), the rate calculated as

Financing Rate Percentage + Interbank Rate 1 – Interbank Rate 2.

"Financing Rate Percentage" means, in the case of OET Call Certificates, the positive rate and, in the case of OET Put Certificates, the negative rate, specified in the applicable Final Terms Provided That the Calculation Agent may, in good faith and in a commercially reasonable manner, select an alternative rate which must be within the Financing Rate Range.

"Financing Rate Range" means the range specified as such in the applicable Final Terms.

**Interbank Rate 1** means the offered quotation for the rate which appears on the Interbank Rate 1 Screen Page at the Interbank Rate 1 Specified Time on dayt as determined by the Calculation Agent in its discretion, acting in good faith and in a commercially reasonable manner, for deposits in the Settlement Currency or the relevant currency of the Underlying Reference as the case may be, in the interbank market with a maturity of either three months, one month or overnight. In the event that the Interbank Rate 1 Screen Page is not available or no such offered quotation appears, the Calculation

Agent will determine the Interbank Rate 1 as the rate it determines would have prevailed but for such non-availability or other event acting in good faith and in a commercially reasonable manner.

**Interbank Rate 1 Screen Page** means the source specified in the applicable Final Terms.

**Interbank Rate 1 Specified Time** means the time specified in the applicable Final Terms or, if no such time is specified, the customary time as of which the relevant Interbank Rate 1 is published.

**Interbank Rate 2** means the offered quotation for the rate which appears on the Interbank Rate 2 Screen Page at the Interbank Rate 2 Specified Time on day<sub>t</sub> as determined by the Calculation Agent in its discretion, acting in good faith and in a commercially reasonable manner, for deposits in the Settlement Currency or the relevant currency of the Underlying Reference as the case may be, in the interbank market with a maturity of either three months, one month or overnight. In the event that the Interbank Rate 2 Screen Page is not available or no such offered quotation appears, the Calculation Agent will determine the Interbank Rate 2 as the rate it determines would have prevailed but for such non-availability or other event acting in good faith and in a commercially reasonable manner.

Interbank Rate 2 Screen Page means the source specified in the applicable Final Terms.

**Interbank Rate 2 Specified Time** means the time specified in the applicable Final Terms or, if no such time is specified, the customary time as of which the relevant Interbank Rate 2 is published.

"Local Business Day" means a day (other than a Saturday or a Sunday) on which commercial banks are open for general business (including dealings in foreign exchange and foreign currency deposits) in the Local Business Day Centre(s) specified in the applicable Final Terms;

"Observation Price" means the "official level", "opening price", "official close", "closing price", "purchase price", "sale price", "last price", "bid price", "asked price", "traded price", "official settlement price", "daily settlement price", "high", "mid", "low", "bid high", "bid low", "ask high", "ask low" as specified in the applicable Final Terms, of the Underlying Reference published by the Observation Price Source as determined by the Calculation Agent at the Observation Time(s);

"Observation Price Source" means the source specified as such in the applicable Final Terms;

"Observation Time(s)" means the time(s) or period(s) of observation specified as such in the applicable Final Terms;

"Parity" means the number specified as such in the applicable Final Terms;

"Relevant Business Day" means, unless otherwise specified in the applicable Final Terms, an Exchange Business Day (in respect of OET Certificates other than Commodity OET Certificates, Currency OET Certificates or OET Certificates relating to a Custom Index), a Custom Index Business Day (in respect of Custom Index Securities), a Commodity Business Day (in respect of Commodity Securities) or a Scheduled Trading Day (in respect of Currency Securities), as applicable;

### "Reset Date" means:

(a) if Option 1 is specified in the relevant Final Terms, (i) each day in each calendar month specified as such in the relevant Final Terms, provided that if such day is not a Business Day, the Reset Date shall be the next following Business Day and (ii) each day on which an adjustment pursuant to Index Condition 3 (Adjustment to an Index), Index Condition 6 (Adjustments to a Custom Index and Custom Index Disruption, Index Condition 9.2 (Rolling Futures Contract Securities), Index Condition 9.3 (Adjustment to an Exchange-traded

Contract), Index Condition 9.4 (NonCommencement or Discontinuance of an Exchange-traded Contract), Share Condition 3 (Potential Adjustment Events) and Share Condition 4 (Extraordinary Events), Debt Condition 7 (Rolling Futures Contract Securities), Debt Condition 8 (Adjustment to an Exchange-traded Contract) and Debt Condition 9 (Non-Commencement or Discontinuance of an Exchange-traded Contract), Commodity Condition 2 (Market Disruption), Commodity Condition 6 (Rolling Futures Contract Securities), Currency Condition 2 (Disruption Events) and Futures Condition 3 (Adjustments to a Future) takes effect. For the purposes hereof, any such adjustment shall be deemed to take effect:

- (i) pursuant to Index Condition 3.1, Index Condition 6.1 and Commodity Condition 4(a), on the day the relevant successor index or Successor Commodity Index is deemed to be the Index or Commodity Index, as the case may be;
- (ii) pursuant to Index Condition 6.2(a)(i), Index Condition 6.2(a)(ii)(A), Index Condition 6.2(b)(i) and Index Condition 6.2(b)(ii)(A), on the Scheduled Custom Index Business Day deemed to be the relevant Valuation Date;
- (iii) pursuant to Index Condition 3.2, on the day the Calculation Agent following the occurrence of an Index Adjustment Event calculates the relevant value, level or price of the Index;
- (iv) pursuant to Debt Condition 9(c), on the day the Calculation Agent replaces the relevant Exchange-traded Contract affected by the Non-Commencement or Discontinuance of an Exchange-traded Contract;
- (v) pursuant to Currency Condition 3, on the day the Calculation Agent applies the applicable Disruption Fallback; and
- (vi) pursuant to Futures Condition 3.1 (a), on the day the Calculation Agent uses the Future so modified or replaces in lieu of the initial Future.
- (b) if Option 2 is specified in the relevant Final Terms, each calendar day in the period from and excluding the Issue Date to and including the Valuation Date.

"Security Percentage" means the percentage specified as such in the applicable Final Terms. The Security Percentage may be adjusted by the Calculation Agent on each Reset Date in order to take into account changes in market conditions (including, in particular, volatility), provided that the adjusted Security Percentage (a) unless the Security Percentage is equal to zero, falls between the "Minimum Security Percentage" and the "Maximum Security Percentage" specified in the applicable Final Terms and (b) does not trigger the occurrence of an Automatic Early Redemption Event;

"Security Threshold" means the amount calculated as follows by the Calculation Agent and rounded upwards or downwards in accordance with the Security Threshold Rounding Rule specified in the applicable Final Terms:

(a) in the case of OET Call Certificates, an amount equal to the product, rounded in accordance with the Security Threshold Rounding Rule specified in the applicable Final Terms, of (i) the Capitalised Exercise Price as at the relevant Reset Date and (ii) one, plus the Security Percentage; and (b) in the case of OET Put Certificates, an amount equal to the product, rounded in accordance with the Security Threshold Rounding Rule, (i) of the Capitalised Exercise Price as at the relevant Reset Date and (ii) one, minus the Security Percentage,

which, in each case, is available (subject to technical problems) during normal business hours on any Local Business Day during the term of the relevant OET Certificates on the OET Website(s) specified in the applicable Final Terms or such other website as may be notified to the Holders.

For the avoidance of doubt, the Security Threshold calculated by the Calculation Agent in accordance with the provisions of this Annex shall, in case of any discrepancy, prevail over the Security Threshold published on the OET Website. The publication of the Security Threshold on the applicable OET Website(s) is for information purposes only and may be subsequently corrected should the amount published differ from the Security Threshold calculated by the Calculation Agent;

"Settlement Currency" means Euro, unless otherwise specified in the applicable Final Terms;

"Underlying Reference" means the relevant Index, Share, Commodity, Subject Currency, Debt Instrument or other basis of reference to which the relevant Certificates relate, as specified in the Product Specific Provisions of the applicable Final Terms; and

#### "Valuation Date" means:

- (a) the date designated as such by the Issuer, acting in good faith, provided that such date is determined by the Issuer and notified to the Holders in accordance with Condition 10 at the latest on the tenth (10th) Relevant Business Day preceding the contemplated Valuation Date or, if such date is not a Relevant Business Day, the next following Relevant Business Day. Other than in the case of Commodity OET Certificates, the provisions of (a)(i) or (a)(ii), as applicable, of the definition of "Valuation Date" in Condition 25 shall apply if any such day is a Disrupted Day and, in the case of Commodity OET Certificates, the provisions of the definition of "Pricing Date" in the Commodity Conditions will apply if such day is a Commodity Disrupted Day; or
- (b) if Automatic Early Redemption is specified as being applicable in the applicable Final Terms and an Automatic Early Redemption Event occurs, the Relevant Automatic Early Redemption Valuation Date or if such date is not a Relevant Business Day, the next following Relevant Business Day,

in each case, subject to adjustment in accordance with the relevant Conditions.

If (i) the Issuer designates a date as being the Valuation Date in accordance with these Terms and Conditions and (ii) an Automatic Early Redemption Event occurs after such designation but prior to the designated Valuation Date, then the Valuation Date shall be deemed to be the Relevant Automatic Early Redemption Valuation Date as determined pursuant to this definition.

# 2. Automatic Early Redemption

If "Automatic Early Redemption" is specified as being applicable in the applicable Final Terms, then unless previously redeemed or purchased and cancelled, if an Automatic Early Redemption Event occurs, then the Certificates will be automatically redeemed in whole, but not in part, on the date falling the number of Business Days specified in the applicable Final Terms following the Valuation Date (the "Automatic Early Redemption Date") and the amount payable by the Issuer upon

# **USE OF PROCEEDS**

The net proceeds from each issue of Securities by BNPP B.V. or BNPP will become part of the general funds of BNPP B.V. or BNPP, as the case may be. Such proceeds may be used to maintain positions in options or futures contracts or other hedging instruments.

#### DESCRIPTION OF BNPP INDICES

The Index Methodology governing each Index shall be available on https://indices-globalmarkets/bnpparibas.com/nr/@CodeCInergy@.pdf as soon as such Index is the Underlying Reference in respect of a product which is under the scope of the Prospectus Directive. The Cinergy Code is specified as set out in the tables below.

# In any case and for all the indices the following part shall be included:

The objective of each Index comprised in a Family Index is to provide synthetic exposure to the performance as the case may be appropriate of a notional basket of Equity, Fund Shares, FX, Bond Rate, Money Market Rate, Index, Custom Index, Commodity, ETI or other Index component types (the "**Index Components Types**") in accordance with the objective of the Index comprised in the category of indices as described below.

The following indices shall be Excess Return/Total Return, Price Return or Cash Less ("Cash Kind"). As a consequence, if the Index is an "Excess Return" index, the level of the index will reflect the performance of the strategy of the index above an applicable money market rate. If the Index is a "Total Return" index, the level of the index will reflect a value assuming reinvestment of all or a part of dividends and distributions (as the case may be declared or/paid by underlying index components). If the Index is a "Price Return" index, the level of the index will reflect a value assuming no reinvestment of dividends or distributions (declared/paid by underlying index components). At last, if the Index is a "Cashless" index as it is constituted of components that require little or no cash to hedge in order to obtain the economic exposure and risk required by the index strategy, the level of the index will not take into account money market interest that would be ordinarily be payable when hedging the performance of an index which would require a cash investment equal to the value of the Index.

If any Index component (the "Index Component") of an Index ceases to exist or is, or would be, subject to an adjustment pursuant to the provisions of the Index rules in respect of that Index Component, the Index Calculation Agent may, acting in good faith and in a commercially reasonable manner, (a) effect no change to the Index, (b) adjust the Index as it deems appropriate including, but not limited to, replacing such Index Component with a replacement Index Component or the Index Calculation Agent and the Index Sponsor may continue to calculate and publish (as applicable) the Index without such Index Component or any replacement therefore, subject to the BNP Paribas Index proprietary methodology (the "Index Methodology"), or (c) terminate the Index. The aim of the Index Calculation Agent when making any such operational adjustments is to ensure that, so far as possible, the basic principles and economic effect of the Index are maintained.

Following the Index Start Date, the Index Calculation Agent shall review the composition of the Index and the Index weightings of the Index Components within the Index on an ongoing basis and in accordance with the Index Methodology comprised into the Index rules (the "**Rules**") governing the Index.

- 1. GURU Indices
- 2. Thematic Mutual Fund Indices
- 3. Thematic Equity Indices
- 4. Fixed Exposure Indices
- 5. Risk Control Indices
- 6. Millenium Indices

- 7. Platinium Indices
- 8. Harbour Indices
- 9. Flexinvest Indices
- 10. Volatility Indices
- 11. Buy Write Indices
- 12. Alternative Strategy Indices
- 13. Optimiser Indices
- 14. Liberty Indices
- 15. Alternative Synthetic Tracker Indices
- 16. Daily Weekly Indices
- 17. Commodity Indices

# 1. GURU Indices

1	Index strategy, investment policy, objective of the Index	The objective of each Index is to provide a positive exposure ("Long") or positive and negative exposure ("Long /Short") to the performance of a notional basket of 'Equity' Index Components, that track the price movements of shares of companies selected through a BNP Paribas proprietary methodology
2	Description of the process of selecting components weighting factors	Components are selected following a process based on different potential indicators such as profitability of the business model, perspectives, valuation, price based.
3	Methods and formulae of calculation	The Index Methodology governing each Index shall be available on https://indices-globalmarkets/bnpparibas.com/nr/@CodeCInergy@.pdf as soon as such Index is the underlying of a product which is under the scope of the Prospectus Directive.
4	Index Calculation Agent	Unless specifically described in the descriptions below, the Index is calculated, maintained, and published by BNP Paribas Arbitrage (the "Index Calculation Agent") and sponsored by BNP Paribas (the "Index Sponsor").
5	Adjustment rules	The Rules governing each Index shall be available on https://indices-globalmarkets/bnpparibas.com/nr/@CodeCInergy@.pdf as soon as such Index is the underlying of a product which is under the scope of the Prospectus Directive.
6	Frequency review	Monthly
7	Type of index	All Indices listed in the table below are part of the GURU Indices family of BNP Paribas indices

Ī	8	Index Currency	As described in the table below

Index Name	Currency	Long or Long /Short	Cash Kind	Universe	Min Exposure	Max Exposure	Volatilit y Target	Bloomber g Code	Calculat ion Agent	Cinergy Code
BNP Paribas GURU Europe Long TR EUR	EUR	Long	TR	Europe	70%	100%	32%	BNPGEL TR	Solactive	GELMTR
BNP Paribas GURU Europe Long ER 10 EUR	EUR	Long	ER	Europe	0%	150%	10%	BNPGEL 10	-	GEL10M AER
BNP Paribas GURU Europe Long ER 15 EUR	EUR	Long	ER	Europe	0%	150%	15%	BNPGEL 15	-	GEL15M AER
BNP Paribas GURU Europe Long/Short TR EUR	EUR	Long/Sh ort	TR	Europe	0%	100%	10%	BNPGEL ST	Solactive	GELSTM ATR
BNP Paribas GURU Europe Long/Short ER EUR	EUR	Long/Sh ort	ER	Europe	0%	100%	10%	BNPGEL SE	Solactive	GELSEM AER
BNP Paribas GURU US Long TR USD	USD	Long	TR	US	70%	100%	32%	BNPGUL TR	Solactive	GULTMT R
BNP Paribas GURU US Long ER 10 USD	USD	Long	ER	US	0%	150%	10%	BNPGUL 10	-	GUL10M AER
BNP Paribas GURU US Long ER 15 USD	USD	Long	ER	US	0%	150%	15%	BNPGUL 15	-	GUL15M AER
BNP Paribas GURU US Long/Short TR USD	USD	Long/Sh ort	TR	US	0%	100%	10%	BNPGUL ST	Solactive	GULSTM ATR
BNP Paribas GURU US Long/Short ER USD	USD	Long/Sh ort	ER	US	0%	100%	10%	BNPGUL SE	Solactive	GULSEM AER
BNP Paribas GURU Asia ex Jp Long TR USD	USD	Long	TR	Asia	70%	100%	32%	BNPGAL TR	Solactive	GAL2TR
BNP Paribas GURU Asia ex Jp ex India Long ER 15 USD	USD	Long	ER	Asia	0%	100%	15%	BNPIGA1 5	-	GAXI15E R
BNP Paribas GURU Asia ex Jp ex India Long ER 20 USD	USD	Long	ER	Asia	0%	100%	20%	BNPIGA2 0	-	GAXI20E R
BNP Paribas GURU Global Emerging Long TR USD	USD	Long	TR	Emerging Markets	70%	100%	32%	BNPIGE MT	Solactive	GEMTTR
BNP Paribas GURU Global Emerging Long ER 18 USD	USD	Long	ER	Emerging Markets	0%	100%	18%	BNPIGE1 8	-	GE18ER
BNP Paribas GURU World Developed Long TR USD	USD	Long	TR	World Develope d	70%	100%	32%	BNPIGW DT	Solactive	GWDTTR
BNP Paribas GURU World	USD	Long	ER	World Develope	0%	100%	10%	BNPIGD1 0	-	GWD10E R

Index Name	Currency	Long or Long /Short	Cash Kind	Universe	Min Exposure	Max Exposure	Volatilit y Target	Bloomber g Code	Calculat ion Agent	Cinergy Code
Developed Long ER 10 USD				d						
BNP Paribas GURU World Developed Long ER 15 USD	USD	Long	ER	World Develope d	0%	100%	15%	BNPIGD1 5	-	GWD15E R
BNP Paribas GURU All Country Long TR USD	USD	Long	TR	Worldwid e	70%	100%	32%	BNPIGW AT	Solactive	GWATTR
BNP Paribas GURU All Country Long ER 10 USD	USD	Long	ER	Worldwid e	0%	100%	10%	BNPIGW 10	-	GWA10E R
BNP Paribas GURU All Country Long ER 15 USD	USD	Long	ER	Worldwid e	0%	100%	15%	BNPIGW 15	-	GWA15E R
BNP Paribas Conviction Action Monde ER	EUR	Long	ER	Worldwid e	0%	100%	10%	BNPICA WD	-	CAWDER
BNP Paribas Conviction Action Europe ER	EUR	Long	ER	Europe	0%	100%	10%	BNPICAE U	-	CAEUER
BNP Paribas GURU All Country volcap 10 ER EUR ER	EUR	Long	ER	Worldwid e	0%	100%	10%	BNPIGW EE	-	GWEEER
GURU L/S volcap 7 TR EUR	EUR	Long/Sh ort	TR	Europe+ US	0%	100%	7%	BNPILST R	Solactive	GLSTMA TR
GURU L/S volcap 7 ER EUR	EUR	Long/sh ort	ER	Europe+ US	0%	100%	7%	BNPILSE R	Solactive	GLSEMA ER
GURU L/S volcap7 ER USD	USD	Long/sh ort	ER	Europe+ US	0%	100%	7%	BNPI50E U	-	GLSEUM AER
GURU L/S volcap7 TR USD	USD	Long/Sh ort	TR	Europe+ US	0%	100%	7%	BNPI50T U	-	GUGLST TR
GURU L/S volcap 7 ER HUF ER	HUF	Long/Sh ort	ER	Europe+ US	0%	100%	7%	BNPILSE H	-	GULSEH ER
BNPP GURU Europe isovol 15 ER Net	EUR	Long	ER	Europe	0%	150%	15%	BNPIGE1 5	-	GE15MA RKITER
BNPP GURU Europe isovol 10 ER Net	EUR	Long	ER	Europe	0%	150%	10%	BNPIGE1 0	-	GE10MA RKITER
BNPP GURU US isovol 15 ER Net	EUR	Long	ER	US	0%	150%	15%	BNPIGU1 5	-	GU15ER
BNPP GURU US isovol 15 ER Net (RUB)	RUB	Long	ER	US	0%	150%	15%	BNPIGR1 5	-	GR15ER
Guru Asia x Japan x India Naked Net USD TR	USD	Long	TR	Asia	0	-	-	BNPIGA XI	Solactive	GAXITR
GURU Global Emerging 6% Volatility target	USD	Long	ER	Emerging Markets	0	-	0.06	BNPIGE M6	Solactive	GEM61E R
Guru All Country Total Return USD Net TR	USD	Long	TR	Worldwid e	0	1	-	BNPIGW AN	Solactive	GWANTR

		Long or	Cash		Min	Max	Volatilit	Bloomber	Calculat	Cinergy
Index Name	Currency	Long /Short	Kind	Universe	Exposure	Exposure	y Target	g Code	ion Agent	Code
Guru World Developed Naked Net TR	USD	Long	TR	World Develope d	0	1	-	BNPIGW DN	-	GWDNTR
Guru Asia x Japan Naked Gross TR Index	USD	Long	TR	Asia	0	1	0.32	BNPGAL GT	Solactive	GALGTR
Guru Asia x Japan x India Naked Gross TR Index	USD	Long	TR	Asia	0	1	-	BNPIGA XG	Solactive	GAXGTR
Guru Global Emerging Gross TR Index	USD	Long	TR	Emerging Markets	0	1	-	BNPIGE MG	Solactive	GEMGTR
Guru Europe short naked TR Index	EUR	Long	TR	Europe	0	1	-	BNPGES TR	Solactive	GESTR
Guru US long naked TR Index	USD	Long	TR	US	0	1	-	BNPGUL NT	Solactive	GULNTT R
Guru US short naked TR Index	USD	Long	TR	US	0	1	-	BNPGUS TR	Solactive	GUSTR
Guru All Country Total Return USD Gross TR	USD	Long	TR	Worldwid e	0	1	-	BNPIGW AG	Solactive	GWAGTR
Guru Global Developed Naked Gross TR	USD	Long	TR	World Develope d	0%	100%	-	BNPIGW DG	Solactive	GWDGTR
BNP Paribas High Dividend Yield Europe TR EUR index	EUR	Long	TR	Europe	0%	100%	-	BNPIHD EN	Solactive	HDENTR
Guru All Country Islamic Vol Cap 10 USD ER	USD	Long	ER	Worldwid e	0%	100%	0.1	BNPIGI1 0	-	GI10ER
Guru All Country Islamic Total Return USD Gross	USD	Long	TR	Worldwid e	-	-	-	BNPIGWI G	Solactive	GWIGTR
BNP Paribas Low Volatility Risk Premium Long Factor Europe TR Index	EUR	Long	TR	Europe	-	-	-	BNPILVL F	-	LVLFTR
BNP Paribas Low Volatility Risk Premium Europe ER Index	EUR	Long	ER	Europe	-	-	-	BNPILVR P	-	LVRPER
Markit Guru Long Europe Naked TR	EUR	Long	TR	Europe	-	-	-	BNPGEL NT	Solactive	GELNMT R
BNP Paribas Guru Global Emerging Net Index	USD	Long	TR	Emerging Markets	-	-	-	BNPIGE MN	-	GEMN
BNP Paribas High Dividend Yield US TR USD index	USD	Long	TR	US	-	-	-	BNPIHD UN	Solactive	HDUNTR
BNP Paribas GURU L/S Market Neutral volcap 7 ER	EUR	Long/Sh ort	ER	Europe + US	0%	100%	0.07	BNPILSN E	-	LSNEER

Index Name	Currency	Long or Long /Short	Cash Kind	Universe	Min Exposure	Max Exposure	Volatilit y Target	Bloomber g Code	Calculat ion Agent	Cinergy Code
Index										

# 2. Thematic Mutual Fund Indices

1	Index strategy, investment policy, objective of the Index	The objective of each Index is to provide a long only exposure to the performance of a portfolio of 'Fund Shares' Index Component Types that are exposed to a given investment strategy ("Thematic").
2	Description of the process of selecting components weighting factors	Indices are generally equally weighted with components respecting performance and AUM constraints
3	Methods and formulae of calculation	The Index Methodology governing each Index shall be available on https://indices-globalmarkets/bnpparibas.com/nr/@CodeCInergy@.pdf as soon as such Index is the underlying of a product which is under the scope of the Prospectus Directive.
4	Index Calculation Agent	Unless specifically described in the descriptions below, the Index is calculated, maintained, and published by BNP Paribas Arbitrage (the "Index Calculation Agent") and sponsored by BNP Paribas (the "Index Sponsor").
5	Adjustment rules	The Rules governing each Index shall be available on https://indices-globalmarkets/bnpparibas.com/nr/@CodeCInergy@.pdf as soon as such Index is the underlying of a product which is under the scope of the Prospectus Directive.
6	Frequency review	Fixed basket
7	Type of index	All Indices listed in the table below are part of the Thematic Mutual Fund Indices family of BNP Paribas indices
8	Index Currency	As described in the table below

Index Name	Currency	Cash Kind	Thematic	Min Exposure	Max Exposure	Volatility Target	Bloomberg Code	Cinergy Code
BNP Paribas Starfonds EUR ER Index ER	EUR	ER	Star managers	0%	150%	5.00%	BNPISFEU	SFEUER
BNP Paribas Income Star Fund Index EUR ER	EUR	ER	Star managers	0%	150%	4.50%	BNPIICST	ICSTER
BNP Paribas Russia Funds Index USD ER	USD	ER	Russia	0%	150%	18.00%	BNPIRUU E	RUUEER
BNP Paribas Fond Europe ER	EUR	ER	International Stocks	0%	150%	15.00%	BNPIFEEE	FEEEER
BNP Paribas Flexible Fund Stars ER	EUR	ER	Flexible Star Managers	0%	150%	5.00%	BNPIFLST	FLSTER
BNP Paribas Star Absolute Return Funds CNSL Index ER	EUR	ER	Absolute Return	0%	150%	6.00%	BNPICNSL	CNSLER

Index Name	Currency	Cash	Thematic	Min	Max	Volatility	Bloomberg	Cinergy
	·	Kind		Exposure	Exposure	Target	Code	Code
BNP Paribas LATAM Equity Funds ER USD Index ER	USD	ER	LATAM	0%	150%	18.00%	BNPILAU E	LAUER
BNP Paribas EM Square Index ER	EUR	ER	Emerging Markets	0%	150%	10.00%	BNPIEME2	EME2ER
BNP Paribas Flexible Star Managers (PLN Hedged) Index ER	PLN	ER	Flexible Star Managers	0%	150%	15.00%	BNPIFLSM	FLSMER
BNP Paribas Flexible Fund Stars Index (GBP) ER	GBP	ER	Flexible Star Managers	0%	150%	15.00%	BNPIFLSG	FLSGER
BNP Paribas SLI Enhanced Absolute Return Index EUR TR	EUR	TR	Absolute Return	0%	150%	15.00%	BNPIGAR E	GARPR
BNP Paribas Emerging Markets Debt & Equity Funds Index USD ER	USD	ER	Emerging Markets	0%	150%	10.00%	BNPIEMU E	EMUEER
BNP Paribas Emerging Markets Debt & Equity Funds EUR Hedged ER	EUR	ER	Emerging Markets	0%	150%	10.00%	BNPIEME E	EMEEER
BNP Paribas Russia Funds Index EUR Hedged ER	EUR	ER	Russia	0%	150%	18.00%	BNPIRUEE	RUEEER
BNP Paribas Africa Funds Index EUR ER	EUR	ER	Africa	0%	150%	15.00%	BNPIAFEE	AFEEER
BNP Paribas Africa Funds Square Index ER	EUR	ER	Africa	0%	150%	15.00%	BNPIAFE2	AFE2ER
BNP Paribas High Yielding Bond Fund EUR ER Index ER	EUR	ER	High Yield	0%	150%	5.00%	BNPIHYB F	HYBFER
BNP Paribas High Yield and Emerging Bond Funds TR	EUR	TR	High Yield	0%	150%	3.00%	BNPIHYE T	HYETR
BNP Paribas High Yield and Emerging Bond Funds ER	EUR	ER	High Yield	0%	150%	3.00%	BNPIHYE E	HYEER
BNP Paribas Global High Yield and Investment Grade Bond Funds USD Index ER	USD	ER	High Yield	0%	150%	3.00%	BNPIHIUE	HIUEER
BNP Paribas Global High Yield and Investment Grade Bond Funds EUR Index ER	EUR	ER	High Yield	0%	150%	3.00%	BNPIHIEE	HIEEER
BNP Paribas CHINDIA	EUR	ER	CHINDIA	0%	150%	18.00%	BNPICIEE	CIEER

Index Name	Currency	Cash Kind	Thematic	Min Exposure	Max Exposure	Volatility Target	Bloomberg Code	Cinergy Code
Equity Funds EUR ER Index ER								
BNP Paribas LATAM Equity Funds ER EUR Hedged Index ER	EUR	ER	LATAM	0%	150%	5.00%	BNPILAEE	LAEER
BNP Paribas CHINDIA Equity Funds USD Hedged ER Index ER	USD	ER	CHINDIA	0%	150%	18.00%	BNPICIUE	CIUER
BNP Paribas Real Estate Funds USD Hedged Index ER	USD	ER	Real Estate	0%	150%	5.00%	BNPIREUE	REUEER
BNP Paribas Real Estate Funds (HUF Hedged) Excess Return Index ER	HUF	ER	Real Estate	0%	150%	10.00%	BNPIREHE	REHER
BNP Paribas Gold & Precious Metals Funds EUR ER Index ER	EUR	ER	Commodities	0%	150%	15.00%	BNPIGPEE	GPEER
BNP Paribas Africa Funds Index USD ER	USD	ER	Africa	0%	150%	15.00%	BNPIAFUE	AFUEER
Emergents & Investissement Index ER	EUR	ER	Emerging Markets	0%	150%	15.00%	BNPIEMIN	EMINER
BNP Paribas Europe America and Emergent ER	EUR	ER	Europe+US+ Emerging Markets	0%	150%	15.00%	BNPIEAE M	EAEMER
BNP Paribas Strategic Convictions Index ER	EUR	ER	Convictions	0%	150%	10.00%	BNPISCEE	SCEER
DobriniaNikitic h Mutual Fund Isovol ER	RUB	ER	Mutual Fund	0%	n.a	25.00%	BNPIDNR E	DNRER
BNP Paribas Gold & Precious Metals Funds USD Hedged ER Index ER	USD	ER	Commodity	0%	1.5	15.00%	BNPIGPUE	GPUER
Dobrynia Index USD ER	USD	ER	Dobrynia funds	0%	n.a	25.00%	BNPIDNU R	DNUER
GOVERNMEN T BOND FUND INDEX ER	EUR	ER	Government Bond	100%	1	n.a	BNPIGBTE	GBER
BNP Paribas Emerging Market Corporates Debt EUR ER Index ER	EUR	ER	Emerging Markets	0%	1.5	4.00%	BNPIECEE	ECEEER
Indeks Funduszy Rynkow Wschodzacych ER	PLN	ER	Rynkow Wschodzacyc funds	0%	1.5	8.00%	ENHAEMP L	ENHAEMP L9ER
Cadiz SA tracker Risk	ZAR	ER	South Africa	0%	1	15.00%	BNPICSAE	CSAEER

Index Name	Currency	Cash Kind	Thematic	Min Exposure	Max Exposure	Volatility Target	Bloomberg Code	Cinergy Code
Controlled 15% Index ER				•	•			
Flexible Fund Stars Index (SEK)	SEK	ER	Flexible Star Managers	0%	1.5	5.00%	ENHAFLS T	ENHAFLS TER
KRW FX- Hedge on BNPIAFE2	KRW	ER	Africa	0%	1.5	15.00%	ENHASHA F	ENHASHA FER
ABN AMRO Top Fixed Income Funds EUR Index	EUR	ER	Global Bonds	0%	1.5	4.00%	ENHAATF E	ENHAATF EER
ABN AMRO Top Fixed Income Funds USD Index	USD	ER	Global Bonds	0%	1.5	4.00%	ENHAATF U	ENHAATF UER
ABN AMRO Top Fixed Income Funds AED Index	AED	ER	Global Bonds	0%	1.5	4.00%	ENHAATF A	ENHAATF AER
BNP Paribas Emerging Markets Local Debt Funds USD Index	USD	ER	Emerging Markets	0%	1.5	5.50%	BNPIEML U	EMLUER
FWR Emerging markets growth opportunities	EUR	TR	Emerging Markets	0%	1.5	10.00%	BNPIEMG O	EMGOTR
BNP Paribas Income Fund Stars Index (RUB)	RUB	ER	Star managers	0%	1.5	4.50%	BNPIICSR	ICSRER
BNP Paribas Flexible Fund Stars Index (USD)	USD	ER	Flexible Star Managers	0%	1.5	5.00%	BNPIFLSU	FLSUER
Flexible Fund Stars Index (GBP)	GBP	ER	Mutual Fund	0%	1.5	5.00%	ENHASTA R	ENHASTA R3ER
African Exposure Fund Index	SEK	ER	Africa	0%	1.5	15.00%	ENHAAFS E	ENHAAFS EER
BNP Paribas Newcits Fund Stars Index	EUR	ER	Mutual Fund	0%	1.5	3.00%	BNPINUST	NUST1ER
Open High Yield	EUR	ER	Mutual Fund	0%	1.5	4.50%	ENHAOH Y	ENHAOH Y1ER
Global Diversified Funds Index	PLN	ER	Mutual Fund	0%	1	10.00%	ENHAGDF I	GDFIER
Diversified Selected Funds ER Index	HUF	ER	Mutual Fund	0%	1	10.00%	ENHADSF E	DSFEER
Alfa Capital Balanced Funds VC Strategy	EUR	TR	Mutual Fund	0%	1.5	7.00%	ENHAACB F	ENHAACB FTR
Globalny Portfel Modelowy ER	PLN	ER	Mutual Fund	0%	1.5	6.00%	ENHAPOR T	ENHAPOR TER
Hungarian Selected Funds ER Index	HUF	ER	Mutual Fund	0%	1	10.00%	ENHASUQ U	ENHASUQ U2ER
Wealth Options BNPP Global Star Performers Index	EUR	TR	Mutual Fund	0%	1	-	BNPIGSPI	IGSPITR
Stabilna Strategia	PLN	TR	Mutual Fund	0%	1	8.00%	BNPIPZUF	PZUFER
Alternative Funds Index (SEK)	SEK	ER	Mutual Fund	0%	1.5	4.00%	ENHAALF I	ALFIER

Index Name	Currency	Cash Kind	Thematic	Min Exposure	Max Exposure	Volatility Target	Bloomberg Code	Cinergy Code
BNP Paribas Real Estate (EUR) ER Index	EUR	ER	Real Estate	0%	1.5	10.00%	BNPIREEE	REEEER
BNP Paribas Real Estate Funds RUB Index	RUB	ER	Real Estate	0%	1.5	10.00%	BNPIRERE	REREER
BNP Paribas Newcits Fund Stars <b>Series 2</b> Index	EUR	ER	Mutual Fund	0%	1.5	4.00%	BNPIN2ST	N2STER
BNP Paribas Income Fund Stars Index (USD)	USD	ER	Star managers	0%	1.5	4.50%	BNPIICSU	ICSUER
Bond Funds Target Vol Index	RUB	ER	Bond Mutual Funds	0%	1.5	4.50%	ENHAPFT V	ENHAPFT VER
BNP Paribas Fd - Income Fund Stars Index (EUR)	EUR	ER	Star managers	0%	1.5	4.50%	BNPIICFT	ICFTER
BNP Paribas Fd  - Income Fund Stars Index (RUB)	RUB	ER	Star managers	0%	1.5	4.50%	BNPIICFR	ICFR
BNP Paribas Fd - Income Fund Stars Index (USD)	USD	ER	Star managers	0%	1.5	450.00%	BNPIICFU	ICFUER
BNP Paribas Fd - Flexible Fund Stars Index (EUR)	EUR	ER	Star managers	0%	1.5	5.00%	BNPIFLFT	FLFTER
BNP Paribas Fd - Flexible Fund Stars Index (USD)	USD	ER	Star managers	0%	1.5	5.00%	BNPIFLFU	FLFUER
BNP Paribas Fd - Newcits- Fund Stars Series 2 Index (EUR)	EUR	ER	Star managers	0%	1.5	4.00%	BNPIN2FT	N2FTER
BNP Paribas Fd - Newcits Fund Stars Series 2 Index (USD)	USD	ER	Star managers	0%	1.5	4.00%	BNPIN2FU	N2FUER
BNP Paribas Fd - Emerging Market Debt & Equity Funds Index (RUB)	RUB	ER	Emerging Markets Corporate Debt	0%	1.5	10.00%	BNPIEMF R	EMFRER
BNP Paribas Fd - Flexible Fund Stars Index (GBP)	GBP	ER	Mutual Fund	0%	1.5	5.00%	BNPIFLFG	FLFGER
Global Fixed Income Funds Index	USD	ER	Fixed Income	0%	1.5	3.50%	ENHAGFI F	GFIFER
BNPP Global Dividend Funds Index	EUR	ER	Dividends	0%	1.5	4.00%	BNPIGDFI	BNPIGDFI ER
BNP Paribas Newcits Fund Stars Series 2 Index (USD)	USD	ER	Flexible Star Managers	-	1.5	4.00%	BNPIN2SU	N2SUER
BNP New Technology USD ER Index	USD	ER	New Technology	0%	1.5	10.00%	BNPINTER	BNPINTER
BNP PBS Multi Asset	EUR	ER	Multi ASSET	0%	1.5	9.00%	BNPIPBS M	BNPIPBS MER

Index Name	Currency	Cash Kind	Thematic	Min Exposure	Max Exposure	Volatility Target	Bloomberg Code	Cinergy Code
Stabilna Strategia Plus	PLN	ER	Strategy	-	1	9.00%	BNPIPZU2	PZU2ER
Alternative Star Funds Index	PLN	ER	Flexible Star Managers	0%	1.5	4.00%	ENHAASF	ASFIER
Diversified Selected Funds II ER	HUF	ER	Diiversified	0%	1	10.00%	ENHADSF 2	DSF2ER
Globalna Strategia	PLN	ER	Strategy	-	1	9.00%	ENHAGLS T	ENHAGLS TER
Advanced Fund Index	EUR	ER	Advanced	-	-	-	ENHAMA NF	ENHAMA NFER
Newcits Selection Index	EUR	ER	Flexible Star Managers	0%	1.5	3.00%	ENHANE WC	ENHANE WCER
BNP Paribas Fd - Emerging Markets Debt & Equity Funds Index (EUR)	EUR	ER	Emerging Market	0%	1.5	10.00%	BNPIEMF T	EMFTER
BNP Paribas Fd - Global High Yield and Investment Grade Bond Funds Index (EUR)	EUR	ER	High Yield	0%	1.5	3.00%	BNPIHIFT	HIFTER
BNP Paribas Fd - Strategic Bond Fund Stars Index (EUR)	EUR	ER	High Yield	0%	1.5	2.50%	BNPISBFT	SBFTER
BNP Paribas Fd  - Emerging Markets Corporate Debt Funds Index (EUR)	EUR	ER	Emerging Market	0%	1.5	4.00%	BNPIECFT	ECFTER
Alternative Funds Index (EUR)	EUR	ER	Mutual Fund	0%	1.5	4.00%	ENHAALF E	ALFEER
BNP Paribas Fd -Africa Equities Funds Index (EUR)	EUR	ER	Africa	0%	1.5	15.00%	BNPIAEFT	AEFT
BNP Paribas Fd -Africa Equities Funds Index (SEK)	SEK	ER	Africa	0%	1.5	15.00%	BNPIAEFS	AEFS
BNP Paribas Fd - Real Estate Funds Index (EUR)	EUR	ER	Real Estate	0%	1.5	10.00%	BNPIREFT	BNPIREFT
BNP Paribas Fd - Real Estate Funds Index (USD)	USD	ER	Real Estate	0%	1.5	10.00%	BNPIREFU	BNPIREFU
Newcits II Fund Index (SEK)	SEK	ER	Mutual Fund	0%	1.5	4.00%	ENHAALF 2	ALF2ER
BNP Paribas MS - Income Fund Stars Series 2 Index (EUR)	EUR	ER	Income Funds	0%	1.5	5.00%	BNPI2CM T	2CMTER
BNP Paribas MS- Income Fund Star Series 2 Index (USD)	USD	ER	Income Funds	0%	1.5	5.00%	BNPI2CM U	2CMUER
BNP Paribas Ms – MultiStrat Fund Stars Index (EUR)	EUR	ER	Mutual Fund	0%	1.5	4.00%	BNPIMSFT	MSFT

Index Name	Currency	Cash Kind	Thematic	Min Exposure	Max Exposure	Volatility Target	Bloomberg Code	Cinergy Code
Newcits Absolute Return Fund Index	SEK	ER	Mutual Funds	0%	1.5	4.00%	ENHAALF AR	ALFARER
BNP Paribas MS – Newcits Fund Stars 3 Index (EUR)	EUR	ER	Newcits Funds	0%	1.5	3.50%	BNPIN3FT	N3FTER
BNP Paribas MS – Newcits Fund Stars 3 Index (USD)	USD	ER	Newcits Funds	0%	1.5	3.50%	BNPIN3FU	N3FUER
Stars Select Fund Index (EUR)	EUR	ER	Newcits Funds	0%	1.5	3.50%	ENHA2SF E	ENHA2SF E
Stars Select Fund Index (SEK)	SEK	ER	Newcits Funds	0%	1.5	3.50%	ENHA2SF S	ENHA2SF S
ISCS Top Stocks Fund – Risk Controlled Index	CZK	TR	Mutual Fund	0%	1.25	15.00%	BNPISCST	SCST
BNP Paribas Ms – MultiStrat Fund Stars Index (USD)	USD	ER	Mutual Fund	0%	150%	4.00%	BNPIMSF U	MSFU
Income Fund Champions Index	EUR	ER	Income	0%	150%	5.00%	ENHAINC H	INCHER
BNP Paribas MS - Newcits Fund Stars 3 Index (DKK)	DKK	ER	Absolute return	0%	150%	3.50%	BNPIN3FD	N3FD
BNP Paribas MS - Newcits Fund Stars 3 Index (SEK)	SEK	ER	Absolute return	0%	150%	3.50%	BNPIN3FS	N3FS
Fund Volatility Target Strategy KRW Index	KRW	ER	Fixed Income	0%	100%	4.00%	ENHAFVT K	ENHAFVT K
BNP Paribas WM ELITE 1 USD	USD	ER	Mixed	0%	150%	3.50%	BNPWME L1	WMEL1
BNP Paribas MS - Allocation Fund Stars Index (USD)	USD	ER	Star managers	0%	150%	5.00%	BNPIAFSU	AFSU
BNP Paribas MS - Allocation Fund Stars Index (EUR)	EUR	ER	Star managers	0%	150%	5.00%	BNPIAFST	AFST
BNP Paribas MS - Allocation Fund Stars Index (DKK)	DKK	ER	Star managers	0%	150%	5.00%	BNPIAFSD	AFSD
BNP Paribas MS - Allocation Fund Stars Index (SEK)	SEK	ER	Star managers	0%	150%	5.00%	BNPIAFSE	AFSE
BNP Paribas Fd - High yield and emerging bond funds Index (EUR)	EUR	ER	Mutual Fund	0%	150%	3.00%	BNPIHEFT	HEFTER
BNP Paribas Fd - High yield and emerging bond funds Index (USD)	USD	ER	Mutual Fund	0%	150%	3.00%	BNPIHEFU	HEFU
BNP Paribas Fd  – Emerging  Markets	USD	ER	Emerging Market	0%	150%	4.00%	BNPIECFU	ECFU

Index Name	Currency	Cash Kind	Thematic	Min Exposure	Max Exposure	Volatility Target	Bloomberg Code	Cinergy Code
Corporate Debt Funds Index (USD)					<b>,</b>			
BNP Paribas Fd - Global High Yield and Investment Grade Bond Funds Index (USD)	USD	ER	High Yield	0%	150%	3.00%	BNPIHIFU	HIFU
BNP Paribas MS – Diversified Fund Star Index (EUR)	EUR	ER	Mutual Fund	0%	150%	4.50%	BNPIDFST	DFST
BNP Paribas MS – Diversified Fund Star Index (USD)	USD	ER	Mutual Fund	0%	150%	4.50%	BNPIDFSU	DFSU
BNP Paribas Fd - Real Estate Europe Funds Index (EUR)	EUR	ER	Real Estate	0%	150%	10.00%	BNPIRE2E	RE2E
BNP Paribas Fd - Real Estate Europe Funds Index (USD)	USD	ER	Real Estate	0%	150%	10.00%	BNPIRE2U	RE2U
BNP Paribas Ms – Sustainable Fund Stars Index (EUR)	EUR	ER	Mutual Fund	0%	150%	7.00%	BNPISFFT	SFFT
BNP Paribas Ms – Sustainable Fund Stars Index (USD- Hedged version)	USD	ER	Mutual Fund	0%	150%	7.00%	BNPISFFU	SFFU
BNP Paribas Ms – Equity L/S Fund Stars Index (EUR)	EUR	ER	Mutual Fund	0%	150%	7.00%	BNPIELFT	ELFT
BNP Paribas Ms – Equity L/S Fund Stars Index (USD- Hedged version)	USD	ER	Mutual Fund	0%	150%	7.00%	BNPIELFU	ELFU
BNP Paribas MSB - Income Fund Star Series 2 Index (EUR)	EUR	TR	Income Funds	0%	150%	5%	BNPI2CM B	2CMB
BNP Paribas MSB – MultiStrat Fund Stars Index (EUR)	EUR	TR	Mutual Fund	0%	150%	4%	BNPIMSF B	MSFB
BNP Paribas MSB - Allocation Fund Stars Index (EUR)	EUR	TR	Star managers	0%	150%	5%	BNPIASFB	ASFB
BNP Paribas MSB – Newcits Fund Stars 3 Index (EUR)	EUR	TR	Newcits Funds	0%	150%	3.50%	BNPIN3FB	N3FB
Swedish Mixed Allocation Funds Index	SEK	ER	Mutual Fund	0%	150%	12.00%	BNPIASW E	ASWE

Index Name	ame Currency Cash Kind	Thematic	Min	Max	Volatility	Bloomberg	Cinergy	
		Kind		Exposure	Exposure	Target	Code	Code
(SEK)								

## 3. Thematic Equity Indices

1	Index strategy, investment policy, objective of the Index	The objective of each Index is to provide exposure to the performance of a notional basket of 'Equity' Index Components. The Index comprises a basket of a minimum of 5 and a maximum of 50 'Equity' Index Components whose revenues are predominantly linked to a specific thematic
2	Description of the process of selecting components weighting factors	The objective of each Index is to provide exposure to the performance of a notional basket of 'Equity' Index Components. The Index comprises a basket of a minimum of 5 and a maximum of 50 'Equity' Index Components whose revenues are predominantly linked to a specific thematic.
3	Methods and formulae of calculation	The Index Methodology governing each Index shall be available on https://indices-globalmarkets/bnpparibas.com/nr/@CodeCInergy@.pdf as soon as such Index is the underlying of a product which is under the scope of the Prospectus Directive.
4	Index Calculation Agent	Unless specifically described in the descriptions below, the Index is calculated, maintained, and published by BNP Paribas Arbitrage (the "Index Calculation Agent") and sponsored by BNP Paribas (the "Index Sponsor").
5	Adjustment rules	The Rules governing each Index shall be available on https://indices-globalmarkets/bnpparibas.com/nr/@CodeCInergy@.pdf as soon as such Index is the underlying of a product which is under the scope of the Prospectus Directive.
6	Frequency review	Generally twice a year
7	Type of index	All Indices listed in the table below are part of the Thematic Equity Indices family of BNP Paribas indices
8	Index Currency	As described in the table below

Index Name	Currency	Cash Kind	Thematic	Min Exposure	Max Exposure	Volatility Target	Bloomberg Code	Cinergy Code
BNP Emerging Consumer ER	EUR	ER	Consumer	0%	200%	15%	BNPIECER	ECER
Ethibel ER	EUR	ER	Ethibel	0%	200%	15%	BNPIETER	ETER
Energy Efficiency ER	EUR	ER	Energy Efficiency	0%	200%	15%	BNPIEEER	EEER
Emerging Infrastructure ER	EUR	ER	Infrastructur e	0%	100%	18%	BNPIEIER	EIER
Agribusiness ER	EUR	ER	Agribusines s	0%	200%	15%	BNPIGAE R	GAER
Agribusiness USD TR	USD	TR	Agribusines s	0%	200%	15%	BNPIGAUI	GAUTR
Grey Gold ER	EUR	ER	Grey Gold	0%	200%	15%	BNPIGGE R	GGER

Index Name	Currency	Cash Kind	Thematic	Min Exposure	Max Exposure	Volatility Target	Bloomberg Code	Cinergy Code
Global Infrastructure ER	EUR	ER	Infrastructur e	0%	200%	15%	BNPIGIER	GIER
Global Waste Management ER	EUR	ER	Waste Managemen t	0%	200%	15%	BNPIGWE R	GWER
M&A ER	EUR	ER	M&A	0%	200%	SX5E	BNPIMAE R	MAER
M&A TR	EUR	ER	M&A	100%	100%	n.a	BNPIMAT R	MATR
Renewable Energy ER	EUR	ER	Renewable Energy	0%	200%	15%	BNPIREER	REER
Global Water ER	EUR	ER	Water	0%	200%	15%	BNPIWAE R	WAER
Next 11 Core 8 ER	EUR	ER	Emerging Markets	0%	100%	18%	BNPINEER	NEER
Renewable Energy USD TR	USD	TR	Renewable Energy	0%	200%	15%	BNPIREUI	REUTR
BNP Paribas High Div 15 TR Index	EUR	TR	High Dividend	0%	100%	15%	BNPIHDT R	HD15TR
BNPP Global Green Excess Return Index volcap 12% ER	EUR	ER	Green	0%	100%	12%	BNPIGRER	GEER
Key Idea ER	EUR	ER	Key Idea	0%	200%	SX5E	BNPIKIER	KIER
BNP Paribas High Div 15 ER Index	EUR	ER	High Dividend	0%	100%	15%	BNPIHDE R	HD15EER
BNP Paribas Inflation Equity USD TR	USD	TR	Inflation	100%	100%	n.a	BNPIIEUT	IEUTR
BNP Paribas High Div Naked TR Index	EUR	TR	High Dividend	100%	100%	n.a	BNPIHDN T	HDNTR
BNP Paribas High Dividend Yield Japan Equity Long TR	JPY	TR	High Dividend	100%	1	n.a	BNPIHDJT	HDJTTR
BNP Paribas African Consumer EUR TR	EUR	TR	Consumer	100%	1	n.a	BNPIACTR	ACTR
BNP Paribas African Consumer Isovol 15 EUR ER	EUR	ER	Consumer	0%	1.5	15%	BNPIACER	ACERER
AXA Singapore Equity Select Index	SGD	PR	Singapore	0%	1	11%	ENHAALS G	ENHAALS GPR
BNP Paribas World ex Japan Large Cap Tracker Index TR	USD	TR	World ex Japan	0%	2	-	BNPIWLC T	WLCTTR
Next 11 Core 8 SBox PR	EUR	PR	Next 11	0%	1	-	BNPINEPR	BNPINEPR
BNP Paribas Technology 15 RUB Index	RUB	ER	Techno	0%	1.5	15%	BNPINTRE	NTRER
BNP Paribas Global Agribusiness Total Return Index (USD)	USD	TR	Agribusines s	0%	2	15%	BNPIGAT R	BNPIGAT R
BNP Paribas Global Waste Management	USD	TR	Waste Managemen t	-	-	-	BNPIGWT R	BNPIGWT R

Index Name	Currency	Cash Kind	Thematic	Min Exposure	Max Exposure	Volatility Target	Bloomberg Code	Cinergy Code
Total Return Index (USD)					•	3		
BNP Paribas Next 11 Core 8 Total Return Index (USD)	USD	TR	Emerging Markets	-	-	-	BNPINETR	BNPINETR
BNP Paribas Global Renewable Energies Total Return Index (USD)	USD	TR	Renewable Energies	-	-	-	BNPIRETR	BNPIRETR
BNP Paribas Global Water Total Return Index (USD)	USD	TR	Water	-	-	-	BNPIWAT R	BNPIWAT R
BNP Paribas World Renewable Energy Total Return Index (EUR)	EUR	TR	Renewable Energies	-	-	-	BNPIRETE	BNPRETE
Next dividend Low Risk Europe	EUR	PR	Efficient Europe	100%	1	-	BNPINXD V	NXDVPR
Next Dividend High Beta Europe	EUR	PR	Efficient Europe	100%	1	-	BNPINXH B	BNPINXH BPR
Dynamic deep Value Equity Europe Index	EUR	PR	Efficient Europe	100%	1	-	ENHADEE P	DEEPPR
Deep Value Europe Select 50 PR Index	EUR	PR	Efficient Europe	100%	1	-	ENHADVE 5	DVE5ER
Global Grey Gold Select 30 USD	USD	PR	Ageing Population	100%	1	-	BNPIGGG P	GGGPPR

## 4. Fixed Exposure Indices

1	Index strategy, investment policy, objective of the Index	The objective of each Index is to provide a positive exposure ("Long") or negative exposure ("Short") to the performance of instruments of different kinds ("Instrument Kind") that can be a Future Contract ("Future") or a Forward ("Forward") or an Index ("Index") that are linked to a given reference instrument ("Reference Instrument").
2	Description of the process of selecting components weighting factors	Components and weights are fixed
3	Methods and formulae of calculation	The Index Methodology governing each Index shall be available on https://indices-globalmarkets/bnpparibas.com/nr/@CodeCInergy@.pdf as soon as such Index is the underlying of a product which is under the scope of the Prospectus Directive.
4	Index Calculation Agent	Unless specifically described in the descriptions below, the Index is calculated, maintained, and published by BNP Paribas Arbitrage (the "Index Calculation Agent") and sponsored by BNP Paribas (the "Index Sponsor").
5	Adjustment rules	The Rules governing each Index shall be available on https://indices-globalmarkets/bnpparibas.com/nr/@CodeCInergy@.pdf as soon as

		such Index is the underlying of a product which is under the scope of the Prospectus Directive.
6	Frequency review	Daily
7	Type of index	All Indices listed in the table below are part of the Fixed Exposure Indices family of BNP Paribas indices
8	Index Currency	As described in the table below

Index Name	Currenc y	Lon g/ Shor	Cash Kind	Instrume nt Kind	Reference Instrument	Exposu re	Bloombe rg Code	Calculatio n Agent	Cinergy Code
BNP Paribas Eurozone Dividend 17 X2 Daily Leverage Index TR	EUR	Long	TR	Future	SX5E Dividend 2017	200%	BDE17L 2T	-	EL2T17T R
BNP Paribas EU Dividend 16 X-1 Daily Leverage Index TR TR	EUR	Short	TR	Future	SX5E Dividend 2016	-100%	BDE16S 1T	-	BDE16S1 TTR
BNP Paribas EU Dividend 17 X-1 Daily Leverage Index TR TR	EUR	Short	TR	Future	SX5E Dividend 2017	-100%	BDE17S 1T	-	BDE17S1 TTR
BNP Paribas EU Dividend 16 X-1 Daily Leverage Index INAV TR	EUR	Short	TR	Future	SX5E Dividend 2016	-100%	BDE16S 1I	-	BDE16S1I TR
BNP Paribas EU Dividend 17 X-1 Daily Leverage Index INAV TR	EUR	Short	TR	Future	SX5E Dividend 2017	-100%	BDE17S 1I	-	BDE17S1I TR
BNP Paribas Eurozone Dividend 17 X1 Daily Leverage Index TR	EUR	Long	TR	Future	SX5E Dividend 2017	100%	BDE17L 1T	-	EL1T17T R
BNP Paribas Eurozone Dividend 16 X2 Daily Leverage Index TR	EUR	Long	TR	Future	SX5E Dividend 2016	200%	BDE16L 2T	-	EL2T16T R
BNP Paribas Eurozone Dividend 16 X1 Daily Leverage Index TR	EUR	Long	TR	Future	SX5E Dividend 2016	100%	BDE16L 1T	-	EL1T16T R
BNP Paribas USD 10Y Futures Index ER	USD	Long	ER	Future	10-Year US Treasury Note	100%	BNPIFU 10	-	FU10ER
BNP Paribas USD EUR Forward Index ER	USD	Long	ER	Forward	USD-EUR Exchange Rate	100%	BNPIUS EU	-	USEUER
BNP Paribas AUD 3Y Futures Index ER	AUD	Long	ER	Future	3-Year Australian Gov't Bond	100%	BNPIFA U3	-	FAU3ER
BNP Paribas GBP EUR Forward Index ER	EUR	Long	ER	Forward	GBP-EUR Exhange Rate	100%	BNPIGB EU	-	GBEUER
BNP Paribas Eurozone Equity Futures Index ER	EUR	Long	ER	Future	DJ Euro Stoxx 50 Index	100%	BNPIFE U	-	FEUER
BNP Paribas India(SGX) Equity Futures Index ER	USD	Long	ER	Future	NSE CNX NIFTY INDEX	100%	BNPIFI NS	-	FINSER
BNP Paribas Australia Equity Futures Index ER	AUD	Long	ER	Future	S&P/ASX 200 INDEX	100%	BNPIFA U	-	FAUER
BNP Paribas EUR 5Y Futures Index ER	EUR	Long	ER	Future	Euro-Bobl 5yr 6%	100%	BNPIFE U5	-	FEU5ER
BNP Paribas EUR 10Y Futures Index ER	EUR	Long	ER	Future	Euro-Bund 10yr 6%	100%	BNPIFE 10	-	FE10ER
BNP Paribas Hong Kong Equity Futures Index ER	HKD	Long	ER	Future	HANG SENG INDEX	100%	BNPIFH K	-	FHKER
BNP Paribas Singapore Equity Futures Index ER	SGD	Long	ER	Future	MSCI SINGAPORE FREE	100%	BNPIFS G	-	FSGER
BNP Paribas Japan Equity Futures Index ER	JPY	Long	ER	Future	NIKKEI 225	100%	BNPIFJP	-	FJPER
BNP Paribas US Equity Futures Index	USD	Long	ER	Future	S&P 500 INDEX	100%	BNPIFU S	-	FUSER

ER									
BNP Paribas UK	GBP	T	ER	Future	FTSE 100	100%	BNPIFG		FGBER
Equity Futures Index ER	GBP	Long	EK	Future	INDEX	100%	BNPIFG	-	FGBER
BNP Paribas US Equity 5Y Futures Index ER	USD	Long	ER	Future	S&P 500 INDEX	100%	BNPIFU S5	-	FUS5ER
BNP Paribas Taiwan Equity Futures Index ER	USD	Long	ER	Future	MSCI TAIWAN	100%	BNPIFT W	-	FTWER
BNP Paribas China Equity Futures Index ER	HKD	Long	ER	Future	HANG SENG CHINA ENT INDX	100%	BNPIFC N	-	FCNER
BNP Paribas Korea Equity Futures Index ER	KRW	Long	ER	Future	KOSPI 200 INDEX	100%	BNPIFK R	-	FKRER
BNP Paribas GBP 10Y Futures Index ER	GBP	Long	ER	Future	UK 10yr 4.0 %	100%	BNPIFG 10	-	FG10ER
BNP Paribas Emergents Futures Index ER	USD	Long	ER	Future	MSCI EM	100%	BNPIFE M	-	FEMER
BNP Paribas Volatility US Short Term Futures Index ER	USD	Long	ER	Future	CBOE SPX VOLATILITY INDX	100%	BNPIVX ST	-	VXSTER
BNP Paribas Volatility Front 5 days Futures Index ER	EUR	Long	ER	Future	CBOE SPX VOLATILITY INDX	100%	BNPIVX 5E	-	VX5EER
BNP Paribas JPY 10Y Futures Index ER	JPY	Long	ER	Future	Jpn 10yr 6%	100%	BNPIFJ1 0	-	FJ10ER
BNP Paribas Malaysia Equity Futures Index ER	MYR	Long	ER	Future	FTSE Bursa Malaysia KLCI	100%	BNPIFM A	-	FMAER
BNP Paribas Sweden Futures Index ER	SEK	Long	ER	Future	OMX STOCKHOL M 30 INDEX	100%	BNPIFS W	-	FSWER
BNP Paribas Russia Futures Index ER	USD	Long	ER	Future	RUSSIAN RTS INDEX \$	100%	BNPIFR U	-	FRUER
BNP Paribas Italy Futures Index ER	EUR	Long	ER	Future	FTSE MIB INDEX	100%	BNPIFIT	-	FITER
BNP Paribas Spain Futures Index ER	EUR	Long	ER	Future	IBEX 35 INDEX	100%	BNPIFS P	-	FSPER
BNP Paribas Netherlands Futures Index ER	EUR	Long	ER	Future	AEX-Index	100%	BNPIFN E	-	FNEER
BNP Paribas EUR USD Forward Index ER	USD	Long	ER	Forward	EUR USD Exchange Rate	100%	BNPIEU US	-	EUUSER
BNP Paribas HKD USD Forward Index ER	USD	Long	ER	Forward	HKD USD Exchange Rate	100%	BNPIHK US	-	HKUSER
BNP Paribas South Africa Equity Futures Index ER	ZAR	Long	ER	Future	FTSE/JSE AFRICA TOP40 IX	100%	BNPIFS A	-	FSAER
BNP Paribas Norway Futures Index ER	NOK	Long	ER	Future	OBX STOCK INDEX	100%	BNPIFN O	-	FNOER
BNP Paribas CAD 10Y Futures Index ER	CAD	Long	ER	Future	Can 10yr 6%	100%	BNPIFC 10	-	FC10ER
BNP Paribas Turkey Equity Futures Index ER	TRY	Long	ER	Future	ISE NATIONAL 30	100%	BNPIFT U	-	FTUER
BNP Paribas Europe Dividendes 1Y Futures Index ER	EUR	Long	ER	Future	SX5E Dividend	100%	BNPIFE D1	-	FED1ER
BNP Paribas Europe Dividendes 2Y Futures Index ER	EUR	Long	ER	Future	SX5E Dividend	100%	BNPIFE D2	-	FED2ER
BNP Paribas Europe Dividendes 3Y	EUR	Long	ER	Future	SX5E Dividend	100%	BNPIFE D3	-	FED3ER

Futures Index ER									
BNP Paribas Europe Dividendes 4Y Futures Index ER	EUR	Long	ER	Future	SX5E Dividend	100%	BNPIFE D4	-	FED4ER
BNP Paribas Europe Dividendes 5Y Futures Index ER	EUR	Long	ER	Future	SX5E Dividend	100%	BNPIFE D5	-	FED5ER
BNP Paribas EUR 2Y Futures Index ER ER	EUR	Long	ER	Future	Euro-Schatz 2yr 6%	100%	BNPIFE U2	-	FEU2ER
BNP Paribas JP Equity Futures (synch EU morning) Index ER	JPY	Long	ER	Future	NIKKEI 225	100%	BNPIFSJ P	-	FSJPER
BNP Paribas EU Equity Futures (synch EU morning) Index ER	EUR	Long	ER	Future	Euro Stoxx 50 Pr	100%	BNPIFS EU	-	FSEUER
BNP Paribas US Equity Futures (synch EU morning) Index ER	USD	Long	ER	Future	S&P 500 INDEX	100%	BNPIFS US	-	FSUSER
BNP Paribas Brazil Equity Futures Index ER	BRL	Long	ER	Future	BRAZIL BOVESPA INDEX	100%	BNPIFB R	-	FBRER
BNP Paribas JPY USD Forward Index ER	USD	Long	ER	Forward	JPY USD Exchange Rate	100%	BNPIJP US	-	JPUSER
BNP Paribas NZD EUR Forward Index ER	EUR	Long	ER	Forward	NZD EUR Exchange Rate	100%	BNPINZ EU	-	NZEUER
BNP Paribas SEK EUR Forward Index ER	EUR	Long	ER	Forward	SEK EUR Exchange Rate	100%	BNPISE EU	-	SEEUER
BNP Paribas TRY EUR Forward Index ER	EUR	Long	ER	Forward	TRY EUR Exchange Rate	100%	BNPITR EU	-	TREUER
BNP Paribas USD 30Y Futures Index ER	USD	Long	ER	Future	US 20yr 6%	100%	BNPIFU 30	-	FU30ER
BNP Paribas US Equity Futures (synch EU) Index ER	USD	Long	ER	Future	S&P 500 INDEX	100%	BNPIFU SS	-	FUSSER
BNP Paribas Volatility 7 US Index ER	USD	Long	ER	Future	CBOE SPX VOLATILITY INDX	100%	BNPIVI X7	-	VIX7ER
BNP Paribas Volatility 1 US Index ER	USD	Long	ER	Future	CBOE SPX VOLATILITY INDX	100%	BNPIVI X1	-	VIX1ER
BNP Paribas Volatility 2 US Index ER	USD	Long	ER	Future	CBOE SPX VOLATILITY INDX	100%	BNPIVI X2	-	VIX2ER
BNP Paribas Volatility 3 US Index ER	USD	Long	ER	Future	CBOE SPX VOLATILITY INDX	100%	BNPIVI X3	-	VIX3ER
BNP Paribas Volatility 4 US Index ER	USD	Long	ER	Future	CBOE SPX VOLATILITY INDX	100%	BNPIVI X4	-	VIX4ER
BNP Paribas Volatility 5 US Index ER	USD	Long	ER	Future	CBOE SPX VOLATILITY INDX	100%	BNPIVI X5	-	VIX5ER
BNP Paribas Volatility 6 US Index ER	USD	Long	ER	Future	CBOE SPX VOLATILITY INDX	100%	BNPIVI X6	-	VIX6ER
BNP Paribas NOK EUR Forward Index ER	EUR	Long	ER	Forward	NOK EUR Exchange Rate	100%	BNPINO EU	-	NOEUER
BNP Paribas SGD EUR Forward Index ER	EUR	Long	ER	Forward	SGD EUR Exchange Rate	100%	BNPISG EU	-	SGEUER
BNP Paribas AUD EUR Forward Index ER	EUR	Long	ER	Forward	AUD EUR Exchange Rate	100%	BNPIAU EU	-	AUEUER

BNP Paribas CHF EUR Forward Index	EUR	Long	ER	Forward	CHF EUR Exchange Rate	100%	BNPICH EU	-	CHEUER
ER BNP Paribas JPY EUR Forward Index	EUR	Long	ER	Forward	JPY EUR Exchange Rate	100%	BNPIJP EU	-	JPEUER
ER BNP Paribas HKD EUR Forward Index	EUR	Long	ER	Forward	HKD EUR Exchange Rate	100%	BNPIHK EU	-	HKEUER
ER BNP Paribas CAD EUR Forward Index	EUR	Long	ER	Forward	CAD EUR Exchange Rate	100%	BNPICA E	-	CAEER
ER BNP Paribas EUR JPY Forward Index	JPY	Long	ER	Forward	EUR JPY Exchange Rate	100%	BNPIEU JP	-	EUJPER
ER BNP Paribas HKD JPY Forward Index	JPY	Long	ER	Forward	HKD JPY Exchange Rate	100%	BNPIHK JP	-	HKJPER
ER BNP Paribas USD JPY Forward Index	JPY	Long	ER	Forward	USD JPY Exchange Rate	100%	BNPIUS JP	-	USJPER
ER BNP Paribas Poland	PLN	Long	ER	Future	WSE WIG 20	100%	BNPIFP	-	FPLER
Equity Futures Index ER BNP Paribas	CHF	Long	ER	Future	INDEX SWISS	100%	L BNPIFC	-	FCHER
Switzerland Equity Futures Index ER BNP Paribas France	EUR	Long	ER	Future	MARKET INDEX CAC 40	100%	H BNPIFF	_	FFRER
Equity Futures Index ER ER BNP Paribas	EUR	Long	ER	Future	INDEX DAX INDEX	100%	R BNPIFG		FGEER
Germany Equity Futures Index ER ER BNP Paribas Canada	CAD	Long	ER	Future	S&P/TSX 60	100%	E BNPIFC	-	FCAER
Equity Futures Index ER					INDEX		A	-	
BNP Paribas US Small Caps Equity Futures Index ER	USD	Long	ER	Future	RUSSELL 2000 INDEX	100%	BNPIFU SC	-	FUSCER
BNP Paribas EUR 5Y Index TR TR	EUR	Long	TR	Future	Euro-Bobl 5yr 6%	100%	BNPIFE 5T	-	FE5TR
BNP Paribas Equity Spread Euro STOXX50 Index Future vs CME S&P500 Index Future FX Hedged EUR Index TR TR	EUR	Long /Shor t	TR	Future	Euro Stoxx 50 Pr	100%	BNPISE UE	-	SEUETR
BNP Paribas Equity Spread US vs Eurozone Future FX Hedged EUR Index TR	EUR	Long /Shor t	TR	Future	Euro Stoxx 50 Pr	-100%	BNPISU EE	-	SUEETR
S&P VIX Futures Tail Risk Index TR - Short Term TR	USD	Long	TR	Future	CBOE SPX VOLATILITY INDX	100%	SPVXT RST	-	SPVXSTT R
S&P VIX Futures Tail Risk Index ER - Short Term ER	USD	Long	ER	Future	CBOE SPX VOLATILITY INDX	100%	SPVXT RSP	-	RSPER
Inav on BNP Paribas Short European Volatility Index EUR TR ER	EUR	Long	ETN	Index	BNP Paribas Short European Volatility Index EUR TR	100%	BNPISV XI	-	SVXIER
BNP Paribas US Volatility TWAP Futures 1 Index ER	USD	Long	ER	Future	CBOE SPX VOLATILITY INDX	100%	BNPITV X1	-	TVX1ER
BNP Paribas US Volatility TWAP Futures 2 Index ER	USD	Long	ER	Future	CBOE SPX VOLATILITY INDX	100%	BNPITV X2	-	TVX2ER
BNP Paribas US Volatility TWAP Futures 3 Index ER	USD	Long	ER	Future	CBOE SPX VOLATILITY INDX	100%	BNPITV X3	-	TVX3ER

BNP Paribas US Volatility TWAP Futures 4 Index ER	USD	Long	ER	Future	CBOE SPX VOLATILITY INDX	100%	BNPITV X4	-	TVX4ER
BNP Paribas US Volatility TWAP Futures 5 Index ER	USD	Long	ER	Future	CBOE SPX VOLATILITY INDX	100%	BNPITV X5	-	TVX5ER
BNP Paribas US Volatility TWAP Futures 6 Index ER	USD	Long	ER	Future	CBOE SPX VOLATILITY INDX	100%	BNPITV X6	-	TVX6ER
BNP Paribas US Volatility TWAP Futures 7 Index ER	USD	Long	ER	Future	CBOE SPX VOLATILITY INDX	100%	BNPITV X7	-	TVX7ER
BNP Paribas JPY 10Y Close Index ER	JPY	Long	ER	Future	Jpn 10yr 6%	100%	BNPIF1 0J	-	F10JER
BNP Paribas US Equity X4 Daily Leverage Index TR	USD	Long	TR	Index	BNP Paribas US Equity Futures Index	400%	BNPI4L UT	-	LUTTR
BNP Paribas US Equity X4 Daily Leverage Index INAV	USD	Long	TR	Index	BNP Paribas US Equity X4 Daily Leverage Index TR	400%	BNPI4L UI	-	LUITR
BNP Paribas US Equity X-4 Daily Leverage Index TR	USD	Long	TR	Index	BNP Paribas US Equity Futures Index	400%	BNPI4S UT	-	SUTTR
BNP Paribas US Equity X-4 Daily Leverage Index INAV	USD	Long	TR	Index	BNP Paribas US Equity X-4 Daily Leverage Index TR	400%	BNPI4S UI	-	SUITR
BNP Paribas France 10Y Index ER	EUR	Long	ER	Future	Euro-OAT 10yr 6%	100%	BNPIFF 10	-	FF10ER
BNP Paribas Europe 30Y Index ER	EUR	Long	ER	Future	Euro 30yr 4%	100%	BNPIFE 30	-	FE30ER
BNP Paribas US 2Y Index ER	USD	Long	ER	Future	US 2yr 6%	100%	BNPIFU S2	-	FUS2ER
BNP Paribas Italy 10Y Index ER	EUR	Long	ER	Future	BTP 10yr 6%	100%	BNPIFI1 0	-	FI10ER
BNP Paribas AUD JPY Forward Index	JPY	Long	ER	Forward	AUD JPY Exchange Rate	100%	BNPIAU JP	-	AUJPER
BNP Paribas China Onshore Futures Index	USD	Long	ER	Future	FTSE China	100%	BNPIFC NO	-	FCNO2ER
BNP Paribas Japan Tokyo Futures Index ER	JPY	Long	ER	Future	Topix Index	100%	BNPIFJ T	-	FJTER
BNP Paribas BRL USD Forward Index ER	USD	Long	ER	Forward	BRL USD Exchange Rate	100%	BNPIBR US	-	BRUSER
BNP Paribas Emerging Currency Basket JPY ER Index	JPY	Long	ER	Index	BNP Paribas Emerging Currency Basket JPY ER Index	100%	BNPIEC JE	-	ECJEER
BNP Paribas Switzerland 10Y Future Index	CHF	Long	ER	Future	SWISS MARKET INDEX	100%	BNPIFS 10	-	FS10ER
BNP Paribas INR USD Forward Index ER	USD	Long	ER	Forward	INR USD Exchange Rate	100%	BNPIIN US	-	INUSER
India Equity Select Index	INR	Long	TR	Index	NSE CNX NIFTY INDEX	100%	ENHAI NUT	-	INUTTR
BNP Paribas MXN USD Forward Index ER	USD	Long	ER	Forward	MXN USD Exchange Rate	100%	BNPIM XUS	-	MXUSER
BNP Paribas PLN EUR Forward Index ER	EUR	Long	ER	Forward	PLN EUR Exchange Rate	100%	BNPIPL EU	-	PLEUER
BNP Paribas ZAR USD Forward Index ER	USD	Long	ER	Forward	ZAR USD Exchange Rate	100%	BNPIZA US	-	ZAUSER
BNP Paribas Europe Small Caps Equity	EUR	Long	ER	Futures	Stoxx Europe Small 200	100%	BNPIFE US	-	BNPIFEU S

Futures Index					Index Future				
China Equities Rolling Futures Index	HKD	Long	ER	Futures	H-shares Index Future	100%	BNSXF CHI	Solactive	BNSXFC HI
Emerging Equities Rolling Futures Index	USD	Long	ER	Futures	mini MSCI Emerging Markets Index Future	100%	BNSXF EME	Solactive	FEME

### 5. Risk Control Indices

1	Index strategy, investment policy, objective of the Index	The objective of each Index is to provide a synthetic exposure to the performance of a "Reference Index". The exposure to the underlying is dynamically adjusted in order to control the risks associated with the Index, with a volatility control mechanism
2	Description of the process of selecting components weighting factors	Based on the volatility of components
3	Methods and formulae of calculation	The Index Methodology governing each Index shall be available on https://indices-globalmarkets/bnpparibas.com/nr/@CodeCInergy@.pdf as soon as such Index is the underlying of a product which is under the scope of the Prospectus Directive.
4	Index Calculation Agent	Unless specifically described in the descriptions below, the Index is calculated, maintained, and published by BNP Paribas Arbitrage (the "Index Calculation Agent") and sponsored by BNP Paribas (the "Index Sponsor").
5	Adjustment rules	The Rules governing each Index shall be available on https://indices-globalmarkets/bnpparibas.com/nr/@CodeCInergy@.pdf as soon as such Index is the underlying of a product which is under the scope of the Prospectus Directive.
6	Frequency review	Daily
7	Type of index	All Indices listed in the table below are part of the Risk Control Indices family of BNP Paribas indices
8	Index Currency	As described in the table below

Index Name	Currency	Cash Kind	Reference Index	Min Exposur e	Max Exposur e	Target Volatility	Bloomberg Code	Cinergy Code
Poland RC 20 PLN Hedged ER	PLN	ER	BNP Paribas Poland Equity Futures Index	0%	150%	20%	ENHAFPL P	FPLPER
BNP Paribas Risk- Controlled 10 US Equity Index ER	USD	ER	BNPP Paribas US Equity Futures Index	0%	n.a	10%	BNPI10UE	RC10USEE R
BNP Paribas Risk- Controlled 15 US Equity Index ER	USD	ER	BNPP Paribas US Equity Futures Index	0%	n.a	15%	BNPI15UE	RC15USEE R
BNP Paribas Risk- Controlled 20 US Equity Index ER	USD	ER	BNPP Paribas US Equity Futures Index	0%	n.a	20%	BNPI20UE	RC20USEE R
BNP Paribas Risk- Controlled 25 US Equity Index ER	USD	ER	BNPP Paribas US Equity Futures Index	0%	n.a	25%	BNPI25UE	RC25USEE R

Index Name	Currency	Cash Kind	Reference Index	Min Exposur e	Max Exposur e	Target Volatility	Bloomberg Code	Cinergy Code
BNP Paribas Risk- Controlled 30 US Equity Index ER	USD	ER	BNPP Paribas US Equity Futures Index	0%	n.a	30%	BNPI30UE	RC30USEE R
BNP Paribas Risk- Controlled 15 Eurozone Equity Index TR	EUR	TR	BNPP Paribas Eurozone Equity Futures Index	0%	n.a	15%	BNPI15ET	SXE15TR
BNP Paribas Risk- Controlled 15 Eurozone Equity Index ER	EUR	ER	BNPP Paribas Eurozone Equity Futures Index	0%	n.a	15%	BNPI15EE	SXE15ER
BRIC RC 10 PLN Hedged ER	PLN	ER	Dow Jones BRIC 50 All DR Volatility Risk Control Index	0%	150%	10%	ENHABRC P	BRCPER
Africa RC 10 PLN Hedged ER	PLN	ER	S&P Access Africa Daily Risk Control 10% Excess Return	0%	150%	10%	ENHAAFR P	AFRPER
BNP Paribas Volcap10 on 10Y American Bonds USD ER	USD	ER	Paribas USD 10Y Futures Index	0%	100%	10%	BNPI10U1	FU10_ISO VOL10ER
BNP Paribas Japanese Equity Dynamic Risk Control Index ER	JPY	ER	BNP Paribas Japan Tokyo Futures Index	0%	100%	10%	BNPIDJTE	DJTEER
BNP Paribas Japanese Equity Dynamic Risk Control Index TR	JPY	TR	BNP Paribas Japan Tokyo Futures Index	0%	100%	10%	BNPIDJTT	DJTT1TR
High Dividend RC 10 PLN Hedged ER Index	PLN	ER	Stoxx Global Dividend 100 Net Return Index	0%	100%	10%	ENHADVD P	ENHADVD PER
HIGH YIELD RC 10 PLN HEDGED ER Index	PLN	ER	BNP Paribas Poland Equity Futures Index	0%	100%	10%	ENHAYIL D	ENHAYIL DER
Russian Values Index	RUB	ER	BNPIFRU (Russia Futures Index) and SPGSGCP (GSCI Gold ER)	0%	150%	20%	ENHARVG I	ENHARVG IER
BNP Paribas World ex-Japan Equity Dynamic Risk Control Index TR	USD	TR	NIKKEI 225	0%	150%	20%	BNPIDWE T	BNPIDWE TTR
BNP Paribas High Dividend Europe TR EUR	EUR	TR	SX5E Index	0%	100%	8%	BNPIHDE8	HDE8TR
BNP Paribas Maximum Income Equity Europe KRW 10 Index	KRW	ER	SX5E Index	0%	100%	10%	BNPIMIK1	MIK1ER
Insular Philippine Equity PHP Index	PHP	ER	Phillipines Stock Exchange	0%	100%	10%	ENHA21IL	ENHA21IL ER
Asia Tiger Risk Control 10 Excess Return	RUB	ER	MSCI EM	0%	150%	10%	ENHAAT1 0E	AT10ER
BPI-Philam Asia Growth 3 Index	PHP	ER	Phillipines Stock Exchange	0%	100%	10%	ENHABAG 3	ENHABAG 3ER
Insular Philippine Equity PHP Index 2	PHP	ER	Phillipines Stock Exchange	0%	100%	10%	ENHAT2IL	T2ILER

### 6. Millenium Indices

1	Index strategy, investment	The objective of each Index is to provide synthetic exposure to the
	policy, objective of the Index	performance of a notional long/short basket of (i) BNP Paribas
		custom indices based on future contracts for equity indices, bond

		indices and FX forward indices; and (ii) third party commodity indices, third party equity indices on real estate, and ETIs referencing emerging markets, bonds, and gold miner equities
2	Description of the process of selecting components weighting factors	Proprietary allocation algorithm aimed at maximizing return for a predetermined level of risk. The weights of the Index Components that comprise this basket are calculated taking into account their trends, volatility and/or correlation with the market and the other Components
3	Methods and formulae of calculation	The Index Methodology governing each Index shall be available on https://indices-globalmarkets/bnpparibas.com/nr/@CodeCInergy@.pdf as soon as such Index is the underlying of a product which is under the scope of the Prospectus Directive.
4	Index Calculation Agent	Unless specifically described in the descriptions below, the Index is calculated, maintained, and published by BNP Paribas Arbitrage (the "Index Calculation Agent") and sponsored by BNP Paribas (the "Index Sponsor").
5	Adjustment rules	The Rules governing each Index shall be available on https://indices-globalmarkets/bnpparibas.com/nr/@CodeCInergy@.pdf as soon as such Index is the underlying of a product which is under the scope of the Prospectus Directive.
6	Frequency review	Daily
7	Type of index	All Indices listed in the table below are part of the Millenium Indices family of BNP Paribas indices
8	Index Currency	As described in the table below

Index Name	Currency	Cash Kind	Min	Max	Target Volatility	Bloomberg Code	Cinergy Code
Cadiz Dynamic New World Index TR	EUR	TR	Exposure 0%	Exposure 100%	12%	BNPICNWT	CNWTR
Millenium New World ER	EUR	ER	0%	100%	12%	BNPIMNWE	MNWER
Cadiz Dynamic New World Index ER	EUR	ER	0%	100%	12%	BNPICNWE	CNWER
Millenium US Centric ER	USD	ER	0%	100%	8%	BNPIMUER	MUER
CIMB Evergreen II Index ER	EUR	ER	-100%	100%	10%	CIMGEVG2	MMSEER
Millenium Japan 10 JPY TR	JPY	TR	0%	100%	10%	BNPIMJYT	MJYTR
Millenium 10 EUR Serie 3 TR	EUR	TR	0%	100%	10%	BNPIMV3T & BNPICGOT	MI3TR
Millenium Evergreen Master Series ER	EUR	ER	-100%	100%	10%	CIMGEVGR	CIMGEV2E R
BNP Paribas Millenium 10 Europe Series 3 (HUF Hedged) ER	HUF	ER	0%	100%	10%	BNPIMH3E	M10HS3ER
BNP Paribas NF8 Europe (PLN Hedged) ER	PLN	ER	0%	100%	8%	BNPINFPE	NF8PER

Index Name	Currency	Cash Kind	Min	Max	Target	Bloomberg	Cinergy
BNP Paribas Millenium Master Series Japan Vol	JPY	ER	Exposure 0%	Exposure 100%	Volatility 10%	Code BNPIMJ10	Code MJ10ER
10 Index ER BNP Paribas Millenium Master Series 11 Fx hedged EUR Index TR	EUR	TR	0%	100%	11%	BNPIMMFT	MMFTTR
BNP Paribas Longitude Fx hedged EUR TR Index TR	EUR	TR	0%	100%	10%	BNPILGFT	GFTTR
Millenium Master Series Futures EUR ER	EUR	ER	0%	100%	10%	BNPIMMSF	MMSFER
Millenium Federal Finance Master Series EUR ER	EUR	ER	0%	100%	10%	BNPIMFFE	MFFER
Millenium Master Series 8 EUR ER	EUR	ER	0%	100%	8%	BNPIM8EE	M8EEER
BNP Paribas Longitude EUR Index ER	EUR	ER	0%	100%	10%	BNPILGEE	GLEER
BNP Paribas Multi-Asset Inflation Strategy Vol 5 ER	EUR	ER	0%	100%	10%	BNPIMIE5	MIE5ER
BNP Paribas millenium master series (HUF Hedged) ER	HUF	ER	0%	100%	10%	BNPIMMSH	MMSHER
Millenium Master Sparkasse Bremen Vermoens strategie Index EUR ER	EUR	ER	0%	100%	10%	BNPISBME	MMSBER
Millenium Master Series 8 PLN ER	PLN	ER	0%	100%	8%	BNPIM8PE	M8PEER
BNP Paribas Millenium Master Series USD Hedged Index ER	USD	ER	0%	100%	10%	BNPIMMUE	MMUEER
BNP Paribas Multi-Asset Aggressive (HUF	HUF	ER	0%	100%	12%	BNPIM12H	M12HER
Hedged) Index ER BNP Paribas Multi-Asset Conservative (HUF Hedged) Index ER	HUF	ER	0%	100%	6%	BNPIM6HE	M6HEER
BNP Paribas Multi-Asset Balanced (HUF Hedged) Index ER	HUF	ER	0%	100%	8%	BNPIM8HE	M8HEER
BNP Paribas Longitude HUF Hedged ER Index ER	HUF	ER	0%	100%	10%	BNPILGHE	GHEER
BNP Paribas Millenium Diversifie CRN Index ER	EUR	ER	0%	100%	8%	BNPIMCRN	MCRNER
BNP Paribas Master Series 10 PLN ER	PLN	ER	0%	100%	10%	BNPIMMPE	MMPEER
Millenium 10 Europe Series 3 (Sterling Hedged) TR	EUR	TR	0%	100%	10%	BNPIMS3T	MS3TR
BNP Paribas Multi-Asset	EUR	ER	0%	100%	10%	BNPIMIEE	MIEEER

Index Name	Currency	Cash Kind	Min Exposure	Max Exposure	Target Volatility	Bloomberg Code	Cinergy Code
Inflation Strategy			Exposure	Exposure	Volatility	Coue	Code
Vol 10 ER Millenium New World TR	EUR	TR	0%	100%	12%	BNPIMNWT	MNWTR
Millenium US Centric TR	USD	TR	0%	100%	8%	BNPIMUTR	MUTR
Global Optimal Index ER	EUR	ER	-100%	100%	10%	ENHAGLOB	MMSE2ER
New Frontier 8 Europe TR	EUR	TR	0%	100%	8%	BNPINF8T	NF8TR
New Frontier 8 Europe ER	EUR	ER	0%	100%	8%	BNPINF8E	NF8ER
Millenium 10 EUR Serie 1 TR	EUR	TR	0%	100%	10%	BNPIMV1T	MITR
BNP Paribas Millenium Master Series 6 EUR ER	EUR	ER	0%	100%	10%	BNPIM6EE	M6EEER
BNP Paribas Millenium Master Series 12 EUR ER	EUR	ER	0%	100%	12%	BNPIM12E	M12EER
Millenium Finance ER	EUR	ER	0%	100%	10%	BNPIMFFT	MFER
BNP Paribas Millenium Diversified vol 4 EUR ER Index ER	EUR	ER	0%	150%	4%	BNPIMD4E	MD4EER
BNP Paribas Millenium Diversified EUR ER Index ER	EUR	ER	0%	300%	8%	BNPIMDEE	MDEEER
Zurich Multi Asset Inflation Strategy Index ER	CHF	ER	0%	100%	10%	BNPIZMI6	ZMI6ER
BNP Paribas Emerging Plus (HUF Hedged) ER index ER	HUF	ER	0%	100%	10%	BNPIEGHE	EGHEER
BNP Paribas Emerging Plus (PLN Hedged) ER Index ER	PLN	ER	0	100%	10%	BNPIEPPE	EPPEER
BNP Paribas Enhanced Diversified (HUF Hedged) Index ER	HUF	ER	n.a	n.a	n.a	BNPIDIHE	DIHEER
BNP Paribas Enhanced Diversified (HUF Hedged) Index	HUF	ER	0	100%	10%	BNPIDIHE	DIHE
Millenium CIMB Master Series EUR ER	EUR	ER	0	100%	10%	CIMMILER	CIMV2ER
Cadiz Dynamic Global Opportunities Excess Return Index	EUR	ER	0	100%	10%	BNPICGOE	MV3EER
New Frontier 5 Social Europe TR	EUR	TR	0	100%	10%	BNPIN5SE	NF5SEER
World of Wealth Index	RUB	ER	0	300%	8%	ENHAWWIR	ENHAWWIR ER
BNP Paribas Balanced Allocation Index	EUR	TR	0	100%	7%	BNPIBAI	BNPIBAI
BNP Paribas Classic Allocation Index	EUR	TR	0	100%	10%	BNPICAI	BNPICAI
BNP Paribas Dynamic Allocation Index	EUR	TR	0	100%	18%	BNPIDAI	BNPIDAI

Index Name	Currency	Cash Kind	Min Exposure	Max Exposure	Target Volatility	Bloomberg Code	Cinergy Code
DFL AUD22VA	JPY	TR	0	400%	35%	None	DFL6TR
Index DFL JPY24VA	JPY	TR	0	400%	35%	BNPIDFL8	DFL8TR
Index BNP Paribas Multi-Asset Diversified vol 10	EUR	ER	-0.33	100%	10%	BNPIMD10	MD10ER
ER BNP Paribas Multi-Asset Diversified vol 4 USD Fx hedged	USD	ER	-0.33	100%	4%	BNPIMD4U	MD4U
Index BNP Paribas Multi-Asset Diversified USD	USD	ER	-0.33	100%	8%	BNPIMDUE	MDUE
Fx hedged Index BNP Paribas Multi-Asset Diversified vol 4 EUR Global Index	EUR	ER	0	150%	4.00%	BNPIMD4A	BNPIMD4A
BNP Paribas Multi-Asset Diversified vol 8 EUR Global Index	EUR	ER	0	300%	8.00%	BNPIMD8A	BNPIMD8A
BNP Paribas Multi-Asset Diversified vol 8 USD Fx Hedged Global Index	USD	ER	0%	300%	8.00%	BNPID8UA	BNPID8UA
BNP Paribas Multi-Asset Diversified vol 4 USD Fx Hedged Global Index	USD	ER	0%	150%	4.00%	BNPID4UA	BNPID4UA
BNP Paribas Millenium 10 EUR Serie 3 TR ex Agri	EUR	TR	0%	100%	10.00%	BNPIM3EA	MI3EA
BNP Paribas Multi-Asset Diversified EUR ex Agri	EUR	ER	0%	300%	8.00%	BNPIMD8X	BNPIMD8X
BNP Paribas Dynamic Opportunities EUR ER Index	EUR	ER	100%	100%	4.00%	BNPIDOEE	DOEE
BNP Paribas Dynamic Opportunities EUR TR Index	EUR	TR	100%	100%	4.00%	BNPIDOET	DOET
BNP Paribas MultiAsset D	EUR	TR	0%	100%	10.00%	BNPIMAD	MADTR
BNP Paribas MultiAsset A	EUR	ER	0%	100%	12.00%	BNPIMAA	MAATR
BNP Paribas MultiAsset M	EUR	ER	0%	100%	6.00%	BNPIMAM	MAMTR
Aurora Aggressive	EUR	TR	0%	100%	12.00%	BNPIAUAG	AUAGTR
Aurora Dynamic	EUR	TR	0%	100%	10.00%	BNPIAUDY	AUDYTR
Aurora Moderate	EUR	TR	0%	100%	6.00%	BNPIAUMO	AUMOTR
Multi-Asset Strategie	EUR	ER	0%	150%	5.00%	BNPIMAS	MASER
DFL NZD27VA Index	JPY	TR	0%	400%	35.00%	BNPIDFL9	DFL9TR
BNP Paribas Multi Asset Diversified 5 Index	USD	ER	0%	100%	5.00%	BNPIMAD5	BNPIMAD5
BNP Paribas Multi-Asset Diversified vol 8	EUR	ER	0%	300%	8.00%	BNPIMD8F	MD8FER

Index Name	Currency	Cash Kind	Min	Max	Target	Bloomberg	Cinergy
EUR Future Index			Exposure	Exposure	Volatility	Code	Code
BNP Paribas Multi-Asset Diversified vol 4 EUR Future Index	EUR	ER	0%	150%	4.00%	BNPIMD4F	MD4F
BNP Paribas Multi-Asset Diversified vol 2 EUR Future Index	EUR	ER	0%	100%	2.00%	BNPIMD2F	MD2F
BNP Paribas Multi-Asset Diversified vol 8 USD Fx Hedged Future Index	USD	ER	0%	300%	8.00%	BNPID8UF	D8UF
BNP Paribas Multi-Asset Diversified vol 4 USD Fx Hedged Future Index	USD	ER	0%	150%	4.00%	BNPID4UF	D4UF
BNP Paribas Multi-Asset Diversified vol 2 USD Fx Hedged Future Index	USD	ER	0%	100%	2.00%	BNPID2UF	D2UF
BNP Paribas Multi-Asset Diversified vol 10 EUR Future Index	EUR	ER	0%	300%	10.00%	BNPID10F	D10F
BNP Paribas MS - Multi Asset Dynamic Fund Index EUR TR	EUR	TR	100%	100%	4.00%	BNPIMDFT	MDFT
BNP Paribas MS - Multi Asset Dynamic Fund Index EUR ER	EUR	ER	100%	100%	4.00%	BNPIMDFE	MDFE
BNP Paribas Multi-Asset Diversified vol 10 ER ex Agri	EUR	ER	0%	300%	10.00%	BNPIMDEA	MD10EAER
BNP Paribas Cross Asset Income Maximizer Vol 8 Index USD TR	USD	TR	0%	100%	8.00%	BNPIIM8U	M8U
BNP Paribas Cross Asset Income Maximizer Vol 4 Index USD TR	USD	TR	0%	100%	4.00%	BNPIIM4U	M4U
BNP Paribas Cross Asset Income Maximizer Vol 8 Index EUR TR	EUR	TR	0%	100%	8.00%	BNPIIM8E	IM8E
BNP Paribas Cross Asset Income Maximizer Vol 4 Index EUR TR	EUR	TR	0%	100%	4.00%	BNPIIM4E	IM4E

### 7. Platinium Indices

1	Index strategy, investment	The objective of each Index is to provide synthetic exposure to the
	policy, objective of the Index	performance of a notional basket of Index Components which are a
		diversified portfolio of BNP Paribas proprietary indices. Each Index
		Component implements an absolute return strategy, which is
		diversified and uncorrelated to the strategies implemented by other
		Index Components and each Index Component is chosen to represent
		a different asset class (Commodities, Volatility, Foreign Exchange
		and Equities, respectively).

2	Description of the process of selecting components weighting factors	The Index Methodology is comprised of an equally weighted basket of the Index Components
3	Methods and formulae of calculation	The Index Methodology governing each Index shall be available on https://indices-globalmarkets/bnpparibas.com/nr/@CodeCInergy@.pdf as soon as such Index is the underlying of a product which is under the scope of the Prospectus Directive.
4	Index Calculation Agent	Unless specifically described in the descriptions below, the Index is calculated, maintained, and published by BNP Paribas Arbitrage (the "Index Calculation Agent") and sponsored by BNP Paribas (the "Index Sponsor").
5	Adjustment rules	The Rules governing each Index shall be available on https://indices-globalmarkets/bnpparibas.com/nr/@CodeCInergy@.pdf as soon as such Index is the underlying of a product which is under the scope of the Prospectus Directive.
6	Frequency review	Daily
7	Type of index	All Indices listed in the table below are part of the Platinium Indices family of BNP Paribas indices
8	Index Currency	As described in the table below

Index Name	Currency	Cash Kind	Min Exposure	Max Exposure	Target Volatility	Bloomberg Code	Cinergy Code
BNP Paribas Platinium Asia Index USD ER	USD	ER	0%	150%	3%	BNPIPAUE	PAUEER
Platinium EUR ER	EUR	ER	0%	200%	3%	BNPITEER	TEER
Platinium 2 EUR ER	EUR	ER	0%	150%	3%	BNPIZEER	TE2ER
Platinium USD ER	USD	ER	0%	200%	3%	BNPITUER	TUER
Platinium 2 FX hedge PLN ER	PLN	ER	0%	150%	3%	BNPIZPER	TP2ER
Platinium 2 FX hedge CZK ER	CZK	ER	0%	150%	3%	BNPIZCER	TC2ER
BNP Paribas Maars Index EUR ER	EUR	ER	0%	100%	5%	BNPIMAEE	MAEER
BNP Paribas Maars Fx hedged USD ER Index ER	USD	ER	0%	100%	5%	BNPIMAFU	MAFUER
BNP Paribas Maars 2 EUR ER Index ER	EUR	ER	0%	100%	5%	BNPIMAE2	MAE2ER
Platinium HUF ER	HUF	ER	0%	200%	3%	BNPITHER	THER
Platinium 3 EUR ER	EUR	ER	0%	150%	3%	BNPIP3EE	TE3ER
BNP Paribas platinium 3 FX hedge USD ER	USD	ER	0%	150%	3%	BNPIP3UE	TU3ER
BNP Paribas platinium 3 HUF fx-hedged Index ER	HUF	ER	0%	150%	3%	BNPIP3HE	TH3ER
BNP Paribas Platinium Index Series 4 EUR ER	EUR	ER	0%	150%	3%	BNPIP4EE	P4EEER

Index Name	Currency	Cash Kind	Min Exposure	Max Exposure	Target Volatility	Bloomberg Code	Cinergy Code
BNP Paribas Platinium 3 Extended GBP Index ER	GBP	ER	0%	150%	3%	BNPIP3GX	P3GXER
BNP Paribas Platinium 3 Extended USD Index ER	USD	ER	0%	150%	3%	BNPIP3EX	P3EXER
BNP Paribas Platinium Index Series 4 ER USD Hedged ER	USD	ER	0%	150%	3%	BNPIP4UE	P4UER
BNP Paribas Platinium Index Series 4 GBP Hedged ER	EUR	ER	0%	150%	3%	BNPIP4GE	P4GEER
BNP Paribas Quatrum PLN hedged ER Index	PLN	ER	0%	150%	3%	BNPIP3PE	TUPER
BNP Paribas Platinium 5 USD ER	USD	ER	-	100%	4%	BNPIP5UE	P5UEER
BNP Paribas Platinium 5 ex- Agri USD ER	USD	ER	0%	100%	4.00%	BNPIP5UA	P5UAER

### 8. Harbour Indices

1	Index strategy, investment policy, objective of the Index	The objective of each Index is to provide synthetic exposure to the performance of a notional long only basket of (i) BNP Paribas custom indices based on future contracts for equity indices, bond indices and FX forward indices; and (ii) third party commodity indices, third party equity indices on real estate, and ETIs referencing emerging markets, bonds, and gold miner equities
2	Description of the process of selecting components weighting factors	Proprietary allocation algorithm aimed at maximizing return for a predetermined level of risk
3	Methods and formulae of calculation	The Index Methodology governing each Index shall be available on https://indices-globalmarkets/bnpparibas.com/nr/@CodeCInergy@.pdf as soon as such Index is the underlying of a product which is under the scope of the Prospectus Directive.
4	Index Calculation Agent	Unless specifically described in the descriptions below, the Index is calculated, maintained, and published by BNP Paribas Arbitrage (the "Index Calculation Agent") and sponsored by BNP Paribas (the "Index Sponsor").
5	Adjustment rules	The Rules governing each Index shall be available onhttps://indices-globalmarkets/bnpparibas.com/nr/@CodeCInergy@.pdf as soon as such Index is the underlying of a product which is under the scope of the Prospectus Directive.
6	Frequency review	Daily
7	Type of index	All Indices listed in the table below are part of the Harbour Indices family of BNP Paribas indices
8	Index Currency	As described in the table below

Index Name	Currency	Cash Kind	Minimum Exposure	Maximum Exposure	Volatility Target	Bloomberg Code	Cinergy Code
BNP Paribas Harbor vol 4 EUR Index ER	EUR	ER	0%	150%	4%	BNPIH4EE	H4EEER
BNP Paribas Harbor EUR ER Index ER	EUR	ER	0%	300%	8%	BNPIHBEE	HBEER
BNP Paribas Harbourvol 4 USD Fx Hedged ER Index ER	EUR	ER	0%	150%	4%	BNPIH4UE	H4UER
BNP Paribas Harbour USD Fx Hedged ER Index ER	EUR	ER	0%	300%	8%	BNPIHBUE	HBUER
BNP Paribas Alpha Beta AUD TR Index	AUD	TR	0%	300%	15.00%	BNPIMLJ1	MLJ1
BNP Paribas Risk Off Futures Index	EUR	ER	0%	250%	8.00%	BNPIROFE	ROFE
BNP Paribas Alpha Beta USD TR Index	USD	TR	0%	300%	15.00%	BNPIMLJ2	MLJ2

### 9. Flexinvest Indices

1	Index strategy, investment policy, objective of the Index	The objective of each Index is to provide a synthetic exposure to the performance of a long only dynamic basket composed of a risky asset ("Risky Asset"), a deleverage asset ("Deleverage Asset") and money market assets
2	Description of the process of selecting components weighting factors	The respective weights of the component are determined by the Index Calculation Agent using the relative value of the Risky Asset to a set of its moving averages, and the volatility of the Risky Asset and/or Deleverage Asset.
3	Methods and formulae of calculation	The Index Methodology governing each Index shall be available on https://indices-globalmarkets/bnpparibas.com/nr/@CodeCInergy@.pdf as soon as such Index is the underlying of a product which is under the scope of the Prospectus Directive.
4	Index Calculation Agent	Unless specifically described in the descriptions below, the Index is calculated, maintained, and published by BNP Paribas Arbitrage (the "Index Calculation Agent") and sponsored by BNP Paribas (the "Index Sponsor").
5	Adjustment rules	The Rules governing each Index shall be available on https://indices-globalmarkets/bnpparibas.com/nr/@CodeCInergy@.pdf as soon as such Index is the underlying of a product which is under the scope of the Prospectus Directive.
6	Frequency review	Daily
7	Type of index	All Indices listed in the table below are part of the Flexinvest Indices family of BNP Paribas indices
8	Index Currency	As described in the table below

Index Name	Currency	Cash Kind	Risky Asset	Deleverage Asset	Bloomberg Code	Cinergy Code
Flex Invest Europe ER	EUR	ER	BNP Paribas Eurozone Equity Futures Index	BNP Paribas EUR 5Y Futures Index	BNPIFLEU	FLEUER
Smart Trend HSCEI Excess return Index ER	USD	ER	BNP Paribas China Equity Futures Index	BNP Paribas USD 5Y Futures Index	BNPISTHK	STHKER
Flex Invest US ER	USD	ER	BNP Paribas US Equity Futures Index	BNP Paribas USD 5Y Futures Index	BNPIFLUS	FLUSER
Flex Invest BRIC ER	USD	ER	S&P BRIC 40 NET TR	BNP Paribas USD 5Y Futures Index	BNPIFLBR	FLBRER
BNP Paribas Flex Invest BRIC (EUR hedged) ER	EUR	ER	S&P BRIC 40 NET TR	BNP Paribas USD 5Y Futures Index	BNPISHBR	SHBRER
Taunus FlexInvest Index ER	EUR	ER	BNP Paribas Eurozone Equity Futures Index	BNP Paribas USD 5Y Futures Index	BNPITSFE	TSFEER
PBS Flexinvest Asia Index ER	USD	ER	Basket of 7 Asian future indexes	BNP Paribas USD 5Y Futures Index	PBSDFLAS	PBSDFLER
BNP Paribas Libra Emerging Markets PLN Index ER	PLN	ER	iShares MSCI Emerging Markets Index	BNP Paribas USD 5Y Futures Index	BNPIFLEP	FLEPER
BNP Paribas Emerging Markets RAPID CZK ER Index ER	CZK	ER	iShares MSCI Emerging Markets Index	BNP Paribas USD 5Y Futures Index	BNPIFLEC	FLECER
BNP Paribas Emerging Markets EUR ER Index ER	EUR	ER	iShares MSCI Emerging Markets Index	BNP Paribas USD 5Y Futures Index	BNPIFLEE	FLEEER
BNP Paribas Flex Invest BRIC (PLN hedged) ER	PLN	ER	S&P BRIC 40 NET TR	BNP Paribas USD 5Y Futures Index	BNPIFLBP	FLBPER
BNP Paribas Flex Invest BRIC (HUF hedged) ER	HUF	ER	S&P BRIC 40 NET TR	BNP Paribas USD 5Y Futures Index	BNPIFLBH	FLBHER
BNP Paribas Smart Trend Gold Index ER	USD	ER	Gold	n.a	BNPIFLGC	FLGCER

## 10. Volatility Indices

1	Index strategy, investment policy, objective of the Index	The objective of the Index is to provide a positive exposure ("Long") or positive and negative exposure ("Long /Short") or short exposure ("Short") to volatility through instruments of different kinds ("Instrument Kind") that can be Future Contract ("Future") or Option Contract ("Option") or Index ("Index").
2	Description of the process of selecting components weighting factors	Index dependant
3	Methods and formulae of calculation	The Index Methodology governing each Index shall be available on https://indices-globalmarkets/bnpparibas.com/nr/@CodeCInergy@.pdf as soon as such Index is the underlying of a product which is under the scope of the Prospectus Directive.
4	Index Calculation Agent	Unless specifically described in the descriptions below, the Index is calculated, maintained, and published by BNP Paribas Arbitrage (the "Index Calculation Agent") and sponsored by BNP Paribas (the "Index Sponsor").

5	Adjustment rules	The Rules governing each Index shall be available on https://indices-globalmarkets/bnpparibas.com/nr/@CodeCInergy@.pdf as soon as such Index is the underlying of a product which is under the scope of the Prospectus Directive.
6	Frequency review	Daily
7	Type of index	All Indices listed in the table below are part of the Volatility Indices family of BNP Paribas indices
8	Index Currency	As described in the table below

Index Name	Currenc	Cash Kind	Long or Long /Short or Short	Instrume nt Kind	Reference Instrument	Bloomberg Code	Cinergy Code
BNP Paribas Enhanced Volatility Strategy Index ER	USD	ER	Long	Future	CBOE SPX Volatility Index	BNPIVIX	VIXER
Classical Evolution Europe EUR ER	EUR	ER	Short	Index	Euro Stoxx 50 Volatility IndexVStoxx	BNPICEEE	CEEER
BNP Paribas Evolution Variance Euro Index ER	EUR	ER	Short	Option	DJ Euro Stoxx 50 Index	BNPIEOEE	EOEER
SMARTVOL US Series TR	USD	TR	Long	Future	CBOE SPX Volatility Index	BNPISVUS	SVUTR
BNP Paribas Enhanced Long Short Volatility Index ER	USD	ER	Long/Short	Future	CBOÉ SPX Volatility Index	BNPIVXLS	VXLSER
BNP Paribas Enhanced Volatility Long Short 50 Index ER	USD	ER	Long/Short	Future	CBOE SPX Volatility Index	BNPIVX50	VX50ER
BNP Paribas Volatility Arbitrage US ER Index	USD	ER	Long/Short	Future	CBOE SPX Volatility Index	BNPIVALS	VALSNE R
BNP Paribas Enhanced Medium Term Vix Futures Index	USD	ER	Long/Short	Future	CBOE SPX Volatility Index	BNPIEMTV	EMTVER
BNP Paribas Enhanced Short Term VIX Futures Index	USD	ER	Long/Short	Future	CBOE SPX Volatility Index	BNPIESTV	ESTVER
E_volution Advanced TR	EUR	TR	Short	Option	DJ Euro Stoxx 50 Index	BNPIEVET	EVETNT R
BNP Paribas US Variance Replication Next Mar USD TR	USD	TR	Long	Option	S&P 500 INDEX	BNPIURNM	URNMTR
BNP Paribas US Variance Replication First of Quarter USD TR	USD	TR	Long	Option	S&P 500 INDEX	BNPIURFQ	URFQTR
BNP Paribas US Variance Replication Second of Quarter USD TR	USD	TR	Long	Option	S&P 500 INDEX	BNPIURSQ	URSQTR
BNP Paribas US Variance Replication Next Sep USD TR	USD	TR	Long	Option	S&P 500 INDEX	BNPIURNS	URNSTR

			Long or				
Index Name	Currenc	Cash Kind	Long	Instrume	Reference	Bloomberg	Cinergy
muex Name	y	Cash Kinu	/Short or	nt Kind	Instrument	Code	Code
			Short				
BNP Paribas	EUR	TR	Long	Option	DJ Euro Stoxx 50	BNPIERFQ	EVRFQT
Eurozone Variance Replication First of					Index		
Quarter EUR TR							R
BNP Paribas	EUR	TR	Long	Option	DJ Euro Stoxx 50	BNPIERSQ	EVRSQT
Eurozone Variance Replication Second					Index		
of Quarter EUR TR							R
BNP Paribas	EUR	TR	Long	Option	DJ Euro Stoxx 50	BNPIERNM	EVRNMT
Eurozone Variance ReplicationNext					Index		
Mar EUR TR							R
BNP Paribas	EUR	TR	Long	Option	DJ Euro Stoxx 50	BNPIERNS	EVRNST
Eurozone Variance ReplicationNext					Index		
Sep EUR TR							R
BNP PARIBAS	EUR	ER	Long/Short	Option	DJ Euro Stoxx 50	BNPIDSYE	DSYER
DYNAMIC ROLLING					Index		30.1.
1YATMF							
STRADDLE							
EURO ER Index ER							
BNP PARIBAS	USD	ER	Long/Short	Option	S&P 500 INDEX	BNPIDSYU	DSYUER
DYNAMIC							DOTOLIN
ROLLING 1YATMF							
STRADDLE US							
ER Index ER BNP PARIBAS E-	USD	ER	Short	Option	S&P 500 INDEX	BNPIEOUE	
volution Variance	USD	EK	Short	Option	S&F 300 INDEX	BNFIEOUE	EOUER
Reppli US Excess							
Return Index ER BNP PARIBAS E-	EUR	ER	Short	Option	DJ Euro Stoxx 50	BNPIEORE	
volution Variance	LOK	LK	Short	Option	Index	DIVI LOKE	EORER
Repli EU Excess							
Return Index ER BNP Paribas	EUR	TR	Long	Option	DJ Euro Stoxx 50	BNPIESSQ	E) (000T
Eurozone Variance				~ F	Index		EVSSQT
Replication Second of Quarter Short							R
EUR TR							
BNP Paribas	EUR	TR	Long	Option	DJ Euro Stoxx 50	BNPIESFQ	EVSFQT
Eurozone Variance Replication First of					Index		
Quarter Short EUR							R
TR							
BNP Paribas Eurozone Variance	EUR	TR	Long	Option	DJ Euro Stoxx 50 Index	BNPIESNM	EVSNMT
Replication Next					Index		R
Mar Short EUR TR	F7.1D				DIT 0 50	DIVIDITIONS	IX
BNP Paribas Eurozone Variance	EUR	TR	Long	Option	DJ Euro Stoxx 50 Index	BNPIESNS	EVSNST
Replication Next					пасл		R
Sep Short EUR TR	Tich	TD	T	0-4:	C 0-D 500 INDEX	DMDIIIGGO	
BNP Paribas US Variance	USD	TR	Long	Option	S&P 500 INDEX	BNPIUSSQ	USSQTR
Replication Second							
of Quarter Short							
USD TR BNP Paribas US	USD	TR	Long	Option	S&P 500 INDEX	BNPIUSFQ	LICEOTE
Variance				r			USFQTR
Replication First of Quarter Short USD							
TR							
BNP Paribas US	USD	TR	Long	Option	S&P 500 INDEX	BNPIUSNM	USNMTR
Variance Replication Next							
replication next	<u>I</u>	Î.	<u>I</u>	<u>I</u>	I	I	Î.

Index Name	Currenc	Cash Kind	Long or Long /Short or Short	Instrume nt Kind	Reference Instrument	Bloomberg Code	Cinergy Code
Mar Short USD TR			2222				
BNP Paribas US Variance Replication Next Sep Short USD TR	USD	TR	Long	Option	S&P 500 INDEX	BNPIUSNS	USNSTR
BNP Paribas Rolling Put Europe 3M 95 TR	EUR	TR	Long	Option	DJ Euro Stoxx 50 Index	BNPIRPE4	RPE4TR
BNP Paribas Rolling Put Europe 3M 100 TR	EUR	TR	Long	Option	DJ Euro Stoxx 50 Index	BNPIRPE3	RPE3TR
BBNP Paribas Rolling Put Europe 1Y 90 TR	EUR	TR	Long	Option	DJ Euro Stoxx 50 Index	BNPIRPE2	RPE2TR
BNP Paribas Rolling Put Europe 1Y 100 TR BNP Paribas US	EUR	TR	Long	Option	DJ Euro Stoxx 50 Index	BNPIRPE1	RPE1TR
Variance Replication Jun 12 USD TR	USD	TR	Long	Option	S&P 500 INDEX	BNPIURM2	URM2TR
BNP Paribas Europe 1Y Volatility TR	EUR	TR	Long	Option	DJ Euro Stoxx 50 Index	BNPIV1EU	V1EUTR
E_volution Advanced ER	EUR	ER	Short	Option	DJ Euro Stoxx 50 Index	BNPIEVEE	EVAER
BNP Paribas Enhanced Volatility FX Hedged EUR Index TR	EUR	TR	Long	Future	CBOE SPX Volatility Index	BNPIVXET	VXETTR
BNP Paribas Inverse US Volatility Balanced Hedged in EUR TR TR	USD	TR	Short	Future	CBOE SPX Volatility Index	BNPIVXVI	VXVITR
BNP PARIBAS Rolling 1Y ATMF Straddle Euro Total Return Ask Index TR	EUR	TR	Long	Option	DJ Euro Stoxx 50 Index	BNPISYEA	YEATR
BNP PARIBAS Rolling 1Y ATMF Straddle Euro Total Return Bid Index TR	EUR	TR	Long	Option	DJ Euro Stoxx 50 Index	BNPISYEB	YEBTR
BNP PARIBAS Rolling 1Y ATMF Straddle US Total Return Ask Index TR	USD	TR	Long	Option	S&P 500 INDEX	BNPISYUA	YUATR
BNP PARIBAS Rolling 1Y ATMF Straddle US Total Return Bid Index TR	USD	TR	Long	Option	S&P 500 INDEX	BNPISYUB	YUBTR
BNP PARIBAS E- volution Variance Repli EU Total Return Index TR	EUR	TR	Short	Option	DJ Euro Stoxx 50 Index	BNPIEORT	EORTTR
BNP PARIBAS E- Volution Variance Repli US Total Return Index TR	USD	TR	Short	Option	S&P 500 INDEX	BNPIEOUT	EOUTTR
BNP Paribas US Variance Replication Jun 12	USD	TR	Long	Option	S&P 500 INDEX	BNPIUSM2	USM2TR

Index Name	Currenc	Cash Kind	Long or Long /Short or Short	Instrume nt Kind	Reference Instrument	Bloomberg Code	Cinergy Code
Short USD TR							
BNP Paribas Vol Edge Term Structure Strategy index ER	EUR	ER	Long/Short	Option + Future	DJ Euro Stoxx 50 Index	BNPIVETS	VOLEER
BNP Paribas Europe 1Y Volatility for Short TR	EUR	TR	Short	Option	DJ Euro Stoxx 50 Index	BNPIV1ES	V1ESTR
BNP Paribas US 1Y Volatility TR	USD	TR	Short	Option	S&P 500 INDEX	BNPIV1UA	V1UATR
BNP Paribas US 1Y Volatility for Short TR	US	TR	Short	Option	S&P 500 INDEX	BNPIV1UB	V1UBTR
BNP Paribas Short European Volatility Index EUR ER ER	EUR	ER	Short	Future	VSTOXX Index	BNPISVXE	SVXEER
BNP Paribas Short European Volatility Index EUR TR TR	EUR	TR	Short	Future	VSTOXX Index	BNPISVXT	SVXTTR
BNP Paribas Long European Volatility Index EUR TR TR	EUR	TR	Long	Future	VSTOXX Index	BNPIVXTR	VXTR
Inav on BNP Paribas Long European Volatility Index EUR TR TR	EUR	TR	Long	Future	VSTOXX Index	BNPIVXTI	VXTITR
BNP Paribas EU Volatility Futures 1 Index ER	EUR	ER	Long	Future	VSTOXX Index	BNPIVXX1	VXX11ER
BNP Paribas EU Volatility Futures 2 Index ER	EUR	ER	Long	Future	VSTOXX Index	BNPIVXX2	VXX21ER
BNP Paribas EU Volatility Futures 3 Index ER	EUR	ER	Long	Future	VSTOXX Index	BNPIVXX3	VXX31ER
BNP Paribas EU Volatility Futures 4 Index ER	EUR	ER	Long	Future	VSTOXX Index	BNPIVXX4	VXX4ER
BNP Paribas EU Volatility Futures 5 Index ER	EUR	ER	Long	Future	VSTOXX Index	BNPIVXX5	VXX51ER
BNP Paribas Dynamic Volatility 1YATMF Euro ER Index	EUR	ER	Long/Short	Option	DJ Euro Stoxx 50 Index	BNPIDS1E	DS1E1ER
BNP Paribas Dynamic Volatility 1YATMF US ER Index	USD	ER	Long/Short	Option	S&P 500 INDEX	BNPIDS1U	DS1U1ER
BNP Paribas E- volution Variance Repli EU ER USD Index	USD	ER	Long	Option	DJ Euro Stoxx 50 Index	BNPIEORU	EORUER
BNP Paribas Europe Rolling Call Delta 20 Index	EUR	ER	Long	Option	DJ Euro Stoxx 50 Index	BNPIERCD	ERCDER
BNP Paribas Enhanced Volatility Protection ER Index	USD	ER	Long	Future	VIX	BNPIEVPO	EVPO8E R
BNP Paribas Volatility EU Futures Index ER	EUR	ER	Long	Future	VSTOXX Index	BNPIFVXX	FVXXER
BNP Paribas Rolling Options	EUR	TR	Long	Index/Opti on	DJ Euro Stoxx 50 Index	BNPIROE3	ROE3TR

Index Name	Currenc	Cash Kind	Long or Long /Short or Short	Instrume nt Kind	Reference Instrument	Bloomberg Code	Cinergy Code
Eurozone Leverage			22727				
3 TR BNP Paribas Rolling Options Eurozone Leverage 5 TR	EUR	TR	Long/Short	Option	DJ Euro Stoxx 50 Index	BNPIROE5	ROE5TR
BNP Paribas Rolling Put UK 1Y 100 TR	GBP	TR	Long	Option	FTSE	BNPIRPU1	RPU1TR
BNP Paribas Rolling Put UK 1Y 90 TR	GBP	TR	Long	Option	FTSE	BNPIRPU2	RPU2TR
BNP Paribas Rolling Put UK 3M 100 TR	GBP	TR	Long	Option	FTSE	BNPIRPU3	RPU3TR
BNP Paribas Rolling Put UK 3M 95 TR	GBP	TR	Long	Option	FTSE	BNPIRPU4	RPU4TR
BNP Paribas US Equity & Dynamic Volatility TR Index	USD	TR	Long	Future/Ind ex	VIX/ S&P 500 INDEX	BNPIUEDV	UEDVTR
BNP Paribas World ex Japan Equity & Dynamic Volatility TR Index	USD	TR	Long	Future/Ind ex	VIX	BNPIWEDV	WEDVTR
BNP Paribas Eurozone Variance Replication Dec 14 EUR TR	EUR	TR	Long	Option	S&P 500 INDEX	BNPIERZ4	Z41TR
BNP Paribas Protection B25 TR Index	EUR	TR	Long/Short	Options	Eurostoxx 50 Options	BNPIPB25	PB25TR
BNP Paribas US Volatility Dynamic Short controlled ETN	USD	TR	Short	Future	CBOE SPX Volatility Index	BNPIVMRI	VMRITR
BNP Paribas Volatility Mean Reversion US	USD	ER	Short	Future	CBOE SPX Volatility Index	BNPIVMRU	VMRUER
BNP Paribas Short Variance Crude Oil Daily VG2 Index	USD	ER	Short	Option + Future	NYMEX WTI	BNPIVT2D	VT2DER
BNP Paribas Short Variance Brent Daily VG2 Index	USD	ER	Short	Option + Future	ICE BRENT	BNPIVB2D	VB2DER
BNP Paribas Short Variance Gold 2 Daily VG2 Index	USD	ER	Short	Option + Future	COMEX GOLD	BNPIVG2D	BNPIVG2 DER
BNP Paribas Commodity Short Variance VCXA ER Index	USD	ER	Short	Option + Future	BNPP Short Variance Crude Oil Daily VG2 Index, BNPP Short Variance Natural Gas Daily VG2 Index, BNPB Short Variance Gold 2 Daily VG2 Index, BNPP Short Variance Silver 2 Daily VG2 Index, BNPP Short Straddle Copper LME Daily VG2 Index, BNPP Short	BNPICVXA	CVXAER

Index Name	Currenc y	Cash Kind	Long or Long /Short or Short	Instrume nt Kind	Reference Instrument	Bloomberg Code	Cinergy Code
					Straddle Aluminium LME Daily VG2 Index		
BNP Paribas Commodity Strategy VRXA ER Index	USD	ER	Short	Option + Future	BNPP Short Variance RC Crude Oil Daily VG2 Index, BNPP Short Variance RC Brent Daily VG2 Index, BNPP Short Variance RC Natural Gas Daily VG2 Index, BNPP Short Variance RC Gold 2 Daily VG2 Index, BNPP Short Variance RC Silver 2 Daily VG2 Index, BNPP Short Variance RC Silver 2 Daily VG2 Index, BNPP Short Straddle RC Copper LME Daily VG2 Index, BNPP Short Straddle RC Aluminium LME Daily VG2 Index	BNPIVRXA	VRXAER

# 11. Buy Write Indices: Systematic Sales of Options

1	Index strategy, investment policy, objective of the Index	The objective of each Index is either (i) to generate long-term performance similar to the Reference Instrument with lower volatility by taking a long position on the Reference Instrument while selling call options on the Reference Instrument or a benchmark to generate regular income during bearish market phases ("Buy Write" strategy), either (ii) to generate income during bearish market phases by selling call options on the Reference Instrument ("Alpha Buy Write" strategy).
2	Description of the process of selecting components weighting factors	Index dependant
3	Methods and formulae of calculation	The Index Methodology governing each Index shall be available on https://indices-globalmarkets/bnpparibas.com/nr/@CodeCInergy@.pdf as soon as such Index is the underlying of a product which is under the scope of the Prospectus Directive.
4	Index Calculation Agent	Unless specifically described in the descriptions below, the Index is calculated, maintained, and published by BNP Paribas Arbitrage (the "Index Calculation Agent") and sponsored by BNP Paribas (the "Index Sponsor").
5	Adjustment rules	The Rules governing each Index shall be available on https://indices-globalmarkets/bnpparibas.com/nr/@CodeCInergy@.pdf as soon as such Index is the underlying of a product which is under the scope of the Prospectus Directive.

6	Frequency review	Daily
7	Type of index	All Indices listed in the table below are part of the Buy Write Indices family of BNP Paribas indices
8	Index Currency	As described in the table below

Index Name	Currency	Cash Kind	Reference Instrument	Strategy	Bloomberg Code	Cinergy Code
BNP Paribas Buy Write 103 JP Total Return	EUR	TR	Nikkei 225 Index	Buy-Write	BNPIBWJ3	BWJ3TR
BNP Paribas Rules- Based Overwrite Index Always USD TR	EUR	TR	S&P 500 Index	Buy-Write	BNPIRBOA	RBOANTR
Buy-Write Europe EUR TR	EUR	TR	DJ Euro Stoxx 50 Index	Buy-Write	BNPIBWEU	BWEUTR
Buy-Write SX5E 103 EUR TR	EUR	TR	DJ Euro Stoxx 50 Index	Buy-Write	BNPIBWE4	BWE4TR
BNP PARIBAS Buy Write 103 US Total Return	EUR	TR	S&P 500 Index	Buy-Write	BNPIBWU6	BWU6TR
BNP PARIBAS ALPHA BUY WRITE 103 EUR TR INDEX	EUR	TR	DJ Euro Stoxx 50 Index	Alpha Buy- Write	BNPIAWE3	AWE3TR
BNP Paribas Alpha Buy-Write 103 USD TR Index	EUR	TR	S&P 500 Index	Alpha Buy- Write	BNPIAWU3	AWU3TR
Rule Based Overwriting Index USD TR	EUR	TR	S&P 500 Index	Buy-Write	BNPIRBOI	RBOINTR
BNP Paribas Rules- Based Overwrite Europe Index TR	EUR	TR	DJ Euro Stoxx 50 Index	Buy-Write	BNPIRBOE	RBOENTR
BNP Paribas Buy- Write 103 USD TR Index	EUR	TR	S&P 500 Index	Buy-Write	BNPIBW4U	BW4UTR
BNP Paribas Maximum Income Equity Europe Index TR	EUR	TR	DJ Euro Stoxx 50 Index	Buy-Write	BNPIMIET	MIETTR
PGDF Vente de calls US 102 98 ER	EUR	ER	S&P 500 Index	Buy-Write	BNPIPGUS	PGDFUSDER
PGDF Vente de calls Europe 102 98 ER	EUR	ER	DJ Euro Stoxx 50 Index	Buy-Write	BNPIPGEU	PGDFEURER
PGDF Vente de calls UK 102 98 TR	EUR	ER	FTSE100	Buy-Write	BNPIPGUK	PGDFGBPTR
BNP PARIBAS Dynamic Call Write Leverage 3 EUR TR Index	EUR	TR	DJ Euro Stoxx 50 Index	Buy-Write	BNPICWE3	CWE3TR
BNP Paribas Enhanced Buy Write SW Total Return Index TR	CHF	TR	SMI Index	Buy-Write	BNPIBWSW	BWSWTR
BNP Paribas UK Enhanced Income Buy Write Index	GBP	TR	FTSE100	Buy-Write	BNPIBWIK	IBWIKTR
BNP Paribas US Enhanced Income Buy Write Index	USD	TR	S&P 500 Index	Buy-Write	BNPIBWU7	IBWU7TR
BNP Paribas Option Vector HK Index	HKD	TR	HengSeng Index	Buy-Write	BNPIOVHK	OVHKTR
BNP Paribas UK Roll Call 103 Total Return TR	GBP	TR	FTSE100	Alpha Buy- Write	BNPIRCU3	RCU3TR
BNP Paribas Buy- Write Gold Index	USD	ER	COMEX GOLD	Buy-Write	BNPIBWGC	BNPIBWGCER

### 12. Alternative Strategy Indices

1	Index strategy, investment policy, objective of the Index	The objective of the Index is to deliver positive absolute return independently of market conditions.
2	Description of the process of selecting components weighting factors	Weighting is based on different Price based indicators
3	Methods and formulae of calculation	The Index Methodology governing each Index shall be available on https://indices-globalmarkets/bnpparibas.com/nr/@CodeCInergy@.pdf as soon as such Index is the underlying of a product which is under the scope of the Prospectus Directive.
4	Index Calculation Agent	Unless specifically described in the descriptions below, the Index is calculated, maintained, and published by BNP Paribas Arbitrage (the "Index Calculation Agent") and sponsored by BNP Paribas (the "Index Sponsor").
5	Adjustment rules	The Rules governing each Index shall be available on https://indices-globalmarkets/bnpparibas.com/nr/@CodeCInergy@.pdf as soon as such Index is the underlying of a product which is under the scope of the Prospectus Directive.
6	Frequency review	Daily
7	Type of index	All Indices listed in the table below are part of the Alternative Strategy Indices family of BNP Paribas indices
8	Index Currency	As described in the table below

Index Name	Currency	Cash Kind	Strategy applied by Reference Instruments	Bloomberg Code	Cinergy Code
BNP Paribas Equity Extremum Reversion Risk Premia EUR Index	EUR	ER	Fixed Exposure Indices	BNPIEERP	IEERP

## 13. Optimiser Indices

1	Index strategy, investment policy, objective of the Index	The objective of each Index is to provide a long or short exposure to the performance of a specific reference instrument, usually an index (the "Reference Instrument"), by identifying medium or short term trends of the Reference Instrument, and based on its realized performances and realized volatilities, in order to take long or short position on the Reference Instrument
2	Description of the process of selecting components weighting factors	Realized performances and realized volatilities
3	Methods and formulae of calculation	The Index Methodology governing each Index shall be available on https://indices-globalmarkets/bnpparibas.com/nr/@CodeCInergy@.pdf as soon as such Index is the underlying of a product which is under the scope of the Prospectus Directive.
4	Index Calculation Agent	Unless specifically described in the descriptions below, the Index is calculated, maintained, and published by BNP Paribas Arbitrage (the "Index Calculation Agent") and sponsored by BNP Paribas (the

		"Index Sponsor").
5	Adjustment rules	The Rules governing each Index shall be available on https://indices-globalmarkets/bnpparibas.com/nr/@CodeCInergy@.pdf as soon as such Index is the underlying of a product which is under the scope of the Prospectus Directive.
6	Frequency review	Daily
7	Type of index	All Indices listed in the table below are part of the Optimiser Indices family of BNP Paribas indices
8	Index Currency	As described in the table below

Index Name	Cummomore	Cash Kind	Reference	Target	Bloomberg	Cinergy Code
index Name	Currency	Cash Kind	Instrument	volatility	Code	Cinergy Code
BNP Paribas Australia	AUD	ER	S&P/ASX 200	10%	BNPIOA10	OA10ER
Optimiser Long 10 ER			INDEX			
Index ER						
BNP Paribas Australia	AUD	ER	S&P/ASX 200	20%	BNPIOA20	OA20ER
Optimiser Long 20 ER			INDEX			
Index ER						
BNP Paribas China	HKD	ER	HANG SENG	10%	BNPIOC10	COL10ER
Optimiser Long 10 ER			CHINA ENT			
Index ER			INDX			
BNP Paribas China	HKD	ER	HANG SENG	20%	BNPIOC20	COL20ER
Optimiser Long 20 ER			CHINA ENT			
Index ER			INDX			
BNP Paribas Hong-	HKD	ER	HANG SENG	10%	BNPIOH10	OH10ER
Kong Optimiser Long			INDEX			
10 ER Index ER						
BNP Paribas Hong-	HKD	ER	HANG SENG	20%	BNPIOH20	OH20ER
Kong Optimiser Long			INDEX			
20 ER Index ER						
BNP Paribas India	USD	ER	NSE CNX	10%	BNPIOI10	OI10ER
Optimiser Long 10 ER			NIFTY INDEX			
Index ER						
BNP Paribas India	USD	ER	NSE CNX	20%	BNPIOI20	OI20ER
Optimiser Long 20 ER			NIFTY INDEX			
Index ER	****	775	> ************************************	100/	D. IDIO 140	011055
BNP Paribas Japan	JPY	ER	NIKKEI 225	10%	BNPIOJ10	OJ10ER
Optimiser Long 10 ER						
Index ER	IDM	ED	NULLET 225	200/	DAIDIO IOO	OTOCED
BNP Paribas Japan	JPY	ER	NIKKEI 225	20%	BNPIOJ20	OJ20ER
Optimiser Long 20 ER Index ER						
BNP Paribas Korea	KRW	ER	KOSPI 200	10%	BNPIOK10	OK10ER
Optimiser Long 10 ER	KKW	EK	INDEX	10%	BNPIOKIU	OKTOEK
Index ER			INDEA			
BNP Paribas Korea	KRW	ER	KOSPI 200	20%	BNPIOK20	OK20ER
Optimiser Long 20 ER	KK W	EK	INDEX	2070	DINFIOR20	OKZUEK
Index ER			INDEX			
BNP Paribas Malaysia	MYR	ER	FTSE Bursa	10%	BNPIOM10	OM10ER
Optimiser Long 10 ER	WIIK	LK	Malaysia KLCI	1070	DIVI IONITO	OWTOLK
Index ER			Malaysia KECI			
BNP Paribas Malaysia	MYR	ER	FTSE Bursa	20%	BNPIOM20	OM20ER
Optimiser Long 20 ER	17111	LIK .	Malaysia KLCI	2070	B1411014120	OMZOZIK
Index ER			Walaysia RECI			
BNP Paribas	SGD	ER	MSCI	10%	BNPIOS10	OS10ER
Singapore Optimiser			SINGAPORE	/0		
Long 10 ER Index ER			FREE			
BNP Paribas	SGD	ER	MSCI	20%	BNPIOS20	OS20ER
Singapore Optimiser			SINGAPORE	/0		
Long 20 ER Index ER			FREE			
BNP Paribas Taiwan	USD	ER	MSCI TAIWAN	10%	BNPIOT10	OT10ER
Optimiser Long 10 ER				- , -		
Index ER						

Index Name	Currency	Cash Kind	Reference Instrument	Target volatility	Bloomberg Code	Cinergy Code
BNP Paribas Taiwan	USD	ER	MSCI TAIWAN	20%	BNPIOT20	OT20ER
Optimiser Long 20 ER						
Index ER						

### 14. Liberty Indices

1	Index strategy, investment policy, objective of the Index	The objective of each Index is to provide synthetic long or long/short exposure to the performance of a notional basket of Equity, Fund Shares, FX, Bond Rate, Money Market Rate, Index, Custom Index, Commodity, ETI or other Index Component Types. Each Series is maintained, calculated and rebalanced by the Index Calculation Agent following recommendations provided by an Index investment advisor (the "Index Investment Advisor") in collaboration with the Index Sponsor in accordance with the Index Methodology
2	Description of the process of selecting components weighting factors	Index investment advisor (the "Index Investment Advisor") in collaboration with the Index Sponsor in accordance with the Index Methodology
3	Methods and formulae of calculation	The Index Methodology governing each Index shall be available on https://indices-globalmarkets/bnpparibas.com/nr/@CodeCInergy@.pdf as soon as such Index is the underlying of a product which is under the scope of the Prospectus Directive.
4	Index Calculation Agent	Unless specifically described in the descriptions below, the Index is calculated, maintained, and published by BNP Paribas Arbitrage (the "Index Calculation Agent") and sponsored by BNP Paribas (the "Index Sponsor").
5	Adjustment rules	The Rules governing each Index shall be available on https://indices-globalmarkets/bnpparibas.com/nr/@CodeCInergy@.pdf as soon as such Index is the underlying of a product which is under the scope of the Prospectus Directive.
6	Frequency review	At the hand of the Index investment advisor
7	Type of index	All Indices listed in the table below are part of the Liberty Indices family of BNP Paribas indices
8	Index Currency	As described in the table below

Index Name	Currency	Cash Kind	Index Investment Advisor	Bloomberg Code	Cinergy Code
BNP Paribas FundQuest Select Core Asset Vol 6 EUR ER	EUR	ER	Fund Quest	BNPIFCA6	FCA6ER
BPI-Philam Asia Growth Index ER	PHP	ER	BPI-Philam	ENHABAGI	ENHABAGIER
BPI-Philam Philippine Growth Index ER	USD	ER	BPI-Philam	ENHABPGI	HABPGIER
Fortis Investment Sigma Best Selection World EU PR	EUR	PR	BNP Paribas IP	FISBSWEP	SWEPR
Sigma SRI World V10 Index EUR PR	EUR	PR	BNP Paribas IP	BIPSSW1P	SSWPR
Cardif Liberty Action EUR ER Index	EUR	ER	Cardif	BNPICDLA	CDLAER
Noble Funds Global Perspective Index	PLN	ER	Noble Funds	ENHANFGP	ENHANFGPER
EFG AM Optimized Income Strategy	USD	ER	Mutual Fund	ENHAEFIS	ENHAEFISER

Index Name	Currency	Cash Kind	Index Investment Advisor	Bloomberg Code	Cinergy Code
BPI-Philam Asia Growth 2 Index ER	PHP	ER	BPI-Philam	ENHABAG2	ENHABAG2ER
Phil-China Equity Index USD	USD	ER	BPI-Philam	ENHAPHCE	ENHAPHCEER
Flexible Vol Max 4.5	EUR	TR	Lazard Frères Gestion	ENHALFVM	LFVMTR
Cardif Liberty Rolling Put EUR TR Index	EUR	TR	Cardif	BNPICDLP	CDLPTR
BNP Pariba AL-4U Index	EUR	TR	BNP Paribas Wealth Management	BNPIAL4U	AL4UTR
BNP Pariba AL-4U Index ER	EUR	ER	BNP Paribas Wealth Management	BNPIEV4U	EV4UER
Flexible Vol Max 7.5	EUR	TR	Lazard Frères Gestion	ENHALFV2	LFV2TR
Newcits Funds Index	EUR	ER	KBL European Private Bankers S.A.	ENHAKBLE	KBLEER
E-cerTiFicates Index	EUR	TR	None	BNPIECTF	ECTFTR
BNP Paribas Global Fund Composite Index	EUR	TR	Banca Popolare di Milano S.c.a.r.l.	BNPIGFCI	GFCITR
BNP New Technology TR	USD	TR	None	BNPINTTU	NTUTR
Flexible 5 Vol Max 3.5%	EUR	TR	Lazard Frères Gestion	ENHALFV5	LFV5

## 15. Alternative Synthetic Tracker Indices

1	Index strategy, investment policy, objective of the Index	The objective of the Index is to provide synthetic exposure to the performance of a notional basket of various Index Component Types which are rebalanced on a regular basis with the objective of replicating a long or short position in the global hedge fund industry. The index aims at tracking this exposure by using a dynamic allocation between liquid major market indices. The Hedge Funds industry performance will be represented by a benchmark and the objective of the index will be to minimize the expected tracking error versus this benchmark
2	Description of the process of selecting components weighting factors	The rebalancing will be conducted based on a "tracking" algorithm which aims at optimizing the long replication of the benchmark on an "ex ante" basis
3	Methods and formulae of calculation	The Index Methodology governing each Index shall be available on https://indices-globalmarkets/bnpparibas.com/nr/@CodeCInergy@.pdf as soon as such Index is the underlying of a product which is under the scope of the Prospectus Directive.
4	Index Calculation Agent	Unless specifically described in the descriptions below, the Index is calculated, maintained, and published by BNP Paribas Arbitrage (the "Index Calculation Agent") and sponsored by BNP Paribas (the "Index Sponsor").
5	Adjustment rules	The Rules governing each Index shall be available on https://indices-globalmarkets/bnpparibas.com/nr/@CodeCInergy@.pdf as soon as such Index is the underlying of a product which is under the scope of the Prospectus Directive.
6	Frequency review	Monthly
7	Type of index	All Indices listed in the table below are part of the Alternative Synthetic Tracker Indices family of BNP Paribas indices

Ī	8	Index Currency	As described in the table below

Name	Currency	Cash Kind	Bloomberg Code	Cinergy Code
BNP Paribas Alternative Synthetic Short Tracker EUR Excess Return Index	EUR	ER	BNPIASRE	ASREER
BNP Paribas Alternative Synthetic Short Tracker EUR Total Return Index	EUR	TR	BNPIASET	ASETER
BNP Paribas Alternative Synthetic Short Tracker Excess Return Index	USD	ER	BNPIASDE	ASDEER
BNP Paribas Alternative Synthetic Tracker (ALSSTAR) Index TR	USD	TR	BNPIAS	ALSSTTR
BNP Paribas Alternative Synthetic Tracker (ALSTAR) Index TR	USD	TR	BNPIAT	ALSTTR
BNP PAribas Alternative Synthetic Tracker EUR Index TR	EUR	TR	BNPIATET	ATETR
BNP Paribas Alternative Synthetic Tracker Excess Return Index	USD	ER	BNPIATUE	ATUEER
BNP Paribas Alternative Synthetic Tracker Isovol EUR Total Return Index	EUR	TR	BNPIATEI	ATEITR

# 16. Daily Weekly Indices

1	Index strategy, investment policy, objective of the Index	The objective of each Index (Dynamic or Fixed) is to monetize the mean reversion of returns of equity futures on a specific index ("Reference Index"). The process is synthetically systematically getting long realized volatility computed with daily returns and short realized volatility computed with weekly returns
2	Description of the process of selecting components weighting factors	Achived through delta replication and subject to a maximum exposure of 200% and a minimum exposure of -200%.
3	Methods and formulae of calculation	The Index Methodology governing each Index shall be available on https://indices-globalmarkets/bnpparibas.com/nr/@CodeCInergy@.pdf as soon as such Index is the underlying of a product which is under the scope of the Prospectus Directive.
4	Index Calculation Agent	Unless specifically described in the descriptions below, the Index is calculated, maintained, and published by BNP Paribas Arbitrage (the "Index Calculation Agent") and sponsored by BNP Paribas (the "Index Sponsor").
5	Adjustment rules	The Rules governing each Index shall be available on https://indices-globalmarkets/bnpparibas.com/nr/@CodeCInergy@.pdf as soon as such Index is the underlying of a product which is under the scope of the Prospectus Directive.
6	Frequency review	Daily
7	Type of index	All Indices listed in the table below are part of the Daily Weekly Indices family of BNP Paribas indices
8	Index Currency	As described in the table below

Index Name	Currency	Cash Kind	Reference Index	Fixed/Dynami c	Bloomberg Code	Cinergy Code
BNP Paribas Mean Reverting Daily Weekly Europe Strategy (dynamic rescale) ER	EUR	ER	Euro Stoxx 50	Dynamic	BNPIDWED	WEDER

Index Name	Currency	Cash Kind	Reference Index	Fixed/Dynami	Bloomberg Code	Cinergy Code
DND Devile - Many Dansetin -	EUR			c Fixed	BNPIDWEF	WEEED
BNP Paribas Mean Reverting	EUK	ER	Euro Stoxx 50	rixea	BNPIDWEF	WEFER
Daily Weekly Europe Strategy						
(fixed rescale) ER						
BNP Paribas Mean Reverting	EUR	ER	Euro Stoxx 50	Fixed	BNPIDTEF	TEFTR
Daily Weekly Europe Strategy						
(fixed rescale) TR						
BNP Paribas Mean Reverting	USD	ER	S&P 500 Index	Dynamic	BNPIDWUD	WUDER
Daily Weekly US Strategy				·		
(dynamic rescale) ER						

## 17. Commodity Indices

## 17.1 Oscillator Indices

1	Index strategy, investment policy, objective of the Index	The Oscillator indices are a family of commodity indices, each comprised of commodity mono-indices, whose objective is to provide exposure to a diversified basket of up to 19 commodities. A so-called 'momentum' strategy is employed, which means that the strength of the price of each commodity compared to the market as a whole is taken into account when determining the daily weight of each commodity mono-index of which the index is comprised. Exposure to the commodity mono-indices is achieved by holding hedge positions in the futures contracts of which the mono-indices are comprised
2	Description of the process of selecting components weighting factors	The maximum weight of each commodity is 20%. In addition, the weighting of the indices in petroleum components (Brent and WTI crude oil, heating oil, unleaded gasoline and gasoil) is limited to 35% in aggregate
3	Methods and formulae of calculation	The Index Methodology governing each Index shall be available on https://indices-globalmarkets/bnpparibas.com/nr/@CodeCInergy@.pdf as soon as such Index is the underlying of a product which is under the scope of the Prospectus Directive.
4	Index Calculation Agent	Each Index is calculated, maintained, and published by the entity specified in the tables below (the "Index Calculation Agent") and sponsored by BNP Paribas (the "Index Sponsor").
5	Adjustment rules	The Rules governing each Index shall be available on https://indices-globalmarkets/bnpparibas.com/nr/@CodeCInergy@.pdf as soon as such Index is the underlying of a product which is under the scope of the Prospectus Directive.
6	Frequency review	Daily
7	Type of index	All Indices listed in the table below are part of the Commodity Indices family of BNP Paribas indices
8	Index Currency	As described in the table below

Index Name	Currency	Cash Kind	Index Component	Volatility Control	Index Calculation Agent	Bloomberg Code	Cinergy Code
BNP Paribas Oscillator Commodities ER Core	USD	ER	Basket of S&P GSCI Dynamic Roll	N/A	Markit	BNPMOCCE	MOCCEER

Index Name	Currency	Cash Kind	Index Component	Volatility Control	Index Calculation Agent	Bloomberg Code	Cinergy Code
Index			Commodity Mono- Indices				
BNP Paribas Oscillator Commodities ER Index	USD	ER	Basket of Diapason Commodities Mono- Indices	11%	-	BNPIOSCE	OSCER
BNP Paribas Oscillator Commodities EUR Hedged ER Index	EUR	ER	Basket of Diapason Commodities Mono- Indices	11%	-	BNPIOSEE	OSEER

#### 17.2 BNP Paribas Alpha Curve DR Index

The objective of the BNP Paribas Alpha Curve DR Index is to capture the outperformance of an investment in various S&P GSCI Dynamic Roll Indices versus an investment in the Dow Jones-UBS ex Precious Metals Commodity index by providing (i) long exposure to an enhanced index, comprised of a basket of the Dow Jones-UBS Soybean Oil Index and various S&P GSCI Dynamic Roll Indices and (ii) short exposure to the Dow Jones – UBS ex-Precious Metals Commodity Index. The target weights of the index components of the enhanced index are derived from the weight of each commodity comprised in the Dow Jones-UBS Commodity ex-Precious Metals Index and are adjusted on a yearly basis to maintain the target weighting. If, on any day on which the index is calculated, the weight of any such commodity is observed to be greater than 20% of the enhanced index or the weighting of the enhanced index to the petroleum sector (Brent and WTI crude oil, heating oil, unleaded gasoline and gasoil) or soybean sector (soybeans and soybean oil) is greater than 35% each, an additional reweighting of the enhanced index will be performed. This mechanism is designed to ensure that the index does not become too highly concentrated in any single commodity, or in the petroleum or soybean sectors. The number of index components in the enhanced index may be adjusted on a yearly basis, following any adjustment of the composition of the Dow Jones-UBS ex-Precious Metals Commodity Index.

1	Index strategy, investment policy, objective of the Index	The objective of the BNP Paribas Alpha Curve DR Index is to capture the outperformance of an investment in various S&P GSCI Dynamic Roll Indices versus an investment in the Dow Jones-UBS ex Precious Metals Commodity index by providing (i) long exposure to an enhanced index, comprised of a basket of the Dow Jones-UBS Soybean Oil Index and various S&P GSCI Dynamic Roll Indices and (ii) short exposure to the Dow Jones – UBS ex-Precious Metals Commodity Index
2	Description of the process of selecting components weighting factors	Weight of most commodities capped to 20% of the enhanced index or the weighting of the enhanced index to the petroleum sector (Brent and WTI crude oil, heating oil, unleaded gasoline and gasoil) or soybean sector (soybeans and soybean oil) capped to 35%
3	Methods and formulae of calculation	The Index Methodology governing each Index shall be available on https://indices-globalmarkets/bnpparibas.com/nr/@CodeCInergy@.pdf as soon as such Index is the underlying of a product which is under the scope of the Prospectus Directive.
4	Index Calculation Agent	Each Index is calculated, maintained, and published by the entity specified in the tables below (the "Index Calculation Agent") and sponsored by BNP Paribas (the "Index Sponsor").
5	Adjustment rules	The Rules governing each Index shall be available on https://indices-globalmarkets/bnpparibas.com/nr/@CodeCInergy@.pdf as soon as such Index is the underlying of a product which is under the scope of the Prospectus Directive.
6	Frequency review	Yearly

7	Type of index	All Indices listed in the table below are part of the Commodity Indices family of BNP Paribas indices
8	Index Currency	As described in the table below

Index Name	Currency	Cash Kind	Reference Index	Index Calculation Agent	Bloomberg Code	Cinergy Code
BNP Paribas Alpha Curve DR Index	USD	Cash Less	Dow Jones – UBS Commodity ex-Precious Metals Index	Solactive	BNPIDRAC	DRACER
BNP Paribas DR Alpha ex- Agriculture and Livestock Index	USD	Excess Return	Bloomberg Commodity Index excluding Agriculture, Livestock and Precious Metals	Standard and Poor's	BNPIDRXA	DRXAER
BNP Paribas DR Alpha ex- Agriculture and Livestock Vol. 3% Index	USD	Excess Return	BNP Paribas DR Alpha ex- Agriculture and Livestock Index	-	BNPIDRX3	DRX3ER
BNP Paribas DR Alpha ex- Agriculture and Livestock Vol. 3% EUR Index	EUR	Excess Return	BNP Paribas DR Alpha ex- Agriculture and Livestock Index	-	BNPIDRXE	DRXE

## 17.3 BNP Paribas Alpha Backwardation Index

1	Index strategy, investment policy, objective of the Index	The objective of the BNP Paribas Alpha Backwardation Index is to capture the outperformance of the commodities whose prices are the mostbackwardated by comparison to the commodity market as a whole. The index generates returns by taking long positions in the most backwardated commodities and short positions in the least backwardated commodities comprised in the Dow Jones-UBS Commodity Index, investing in various Dow Jones-UBS Mono Indices to do so.
2	Description of the process of selecting components weighting factors	The index allocation is determined from (i) daily monitoring of the forward curve shape of each commodity comprised in the Dow Jones-UBS Commodity Index and (ii) the weight of each such commodity. The target weights of the index components are calculated on a daily basis and are based on the relative degree of backwardation or contango of such index component. The maximum weight of any such commodity is 20% of the index (whether long or short) and the weighting of the index to the petroleum sector (Brent and WTI crude oil, heating oil, unleaded gasoline and gasoil) or soybean sector (soybeans and soybean oil) may not exceed 35% each
3	Methods and formulae of calculation	The Index Methodology governing each Index shall be available on https://indices-globalmarkets/bnpparibas.com/nr/@CodeCInergy@.pdf as soon as such Index is the underlying of a product which is under the scope of the Prospectus Directive.
4	Index Calculation Agent	Each Index is calculated, maintained, and published by the entity specified in the tables below (the "Index Calculation Agent") and sponsored by BNP Paribas (the "Index Sponsor").
5	Adjustment rules	The Rules governing each Index shall be available on https://indices-globalmarkets/bnpparibas.com/nr/@CodeCInergy@.pdf as soon as such Index is the underlying of a product which is under the scope of the Prospectus Directive.

6	Frequency review	Daily
7	Type of index	All Indices listed in the table below are part of the Commodity Indices family of BNP Paribas indices
8	Index Currency	As described in the table below

Index Name	Currenc	Cash Kind	Reference Index	Index Calculation Agent	Bloomberg Code	Cinergy Code
BNP Paribas Alpha Backwardation Index	USD	Cash Less	Dow Jones – UBS Commodity Index	Solactive	BNPIF3AB	F3ABER
BNP Paribas Alpha Backwardation ex- Agriculture and Livestock Index	USD	Excess Return	Bloomberg Commodity Index excluding Agriculture, Livestock and Precious Metals	-	BNPINBX A	NBXAER

# 17.4 BNP Paribas Alpha Momentum Index

1	Index strategy, investment policy, objective of the Index	The objective of the BNP Paribas Alpha Momentum Index is to capture the outperformance of the recent best performing commodities comprised in the Dow Jones-UBS Commodity Index. Commodities which have underperformed the market are weighted negatively, while commodities which have outperformed the market are weighted positively, the weight of each commodity being proportional to its weight in the Dow Jones-UBS Commodity Index
2	Description of the process of selecting components weighting factors	The weights of each index component are calculated on a daily basis and the maximum weight of any such commodity is 20% of the index (whether long or short) and the weighting of the index to the petroleum sector (Brent and WTI crude oil, heating oil, unleaded gasoline and gasoil) or soybean sector (soybeans and soybean oil) may not exceed 35% each (whether long or short).
3	Methods and formulae of calculation	The Index Methodology governing each Index shall be available on https://indices-globalmarkets/bnpparibas.com/nr/@CodeCInergy@.pdf as soon as such Index is the underlying of a product which is under the scope of the Prospectus Directive.
4	Index Calculation Agent	Each Index is calculated, maintained, and published by the entity specified in the tables below (the "Index Calculation Agent") and sponsored by BNP Paribas (the "Index Sponsor").
5	Adjustment rules	The Rules governing each Index shall be available on https://indices-globalmarkets/bnpparibas.com/nr/@CodeCInergy@.pdf as soon as such Index is the underlying of a product which is under the scope of the Prospectus Directive.
6	Frequency review	Daily
7	Type of index	All Indices listed in the table below are part of the Commodity Indices family of BNP Paribas indices
8	Index Currency	As described in the table below

Index Name	Currenc	Cash Kind	Reference Index	Index Calculation Agent	Bloomberg Code	Cinergy Code
BNP Paribas Alpha Momentum Index	USD	Cash Less	Dow Jones - UBS Commodity Index	Solactive	BNPIF3AM	F3AMER
BNP Paribas Alpha Momentum ex- Agriculture and Livestock Index	USD	Excess Return	Bloomberg Commodity Index excluding Agriculture, Livestock and Precious Metals	-	BNPINM XA	NMXAER

# 17.5 BNP Paribas Strategy B51 Index

1	Index strategy, investment policy, objective of the Index	The objective of the BNP Paribas Strategy B51 Index is to provide exposure to the commodity market enhanced by i) optimised investment in futures contracts determined according to the forward curve of the relevant commodity and ii) optimal allocation methodology based on price trends and forward curve shape observations
2	Description of the process of selecting components weighting factors	Weights of commodities that have recently outperformed the market or that present the most backwardated forward curves are increased, while weights of commodities that have recently underperformed the market or that present the least backwardated forward curves are decreased
3	Methods and formulae of calculation	The Index Methodology governing each Index shall be available on https://indices-globalmarkets/bnpparibas.com/nr/@CodeCInergy@.pdf as soon as such Index is the underlying of a product which is under the scope of the Prospectus Directive.
4	Index Calculation Agent	Each Index is calculated, maintained, and published by the entity specified in the tables below (the "Index Calculation Agent") and sponsored by BNP Paribas (the "Index Sponsor").
5	Adjustment rules	The Rules governing each Index shall be available on https://indices-globalmarkets/bnpparibas.com/nr/@CodeCInergy@.pdf as soon as such Index is the underlying of a product which is under the scope of the Prospectus Directive.
6	Frequency review	Daily
7	Type of index	All Indices listed in the table below are part of the Commodity Indices family of BNP Paribas indices
8	Index Currency	As described in the table below

Index Name	Currenc	Cash Kind	Reference Index	Index Calculation Agent	Bloomberg Code	Cinergy Code
BNP Paribas Strategy B51 Index	USD	Cash Less	Dow Jones – UBS Commodity Index	Solactive	BNPIB51P	B51PER

# 17.6 BNP Paribas Strategy C51 Index

Ī	1	Index strategy, investment	The objective of the BNP Paribas Strategy C51 Index is to provide
		policy, objective of the Index	broad and UCITS compliant exposure to the commodity market

		enhanced by optimised investment in futures contracts, determined according to the forward curve of the relevant commodity
2	Description of the process of selecting components weighting factors	The exposure to each commodity is achieved mainly through S&P GSCI Dynamic Roll indices, indices which are themselves invested in future contracts and which use a dynamic roll mechanism, taking into account the shape of the forward curve for the relevant commodity, to reduce the potentially negative effect of rolling futures contracts due to expire on the value of the index.
3	Methods and formulae of calculation	The Index Methodology governing each Index shall be available on https://indices-globalmarkets/bnpparibas.com/nr/@CodeCInergy@.pdf as soon as such Index is the underlying of a product which is under the scope of the Prospectus Directive.
4	Index Calculation Agent	Each Index is calculated, maintained, and published by the entity specified in the tables below (the "Index Calculation Agent") and sponsored by BNP Paribas (the "Index Sponsor").
5	Adjustment rules	The Rules governing each Index shall be available on https://indices-globalmarkets/bnpparibas.com/nr/@CodeCInergy@.pdf as soon as such Index is the underlying of a product which is under the scope of the Prospectus Directive.
6	Frequency review	Yearly
7	Type of index	All Indices listed in the table below are part of the Commodity Indices family of BNP Paribas indices
8	Index Currency	As described in the table below

Index Name	Currency	Cash Kind	Reference Index	Index	Bloomberg	Cinergy
				Calculation	Code	Code
				Agent		
BNP Paribas Strategy C51 Index	USD	Cash Less	Dow Jones - UBS	Standard and	BNPIC51P	C51P2ER
			Commodity Index	Poor's		
BNP Paribas Strategy C52 Index	USD	Excess	Bloomberg	Standard and	BNPIC52P	C52PER
		Return	Commodity ex-	Poor's		
			Precious Metals			
			Index			
BNP Paribas Strategy C52 10%	USD	Excess	BNP Paribas Strategy	-	BNPIC52V	C52VER
Index		Return	C52 Index			
BNP Paribas Strategy C52 10%	EUR	Excess	BNP Paribas Strategy	-	BNPIC5VE	C5VE
EUR Index		Return	C52 Index			

# 17.7 BNP Paribas Backwardation Momentum DR Indices

1	Index strategy, investment policy, objective of the Index	The objective of the BNP Paribas Backwardation Momentum DR Alpha Index is to capture the return of a portfolio having a long position in an optimised basket of commodities and a short position in the DJUBS Commodity Index. The optimised basket is comprised of the same commodities as the DJUBS Commodity Index, but exposure to each commodity is made through investment in S&P Dynamic Roll Indices
2	Description of the process of selecting components	The weight of each commodity in the optimised follow a momentum mechanism that increases the weights of commodity which have

	weighting factors	recently outperformed the market, and a backwardation mechanism that increases the weights of commodity presenting the most downward sloping forward curves
3	Methods and formulae of calculation	The Index Methodology governing each Index shall be available on https://indices-globalmarkets/bnpparibas.com/nr/@CodeCInergy@.pdf as soon as such Index is the underlying of a product which is under the scope of the Prospectus Directive.
4	Index Calculation Agent	Each Index is calculated, maintained, and published by the entity specified in the tables below (the "Index Calculation Agent") and sponsored by BNP Paribas (the "Index Sponsor").
5	Adjustment rules	The Rules governing each Index shall be available on https://indices-globalmarkets/bnpparibas.com/nr/@CodeCInergy@.pdf as soon as such Index is the underlying of a product which is under the scope of the Prospectus Directive.
6	Frequency review	Daily
7	Type of index	All Indices listed in the table below are part of the Commodity Indices family of BNP Paribas indices
8	Index Currency	As described in the table below

Index Name	Currenc	Cash Kind	Reference Index	Index Calculation	Bloomberg	Cinergy Code
	y			Agent	Code	
BNP Paribas Backwardation	USD	Cash Less	Dow Jones – UBS	-	BNPIBMDA	BMDAER
Momentum DR Alpha Index			Commodity Index			
BNP Paribas Backwardation	RUB	Cash Less	BNP Paribas	-	BNPIBA5R	IBA5ER
Momentum DR Alpha 5%			Backwardation			
RUB Hedged Index			Momentum DR Alpha			
			Index			

# 17.8 BNP Paribas Short ER and TR Indices

1	Index strategy, investment policy, objective of the Index	The objective of the BNP Paribas Short ER and TR Indices is to provide short exposure to the associated Reference Index on either an excess or total return basis
2	Description of the process of selecting components weighting factors	The Indices contain an automatic rebalancing method, which rebalances each Index if the performance of the Reference Index, measured from the immediately preceding Automatic Index Rebalancing Date or the Index Start Date (where no Automatic Index Rebalancing Date has occurred), is greater than 65%.
3	Methods and formulae of calculation	The Index Methodology governing each Index shall be available on https://indices-globalmarkets/bnpparibas.com/nr/@CodeCInergy@.pdf as soon as such Index is the underlying of a product which is under the scope of the Prospectus Directive.
4	Index Calculation Agent	Each Index is calculated, maintained, and published by the entity specified in the tables below (the "Index Calculation Agent") and sponsored by BNP Paribas (the "Index Sponsor").

5	Adjustment rules	The Rules governing each Index shall be available on https://indices-globalmarkets/bnpparibas.com/nr/@CodeCInergy@.pdf as soon as such Index is the underlying of a product which is under the scope of the Prospectus Directive.
6	Frequency review	Systematic
7	Type of index	All Indices listed in the table below are part of the Commodity Indices family of BNP Paribas indices
8	Index Currency	As described in the table below

Index Name	Currency	Cash Kind	Reference Index	Index	Bloomberg	Cinergy Code
				Calculation	Code	
				Agent		
BNP Paribas Short	USD	Excess Return	S&P GSCI Copper	-	BNPISLPE	BNPISLPEER
Copper ER Index			Official Close Index			
BNP Paribas Short	USD	Excess Return	S&P GSCI Crude Oil	-	BNPISCOE	BNPISCOEER
Crude Oil ER Index			Official Close Index			

#### FORM OF THE GUARANTEE

**THIS GUARANTEE** is made by BNP Paribas ("**BNPP**") in favour of the holders for the time being of the Securities (as defined below) (each a "**Holder**").

#### WHEREAS:

BNP Paribas Arbitrage Issuance B.V. ("BNPP B.V.") and BNPP have established a Warrant and Certificate Programme (the "Programme") under which, *inter alia*, BNPP B.V. may from time to time issue, *inter alia*, unsecured warrants and certificates governed by French law (the "Securities") of any kind including, but not limited to, warrants and certificates relating to a specified index or a basket of indices, a specified share, GDR or ADR or a basket of shares, GDRs and/or ADRs, a specified debt instrument or basket of debt instruments, a specified commodity or commodity index or basket of commodities and/or commodity indices a specified currency or basket of currencies, Open End Certificates or Open End Turbo Certificates. In respect of Securities, BNPP B.V. will not grant any security interest in favour of the relevant Holders. BNPP intends to guarantee the obligations of BNPP B.V. under the Securities.

The Securities may be issued pursuant to (a) an Agency Agreement (the "Agency Agreement", which expression includes the same as it may be amended, supplemented or restated from time to time) dated 5 July 2016 between, *inter alia*, BNPP B.V., BNPP, BNP Paribas Securities Services as agent and BNP Paribas Arbitrage S.N.C. as calculation agent or (b) any other agency or analogous agreement entered into by BNPP and/or BNPP B.V. from time to time.

Terms defined in the Terms and Conditions of the Securities, as amended and/or supplemented by the applicable Final Terms (the "Conditions") and not otherwise defined in this Guarantee shall have the same meanings when used in this Guarantee.

In respect of all Securities issued on or after the date of this Guarantee, this Guarantee replaces the guarantee dated 24 August 2015 granted by BNPP in respect of Securities issued under the Programme.

Any reference in this Guarantee to any obligation or sums or amounts payable under or in respect of the Securities by BNPP B.V. shall be construed to refer to (if applicable) in the event of a bail-in of BNPP, such obligations, sums and/or amounts as reduced by reference to, and in the same proportion as, any such reduction or modification applied to liabilities of BNPP following the application of a bail-in of BNPP by any relevant authority (including in a situation where the Guarantee itself is not subject to such bail-in).

#### 1. Guarantee

Subject as provided below, BNPP unconditionally and irrevocably guarantees to each Holder that, if for any reason BNPP B.V. does not pay any sum payable by it or perform any other obligation in respect of any Security on the date specified for such payment or performance BNPP will, in accordance with the Conditions pay that sum in the currency in which such payment is due in immediately available funds or, as the case may be, perform or procure the performance of the relevant obligation on the due date for such performance PROVIDED THAT (A) in the case of Physical Delivery Securities where BNPP B.V. has the obligation, pursuant to the terms and conditions of the relevant Security, to deliver the Entitlement, notwithstanding that BNPP B.V. had the right to vary settlement in respect of such Physical Delivery Securities in accordance with Condition 5.3 and exercised such right or failed to exercise such right, BNPP will have the right at its sole and unfettered discretion to elect not to deliver or procure delivery of the Entitlement to the Holders of such Physical Delivery Securities, but in lieu thereof, to make payment in respect of each such Physical Delivery Securities of an amount equal to the Guaranteed Cash Settlement Amount (as defined in the

Conditions) and (B) in the case of Securities where the obligations of BNPP B.V. which fall to be satisfied by BNPP constitute the delivery of the Entitlement to the Holders, BNPP will as soon as practicable following BNPP B.V.'s failure to satisfy its obligations under such Securities deliver or procure delivery of such Entitlement using the method of delivery specified in the applicable Final Terms provided that, if in the opinion of BNPP, delivery of the Entitlement using such method is not practicable by reason of (i) a Settlement Disruption Event (as defined in Condition 5.1) or (ii) a Failure to Deliver due to Illiquidity (as defined in Condition 5.2) (if "Failure to Deliver due to Illiquidity" is specified as applying in the applicable Final Terms), in lieu of such delivery BNPP will make payment in respect of each such Security of, in the case of (i) above, the Guaranteed Cash Settlement Amount or, in the case of (ii) above, the Failure to Deliver Settlement Price (as defined in Condition 15.2). Any payment of the Guaranteed Cash Settlement Amount or the Failure to Deliver Settlement Price, as the case may be, in respect of a Security shall constitute a complete discharge of BNPP's obligations in respect of such Security.

# 2. Joint liability of BNPP and BNPP B.V.

BNPP hereby acknowledges, absolutely and without right to claim the benefit of any legal circumstances amounting to an exemption from liability or a guarantor's defence, that it is bound by the obligations specified below. Accordingly, BNPP acknowledges that it will not be released from liability, nor will its liability be reduced, at any time, by extension or grace periods regarding payment or performance, any waiver or any consent granted to BNPP B.V. or to any other person, or by the failure of any execution proceedings brought against BNPP B.V. or any other person. Furthermore, BNPP acknowledges that (1) it will not be relieved of its obligations in the event that BNPP B.V.'s obligations become void for reasons relating to BNPP B.V.'s capacity, limitation of powers or lack thereof (including any lack of authority of persons having entered into contracts in the name, or on behalf, of BNPP B.V.), (2) its obligations under this Guarantee will remain valid and in full effect notwithstanding the dissolution, merger, takeover or reorganisation of BNPP B.V., as well as the opening of insolvency proceedings (procédures collectives), or any other proceedings similar to receivership or liquidation proceedings, in respect of BNPP B.V., (3) it will not avail itself of any subrogation rights in respect of the Holders' rights and that it will take no steps to enforce any rights or demands against BNPP B.V., so long as any amounts remain due; or any obligation remains unperformed, under the Securities, (4) its duties under this Guarantee will not be conditional on or subject to the validity or execution of any other security granted by BNPP B.V. or any other person to the Holders, or to the existence or creation of any security for the benefit of the Holders, and (5) neither the notification of, nor the serving of a formal request upon, BNPP B.V. or any other person is a prior condition to a payment or performance by BNPP under this Guarantee.

#### 3. BNPP's continuing liability

BNPP's obligations under this Guarantee will remain valid and in full effect so long as any amounts remain outstanding, or any obligation remains unperformed, under the Securities.

#### 4. Status

This Guarantee is an unsubordinated and unsecured obligation of BNPP and will rank *pari passu* with all its other present and future outstanding unsecured and unsubordinated obligations subject to such exceptions as may from time to time be mandatory under French law.

# 5. Exercise of BNPP's rights

So long as any sum remains payable under the Securities or this Guarantee, BNPP shall not exercise or enforce any right, by reason of the performance of any of its obligations under this Guarantee, to be

indemnified by BNPP B.V. or to take the benefit of or enforce any security or other guarantee or indemnity.

# 6. BNPP B.V. repayment

If a payment received by, or other obligation discharged to or to the order of, any Holder is declared null and void under any rule relating to insolvency proceedings (*procédures collectives*), or any other procedure similar to the receivership or liquidation of BNPP B.V., such payment or obligation will not reduce BNPP's obligations and this Guarantee will continue to apply as if such payment or obligation had always been due from BNPP B.V.

# 7. Conditions binding

BNPP declares (i) that it has full knowledge of the provisions of the Conditions, (ii) that it will comply with them and (iii) that it will be bound by them.

#### 8. **Duration of the Guarantee**

This Guarantee is granted by the Guarantor in respect of all Securities issued during a period of thirteen (13) months from the date of its signature.

#### 9. Demand on BNPP

Any demand hereunder shall be given in writing addressed to BNPP served at its office at CIB Legal, 3 Rue Taitbout, 75009 Paris, France. A demand so made shall be deemed to have been duly made two (2) Paris Business Days (as used herein, "Paris Business Day" means a day (other than a Saturday or Sunday) on which banks are open for business in Paris) after the day it was served or if it was served on a day that was not a Paris Business Day or after 5.30 p.m. (Paris time) on any day, the demand shall be deemed to be duly made two (2) Paris Business Days after the Paris Business Day immediately following such day.

# 10. Governing law and jurisdiction

This Guarantee is governed by, and shall be construed in accordance with, French law and the competent courts within the jurisdiction of the Paris Court of Appeal (*Cour d'Appel de Paris*) will be competent to settle any litigation or proceedings ("**Proceedings**") relating to this Guarantee.

Executed in Paris in one (1) original, on 5 July 2016.

# **BNP PARIBAS**

By:

#### DESCRIPTION OF BNPP B.V

# 1. Name, registered office and date of incorporation

- (a) The legal and commercial name of the Issuer is BNP Paribas Arbitrage Issuance B.V.
- (b) BNPP B.V. is a limited liability company under Dutch law ("besloten vennootschap met beperkte aansprakelijkheid"), having its registered office at Herengracht 595, 1017 CE Amsterdam, The Netherlands. BNPP B.V. is incorporated in The Netherlands and registered with the Commercial Register in The Netherlands under number 33215278 (telephone number: + 31 20 5215 645).
- (c) BNPP B.V. was incorporated on 10 November 1989 with unlimited duration.

#### 2. Business Overview

- (a) BNPP B.V.'s objects (as set out in Article 3 of its Articles of Association) are:
  - (i) to borrow, lend out and collect monies, including but not limited to the issue or the acquisition of debentures, debt instruments, financial instruments such as, among others, notes, warrants and certificates of any nature, with or without indexation based on, inter alia, shares, baskets of shares, stock exchange indices, currencies, commodities or futures on commodities, and to enter into related agreements;
  - (ii) to finance enterprises and companies;
  - (iii) to establish and to in any way participate in, manage and supervise enterprises and companies;
  - (iv) to offer advice and to render services to enterprises and companies with which the company forms a group of companies, and to third parties;
  - (v) to grant security, to bind the company and to encumber assets of the company for the benefit of enterprises and companies with which the company forms a group of companies, and of third parties;
  - (vi) to acquire, manage, exploit and dispose of registered property and asset value in general;
  - (vii) to trade in currencies, securities and asset value in general;
  - (viii) to exploit and trade in patents, trademark rights, licences, know-how and other industrial rights of ownership;
  - (ix) to engage in industrial, financial and commercial activities of any nature, and

all other things as may be deemed incidental or conducive to the attainment of the above objects, in the broadest sense of the word.

- (b) BNPP B.V. competes with other issuers in the issuance of financial instruments and securities.
- (c) BNPP B.V. is a BNP Paribas Group issuance vehicle, specifically involved in the issuance of structured securities, which are developed, setup and sold to investors by other companies in the group. The issuances are backed by a matching derivative contract with BNP Paribas Arbitrage S.N.C. or BNP Paribas SA ensuring a perfect match of BNPP B.V. assets and liabilities. Given the function of BNPP

B.V. within the BNP Paribas Group and its asset and liabilities structure, the company generates a limited profit.

(d) The securities issued by BNPP B.V. are sold to institutional clients, retail and high net worth individuals in Europe, Africa, Asia and Americas, either directly by BNP Paribas or through third party distributors.

#### 3. Trend Information

Due to BNPP B.V. dependence upon BNPP its trend information is the same as that for BNPP set out on pages 126 and 127 of the BNPP 2015 Registration Document.

# 4. Share capital

The authorised share capital is composed of €225,000 divided into 225,000 shares of €1 each. The issued share capital is €45,379, divided in 45,379 shares of €1 each.

All shares are ordinary registered shares and fully paid up and no share certificates have been issued. 100 per cent. of the share capital is held by BNP Paribas.

# 5. Management

# 5.1 Management Board

The management of BNPP B.V. is composed of a Management Board with one or several members appointed by the general meeting of shareholders.

On 31 January 2016, BNP Paribas has appointed as sole member of the Management Board BNP Paribas Finance B.V., a company established and existing under the laws of the Netherlands, with its registered office at Herengracht 595, 1017 CE Amsterdam, the Netherlands. Mrs. Verstraeten, Mr. Herskovic, Mr. Sijsling and Mr. Sibille as Directors of BNP Paribas Finance B.V. have the power to take all necessary measures in relation to the issue of securities of IBV.

# 5.2 **Duties of the Management Board**

Within the limits of the constitutional documents, the Management Board is responsible for the management of BNPP B.V.

#### 6. Accounts

# 6.1 **Drawing up of annual accounts**

The financial year is the calendar year.

# 6.2 Adoption of annual accounts

The general meeting of shareholders adopts the annual accounts.

# 7. Material Investments

BNPP B.V. has made no material investments since the date of its last published financial statements other than those related to the issue of securities and its Management Board has made no firm commitments on such material investments in the future.

# 8. Organisational Structure

BNPP B.V. is a wholly owned subsidiary of BNP Paribas.

BNPP B.V. is dependent upon BNP Paribas in that BNP Paribas develops and markets the Securities, hedges its market, credit and liquidity risks and guarantees the obligations of BNPP B.V. for any issuance of its securities towards investors.

# 9. Administrative, Management, and Supervisory Bodies

# 9.1 Names, Business Addresses, Functions and Principal Outside Activities

The names, functions and principal activities performed by it outside BNPP B.V. which are significant with respect to the only director of BNPP B.V. are:

Name	Function	Principal Outside Activities
BNP Paribas Bank N.V.	Managing Director	The facilitation of primary and secondary debt transactions and trading on behalf of the BNP Paribas Group

# 9.2 Administrative, Management, and Supervisory Bodies Conflicts of Interests

The above-mentioned member of the Management Board of BNPP B.V. does not have potential conflicts of interests, material to the issue of the Securities, between any duties to BNPP B.V. and its interests or other duties.

# 10. Board Practices

#### 10.1 Audit Committee

BNPP B.V. does not itself have an audit committee. However, BNPP B.V. is part of the BNP Paribas Group which divides the audit responsibility to review the annual consolidated financial statements of BNP Paribas between a Financial Statement Committee and an Internal Control and Risks Committee.

# 10.2 Corporate Governance

The Dutch Corporate Governance Code of 10 December 2008 only applies to listed companies. The shares of BNPP B.V. are not listed and therefore the code does not apply. Accordingly, BNPP B.V. is not required to make any disclosure regarding compliance with the code.

# 11. Historical Financial Information Concerning BNPP B.V.'s Assets and Liabilities, Financial Position and Profits and Losses

#### 11.1 Selected annual financial information

# **BALANCE SHEET IN SUMMARY** (before appropriation of the net result)

	31.12.2015	31.12.2014
	EUR	EUR
Financial fixed assets	30,238,524,334	48,545,871,603
<b>Current assets</b>	12,804,050,994	16,258,961,862
TOTAL ASSETS	43,042,575,328	64,804,833,465

----

Shareholder's equity Long term liabilities Current liabilities TOTAL EQUITY AND LIABILITIES	464,992 30,238,524,334 12,803,586,002 43,042,575,328	445,206 48,545,871,603 16,258,516,656 64,804,833,465
PROFIT AND LOSS ACCOUNT		
in summary	2015	2014
	EUR	EUR
Income including interest received  Costs, including interest paid and the tax charge	315,670 295,884	432,323 403,280
Profit after taxation	19,786	29,043
CASH FLOW STATEMENT in summary		
0.12.1.1.1.2.0.1.2.0.1.1.1.1.1.1.1.1.1.1	2015	2014
Cash flow from operating activities	EUR (576,441)	EUR 623,505
Cash flow from operating activities Cash flow from financing activities	(376,441)	023,303
Increase/Decrease cash at banks	(576,441)	623,505
Cash at bank at December 31 Selected interim financial information	76,012	652,453
Science interim imanetar into mation		
BALANCE SHEET IN SUMMARY		
(hefere appropriation of the net regult)		
(before appropriation of the net result)		
(before appropriation of the net result)	30.06.2015	31.12.2014
(before appropriation of the net result)	<b>30.06.2015</b> EUR	<b>31.12.2014</b> EUR
Financial fixed assets		
	EUR	EUR
Financial fixed assets	EUR 31,616,708,278	EUR 48,545,871,603
Financial fixed assets Current assets	EUR 31,616,708,278 19,568,033,949	EUR 48,545,871,603 16,258,961,862
Financial fixed assets Current assets TOTAL ASSETS	EUR 31,616,708,278 19,568,033,949 51,184,742,227	EUR 48,545,871,603 16,258,961,862 64,804,833,465
Financial fixed assets Current assets TOTAL ASSETS Shareholder's equity	EUR 31,616,708,278 19,568,033,949 51,184,742,227 455,439	EUR 48,545,871,603 16,258,961,862 64,804,833,465 445,206
Financial fixed assets Current assets TOTAL ASSETS Shareholder's equity Long term liabilities	EUR 31,616,708,278 19,568,033,949 51,184,742,227 455,439 31,616,708,278	EUR  48,545,871,603  16,258,961,862  64,804,833,465  445,206  48,545,871,603
Financial fixed assets Current assets TOTAL ASSETS Shareholder's equity Long term liabilities Current liabilities	EUR 31,616,708,278 19,568,033,949 51,184,742,227 455,439 31,616,708,278 19,567,578,510	EUR  48,545,871,603  16,258,961,862  64,804,833,465  445,206  48,545,871,603  16,258,516,656
Financial fixed assets  Current assets  TOTAL ASSETS  Shareholder's equity  Long term liabilities  Current liabilities  TOTAL EQUITY AND LIABILITIES	EUR 31,616,708,278 19,568,033,949 51,184,742,227 455,439 31,616,708,278 19,567,578,510	EUR  48,545,871,603  16,258,961,862  64,804,833,465  445,206  48,545,871,603  16,258,516,656
Financial fixed assets Current assets TOTAL ASSETS Shareholder's equity Long term liabilities Current liabilities TOTAL EQUITY AND LIABILITIES	EUR  31,616,708,278  19,568,033,949  51,184,742,227  455,439  31,616,708,278  19,567,578,510  51,184,742,227  01.01.2015	EUR  48,545,871,603  16,258,961,862  64,804,833,465  445,206  48,545,871,603  16,258,516,656  64,804,833,465  01.01.2014 to
Financial fixed assets Current assets TOTAL ASSETS Shareholder's equity Long term liabilities Current liabilities TOTAL EQUITY AND LIABILITIES	EUR  31,616,708,278  19,568,033,949  51,184,742,227  455,439  31,616,708,278  19,567,578,510  51,184,742,227  01.01.2015  to 30.06.2015	EUR  48,545,871,603  16,258,961,862  64,804,833,465  445,206  48,545,871,603  16,258,516,656  64,804,833,465  01.01.2014 to 30.06.2014

11.2

Profit after taxation 10,233 14,804

# **CASH FLOW STATEMENT in summary**

	01.01.2015 to 30.06.2015	01.01.2014 to 30.06.2014
	EUR	EUR
Cash flow from operating activities	(566,626)	335,971
Cash flow from financing activities	0	0
Increase/Decrease cash at banks	(566,626)	335,971
Cash at bank at 30 June	85,827	364,919

# **DESCRIPTION OF BNPP**

A	description	of BN	PP can	be foun	d on	pages	6 to	15	of	the	BNPP	2015	Registration	Document	which	is
in	corporated b	y refer	ence her	ein.												

#### **BOOK-ENTRY CLEARANCE SYSTEMS**

The information set out below is subject to any change in or reinterpretation of the rules, regulations and procedures of Clearstream, Luxembourg, Euroclear, Euroclear France or Euroclear Netherlands (together, the "Clearing Systems") currently in effect and subject as provided in the applicable Final Terms. Investors wishing to use the facilities of any of the Clearing Systems are advised to confirm the continued applicability of the rules, regulations and procedures of the relevant Clearing System. None of BNPP B.V., BNPP, or any agent party to the Agency Agreement (as amended or supplemented from time to time) will have any responsibility or liability for any aspect of the records relating to or payments or deliveries made on account of beneficial ownership interests in the Securities held through the facilities of any Clearing System or for maintaining, supervising or reviewing any records relating to such beneficial ownership interests.

#### **BOOK-ENTRY SYSTEMS**

#### Clearstream, Luxembourg and Euroclear

Clearstream, Luxembourg and Euroclear each hold securities for their customers and facilitate the clearance and settlement of securities transactions by electronic book-entry transfer between their respective account holders. Clearstream, Luxembourg and Euroclear provide various services including safekeeping, administration, clearance and settlement of internationally traded securities and securities lending and borrowing. Clearstream, Luxembourg and Euroclear also deal with domestic securities markets in several countries through established depositary and custodial relationships. Clearstream, Luxembourg and Euroclear have established an electronic bridge between their two systems across which their respective participants may settle trades with each other.

Clearstream, Luxembourg and Euroclear customers are worldwide financial institutions, including underwriters, securities brokers and dealers, banks, trust companies and clearing corporations. Indirect access to Clearstream, Luxembourg and Euroclear is available to other institutions that clear through or maintain a custodial relationship with an account holder of either system.

#### Euroclear France

Euroclear France holds securities for its customers and facilitates the clearance and settlement of securities transactions by electronic book-entry transfer between its respective account holders. Euroclear France customers are worldwide financial institutions, including underwriters, securities brokers and dealers, banks, trust companies and clearing corporations.

#### Euroclear Netherlands

Euroclear Netherlands holds securities for its customers and facilitates the clearance and settlement of securities transactions by electronic book-entry transfer between its respective account holders. Euroclear Netherlands customers are worldwide financial institutions, including underwriters, securities brokers and dealers, banks, trust companies and clearing corporations.

#### **TAXATION**

The statements herein regarding taxation are based on the laws in force in Belgium, France, Luxembourg, the Netherlands and the United-States, as applicable, as of the date of this Base Prospectus and are subject to any changes in law. The following summary does not purport to be a comprehensive description of all the tax considerations which may be relevant to a decision to subscribe, purchase, own or dispose of the Securities. Each prospective holder or beneficial owner of Securities should consult its tax adviser as to each of the Belgian, the French, the Luxembourg, the Dutch and the U.S. tax consequences, as applicable, of any investment in or ownership and disposition of the Securities.

#### BELGIAN TAXATION

# **Taxation in Belgium**

The following summary describes the principal Belgian withholding tax considerations with respect to the holding of the Certificates and/or Warrants obtained by an investor following this offer in Belgium.

This information is of a general nature and does not purport to be a comprehensive description of all Belgian tax considerations that may be relevant to a decision to acquire, to hold and to dispose of the Certificates and/or the Warrants. In some cases, different rules may be applicable. Furthermore, the tax rules can be amended in the future, possibly with retroactive effect, and the interpretation of the tax rules may change.

This summary is based on the Belgian tax legislation, treaties, rules, and administrative interpretations and similar documentation, in force as of the date of the publication of this offer in Belgium, without prejudice to any amendments introduced at a later date, even if implemented with retroactive effect.

This summary does not describe the tax consequences for a holder of Certificates and/or Warrants that are redeemable in exchange for, or convertible into shares, of the exercise, settlement or redemption of such Certificates and/or Warrants and/or any tax consequences after the moment of exercise, settlement or redemption. In addition, it does not cover Warrants issued in accordance with the rules set out in the Act of 26 March 1999 on the Belgian Action Plan for Employment 1998 and other miscellaneous measures.

Each prospective holder of Certificates and/or Warrants should consult a professional adviser with respect to the tax consequences of an investment in the Certificates and/or Warrants, taking into account the influence of each regional, local or national law.

For Belgian tax purposes, if interest is in a foreign currency, it is converted into euro on the date of payment or attribution.

## 1. Income tax

On 25 January 2013, the Belgian tax authorities issued a circular letter on the Belgian tax treatment of income from structured securities characterised by an uncertain return on investment due to the variation of the coupons or the repayment terms at maturity, such as securities whose return is linked to the evolution of underlying products. According to the circular letter, the transfer of structured securities to a third party (other than the Issuer) results in taxation as interest income of the "pro rata interest", calculated on an unclear formulae. In addition, any amount paid in excess of the initial issue price upon redemption or repayment of the structured securities is considered as interest for Belgian tax purposes. It is highly debatable whether the circular letter is in line with Belgian tax legislation. Furthermore, it is unclear whether the Belgian tax authorities will seek to apply the principles set out in the circular letter to the structured Certificates and/or Warrants (the "**Structured Securities**").

It is assumed that any gains realised upon redemption or repayment by the Issuer will indeed be viewed as interest by the Belgian tax authorities (and any such gains are therefore referred to as "interest" for the purposes of the following paragraphs), but that the effective taxation of the "pro rata interest" in case of sale to a third party (ie other than the Issuer) would not be possible, on the basis that it is currently impossible to determine the amount of the "pro rata interest" (except for fixed rate Securities).

## 1.1 Repayment or redemption by the Issuer

#### (i) Belgian resident individual investors

Individuals who are holders of Structured Securities and who are Belgian residents for tax purposes, i.e. who are subject to Belgian personal income tax ("Personenbelasting/Impôt des personnes physiques"), are subject to the following tax treatment with respect to the Structured Securities in Belgium. Other rules may be applicable in special situations, in particular when individuals resident in Belgium acquire the Structured Securities for professional purposes or when their transactions with respect to the Structured Securities fall outside the scope of the normal management of their own private estate.

Payments of interest on the Structured Securities made through a paying agent in Belgium will in principle be subject to a 27 per cent. withholding tax in Belgium (calculated on the interest received after deduction of any non Belgian withholding taxes). The Belgian withholding tax constitutes the final income tax for Belgian resident individuals. This means that they do not have to declare the interest obtained on the Structured Securities in their personal income tax return, provided Belgian withholding tax was levied on these interest payments

Nevertheless, Belgian resident individuals may elect to declare interest on the Structured Securities in their personal income tax return. Also, if the interest is paid outside Belgium without the intervention of a Belgian paying agent, the interest received (after deduction of any non-Belgian withholding tax) must be declared in the personal income tax return. Interest income which is declared this way will in principle be taxed at a flat rate of 27 per cent. (or at the relevant progressive personal income tax rate(s), taking into account the taxpayer's other declared income, whichever is more beneficial) and no local surcharges will be due. The Belgian withholding tax levied may be credited against the income tax liability.

# (ii) Belgian resident corporate investors

Corporations that are Belgian residents for tax purposes, i.e. that are subject to Belgian Corporate Income Tax ("Vennootschapsbelasting/Impôt des sociétés") are subject to the following tax treatment with respect to the Structured Securities in Belgium.

Interest received by Belgian corporate investors on the Structured Securities will be subject to Belgian corporate income tax at the applicable corporate income tax rates (the ordinary corporate income tax rate is 33.99 per cent, but lower rates apply to small income companies under certain conditions). If the income has been subject to a foreign withholding tax, a foreign tax credit will be applied on the Belgian tax due. For interest income, the foreign tax credit is generally equal to a fraction where the numerator is equal to the foreign tax and the denominator is equal to 100 minus the rate of the foreign tax, up to a maximum of 15/85 of the net amount received (subject to some further limitations). Capital losses are in principle tax deductible.

Interest payments on the Structured Securities made through a paying agent in Belgium are in principle subject to a 27 per cent. withholding tax, but can under certain circumstances be exempt from Belgian withholding tax, provided that certain formalities are complied with. For zero or capitalisation bonds, an exemption will only apply if the Belgian company and the Issuer are associated companies within the meaning of article 105, 6° of the Royal Decree of 27 August 1993 implementing the Belgian Income Tax Code of 1992. The withholding tax that has been levied is creditable in accordance with the applicable legal provisions.

## (iii) Other Belgian legal entities

Non-corporate legal entities that are Belgian residents for tax purposes, i.e. that are subject to Belgian tax on legal entities ("Rechtspersonenbelasting/impôt des personnes morales") are subject to the following tax treatment with respect to the Structured Securities in Belgium.

Payments of interest on the Structured Securities made through a paying agent in Belgium will in principle be subject to a 27 per cent. withholding tax in Belgium and no further tax on legal entities will be due on the interest.

However, if the interest is paid outside Belgium without the intervention of a Belgian paying agent and without the deduction of Belgian withholding tax, the legal entity itself is responsible for the payment of the 27 per cent. withholding tax.

#### 1.2 Sale to a third party

No Belgian withholding tax should apply to the Structured Securities (except in respect of that part of the sales price that can be attributed to the pro rata interest component in case of fixed rate Securities).

#### (i) Belgian resident individual investors

Individuals who are holders of Structured Securities and who are Belgian residents for tax purposes, i.e. who are subject to Belgian personal income tax ("Personenbelasting/Impôt des personnes physiques"), are currently not liable to Belgian income tax on the capital gains (if any) realised upon disposal of the Structured Securities to a third party, provided that the Structured Securities have not been used for their professional activity and that the capital gain is realised within the framework of the normal management of their private estate. Capital losses realised upon disposal of the Structured Securities held as a non-professional investment are in principle not tax deductible.

However, Belgian resident individuals may be subject to a 33 per cent. Belgian income tax (plus local surcharges) if the capital gains on the Structured Securities are deemed to be speculative or outside the scope of the normal management of the individuals' private estate. Capital losses arising from such transactions are not tax deductible.

Capital gains realised upon transfer of Structured Securities held for professional purposes are taxable at the ordinary progressive income tax rates (plus local surcharges), except for Structured Securities held for more than five years, which are taxable at a separate rate of 16.5 per cent. (plus local surcharges). Capital losses on the Structured Securities incurred by Belgian resident individuals holding the Structured Securities for professional purposes are in principle tax deductible.

# (ii) <u>Belgian resident corporate investors</u>

Corporations that are Belgian residents for tax purposes, i.e. that are subject to Belgian Corporate Income Tax ("Vennootschapsbelasting/Impôt des sociétés"), are liable to Belgian corporate income tax on the capital gains (if any) realised upon disposal of the Structured Securities to a third party, irrespective of whether such Structured Securities relate to shares or other assets or indices. The current standard corporate income tax rate in Belgium is 33.99 per cent.

Capital losses realised upon disposal of the Structured Securities are in principle tax deductible.

## (iii) Other Belgian legal entities

Non-corporate legal entities that are Belgian residents for tax purposes, i.e. that are subject to Belgian tax on legal entities ("Rechtspersonenbelasting/impôt des personnes morales"), are currently not liable to Belgian income tax on capital gains (if any) realised upon disposal of the Structured Securities to a third party.

Capital losses realised upon disposal of the Structured Securities are in principle not tax deductible.

# 2. Tax on stock exchange transactions

The sale and acquisition of the Certificates and Warrants is subject to a tax on stock exchange transaction ("Taxe sur les opérations de bourse" / "Taks op de beursverrichtingen") if executed in Belgium through a professional intermediary. The tax is generally due currently at a rate of 0.09 per cent. for Certificates and of 0.27 per cent. for Warrants on each sale and acquisition separately, with a maximum of EUR 650 per taxable transaction for Certificates and EUR 800 per taxable transaction for Warrants. Exemptions apply for certain categories of institutional investors and non-residents. Transactions on the primary market are not subject to this tax.

As stated below, the European Commission has published a proposal for a Directive for a common financial transactions tax (the "FTT"). The proposal currently stipulates that once the FTT enters into force, the participating Member States shall not maintain or introduce taxes on financial transactions other than the FTT (or VAT as provided in the Council Directive 2006/112/EC of November 28, 2006 on the common system of value added tax). For Belgium, the tax on stock exchange transactions should thus be abolished once the FTT enters into force. The proposal is still subject to negotiation between the participating Member States and therefore may be changed at any time.

#### FRENCH TAXATION

This overview is based on the laws and regulations in full force and effect in France as at the date of this Base Prospectus, which may be subject to change in the future, potentially with retroactive effect. Investors should be aware that the comments below are of a general nature and do not constitute legal or tax advice and should not be understood as such. Prospective investors are therefore advised to consult their own qualified advisers so as to determine, in the light of their individual situation, the tax consequences of the subscription, purchase, holding, redemption or disposal of the Securities.

## Withholding tax on Securities issued by BNPP

The treatment regarding withholding tax on payments in relation to Securities issued by BNPP will depend on the nature and characterisation of the relevant Securities.

# Securities constituting debt instruments for French tax purposes

The following may be relevant to holders of Securities issued by BNPP who do not concurrently hold shares of BNPP.

Securities which are not consolidated (assimilables for the purpose of French law) with Securities issued before 1 March 2010

Payments of interest and other revenues with respect to Securities issued by BNPP which constitute debt instruments for French tax purposes (other than Securities which are consolidated (assimilables for the purpose of French law) and form a single series with Securities issued before 1 March 2010 with the benefit of Article 131 quater of the French Code général des impôts) will not be subject to the withholding tax set out under Article 125 A III of the French Code général des impôts unless such payments are made outside France in a non-cooperative State or territory (Etat ou territoire non coopératif) within the meaning of Article 238-0 A of the French Code général des impôts (a "Non-Cooperative State"). If such payments under the Securities are made in a Non-Cooperative State, a 75 per cent. withholding tax will be applicable (subject to certain exceptions described below and the more favourable provisions of an applicable double tax treaty) by virtue of Article 125 A III of the French Code général des impôts.

Furthermore, according to Article 238 A of the French *Code général des impôts*, interest and other revenues with respect to such Securities will not be deductible from BNPP's taxable income if they are paid or accrued to persons domiciled or established in a Non-Cooperative State or paid in such a Non-Cooperative State (the "**Deductibility Exclusion**"). Under certain conditions, any such non-deductible interest and other revenues may be recharacterised as constructive dividends pursuant to Articles 109 *et seq.* of the French *Code général des impôts*, in which case such non-deductible interest and other revenues may be subject to the withholding tax set out under Article 119 *bis* of the French *Code général des impôts*, at a rate of 30 per cent. or 75 per cent. (subject to the more favourable provisions of an applicable double tax treaty).

Notwithstanding the foregoing, neither the 75 per cent. withholding tax set out under Article 125 A III of the French *Code général des impôts* nor the Deductibility Exclusion will apply in respect of a particular issue of Securities if BNPP can prove that the principal purpose and effect of such issue of Securities was not that of allowing the payments of interest or other revenues to be made in a Non-Cooperative State (the "**Exception**"). Pursuant to the *Bulletin Officiel des Finances Publiques-Impôts* BOI-INT-DG-20-50-20140211 n°550 and 990, BOI-RPPM-RCM-30-10-20-40-20140211 n°70 and 80 and BOI-IR-DOMIC-10-20-20-60-20150320 n°10, an issue of Securities will benefit from the Exception without BNPP having to provide any proof of the purpose and effect of such issue of Securities, if such Securities are:

- (i) offered by means of a public offer within the meaning of Article L.411-1 of the French *Code monétaire et financier* or pursuant to an equivalent offer in a State other than a Non-cooperative State. For this purpose, an "equivalent offer" means any offer requiring the registration or submission of an offer document by or with a foreign securities market authority; or
- (ii) admitted to trading on a regulated market or on a French or foreign multilateral securities trading system provided that such market or system is not located in a Non-Cooperative State, and the operation of such market is carried out by a market operator or an investment services provider, or by such other similar foreign entity, provided further that such market operator, investment services provider or entity is not located in a Non-Cooperative State; or
- (iii) admitted, at the time of their issue, to the clearing operations of a central depositary or of a securities clearing and delivery and payments systems operator within the meaning of Article L.561-2 of the French *Code monétaire et financier*, or of one or more similar foreign depositaries or operators provided that such depositary or operator is not located in a Non-Cooperative State.

Securities which are consolidated (assimilables for the purpose of French law) with Securities issued before 1 March 2010

Payments of interest and other revenues with respect to Securities issued by BNPP which constitute debt instruments for French tax purposes and which are consolidated (assimilables for the purpose of French law) and form a single series with Securities issued before 1 March 2010 with the benefit of Article 131 quater of the French Code général des impôts will be exempt from the withholding tax set out under Article 125 A III of the French Code général des impôts.

Securities issued before 1 March 2010, whether denominated in Euro or in any other currency, constituting obligations under French law, or titres de créances négociables within the meaning of the Bulletin Officiel des Finances Publiques-Impôts BOI-RPPM-RCM-30-10-30-30-20140211, or other debt securities issued under French or foreign law and considered by the French tax authorities as falling into similar categories, are deemed to be issued outside the Republic of France for the purpose of Article 131 quater of the French Code général des impôts, in accordance with the above mentioned Bulletin Officiel des Finances Publiques-Impôts.

In addition, interest and other revenues paid by BNPP on Securities which constitute debt instruments for French tax purposes, which are issued from 1 March 2010 and which are to be consolidated (assimilables for the purpose of French law) and form a single series with Securities issued before 1 March 2010 will not be subject to the Deductibility Exclusion, and hence will not be subject to the withholding tax set out in Article 119 bis of the French Code général des impôts solely on account of their being paid in a Non-Cooperative State or accrued or paid to persons established or domiciled in a Non-Cooperative State.

Securities held by individuals who are fiscally domiciled in France

Where the paying agent (établissement payeur) is established in France, pursuant to Article 125 A of the French Code général des impôts, subject to certain limited exceptions, interest and similar revenues received by individuals who are fiscally domiciled (domiciliés fiscalement) in France are subject to a 24 per cent. withholding tax, which is deductible from their personal income tax liability in respect of the year in which the payment has been made. Social contributions (CSG, CRDS and other related contributions) are also levied by way of withholding tax at an aggregate rate of 15.5 per cent. on such interest and other similar revenues received by individuals who are fiscally domiciled (domiciliés fiscalement) in France.

## Securities issued by BNPP not constituting debt instruments for French tax purposes

Payments with respect to Securities issued by BNPP which do not constitute debt instruments for French tax purposes should not be subject to, or should be exempt from, withholding tax provided that the beneficial owner of such Securities and the payments thereunder is resident or domiciled in a country which has entered into an appropriate double tax treaty with France, fulfils the relevant requirements provided in such treaty and payments under the relevant Securities are not paid or accrued to persons domiciled or established in a Non-Cooperative State or paid in such a Non-cooperative State.

In addition, payments in respect of such Securities may, in certain circumstances, be non-deductible (in whole or in part) for French tax purposes if they are paid or accrued to persons domiciled or established in a Non-Cooperative State or paid in such a Non-Cooperative State. Under certain conditions, and subject to the more favourable provisions of an applicable double tax treaty, such non-deductible payments may be recharacterised as constructive dividends pursuant to Articles 109 et seq. of the French Code général des impôts subject to the withholding tax set out under Article 119 bis of the French Code général des impôts at a rate of up to 75 per cent.

Potential purchasers of Securities who are resident or domiciled in a country which has not entered into an appropriate double tax treaty with France or who are domiciled or established in a Non-Cooperative State are advised to consult their own appropriate independent and professionally qualified tax advisors as to the tax consequences of any investment in, ownership of, or transactions involving the Securities.

#### Transfer tax and other taxes

The following may be relevant in connection with Securities which may be settled, repaid or redeemed by way of physical delivery of certain French listed shares (or assimilated securities) or other securities representing such listed shares or assimilated securities.

Pursuant to Article 235 ter ZD of the French Code général des impôts, a financial transaction tax (the "Financial Transaction Tax") is applicable to any acquisition for consideration of an equity security (titre de capital) as defined by Article L.212-1 A of the French Code monétaire et financier or of an assimilated equity security, as defined by Article L.211-41 of the French Code monétaire et financier, admitted to trading on a recognised stock exchange where such acquisition results in a transfer of ownership and the said security is issued by a company whose registered office is located in France and whose market capitalisation exceeds 1 billion Euros on 1 December of the year preceding the year in which the acquisition occurs (the "French Shares"). The FTT also applies to the acquisition of securities representing the French Shares. The Financial Transaction Tax could apply in certain circumstances to the acquisition of French Shares (or securities representing the French Shares) in connection with the exercise, redemption or settlement of any Securities.

There are a number of exemptions from the Financial Transaction Tax and investors should consult their counsel to identify whether they can benefit from them.

The rate of the Financial Transaction Tax is 0.2 per cent. of the acquisition value of the securities.

If the Financial Transaction Tax applies to an acquisition of shares, this transaction is exempt from transfer taxes (*droits de mutation à titre onéreux*) which generally apply at a rate of 0.1 per cent. to the sale of shares issued by companies whose registered office is located in France, provided that in case of shares listed on a recognised stock exchange, transfer taxes are due only if the transfer is evidenced by a written deed or agreement.

#### LUXEMBOURG TAXATION

The following information is of a general nature only and is based on the laws presently in force in Luxembourg, though it is not intended to be, nor should it be construed to be, legal or tax advice. The information contained within this section is limited to Luxembourg withholding tax issues and prospective investors in the Securities should therefore consult their own professional advisers as to the effects of state, local or foreign laws, including Luxembourg tax law, to which they may be subject.

Please be aware that the residence concept used under the respective headings below applies for Luxembourg income tax assessment purposes only. Any reference in the present section to a withholding tax or a tax of a similar nature, or to any other concepts, refers to Luxembourg tax law and/or concepts only.

#### Withholding Tax

# (i) Non-resident holders of Securities

Under Luxembourg general tax laws currently in force, there is no withholding tax on payments of principal, premium or interest made to non-resident holders of Securities, nor on accrued but unpaid interest in respect of the Securities, nor is any Luxembourg withholding tax payable upon redemption or repurchase of the Securities held by non-resident holders of Securities.

# (ii) Resident holders of Securities

Under Luxembourg general tax laws currently in force and subject to the law of 23 December 2005 as amended (the "**Relibi Law**") mentioned below, there is no withholding tax on payments of principal, premium or interest made to Luxembourg resident holders of Securities, nor on accrued but unpaid interest in respect of Securities, nor is any Luxembourg withholding tax payable upon redemption or repurchase of Securities held by Luxembourg resident holders of Securities.

Under the Relibi Law payments of interest or similar income made or ascribed by a paying agent established in Luxembourg to an individual beneficial owner who is a resident of Luxembourg or to a residual entity (within the meaning of the laws of 21 June 2005 implementing Council Directive 2003/48/EC of 3 June 2003 on the taxation of savings income and ratifying the treaties entered into by Luxembourg and certain dependent and associated territories of EU Member States (the "Territories"), as amended) established in an EU Member State (other than Luxembourg) or one of the Territories and securing such payments for the benefit of such individual beneficial owner will be subject to a withholding tax of 10 per cent. Such withholding tax will be in full discharge of income tax if the beneficial owner is an individual acting in the course of the management of his/her private wealth. Responsibility for the withholding of the tax will be assumed by the Luxembourg paying agent. Payments of interest under the Securities coming within the scope of the Law will be subject to a withholding tax at a rate of 10 per cent."

#### NETHERLANDS TAXATION

#### General

The following summary outlines the principal Netherlands tax consequences of the acquisition, holding, settlement, redemption and disposal of the Securities, but does not purport to be a comprehensive description of all Netherlands tax considerations that may be relevant. For the purposes of Netherlands tax law, a holder of Securities may include an individual or entity who does not have the legal title of such Securities, but to whom nevertheless the Securities or the income thereof is attributed based on specific statutory provisions or on the basis of such individual or entity having an interest in the Securities or the income thereof. This summary is intended as general information only and each prospective investor should consult a professional tax adviser with respect to the tax consequences of the acquisition, holding, settlement, redemption and disposal of the Securities.

This summary is based on tax legislation, published case law, treaties, regulations and published policy, in each case as in force as of the date of this Base Prospectus, and does not take into account any developments or amendments thereof after that date whether or not such developments or amendments have retroactive effect.

This summary does not address the Netherlands tax consequences for:

- (i) investment institutions (fiscale beleggingsinstellingen);
- (ii) pension funds, exempt investment institutions (vrijgestelde beleggingsinstellingen) or other entities that are not subject to or exempt from Netherlands corporate income tax;
- (iii) holders of Securities holding a substantial interest (aanmerkelijk belang) or deemed substantial interest (fictief aanmerkelijk belang) in the Issuer and holders of Securities of whom a certain related person holds a substantial interest in the Issuer. Generally speaking, a substantial interest in the Issuer arises if a person, alone or, where such person is an individual, together with his or her partner (statutory defined term), directly or indirectly, holds or is deemed to hold (i) an interest of 5 per cent. or more of the total issued capital of the Issuer or of 5 per cent. or more of the issued capital of a certain class of shares of the Issuer, (ii) rights to acquire, directly or indirectly, such interest or (iii) certain profit sharing rights in the Issuer;
- (iv) persons to whom the Securities and the income from the Securities are attributed based on the separated private assets (afgezonderd particulier vermogen) provisions of the Netherlands Income Tax Act 2001 (Wet inkomstenbelasting 2001) and the Netherlands Gift and Inheritance Tax Act 1956 (Successiewet 1956);
- (v) entities which are a resident of Aruba, Curacao or Sint Maarten that have an enterprise which is carried on through a permanent establishment or a permanent representative on Bonaire, Sint Eustatius or Saba, to which permanent establishment or permanent representative the Securities are attributable;
- (vi) individuals to whom Securities or the income there from are attributable to employment activities which are taxed as employment income in the Netherlands; and
- (vii) holders of Securities for whom the benefits from the Securities qualify for the participation exemption within the meaning of article 13 of the Netherlands Corporate Income Tax Act 1969 (Wet op de vennootschapsbelasting 1969) or would qualify for the participation exemption had the corporate holders of Securities been resident in the Netherlands.

Where this summary refers to the Netherlands, such reference is restricted to the part of the Kingdom of the Netherlands that is situated in Europe and the legislation applicable in that part of the Kingdom.

This summary does not describe the consequences of the exchange or the conversion of the Securities.

#### Withholding Tax

All payments made by the Issuer under the Securities may be made free of withholding or deduction for any taxes of whatsoever nature imposed, levied, withheld or assessed by the Netherlands or any political subdivision or taxing authority thereof or therein, provided that the Securities do not in fact function as equity of the Issuer within the meaning of article 10, paragraph 1, under d of the Netherlands Corporate Income Tax Act 1969 (*Wet op de vennootschapsbelasting 1969*).

#### **Corporate and Individual Income Tax**

#### (a) Residents of the Netherlands

If a holder of Securities is a resident of the Netherlands or deemed to be a resident of the Netherlands for Netherlands corporate income tax purposes and is fully subject to Netherlands corporate income tax or is only subject to Netherlands corporate income tax in respect of an enterprise to which the Securities are attributable, income derived from the Securities and gains realised upon the redemption, settlement or disposal of the Securities are generally taxable in the Netherlands (at up to a maximum rate of 25 per cent.).

If an individual is a resident of the Netherlands or deemed to be a resident of the Netherlands for Netherlands individual income tax purposes, income derived from the Securities and gains realised upon the redemption, settlement or disposal of the Securities are taxable at the progressive rates (at up to a maximum rate of 52 per cent.) under the Netherlands Income Tax Act 2001 if:

- (i) the individual is an entrepreneur (*ondernemer*) and has an enterprise to which the Securities are attributable or the individual has, other than as a shareholder, a co-entitlement to the net worth of an enterprise (*medegerechtigde*), to which enterprise the Securities are attributable; or
- (ii) such income or gains qualify as income from miscellaneous activities (*resultaat uit overige werkzaamheden*), which includes activities with respect to the Securities that exceed regular, active portfolio management (*normaal, actief vermogensbeheer*).

If neither condition (i) nor condition (ii) above applies, an individual that holds the Securities, must determine taxable income with regard to the Securities on the basis of a deemed return on income from savings and investments (*sparen en beleggen*), rather than on the basis of income actually received or gains actually realised. This deemed return on income from savings and investments is fixed at a rate of 4 per cent. of the individual's yield basis (*rendementsgrondslag*) at the beginning of the calendar year (1 January), insofar as the individual's yield basis exceeds a certain threshold (*heffingvrij vermogen*). The individual's yield basis is determined as the fair market value of certain qualifying assets held by the individual less the fair market value of certain qualifying liabilities on 1 January. The fair market value of the Securities will be included as an asset in the individual's yield basis. The 4 per cent. deemed return on income from savings and investments is taxed at a rate of 30 per cent.

# (b) Non-residents of the Netherlands

If a person is not a resident of the Netherlands nor is deemed to be a resident of the Netherlands for Netherlands corporate or individual income tax purposes, such person is not liable to Netherlands income tax in respect of income derived from the Securities and gains realised upon the settlement, redemption or disposal of the Securities, unless:

(i) the person is not an individual and such person (1) has an enterprise that is, in whole or in part, carried on through a permanent establishment or a permanent representative in the Netherlands to which permanent establishment or permanent representative the Securities are attributable, or (2) is (other than by way of securities) entitled to a share in the profits of an enterprise or a co-entitlement to the net worth of an enterprise, which is effectively managed in the Netherlands and to which enterprise the Securities are attributable.

This income is subject to Netherlands corporate income tax at up to a maximum rate of 25 per cent.

(ii) the person is an individual and such individual (1) has an enterprise or an interest in an enterprise that is, in whole or in part, carried on through a permanent establishment or a permanent representative in the Netherlands to which permanent establishment or permanent representative the Securities are attributable, or (2) realises income or gains with respect to the Securities that qualify as income from miscellaneous activities in the Netherlands which includes activities with respect to the Securities that exceed regular, active portfolio management (normaal, actief vermogensbeheer), or (3) is other than by way of securities entitled to a share in the profits of an enterprise which is effectively managed in the Netherlands and to which enterprise the Securities are attributable.

Income derived from the Securities as specified under (1) and (2) is subject to individual income tax at progressive rates up to a maximum rate of 52 per cent. Income derived from a share in the profits of an enterprise as specified under (3) that is not already included under (1) or (2) will be taxed on the basis of a deemed return on income from savings and investments (as described above under "Residents of the Netherlands"). The fair market value of the share in the profits of the enterprise (which includes the Securities) will be part of the individual's Netherlands yield basis.

## Gift and Inheritance Tax

(a) Residents of the Netherlands

Generally, gift tax (*schenkbelasting*) or inheritance tax (*erfbelasting*) will be due in the Netherlands in respect of the acquisition of the Securities by way of a gift by, or on behalf of, or on the death of, a holder of Securities that is a resident or deemed to be a resident of the Netherlands for the purposes of Netherlands Gift and Inheritance Tax Act 1956 at the time of the gift or his or her death. A gift made under a condition precedent is for purposes of the Netherlands Gift and Inheritance Tax Act 1956 deemed to be a made at the time the condition precedent is fulfilled and is subject to gift tax if the donor is, or is deemed to be, a resident of the Netherlands at that time.

A holder of Netherlands nationality is deemed to be a resident of the Netherlands for the purposes of the Netherlands Gift and Inheritance Tax Act 1956 if he or she has been resident in the Netherlands and dies or makes a gift within ten years after leaving the Netherlands. A holder of any other nationality is deemed to be a resident of the Netherlands for the purposes of the Gift and Inheritance Tax Act 1956 if he or she has been resident in the Netherlands and makes a gift within a twelve months period after leaving the Netherlands. The same twelve-month rule may apply to entities that have transferred their seat of residence out of the Netherlands.

#### (b) Non-residents of the Netherlands

No gift or inheritance tax will be due in the Netherlands in respect of the acquisition of the Securities by way of a gift by, or as a result of the death of a holder that is neither a resident nor deemed to be a resident of the Netherlands for the purposes of the Netherlands Gift and Inheritance Tax Act 1956. However, inheritance tax will be due in the case of a gift of the Securities by, or on behalf of, a holder who at the date of the gift was neither a resident nor deemed to be a resident of the Netherlands for the purposes of the Netherlands Gift and Inheritance Tax Act 1956, but who dies within 180 days after the date of the gift and at the time of his or her death is a resident or deemed to be a resident of the Netherlands for the purposes of the Netherlands Gift and Inheritance Tax Act 1956. A gift made under a condition precedent is deemed to be made at the time the condition precedent is fulfilled.

#### Value Added Tax

In general, no value added tax will arise in respect of payments in consideration for the issue of the Securities or in respect of a cash payment made under the Securities, or in respect of a transfer of Securities.

#### Other Taxes and Duties

No registration tax, customs duty, transfer tax, stamp duty or any other similar documentary tax or duty will be payable in the Netherlands by a holder in respect of or in connection with the subscription, issue, placement, allotment, delivery or transfer of the Securities.

#### FOREIGN ACCOUNT TAX COMPLIANCE ACT

Sections 1471 through 1474 of the U.S. Internal Revenue Code of 1986 ("FATCA") impose a new reporting regime and potentially a 30 per cent. withholding tax with respect to certain payments to (i) any non-U.S. financial institution (a "foreign financial institution", or "FFI" (as defined by FATCA)) that does not become a "Participating FFI" by entering into an agreement with the IRS to provide the IRS with certain information in respect of its account holders and investors or is not otherwise exempt from or in deemed compliance with FATCA and (ii) any investor (unless otherwise exempt from FATCA) that does not provide information sufficient to determine whether the investor is a U.S. person or should otherwise be treated as holding a "United States account" of an Issuer (a "Recalcitrant Holder"). The Issuers are classified as FFIs.

The new withholding regime is now in effect for payments from sources within the United States and will apply to "foreign passthru payments" (a term not yet defined) no earlier than 1 January 2019. This withholding would potentially apply to payments in respect of (i) any Securities characterized as debt (or which are not otherwise characterized as equity and have a fixed term) for U.S. federal tax purposes that are issued after the "grandfathering date", which (A) with respect to Securities that give rise to foreign passthru payments is the date that is six months after the date on which final U.S. Treasury regulations defining the term foreign passthru payment are filed with the Federal Register and (B) with respect to Securities that give rise to dividend equivalent payments, as discussed below under "Hiring Incentives to Restore Employment Act" is July 1, 2017, or which are materially modified after the grandfathering date and (ii) any Securities characterized as equity or which do not have a fixed term for U.S. federal tax purposes, whenever issued. If Securities are issued on or before the grandfathering date, and additional Securities of the same series are issued after that date, the additional Securities may not be treated as grandfathered, which may have negative consequences for the existing Securities, including a negative impact on market price.

The United States and a number of other jurisdictions have entered into intergovernmental agreements to facilitate the implementation of FATCA (each, an "IGA"). Pursuant to FATCA and the "Model 1" and "Model 2" IGAs released by the United States, an FFI in an IGA signatory country could be treated as a "Reporting FI" not subject to withholding under FATCA on any payments it receives. Further, an FFI in an IGA jurisdiction would generally not be required to withhold under FATCA or an IGA (or any law implementing an IGA) (any such withholding being "FATCA Withholding") from payments it makes. Under each Model IGA, a Reporting FI would still be required to report certain information in respect of its account holders and investors to its home government or to the IRS. The United States has entered into an IGA with France and the Netherlands (each a "Relevant IGA") based largely on the Model 1 IGA.

If the Issuer is treated as Reporting FI pursuant to the Relevant IGA it does not anticipate that it will be obliged to deduct any FATCA Withholding on payments it makes. There can be no assurance, however, that the Issuer will be treated as a Reporting FI, or that it would in the future not be required to deduct FATCA Withholding from payments it makes. Accordingly, the Issuer and financial institutions through which payments on the Securities are made may be required to withhold FATCA Withholding if (i) any FFI through or to which payment on such Securities is made is not a Participating FFI, a Reporting FI, or otherwise exempt from or in deemed compliance with FATCA or (ii) an investor is a Recalcitrant Holder.

While the Securities are in global form and held within the Clearing Systems, it is expected that FATCA will not affect the amount of any payments made under, or in respect of, the Securities by the Issuer, any paying agent and the common depositary or common safekeeper, given that each of the entities in the payment chain between the Issuer and the participants in the Clearing Systems is a major financial institution whose business is dependent on compliance with FATCA and that any alternative approach introduced under an IGA will be unlikely to affect the Securities.

FATCA is particularly complex and its application is uncertain at this time. The above description is based in part on regulations, official guidance and the Relevant IGA, all of which are subject to change or may be

implemented in a materially different form. Prospective investors should consult their tax advisers on how these rules may apply to an Issuer and to payments they may receive in connection with the Securities.					

#### HIRING INCENTIVES TO RESTORE EMPLOYMENT ACT

The U.S. Hiring Incentives to Restore Employment Act introduced Section 871(m) of the Code which treats a "dividend equivalent" payment as a dividend from sources within the United States. Under Section 871(m), such payments generally would be subject to a 30% U.S. withholding tax that may be reduced by an applicable tax treaty, eligible for credit against other U.S. tax liabilities or refunded, provided that the beneficial owner timely claims a credit or refund from the IRS. A "dividend equivalent" payment is (i) a substitute dividend payment made pursuant to a securities lending or a sale-repurchase transaction that (directly or indirectly) is contingent upon, or determined by reference to, the payment of a dividend from sources within the United States, (ii) a payment made pursuant to a "specified notional principal contract" that (directly or indirectly) is contingent upon, or determined by reference to, the payment of a dividend from sources within the United States, and (iii) any other payment determined by the IRS to be substantially similar to a payment described in (i) and (ii). Recently published final U.S. Treasury regulations issued under Section 871(m) (the Section 871(m) Regulations) will, when effective, require withholding on certain non-U.S. holders of the Securities with respect to amounts treated as attributable to dividends from certain U.S. securities. Under the Section 871(m) Regulations, only a Security that has an expected economic return sufficiently similar to that of the underlying U.S. security, as determined on the Security's issue date based on tests set forth in the Section 871(m) Regulations, will be subject to the Section 871(m) withholding regime (making such Security a Specified Security). The Section 871(m) Regulations provide certain exceptions to this withholding requirement, in particular for instruments linked to certain broad-based indices.

Withholding in respect of dividend equivalents will generally be required when cash payments are made on a Specified Security or upon the date of maturity, lapse or other disposition by the non-U.S. holder of the Specified Security. If the underlying U.S. security or securities are expected to pay dividends during the term of the Specified Security, withholding generally will still be required even if the Specified Security does not provide for payments explicitly linked to dividends. If the Issuer or any withholding agent determines that withholding is required, neither the Issuer nor any withholding agent will be required to pay any additional amounts with respect to amounts so withheld.

The Section 871(m) Regulations generally apply to Specified Securities issued beginning 1 January 2017. If the terms of a Security are subject to a "significant modification" such that the Security is treated as retired and reissued, it could lose its "grandfathered" status and might become a Specified Security based on economic conditions in effect at that time.

Upon the issuance of a series of Securities, the Issuer will state in the Final Terms if it has determined that they are Specified Securities, in which case a non-U.S. holder of the Securities should expect to be subject to withholding in respect of any dividend-paying U.S. securities underlying those Securities. The Issuer's determination is binding on non-U.S. holders of the Securities, but it is not binding on the IRS. The Section 871(m) Regulations require complex calculations to be made with respect to Securities linked to U.S. securities and their application to a specific issue of Securities may be uncertain. Prospective investors should consult their tax advisers regarding the potential application of Section 871(m) to the Securities.

#### OTHER TAXATION

The payment of the Cash Settlement Amount on the Securities, if any, will be made subject to withholding taxes and other taxes which the law may impose on holders of the Securities.

Individuals and legal entities should consult their usual tax advisors with respect to the tax treatment which applies to them.

In addition, holders of the Securities should comply with the tax laws applicable in the jurisdiction in which they are resident, subject to the application of any applicable tax treaty in force between France or, as the case may be, the Netherlands, and such jurisdiction.

Purchasers of Securities may be required to pay stamp taxes and other charges in accordance with the laws and practices of the country of purchase in addition to the issue price of each Security.

TRANSACTIONS INVOLVING SECURITIES MAY HAVE TAX CONSEQUENCES FOR POTENTIAL PURCHASERS WHICH MAY DEPEND, AMONGST OTHER THINGS, UPON THE STATUS OF THE POTENTIAL PURCHASER AND LAWS RELATING TO TRANSFER AND REGISTRATION TAXES. POTENTIAL PURCHASERS WHO ARE IN ANY DOUBT ABOUT THE TAX POSITION OF ANY ASPECT OF TRANSACTIONS INVOLVING SECURITIES SHOULD CONSULT THEIR OWN TAX ADVISERS.

Transactions involving Securities may have tax consequences for potential purchasers which may depend, amongst other things, upon the status of the potential purchaser and may relate to transfer and registration taxes.

All prospective holders should seek independent advice as to their tax positions.

#### OFFERING AND SALE

No action has been or will be taken by BNPP B.V., BNPP or the Managers that would permit a public offering of any Securities or possession or distribution of any offering material in relation to any Securities in any jurisdiction where action for that purpose is required. No offers, sales, re-sales or deliveries of any Securities, or distribution of any offering material relating to any Securities, may be made in or from any jurisdiction except in circumstances which will result in compliance with any applicable laws and regulations and which will not impose any obligation on BNPP B.V., BNPP and/or the Managers.

#### **United States**

None of the Securities, the Guarantee or, in the case of Physical Delivery Securities, the Entitlement to be delivered upon the exercise (in the case of Physical Delivery Warrants) or the redemption (in the case of Physical Delivery Certificates) of such Securities has been, or will be, registered under the Securities Act or any state securities laws, and trading in the Securities has not been approved by the CFTC under the CEA. The Issuer has not registered as an investment company pursuant to the U.S. Investment Company Act of 1940, as amended. Unless otherwise specified in the applicable Final Terms, the Securities are being offered and sold in reliance on Regulation S under the Securities Act. No Securities of such series, or interests therein, may at any time be offered, sold, resold, traded, pledged, exercised, redeemed, transferred or delivered, directly or indirectly, in the United States or to, or for the account or benefit of, a U.S. person or person that is not a non United States Person (as defined in Rule 4.7 under the CEA), and any offer, sale, resale, trade, pledge, exercise, redemption, transfer or delivery made, directly or indirectly, within the United States or to, or for the account or benefit of, a U.S. person will not be recognised. The Securities of such series may not be legally or beneficially owned at any time by any U.S. person and accordingly are being offered and sold outside the United States only to non-U.S. persons in reliance on Regulation S.

As used herein, a "U.S. person" is any person who is (i) an individual who is a citizen or resident of the United States; (ii) a corporation, partnership or other entity organised in or under the laws of the United States or any political subdivision thereof or which has its principal place of business in the United States; (iii) any estate or trust which is subject to United States federal income taxation regardless of the source of its income; (iv) any trust, if a court within the United States is able to exercise primary supervision over the administration of the trust and if one or more United States trustees have the authority to control all substantial decisions of the trust; (v) a pension plan for the employees, officers or principals of a corporation, partnership or other entity described in (ii) above; (vi) any entity organised principally for passive investment, ten per cent. or more of the beneficial interests in which are held by persons described in (i) to (v) above if such entity was formed principally for the purpose of investment by such persons in a commodity pool the operator of which is exempt from certain requirements of Part 4 of the CFTC's regulations by virtue of its participants being non-U.S. Persons; or (vii) any other U.S. Person as such term may be defined in Regulation S or in regulations adopted under the CEA.

Securities related to a specified currency or basket of currencies, a specified commodity or basket of commodities or Hybrid Warrants related to any of these asset classes, may not at any time be offered, sold, resold, held, traded, pledged, exercised, redeemed, transferred or delivered, directly or indirectly, in the United States or to, by or for the account or benefit of, persons that are U.S. persons as defined in Regulation S under the Securities Act or that are not non-United States Persons as defined in Rule 4.7 under the CEA unless expressly provided for pursuant to any applicable U.S. wrapper to the Base Prospectus. Any such applicable U.S. wrapper may restrict the types of Securities that can be offered, sold, resold, held, traded, pledged, exercised, redeemed, transferred or delivered and the terms of such Securities.

In connection with sales of Securities outside the United States, each relevant Dealer will be required to agree that, except as described in the preceding paragraph, it has not offered, sold or delivered, and will not offer, sell

or deliver, any Securities within the United States or to, or for the account or benefit of, U.S. persons (a) as part of its distribution at any time and (b) otherwise until 40 days after the later of the commencement of an offering and the closing date, and it will have sent to each dealer or distributor to which it sells such U.S. Securities during the period expiring 40 days after completion of the distribution of the relevant Securities (the "Distribution Compliance Period") a confirmation or other notice setting forth the restrictions on offers and sales of such U.S. Securities within the United States or to, or for the account or benefit of, U.S. persons.

In addition, until the expiration of the 40-day Distribution Compliance Period with respect to an offering of Securities pursuant to the registration exemption contained in Regulation S under the Securities Act, an offer or sale of such Securities within the United States by any dealer that is not participating in such offering may violate the registration requirements of the Securities Act if such offer or sale is made otherwise than in accordance with an available exemption under the Securities Act.

Terms used above that are defined in Regulation S have the meanings given to them therein, as applicable.

Securities in bearer form that are debt for U.S. federal income tax purposes are subject to U.S. tax law requirements and may not be offered, sold or delivered within the United States or its possessions or to United States persons, except in certain circumstances permitted by U.S. Treasury regulations. Terms used in this paragraph have the meanings given to them by the U.S. Internal Revenue Code of 1986 and the Treasury regulations promulgated thereunder.

The TEFRA rules do not apply to Securities in dematerialised form.

#### **European Economic Area**

Please note that in relation to EEA States, additional selling restrictions may apply in respect of any specific EEA State, including those set out below in relation to Belgium, France and the Netherlands.

In relation to each Member State of the European Economic Area which has implemented the Prospectus Directive (each, a "Relevant Member State"), with effect from and including the date on which the Prospectus Directive is implemented in that Relevant Member State (the "Relevant Implementation Date") offers of Securities which are the subject of the offering contemplated by this Base Prospectus as completed by the final terms in relation thereto to the public in that Relevant Member State may not be made except, with effect from and including the Relevant Implementation Date, offers of such Securities to the public in that Relevant Member State may be made:

- (i) if the final terms in relation to the Securities specify that an offer of those Securities may be made other than pursuant to Article 3(2) of the Prospectus Directive in that Relevant Member State (a "Non-exempt Offer"), following the date of publication of a prospectus in relation to those Securities which has been approved by the competent authority in that Relevant Member State or, where appropriate, approved in another Relevant Member State and notified to the competent authority in that Relevant Member State, provided that any such prospectus has subsequently been completed by the final terms contemplating such Non-exempt Offer in accordance with the Prospectus Directive, in the period beginning and ending on the dates specified in such prospectus or final terms as applicable and the Issuer has consented in writing to its use for the purpose of that Non-exempt Offer;
- (ii) at any time to any legal entity which is a qualified investor as defined in the Prospectus Directive;
- (iii) 150, natural or legal persons (other than qualified investors as defined in the Prospectus Directive) subject to obtaining the prior consent of the Issuer or any Manager for any such offer; or

(iv) at any time in any other circumstances falling within Article 3(2) of the Prospectus Directive,

provided that no such offer of Securities referred to in (ii) to (iv) above shall require the Issuer to publish a prospectus pursuant to Article 3 of the Prospectus Directive, or supplement a prospectus pursuant to Article 16 of the Prospectus Directive.

For the purposes of this provision, the expression an "offer of Securities to the public" in relation to any Securities in any Relevant Member State means the communication in any form and by any means of sufficient information on the terms of the offer and the Securities to be offered so as to enable an investor to decide to purchase or subscribe the Securities, as the same may be varied in that Member State by any measure implementing the Prospectus Directive in that Member State, the expression "Prospectus Directive" means Directive 2003/71/EC, as amended, and includes any relevant implementing measure in the Relevant Member State.

# Belgium

With regard to Securities having a maturity of less than 12 months (and which therefore fall outside the scope of the Prospectus Directive), this Prospectus has not been, and it is not expected that it will be, submitted for approval to the Belgian Financial Services and Markets Authority (*Autoriteit voor Financiële Diensten en Markten / Autorité des services et marchés financiers*) (the "FSMA"). Accordingly, no action will be taken that would be characterised as or result in a public offering of such Securities in Belgium in accordance with the Prospectus Law of 16 June 2006 on public offerings of investment instruments and the admission of investment instruments to trading on regulated markets, as amended or replaced from time to time.

With regard to fund linked Securities, the funds to which the fund linked Securities are linked are not registered and will not be registered in Belgium with the FSMA under the Belgian law of 3 August 2012 on certain forms of collective investment portfolios. The shares and other securities issued by these funds cannot be offered publicly in Belgium.

The Securities shall not be physically delivered in Belgium, except to a clearing system, a depository or other institution for the purpose of their immobilisation in accordance with Article 4 of the Belgian Law of 14 December 2005.

#### France

In the period beginning on the date of the delivery of a certificate of approval by the Authority for the Financial Markets (the "**AFM**") to the AMF of its approval of this Base Prospectus for the purposes of the Prospectus Directive and the relevant implementing measures in The Netherlands, and ending at the latest on the date which is 12 months after the date of such approval, the Issuer and any Authorised Offeror of an issue of Securities may make an offer of Securities:

- (a) to the public in France, as defined in Article L.411-1 of the French *Code monétaire et financier* and in accordance with Articles L.412-1 and L.621-8 of the French *Code monétaire et financier* and the provisions of the *Règlement général* of the AMF; and/or
- (b) in circumstances that do not constitute an offer to the public in France pursuant to Article L.411-2 of the French *Code monétaire et financier* and Article 211-2 of the Règlement général of the AMF

Pursuant to Article L.411-2 of the French *Code monétaire et financier* and Article 211-2 of the *Règlement général* of the AMF, (in each case as may be amended from time to time), the circumstances in which an offer of Securities shall not constitute an offer to the public in France include, but are not limited to, an offer of Securities:

- (i) addressed solely to qualified investors (*investisseurs qualifiés*) other than individuals, acting for their own account; and/or
- (ii) addressed solely to a limited number of investors (*cercle restreint d'investisseurs*) acting for their own account; and/or
- (iii) addressed solely to providers of investment services relating to portfolio management for the account of third parties (personnes fournissant le service d'investissement de gestion de portefeuille pour compte de tiers); and/or
- (iv) addressed to investors who acquire Securities for a total consideration of at least euro 100,000 (or its equivalent in another currency) per investor, for each separate offer; and/or
- (v) whose notional amount, nominal amount or equivalent amounts to at least euro 100,000 (or its equivalent in another currency); and/or
- (vi) with a total consideration of less than euro 100,000 (or its equivalent in another currency), which limit shall be calculated over a period of 12 months.

#### **Netherlands**

Zero coupon Certificates on which interest does not become due and payable during their term but only at maturity (that qualify as savings certificates or *spaarbewijzen* as defined in the Dutch Savings Certificates Act or *Wet inzake spaarbewijzen*; the "SCA") may only be transferred and accepted, directly or indirectly, within, from or into the Netherlands through the mediation of either the Issuer or a member of Euronext Amsterdam N.V. with due observance of the provisions of the SCA and its implementing regulations (which include registration requirements). No such mediation is required, however, in respect of (i) the initial issue of such Certificates to the first holders thereof, (ii) the transfer and acceptance by individuals who do not act in the conduct of a profession or business, and (iii) the issue and trading of such Certificates if they are physically issued outside the Netherlands and are not immediately thereafter distributed in the Netherlands.

#### GENERAL INFORMATION

#### 1. Authorisation

The update of the Programme was approved by resolutions of the Board of Directors of BNPP B.V. dated 31 May 2016. No authorisation procedures are required of BNPP by French law for the giving of the Guarantee.

## 2. Approval and Listing

Application has been made to the Authority for the Financial Markets (the "AFM") in the Netherlands to approve this Base Prospectus as a base prospectus. Application has also been made to (i) Euronext Paris for Securities issued under the Programme to be admitted to trading on Euronext Paris and to admit the Securities for trading described herein on the regulated market of Euronext Paris and to be listed on Euronext Paris and (ii) application may be made to list Securities on Euronext Amsterdam and/or Euronext Brussels and/or on other stock exchanges as set out in the applicable Final Terms and, if relevant, the applicable Final Terms will include information on the relevant Market segment of the stock exchange on which the securities are to be listed.

#### 3. Notification

The Issuer may request the AFM to provide the competent authority of any EEA State with a certificate of approval attesting that this Base Prospectus has been drawn up in accordance with the Financial Supervision Act (*Wet op het financieel toezicht*) which implements the Prospectus Directive into Netherlands law.

Application has been made for the delivery by the AFM of a certificate of approval specifying that the Base Prospectus has been drawn up in accordance with the Prospectus Directive to the competent authorities in Belgium, France and Luxembourg for the purposes of the Prospectus Directive. In compliance with Article 18 of the Prospectus Directive, such notification may also be made from time to time at the Issuer's request to any other competent authority of any other Member State of the EEA.

### 4. Documents Available

From the date hereof and so long as Securities are capable of being issued under the Programme, copies of the following documents will, when published, be available for inspection at the specified office for the time being of BNP Paribas Securities Services, at the specified office for the time being in Paris of BNP Paribas Arbitrage S.N.C. and at the specified office for the time being in Amsterdam of BNP Paribas Securities Services.

- (i) copies of the *Statuts* of BNPP;
- (ii) copies of the constitutional documents of BNPP B.V. and BNP Paribas;
- (iii) the audited annual non-consolidated financial statements of BNPP B.V. for the years ended 31 December 2014 and 31 December 2015 (BNPP B.V. does not produce consolidated annual reports);
- (iv) the most recently published audited annual consolidated financial statements and unaudited semi-annual consolidated financial statements and quarterly results of BNPP;

- (v) the most recently published unaudited semi-annual interim non-consolidated financial statements of BNPP B.V. (BNPP B.V. does not produce consolidated annual reports);
- (vi) the BNPP 2014 Registration Document;
- (vii) the BNPP 2015 Registration Document;
- (viii) the First Update to the BNPP 2015 Registration Document;
- (ix) copy of the Guarantee;
- (x) the Agency Agreement (as amended or supplemented from time to time) between BNPP B.V. and BNP Paribas Securities Services dated 5 July 2016; and
- (xi) this Base Prospectus.

In the case of (i), (ii), (iv), (vi) to (viii), the documents are also available via BNPP's website: www.invest.bnpparibas.com. In addition, copies of this Base Prospectus and any documents incorporated by reference in this Base Prospectus are available via BNPP's websites (www.produitsdebourse.bnpparibas.fr; www.bnpparibasmarkets.be; www.bnpparibasmarkets.nl). In addition, the constitutional documents of BNPP B.V., the Agency Agreement (as amended or supplemented from time to time), the Guarantee and the documents listed at (iii), (v) and (x) above are available at the registered office of BNPP B.V.

### 5. Material Adverse Change

There has been no material adverse change in the prospects of BNPP or the Group since 31 December 2015 (being the end of the last financial period for which audited financial statements have been published).

There has been no material adverse change in the prospects of BNPP B.V. since 31 December 2015 (being the end of the last financial period for which audited financial statements have been published).

## 6. Legal and Arbitration Proceedings

Save as disclosed on pages 158, 211, 212 and 411 of the BNPP 2015 Registration Document and on page 87 of the First Update to the BNPP 2015 Registration Document, there have been no governmental, legal or arbitration proceedings (including any such proceedings which are pending or threatened of which the Issuer is aware), during the period covering at least the twelve (12) months prior to the date of this Base Prospectus which may have, or have had in the recent past, significant effects on BNPP and/or the Group's financial position or profitability.

There have been no governmental, legal or arbitration proceedings (including any such proceedings which are pending or threatened of which BNPP B.V. is aware) during a period covering twelve (12) months prior to the date of this Base Prospectus which may have, or have had in the recent past significant effects on BNPP B.V.'s financial position or profitability.

### 7. Significant Change

There has been no significant change in the financial or trading position of BNPP or the BNPP Group since 31 December 2015 (being the end of the last financial period for which audited financial statements have been published).

There has been no significant change in the financial or trading position of BNPP B. V. since 31 December 2015 (being the end of the last financial period for which audited financial statements have been published).

#### 8. Material Contracts

Neither BNPP B.V nor BNPP has entered into contracts outside the ordinary course of its respective business, which could result in the Issuer being under an obligation or entitlement that is material to such Issuer's ability to meet its obligation to holders of Securities in respect of the Securities being issued.

## 9. Third Party Information

Information contained in this Base Prospectus which is sourced from a third party has been accurately reproduced and, as far as the relevant Issuer is aware and is able to ascertain from information published by the relevant third party, no facts have been omitted which would render the reproduced information inaccurate or misleading. The relevant Issuer has also identified the source(s) of such information.

#### 10. Board of Directors

The members of the Board of Directors of BNPP are displayed on pages 30 to 42 of BNPP 2015 Registration Document relating to BNPP which is incorporated by reference herein.

The "Description of BNPP B.V." above includes details of the Management Board of BNPP B.V.

#### 11. Conflicts of Interests

To the knowledge of BNPP, the duties owed by the members of the Board of Directors of BNPP do not give rise to any potential conflicts of interests with such members' private interests or other duties.

The Management Board of BNPP B.V. does not have potential conflicts of interests, material to the issue of Securities, between any duties to BNPP B.V. and its interests or other duties.

## 12. Auditors

The statutory auditors (Commissaires aux comptes) of BNPP are currently the following:

Deloitte & Associés was appointed as Statutory Auditor at the Annual General Meeting of 23 May 2012 for a six-year period expiring at the close of the Annual General Meeting called in 2018 to approve the financial statements for the year ending 31 December 2017. The firm was first appointed at the Annual General Meeting of 23 May 2006.

Deloitte & Associés is represented by Damien Leurent.

Deputy:

BEAS, 195, avenue Charles de Gaulle, Neuilly-sur-Seine (92), France, SIREN No. 315 172 445, Nanterre trade and companies register.

PricewaterhouseCoopers Audit was appointed as Statutory Auditor at the Annual General Meeting of 23 May 2012 for a six-year period expiring at the close of the Annual General Meeting called in 2018 to approve the financial statements for the year ending 31 December 2017. The firm was first appointed at the Annual General Meeting of 26 May 1994.

PricewaterhouseCoopers Audit is represented by Etienne Boris.

Deputy:

Anik Chaumartin, 63, Rue de Villiers, Neuilly-sur-Seine (92), France.

Mazars was appointed as Statutory Auditor at the Annual General Meeting of 23 May 2012 for a six-year period expiring at the close of the Annual General Meeting called in 2018 to approve the financial statements for the year ending 31 December 2017. The firm was first appointed at the Annual General Meeting of 23 May 2000.

Mazars is represented by Hervé Hélias.

Deputy:

Michel Barbet-Massin, 61 Rue Henri-Regnault, Courbevoie (92), France.

Deloitte & Associés, PricewaterhouseCoopers Audit, and Mazars are registered as Statutory Auditors with the Versailles Regional Association of Statutory Auditors, under the authority of the French National Accounting Oversight Board (*Haut Conseil du Commissariat aux Comptes*).

In June 2012 Mazars Paardekooper Hoffman Accountants N.V. were appointed as the auditors of BNPP B.V. Mazars Paardekooper Hoffman Accountants N.V. are independent public accountants in the Netherlands registered with NBA (*Nederlandse Beroepsorganisatie van Accountants*).

The address of Mazars Paardekooper Hoffman Accountants N.V. is Delflandlaan 1, 1062 EA Amsterdam, Netherlands.

The financial statements of BNPP B.V. for the year ending 31 December 2013 and 31 December 2014 have been audited without qualification by Mazars Paardekooper Hoffman Accountants N.V.

## 13. Clearing System

The Securities shall be accepted for clearance through Euroclear France, Euroclear Netherlands, Euroclear and/or Clearstream, Luxembourg.

If the Securities of any series are to clear through an additional or alternative clearing system the appropriate information will be specified in the applicable Final Terms.

The address of Clearstream, Luxembourg is 42 avenue JF Kennedy, L-1855 Luxembourg.

The address of Euroclear Bank is 1 Boulevard du Roi Albert II B-1210 Brussels.

The address of Euroclear France is 66 rue de la Victoire, 75009 Paris.

The address of Euroclear Netherlands is Herengracht 459-469, 1017 BS Amsterdam.

# 14. Post-issuance information

Save as set out in the applicable Final Terms, the relevant Issuer will not provide post-issuance information in relation to any underlying in relation to any issue of Securities.

# 15. Dependence of BNPP upon other members of the BNPP Group

BNPP is not dependent upon other members of the BNPP Group.

# 16. Capitalization of BNPP and the BNP Paribas Group

TABLE OF CAPITALIZATION AND MEDIUM-TO-LONG TERM INDEBTEDNESS			
	BNP PARIBAS GROUP	BNP PARIBAS GROUP	BNP PARIBAS GROUP
Millions of Euros	December 31, 2014	December 31, 2015	March 31, 2016
			(unaudited)
Medium-and Long Term Debt of which unexpired term to maturity is more than one year			
Debt securities at fair value through profit or lost	38,876	34,889	33,198
Other debt securities	74,322	65,756	61,479
Subordinated debt	10,746	12,070	12,657
Total Medium and Long-Term Debt	123,944	112,715	107,334
Shareholders' Equity and Equivalents  Issued Capital  Additional paid in	2,492	2,493	2,493
Additional paid-in capitalPreferred shares and equivalent	24,479	24,404	24,349
instruments	6,589	7,855	9,170
Retained earnings	47,895	51,906	52,364
Unrealized or deferred gains and losses attributable to shareholders	6,091	6,736	6,515
Undated participating subordinated notes	222	222	222
Undated Subordinated FRNs	1,849	1,811	1,800
Total Shareholders' Equity and	89,617	95 427	06 013
Equivalents Minority	02,017	95,427	96,913
Interest	4,141	3,719	3,835
Total Capitalization and Medium- to-Long Term Indebtedness	217,702	211,861	208,082

# 17. Yield

In relation to any Tranche of Fixed Rate Certificates, an indication of the yield (or, gross yield) in respect of such Certificates will be specified in the applicable Final Terms. The yield is calculated at the Issue Date on the basis of the Issue Price and on the assumption that the Securities are not subject to early cancellation. The yield indicated will be calculated as the yield to maturity as at the Issue Date of the Certificates and will not be an indication of future yield.

#### INDEX OF DEFINED TERMS IN RESPECT OF THE SECURITIES

- "A" is as defined in Warrant Condition 15.2 and Share Condition 4.2(f).
- "Account Holder" is as defined in Condition 2.2.
- "Accrual Period" is as defined in Condition 28(c).
- "Actual/Actual (ICMA)" is as defined in Condition 28(c).
- "Actual Exercise Date" is as defined in Condition 18 and Condition 21.1(a).
- "Actual First Traded Price" is as defined in Index Condition 9.1.
- "Additional Disruption Event" is as defined in Condition 15.1.
- "ADR" is as defined in Share Condition 8.
- "AER Knock-out" is as defined in Conditions 22.8(b) and 29.6(b).
- "**Affected Basket Company**" is as defined in Share Condition 4.2(f).
- "Affected Commodity" is as defined in Commodity Condition 3(b).
- "Affected Custom Index" is as defined in Index Condition 6.2.
- "Affected Exchange-traded Contract" is as defined in Debt Condition 9(c).
- "Affected Index Component" is as defined in Commodity Condition 3(b).
- "Affected Item" is as defined in Commodity Condition 1, in Condition 1 under the definition of Strike Date, in Condition 18 (in the case of Warrants) and Condition 25 (in the case of Certificates).
- "Affected Relevant Assets" is as defined in Condition 15.1.
- "Affected Share" is as defined in Share Condition 4.2(f) and in Condition 15.2(e).
- "Affiliate" is as defined in Condition 1.
- "Agency Agreement" is as defined in paragraph 5 of the Terms and Conditions of Securities.
- "Alternate Cash Amount" is as defined in Condition 5.4.
- "American Style Warrants" is as defined in Condition 20.
- "Annex" and "Annexes" is as defined in paragraph 1 of the Terms and Conditions of Securities.
- "Asset Transfer Notice" is as defined in Condition 30.2(a).
- "Automatic Early Expiration Date" is as defined in Condition 22.8.
- "Automatic Early Expiration Event" is as defined in Condition 22.8.
- "Automatic Early Expiration Level" is as defined in Condition 22.8.
- "Automatic Early Expiration Payout Amount" is as defined in Condition 22.8.

- "Automatic Early Expiration Settlement Date" is as defined in Condition 22.8.
- "Automatic Early Expiration Valuation Date" is as defined in Condition 22.8.
- "Automatic Early Expiration Valuation Time" is as defined in Condition 22.8.
- "Automatic Early Redemption Amount" is as defined in OET Certificate Condition 1 and in Condition 29.6(b).
- "Automatic Early Redemption Date" is as defined in OET Certificate Condition 2 and in Condition 29.6(b).
- "Automatic Early Redemption Event" is as defined in OET Certificate Condition 1 and in Condition 29.6(b).
- "Automatic Early Redemption Level" is as defined in Condition 29.6(b).
- "Automatic Early Redemption Payout" is as defined in Payout Condition 1.2.
- "Automatic Early Redemption Valuation Date" is as defined in OET Certificate Condition 1 and in Condition 29.6(b).
- "Automatic Early Redemption Valuation Period" is as defined in Condition 29.6(b).
- "Automatic Early Redemption Valuation Time" is as defined in Condition 29.6(b).
- "Automatic Exercise" is as defined in Condition 20.
- "Averaging" is as defined in Condition 20 (in the case of Warrants) and Condition 27 (in the case of Certificates).
- "Averaging Date" is as defined in Currency Condition 1, Index Condition 8 and in Condition 18 (in the case of Warrants) and Condition 25 (in the case of Certificates).
- "B" is as defined in Share Condition 4.2.
- "Banking Day" is as defined in Index Condition 8.
- "Barrier Level" is as defined in Payout Condition 1.4.
- "Barrier Percentage" is as defined in Payout Condition 1.4.
- "Basket Company" is as defined in Share Condition 1 and Share Condition 4.2(f) and in Condition 15.2(e).
- "Basket Component" is as defined in Commodity Condition 1.
- "Basket of Commodities" is as defined in Commodity Condition 1.
- "Basket of Futures" is as defined in Futures Condition 1.
- "Basket of Indices" is as defined in Index Condition 1.
- "Basket of Shares" is as defined in Share Condition 1.
- "Basket of Underlying References" is as defined in Condition 22.8(b) and Condition 29.6(b).
- "Basket Price" is as defined in Condition 22.8(b) and 29.6(b).
- "Basket" and "Basket of Custom Indices" is as defined in Index Condition 8.

- "Basket Value" is as defined in Payout Condition 2.5.
- "Bear Cash Value" is as defined in Payout Condition 1.1(g).
- "Bear Cash Value<sub>(t)</sub>" is as defined in Payout Condition 1.1(g).
- "Bear Cash Value<sub>t-1</sub>" is as defined in Payout Condition 1.5.
- "Bear Cash Value Initial" is as defined in Payout Condition 1.5.
- "Best Intraday Value" is as defined in Payout Condition 2.5.
- "Best Value" is as defined in Payout Condition 2.5.
- "BNPP B.V." is as defined in paragraph 3 of the Terms and Conditions of Securities.
- "BNPP" is as defined in paragraph 3 of the Terms and Conditions of Securities.
- "Bonus Level" is as defined in Payout Condition 1.4.
- "Bonus Percentage" is as defined in Payout Condition 1.4.
- "Bull Cash Value" is as defined in Payout Condition 1.1(g).
- "Bull Cash Value<sub>(t)</sub>" is as defined in Payout Condition 1.1(g).
- "Bull Cash Value<sub>(t-1)</sub>" is as defined in Payout Condition 1.5.
- "Bull Cash Value Initial" is as defined in Payout Condition 1.5.
- "Business Day" is as defined in Condition 1.
- "C" is as defined in the Share Condition 4.2.
- "Calculated Additional Disruption Amount" is as defined in Condition 15.2(c)(ii).
- "Calculated Additional Disruption Amount Determination Date" is as defined in Condition 15.2(c)(ii).
- "Calculated Contract Adjustment Amount" is as defined in Index Condition 9.2(b)(ii).
- "Calculated Contract Adjustment Amount Determination Date" is as defined in Index Condition 9.2(b)(ii).
- "Calculated Currency Disruption Amount" is as defined in Currency Condition 3(c)(ii).
- "Calculated Currency Disruption Amount Determination Date" is as defined in Currency Condition 3(c)(ii).
- "Calculated Custom Index Adjustment Event Amount" is as defined in Index Condition 6.2(a)(ii)(E)II.
- "Calculated Custom Index Adjustment Event Amount Determination Date" is as defined in Index Condition 6.2(a)(ii)(E)II.
- "Calculated Contract Adjustment Amount" is as defined in Debt Condition 7(b)(ii).
- "Calculated Contract Adjustment Amount Determination Date" is as defined in Debt Condition 7(b)(ii).
- "Calculated Extraordinary Event Amount" is as defined in Share Condition 4.2(d)(ii).

- "Calculated Extraordinary Event Amount Determination Date" is as defined in Share Condition 4.2(d)(ii).
- "Calculated Futures Adjustment Amount" is as defined in Futures Condition 3.1(c)(ii).
- "Calculated Futures Adjustment Amount Determination Date" is as defined in Futures Condition 3.1(c)(ii).
- "Calculated Index Adjustment Amount" is as defined in Index Condition 3.2(c)(ii) and in Debt Condition 5(b)(ii).
- "Calculated Index Adjustment Amount Determination Date" is as defined in Index Condition 3.2(c)(ii) and in Debt Condition 5(b)(ii).
- "Calculation Agent" is as defined in paragraph 6 of the Terms and Conditions of Securities and Condition 28(b)(ii)28(b).
- "Calculation Period" is as defined in Condition 25.
- "Call Payout" is as defined in Payout Condition 1.6.
- "Call Warrants" is as defined in Condition 20.
- "Cancellation Event" is as defined in Condition 15.1.
- "Cap Level" is as defined in Payout Condition 1.4.
- "Cap Percentage" is as defined in Payout Condition 1.4 and 2.4.
- "Capitalised Exercise Price" or "CEP<sub>t</sub>" is as defined in OET Certificate Condition 1.
- "Cash Dividend Amount" is as defined in Share Condition 6.
- "Cash Dividend Notice" is as defined in Share Condition 6(b).
- "Cash Dividend Payment Date" is as defined in Share Condition 6.
- "Cash Dividend" is as defined in Share Condition 6.
- "Cash Settled Certificates" is as defined in Condition 27.
- "Cash Settled Securities" is as defined in Condition 1.
- "Cash Settled Warrants" is as defined in Condition 20.
- "Cash Settlement Amount" is as defined in Condition 18 (in the case of Warrants) and Condition 25 (in the case of Certificates).
- "Cash Value<sub>(t-1)</sub>" is as defined in Payout Condition 1.5.
- "Cash Value<sub>(t-1)</sub>Adjusted" is as defined in Payout Condition 1.5.
- " $CEP_{t-1}$ " is as defined in OET Certificate Condition 1.
- "Certificates" is as defined in paragraph 3 of the Terms and Conditions of Securities.
- "Change in Law" is as defined in Condition 15.1.
- "Clearance System Days" is defined in Share Condition 1 and in Debt Condition 11.

- "Clearance System" is as defined in Share Condition 1 and in Debt Condition 11.
- "Clearing System" is as defined in Condition 1.
- "Closing Level" is as defined in Index Condition 1 and Condition 8.
- "Closing Price" is as defined in Share Condition 1.
- "Commodity Business Day" is as defined in Commodity Condition 1.
- "Commodity Disrupted Day" is as defined in Commodity Condition 1.
- "Commodity Fallback Value" is as defined in Commodity Condition 1.
- "Commodity Index Adjustment Event" is as defined in Commodity Condition 4(b).
- "Commodity Index Cancellation" is as defined in Commodity Condition 4(b).
- "Commodity Index Disruption" is as defined in Commodity Condition 4(b).
- "Commodity Index Modification" is as defined in Commodity Condition 4(b).
- "Commodity Index" is as defined in Commodity Condition 1.
- "Commodity OET Certificate" is as defined in Condition 1.
- "Commodity Reference Price" is as defined in Commodity Condition 1.
- "Commodity Securities" is as defined in Condition 2.1.
- "Commodity Conditions" is as defined in Annex 4, paragraph 1.
- "Commodity" is as defined in Commodity Condition 1 and Condition 3(b).
- "Component Security" is as defined in Index Condition 1.
- "Component Security Index" is as defined in Index Condition 1.
- "Composite Index" is as defined in Index Condition 1.
- "Constant Leverage Financing Rate<sub>(t)</sub>" is as defined in Payout Condition 1.5.
- "Constant Percentage 1" is as defined in Payout Condition 2.4.
- "Constant Percentage 2" is as defined in Payout Condition 2.4.
- "control" is as defined in Condition 1.
- "Conversion Event" is as defined in Share Condition 8.
- "Conversion Rate" is as defined in Payout Condition 1.4 and OET Certificate Condition 1.
- "Conversion Rate Early" is as defined in Payout Condition 1.4.
- "Conversion Rate Final" is as defined in Payout Condition 1.4.
- "Cumulative Coupon" is as defined in Condition 29.6(b).

- "Currency Event" is as defined in Condition 15.1.
- "Currency OET Certificate" is as defined in Condition 1.
- "Currency Securities" is as defined in Condition 2.1.
- "Currency Conditions" is as defined in Annex 6, paragraph 1.
- "Current Exchange-traded Contract" is as defined in Index Condition 9.1 and in Debt Condition 6.
- "Current Interest Period" is as defined in Condition 29.6(b).
- "Custom Index Adjustment Event" is as defined in Index Condition 6.2.
- "Custom Index Business Day (All Indices Basis)" is as defined in Index Condition 8.
- "Custom Index Business Day (Per Index Basis)" is as defined in Index Condition 8.
- "Custom Index Business Day (Single Index Basis)" is as defined in Index Condition 8.
- "Custom Index Business Day" is as defined in Index Condition 8.
- "Custom Index Cancellation" is as defined in Index Condition 6.2.
- "Custom Index Correction Period" is as defined in Index Condition 8.
- "Custom Index Disruption" is as defined in Index Condition 6.2.
- "Custom Index Modification" is as defined in Index Condition 6.2.
- "Custom Index Trading Day" is as defined in Index Condition 8.
- "Custom Index" or "Custom Indices" is as defined in Index Condition 8.
- "Cut-Off Date" is as defined in Condition 25 (in the case of Certificates).
- "Cut-off Time" is as defined in Payout Condition 1.5.
- "Day Count Fraction" is as defined in Condition 28(c).
- "Daily Leverage" is as defined in Payout Condition 1.5.
- "Daily Settlement Price" is as defined in Debt Condition 6.
- "Daily Settlement Price Correction Period" is as defined in Debt Condition 11.
- "**Debt Conditions**" is as defined in Annex 4, paragraph 1.
- "Debt Instrument Correction Period" is as defined in Debt Condition 11.
- "Debt Instrument Issuer" is as defined in Debt Condition 11.
- "Debt Instrument Redemption Event" is as defined in Debt Condition 5.
- "Delayed Date" is as defined in Condition 30.1.
- "De-Listing" is as defined in Share Condition 4.1.

- "Delivery Date" is as defined in Commodity Condition 1 and in Condition 30.2(c).
- "Designated Maturity" is as defined in Condition 28(b)(ii).
- "**Determination Date(s)**" is as defined in Condition 28(c).
- "**Determination Period**" is as defined in Condition 28(c).
- "Disappearance of Commodity Reference Price" is as defined in Commodity Condition 1.
- "**Disrupted Day**" is as defined in Index Condition 1, in Index Condition 8 and in Share Condition 1, Currency Condition 1, Futures Condition 1 and in Debt Condition 11.
- "Disruption Cash Settlement Price" is as defined in Condition 5.1.
- "Disruption Fallback" is as defined in Commodity Condition 1 and Currency Condition 3.
- "Dividend Adjustment Amount" is as defined in OET Certificate Condition 1 and in Payout Condition 1.5.
- "Distributed Amount" is as defined in Share Condition 6.
- "Dividend Date" is as defined in Share Condition 6.
- "Dividend Expenses" is as defined in Share Condition 6.
- "Dividend Percentage" is as defined in OET Certificate Condition 1 and in Payout Condition 1.5.
- "**Documents**" is as defined in Condition 13(b).
- "Dual Exchange Rate" is as defined in Currency Condition 1.
- "due exercise" is as defined in Condition 21.4.
- "Early Closure" is as defined in Index Condition 1.
- "Entitlement" is as defined in Condition 18 (in the case of Warrants) and Condition 25 (in the case of Certificates).
- "EURIBOR" is as defined in Condition 28(b)(ii)(C).
- "Euroclear France Securities" is as defined in Condition 2.2.
- "Euroclear France Warrants" is as defined in Condition 21.1.
- "Euroclear Netherlands" is as defined in Condition 1.
- "Euroclear Netherlands Securities" is as defined in Condition 2.2.
- "Euroclear Netherlands Warrants" is as defined in Condition 21.1.
- "Euronext Paris" is as defined in Condition 29.2.
- "European Style Warrants" is as defined in Condition 20.
- "Exchange" is as defined in Index Condition 1, in Share Condition 1, Commodity Condition 1 and Futures Condition 1.

- "Exchange Business Day (All Futures Basis)" is as defined in Futures Condition 1.
- "Exchange Business Day (All Indices Basis)" is as defined in Index Condition 1.
- "Exchange Business Day (All Share Basis)" is as defined in Share Condition 1.
- "Exchange Business Day (Per Future Basis)" is as defined in Futures Condition 1.
- "Exchange Business Day (Per Index Basis)" is as defined in Index Condition 1.
- "Exchange Business Day (Per Share Basis)" is as defined in Share Condition 1.
- "Exchange Business Day (Single Future Basis)" is as defined in Futures Condition 1.
- "Exchange Business Day (Single Index Basis)" is as defined in Index Condition 1.
- "Exchange Business Day (Single Share Basis)" is as defined in Share Condition 1.
- "Exchange Business Day" is as defined in Index Condition 1, in Share Condition 1, and in Debt Condition 2 and Futures Condition 1.
- "Exchange Disruption" is as defined in Index Condition 1, in Share Condition 1 and Futures Condition 1.
- "Exchange Rate Final" is as defined in Payout Condition 1.4.
- "Exchange Rate" is as defined in Payout Condition 1.4.
- "Exchange-traded Contract" is as defined in Index Condition 9.1 and in Debt Condition 6.
- "Ex-Dividend Date" is as defined in OET Certificate Condition 1 and in Payout Condition 1.5.
- "Exempt Securities" is as defined in paragraph 2 of the Terms and Conditions of Securities.
- "Exercise" is as defined in Condition 21.4.
- "Exercise Business Day" is as defined in Condition 18.
- "Exercise Notice" is as defined in Condition 22.1.
- "Exercise Price" is as defined in OET Certificate Condition 1 and in Condition 1.
- "Expenses" is as defined in Condition 11.2.
- "Expiration Date" is as defined in Condition 18.
- "Extraordinary Event Effective Date" is as defined in Share Condition 1.
- "Extraordinary Event" is as defined in Share Condition 4.1
- "Failure to Deliver due to Illiquidity" is as defined in Condition 15.1.
- "Failure to Deliver Settlement Price" is as defined in Condition 15.2(e).
- "FBF Agreement" is as defined in Condition 28(b)(iii).
- "FBF Rate" is as defined in Condition 28(b).

- "Fee" is as defined in Payout Condition 1.5.
- "Final Interest Pricing Date" is as defined in Commodity Condition 1.
- "Final Payout" is as defined in Payout Condition 1.1.
- "Final Price Early" is as defined in OET Certificate Condition 1.
- "Final Pricing Date" is as defined in Commodity Condition 1.
- "Final Underlying Reference Value" is as defined in Payout Condition 2.4.
- "Financing Amount<sub>(t)</sub>" is as defined in Payout Condition 1.5.
- "Financing Rate Percentage" is as defined in OET Certificate Condition 1.
- "Financing Rate Range" is as defined in OET Certificate Condition 1.
- "Financing  $Rate_{t-1}$ " is as defined in OET Certificate Condition 1.
- "First Entity" is as defined in Condition 1.
- "First Traded Price" is as defined in Index Condition 9.1.
- "Fixed Interest Margin" is as defined in Payout Condition 1.5.
- "Fixed Rate Certificates" is as defined in Condition 28.
- "Floating Rate" is as defined in Condition 28(b)(ii).
- "Floating Rate Certificates" is as defined in Condition 28.
- "Floating Rate Option" is as defined in Condition 28(b)(ii).
- "Floor Percentage" is as defined in Payout Condition 2.4.
- "Force Majeure Event" is as defined in Condition 15.1.
- "freely tradable" is as defined in Condition 5.4.
- "French Security Agent" is as defined in paragraph 5 of the Terms and Conditions of Securities.
- "Future" or "Futures" is as defined in Futures Condition 1.
- "Futures Adjustment Event" is as defined in Futures Condition 1.
- "Futures Conditions" is as defined in Annex 7, paragraph 1.
- "Futures Contract" is as defined in Commodity Condition 1.
- "Futures Correction Period" is as defined in Futures Condition 1.
- "Futures De-Listing" is as defined in Futures Condition 1.
- "Futures Modification" is as defined in Futures Condition 1.
- "Futures OET Certificate" is as defined in Condition 1.

- "Futures or Options Exchange" is as defined in Index Condition 9.1 and in Debt Condition 6.
- "Futures Replacement" is as defined in Futures Condition 1.
- "Futures Rollover Adjustment Amount" is as defined in OET Certificate Condition 1 and in Payout Condition 1.5.
- "Futures Rollover Date" is as defined in Commodity Condition 1, in Index Condition 9.1 and in Debt Condition 6.
- "**Futures Rollover Period**" is as defined in Index Condition 9.1, in Commodity Condition 1 and in Debt Condition 6.
- "Futures Securities" is as defined in Condition 2.1.
- "FX Value" is as defined in Payout Condition 2.5.
- "GDR" is as defined in Share Condition 8.
- "GDR/ADR" is as defined in Condition 2.1.
- "Gearing" is as defined in Payout Condition 2.4.
- "General Meeting" is as defined in Condition 9.4.
- "Government Authority" is as defined in Condition 15.1.
- "Guarantee" is as defined in Condition 1.
- "Guaranteed Cash Settlement Amount" is as defined in Condition 4.
- "Guarantor" is as defined in Condition 1.
- "**Hedge**" is as defined in Condition 15.1.
- "**Hedging Cost**" is as defined in Payout Condition 1.5.
- "Hedging Disruption" is as defined in Condition 15.1.
- "Hedging Shares" is as defined in Condition 15.1.
- "Holder" is as defined in Condition 2.2.
- "Holder of Certificates" is as defined in Condition 2.2.
- "Holder of Securities" is as defined in Condition 2.2.
- "Hybrid Securities" is as defined in Condition 2.1.
- "Illiquidity Disruption" is as defined in Currency Condition 1.
- "Illiquidity" is as defined in Share Condition 4.1.
- "Increased Cost of Hedging" is as defined in Condition 15.1.
- "Increased Cost of Stock Borrow" is as defined in Condition 15.1.

- "Index Adjustment Event" is as defined in Index Condition 3.2.
- "Index Cancellation" is as defined in Index Condition 3.2.
- "Index Component Disruption Event" is as defined in Commodity Condition 1.
- "Index Component" is as defined in Commodity Condition 1 and Condition 3(b).
- "**Index Conditions**" is as defined in Annex 2, paragraph 1.
- "Index Correction Period" is as defined in Index Condition 1.
- "Index Disruption" is as defined in Index Condition 3.2.
- "Index Modification" is as defined in Index Condition 3.2.
- "Index OET Certificate" is as defined in Condition 1.
- "Index Securities" is as defined in Condition 2.1.
- "Index Share" is as defined in OET Certificate Condition 1 and in Payout Condition 1.5.
- "Index Sponsor" is as defined in Index Condition 1 and Condition 8.
- "Index" and "Indices" is as defined in Index Condition 1.
- "Initial Interest Pricing Date" is as defined in Commodity Condition 1.
- "**Initial Pricing Date**" is as defined in Commodity Condition 1.
- "Initial Stock Loan Rate" is as defined in Condition 15.1.
- "Insolvency Filing" is as defined in Condition 15.1.
- "Insolvency" is as defined in Share Condition 4.1.
- "Interbank Rate 1 Screen Page" is as defined in OET Certificate Condition 1.
- "Interbank Rate 1 Specified Time" is as defined in OET Certificate Condition 1.
- "Interbank Rate 1" is as defined in OET Certificate Condition 1.
- "Interbank Rate 2 Screen Page" is as defined in OET Certificate Condition 1.
- "Interbank Rate 2 Specified Time" is as defined in OET Certificate Condition 1.
- "Interbank Rate 2" is as defined in OET Certificate Condition 1.
- "Interest Amount" is as defined in Condition 28(b)(v).
- "Interest Determination Date" is as defined in Condition 28(b)(v).
- "Interest Period End Date" is as defined in Condition 28(b)(i).
- "Interest Period End Final Date" is as defined in Condition 28(a) and Condition 28(b)(i).
- "Interest Pricing Date" is as defined in Commodity Condition 1.

- "Intervening Period" is as defined in Condition 30.2(d).
- "Intraday Level" is as defined in Index Condition 1, Index Condition 8 and Payout Condition 2.5.
- "Intraday Price" is as defined in Share Condition 1, Commodity Condition 1 and Payout Condition 2.5.
- "ISDA Definitions" is as defined in Condition 28(b)(ii).
- "Issuer" as defined in paragraph 3 of the Terms and Conditions of Securities.
- "Jurisdiction Event" is as defined in Condition 15.1.
- "Knock-in Averaging Date" is as defined in Currency Condition 1.
- "Knock-in Determination Day" is as defined in Condition 16.6.
- "Knock-in Determination Period" is as defined in Condition 16.6.
- "Knock-in Event" is as defined in Condition 16.6.
- "Knock-in Level" is as defined in Condition 16.6.
- "Knock-in Observation Price Source" is as defined in Condition 16.6.
- "Knock-in Period Beginning Date" is as defined in Condition 16.6.
- "Knock-in Period Ending Date" is as defined in Condition 16.6.
- "Knock-in Range Level" is as defined in Condition 16.6.
- "Knock-in Valuation Time" is as defined in Condition 16.6.
- "Knock-out Determination Day" is as defined in Condition 16.6.
- "Knock-out Determination Period" is as defined in Condition 16.6.
- "Knock-out Event" is as defined in Condition 16.6.
- "Knock-out Level" is as defined in Condition 16.6.
- "Knock-out Observation Price Source" is as defined in Condition 16.6.
- "Knock-out Period Beginning Date" is as defined in Condition 16.6.
- "Knock-out Period Ending Date" is as defined in Condition 16.6.
- "Knock-out Range Level" is as defined in Condition 16.6.
- "Knock-out Valuation Time" is as defined in Condition 16.6.
- "Level" is as defined in Condition 16.6.
- "LIBOR" is as defined in Condition 28(b)(ii)(C).
- "Limit Price Event" is as defined in the Commodity Conditions, Condition 1.
- "Linked Interest Certificates" is as defined in Condition 28.

- "Listing Change" is as defined in Share Condition 4.1.
- "Listing Date" is as defined in Payout Condition 1.4.
- "Listing Suspension" is as defined in Share Condition 4.1.
- "Local Business Day" is as defined in OET Certificate Condition 1.
- "Local Currency" is as defined in Condition 15.1.
- "Local Time" is as defined in Condition 1.
- "Loss of Stock Borrow" is as defined in Condition 15.1.
- "Luxembourg or Brussels time" is as defined in Condition 21.4.
- "Market Disruption Event" is as defined in Index Condition 2, in Share Condition 2, Commodity Condition 1, in Debt Condition 3 and Futures Condition 1.
- "Masse" is as defined in Condition 9.4.
- "Material Change in Content" is as defined in Commodity Condition 1.
- "Material Change in Formula" is as defined in Commodity Condition 1.
- "Maximum Hedging Cost" is as defined in Payout Condition 1.5.
- "Maximum Stock Loan Rate" is as defined in Condition 15.1.
- "Merger Event" is as defined in the Share Condition 4.1.
- "MID" is as defined in Share Condition 4.1.
- "Modified Postponement" is as defined in Condition 18 and in Condition 25.
- "Multi-Exchange Index" is as defined in Index Condition 1.
- "n" is as defined in Payout Condition 1.4.
- "NA" is as defined in Payout Condition 2.4.
- "Nationalisation" is as defined in Share Condition 4.1.
- "Nearby Month" is as defined in Commodity Condition 1.
- "Non-Commencement or Discontinuance of the Exchange-traded Contract" is as defined in Index Condition 9.1 and in Debt Condition 6.
- "Notice Period" is as defined in Conditions 29.3.
- "Observation Date" is as defined in Index Condition 8 and in Condition 18 (in the case of Warrants) and 25 (in the case of Certificates).
- "Observation Period" is as defined in Index Condition 8 and in Condition 18 (in the case of Warrants) and Security 25 (in the case of Certificates).

- "Observation Price Source" is as defined in OET Certificate Condition 1, in Payout Condition 1.4, in Condition 22.8 and in Condition 29.6(b).
- "**Observation Price**" is as defined in OET Certificate Condition 1.
- "**Observation Time(s)**" is as defined in OET Certificate Condition 1.
- "**OET Certificate**" is as defined in Condition 1.
- "OET Certificate Conditions" is as defined in Annex 8, paragraph 1.
- "Official Settlement Price" is as defined in Index Condition 9.1.
- "Omission" is as defined in Condition 18 and in Condition 25.
- "Open End Certificate" is as defined in Condition 25.
- "Optional Additional Disruption Event" is as defined in Condition 15.1.
- "Optional Redemption Amount" is as defined in Conditions 29.2 and 29.3.
- "Options Exchange" is as defined in Share Condition 4.2(e).
- "Paris Business Day" is as defined in Condition 28(b)(vii).
- "Parity" is as defined in OET Certificate Condition 1 and in Payout Condition 1.4.
- "Payout Conditions" is as defined in Annex 1, paragraph 1.
- "Physical Delivery Certificates" is as defined in Condition 27.
- "Physical Delivery Securities" is as defined in Condition 1.
- "Physical Delivery Warrants" is as defined in Condition 20.
- "Postponement" is as defined in Condition 18 and in Condition 25.
- "Potential Adjustment Event Effective Date" is as defined in Share Condition 3.
- "Potential Adjustment Event" is as defined in Share Condition 3.
- "Premium Percentage" is as defined in Payout Condition 1.4.
- "Price Source Disruption" is as defined in Commodity Condition 1 and Currency Condition 1.
- "Price Source" is as defined in Commodity Condition 1 and Currency Condition 1.
- "Pricing Date" is as defined in Commodity Condition 1.
- "Principal Security Agent" is as defined in paragraph 5 of the Terms and Conditions of Securities.
- "Proceedings" is as defined in Condition 14.
- "Put Payout" is as defined in Payout Condition 1.3.
- "Put Warrants" is as defined in Condition 20.

- "Quota" is as defined in Condition 23.1(b).
- "Rate<sub>(i)</sub>" is as defined in Payout Condition 2.4.
- "Rate Period" is as defined in Payout Condition 1.5.
- "Redemption Date" is as defined in Condition 29.1.
- "Reference Banks" is as defined in Condition 25.
- "Reference Dealers" is as defined in Commodity Condition 1.
- "Reference Interest  $Rate_{(t-1)}$ " is as defined in Payout Condition 1.5.
- "Related Exchange" is as defined in Share Condition 1.
- "Related Expenses" is as defined in Condition 11.2.
- "Relative Performance Basket" is as defined in Share Condition 1.
- "Relevant Adjustment Provisions" is as defined in Condition 16.6, 22.8(b) and 29.6(b).
- "Relevant Automatic Early Expiration Valuation Date" is as defined in Condition 22.8.
- "Relevant Business Day" is as defined in OET Certificate Condition 1 and in Payout Condition 1.5.
- "Relevant Jurisdiction" is as defined in Condition 1.
- "Relevant Period" is as defined in Share Condition 4.1.
- "Relevant Price" is as defined in Commodity Condition 1.
- "Reset Date" is as defined in OET Certificate Condition 1, and in Condition 28(b)(ii).
- "Reset Event" is as defined in Payout Condition 1.5.
- "Reset Percentage" is as defined in Payout Condition 1.5.
- "Reset Price" is as defined in Payout Condition 1.5.
- "Reset Threshold" is as defined in Payout Condition 1.5.
- "Reset Threshold Percentage" is as defined in Payout Condition 1.5.
- "Rolling Futures Contract Securities" is as defined in Condition 1.
- "Scheduled Averaging Date" is as defined in Condition 18 (in the case of Warrants) and Condition 25 (in the case of Certificates).
- "Scheduled Closing Time" is as defined in Condition 1.
- "Scheduled Custom Index Business Day (All Indices Basis)" is as defined in Index Condition 8.
- "Scheduled Custom Index Business Day (Per Index Basis)" is as defined in Index Condition 8.
- "Scheduled Custom Index Business Day (Single Index Basis)" is as defined in Index Condition 8.

- "Scheduled Custom Index Business Day" is as defined in Index Condition 8.
- "Scheduled Payment Date" is as defined in Condition 30.1.
- "Scheduled Pricing Date" is as defined in Commodity Condition 1.
- "Scheduled Strike Date" is as defined in Condition 1.
- "Scheduled Trading Day (All Futures Basis)" is as defined in Futures Condition 1.
- "Scheduled Trading Day (All Indices Basis)" is as defined in Index Condition 1.
- "Scheduled Trading Day (All Share Basis)" is as defined in Share Condition 1.
- "Scheduled Trading Day (Per Future Basis)" is as defined in Futures Condition 1.
- "Scheduled Trading Day (Per Index Basis)" is as defined in Index Condition 1.
- "Scheduled Trading Day (Per Share Basis)" is as defined in Share Condition 1.
- "Scheduled Trading Day (Single Future Basis)" is as defined in Futures Condition 1.
- "Scheduled Trading Day (Single Index Basis)" is as defined in Index Condition 1.
- "Scheduled Trading Day (Single Share Basis)" is as defined in Share Condition 1.
- "Scheduled Trading Day" is as defined in Index Condition 1, in Share Condition 1, Currency Condition 1, in Debt Condition 11 and Futures Condition 1.
- "Scheduled Valuation Date" is as defined in Condition 1.
- "Single Underlying Reference Value" is as defined in Payout Condition 2.5.
- "Single Underlying Reference Intraday Value" is as defined in Payout Condition 2.5.
- "Securities" is as defined in paragraph 3 of the Terms and Conditions of Securities.
- "Security Agent" and "Security Agents" is as defined in paragraph 5 of the Terms and Conditions of Securities.
- "Security Expenses" is as defined in Condition 11.1.
- "Security Percentage" is as defined in OET Certificate Condition 1.
- "Security Threshold is as defined in OET Certificate Condition 1.
- "Series" is as defined in paragraph 4 of the Terms and Conditions of the Securities.
- "Settled Amount" is as defined in Share Condition 4.2(b).
- "Settlement Business Day" is as defined in Condition 5.1.
- "Settlement Currency" is as defined in the OET Certificate Condition 1.
- "Settlement Cycle" is as defined in Index Condition 1, in Share Condition 1, in Debt Condition 11 and Futures Condition 1.

- "Settlement Date" is as defined in Condition 18.
- "Settlement Disruption Event" is as defined in Condition 5.1.
- "**Settlement Price**" is as defined in Index Condition 1, in Index Condition 8, in Index Condition 9.1, in Share Condition 1, in Debt Condition 1, Commodity Condition 1 and Futures Condition 1.
- "Settlement Price Date" is as defined in Index Condition 1, in Share Condition 1 and Currency Condition 1.
- "Settlement Price Final" is as defined in Payout Condition 1.4.
- "Share Company" is as defined in Share Condition 1.
- "**Share Conditions**" is as defined in Annex 3, paragraph 1.
- "Share Correction Period" is as defined in Share Condition 1.
- "Share Event" is as defined in Share Condition 10.
- "Share OET Certificate" is as defined in Condition 1.
- "Share Securities" is as defined in Condition 2.1.
- "Share" and "Shares" is as defined in Share Condition 1 and 4.2(f) and in Condition 15.2(e).
- "Specified Maximum Days of Disruption" is as defined in Commodity Condition 1, Currency Condition 1, Index Condition 8 and in Condition 1.
- "Specified Price" is as defined in Commodity Condition 1.
- "SPS Valuation Date" is as defind in Payout Condition 2.4.
- "Stop-Loss Event" is as defined in Condition 15.1.
- "Strike Date" is as defined in Index Condition 8, in Currency Condition 1 and in Condition 1.
- "Strike Day" is as defined in Currency Condition 1 and in Condition 1.
- "Strike Level" is as defined in Payout Condition 1.4.
- "Strike Percentage" is as defind in Payout Condition 1.5.
- "Strike Period" is as defined in Currency Condition 1 and in Condition 1.
- "Strike Price" is as defined in Index Condition 8, in Payout Condition 1.4.
- "Substitute Asset" and "Substitute Assets" is as defined in Condition 5.4.
- "Substitute Commodity" is as defined in Commodity Condition 3(b).
- "Substitute Exchange-traded Contract" is as defined in Debt Condition 9(c).
- "Substitute Guarantee" is as defined in Condition 13(b).
- "Substitute Guarantor" is as defined in Condition 13.
- "Substitute Index Component" is as defined in Commodity Condition 3(b).

"Substitute Share" is as defined in Share Condition 4.2(f) and in Condition 15.2(e).

"Substitution Date" is as defined in Share Condition 4.2 and Commodity Condition 3(b) and in Condition 15.2(e).

"sub-unit" is as defined in Condition 28(a).

"Successor Commodity Index" is as defined in Commodity Condition 4(a).

"Successor Custom Index" is as defined in Index Condition 6.1.

"Successor Index Sponsor" is as defined in Commodity Condition 4(a) and in Index Condition 3.1.

"Successor Index" is as defined in Index Condition 3.1 and in Condition 15.2(d).

"TARGET2 Settlement Day" is as defined in Condition 1.

"Tax Disruption" is as defined in Commodity Condition 1.

"Taxes" is as defined in Condition 11.2.

"Terms and Conditions" is as defined in paragraph 1 of the Terms and Conditions of Securities.

"**Trading Disruption**" is as defined in Index Condition 1 and in Share Condition 1, Commodity Condition 1 and Futures Condition 1.

"**Tranche**" is as defined in paragraph 4 of the Terms and Conditions of the Securities.

"Underlying Performance<sub>(t)</sub>" is as defined in Payout Condition 1.5.

"Underlying Price<sub>(t)</sub>" is as defined in Payout Condition 1.5.

"Underlying  $Price_{(t-1)}$ " is as defined in Payout Condition 1.5.

"Underlying Reference" is as defined in OET Certificate Condition 1, Payout Condition 1.4 and in Conditions 16.6, 22.8(b) and 29.6(b).

"Underlying Reference Closing Price Valye" is as defined in Payout Condition 2.5.

"Underlying Reference Intraday Value" is as defined in Payout Condition 2.5.

"Underlying Reference Intraday Price Value" is as defined in Payout Condition 2.5.

"Underlying Reference Level" is as defined in Payout Condition 1.4, and in Conditions 22.8 and 29.6(b).

"Underlying Reference FX Level" is as defined in Payout Condition 2.5.

"Underlying Reference FX Strike Level" is as defined in Payout Condition 2.5.

"Underlying Reference Strike Price" is as defined in Payout Condition 2.5.

"Underlying Reference Value" is as defined in Payout Condition 2.4.

"Underlying Reference Weighting" is as defined in Payout Condition 2.5.

"Underlying Share" is as defined in Condition 2.1.

"Underlying Shares" is as defined in Share Condition 8.

"Units" is as defined in Condition 20.

"Valid Date" is as defined in Currency Condition 1, in Index Condition 8, in Condition 18 (in the case of Warrants) and Condition 25 (in the case of Certificates);

"Valuation Date" is as defined in the Payout Condition 1.1(g), in the Index Condition 8, in Currency Condition 1, in OET Certificate Condition 1 and in Condition 18 (in the case of Warrants) and Condition 25 (in the case of Certificates).

"Valuation Time" is as defined in the Currency Condition 1, in Index Condition 8 and in Condition 18 (in the case of Warrants) and Condition 25 (in the case of Certificates).

"Warrants" is as defined in paragraph 3 of the Terms and Conditions of Securities.

"Worst Intraday Value" is as defined in Payout Condition 2.5.

"Worst Value" is as defined in Payout Condition 2.5.

#### **ISSUER**

# **BNP** Paribas Arbitrage Issuance B.V.

Herengracht 595 1017 CE Amsterdam The Netherlands

# ISSUER AND GUARANTOR

#### **BNP Paribas**

16 boulevard des Italiens 75009 Paris France

# **AGENTS**

**BNP Paribas Securities Services** 

**in Amsterdam** Herengracht 595 1017 CE

Amsterdam
The Netherlands

**BNP Paribas Securities Services** 

3 rue d'Antin 75002 Paris France **BNP Paribas Arbitrage S.N.C.** 

160-162 boulevard MacDonald 75019 Paris France

#### **LEGAL ADVISER**

To the Issuers and the Guarantor as to French Law

Allen & Overy LLP

52, avenue Hoche CS 90005 75379 Paris France

## First Supplement dated 18 August 2016

# to the Warrant and Certificate Programme Base Prospectus dated 5 July 2016



### BNP Paribas Arbitrage Issuance B.V.

(incorporated in The Netherlands)
(as Issuer)

#### **BNP Paribas**

(incorporated in France)
(as Issuer and Guarantor)

# Warrant and Certificate Programme

This first supplement (the "**First Supplement**") is supplemental to, and should be read in conjunction with the base prospectus dated 5 July 2016 (the "**Base Prospectus**") in relation to the Warrant and Certificate Programme (the "**Programme**") of BNP Paribas Arbitrage Issuance B.V. ("**BNPP B.V.**") and BNP Paribas ("**BNPP**").

The Base Prospectus constitutes a base prospectus for the purposes of Article 5.4 of Directive 2003/71/EC of 4 November 2003 (as amended, including by Directive 2010/73/EU) (the "**Prospectus Directive**") to the extent that such amendments have been implemented in a relevant Member State of the European Economic Area. The Authority for the Financial Markets ("**AFM**") in the Netherlands approved the Base Prospectus on 5 July 2016. Application has been made to the AFM for approval of this First Supplement in its capacity as competent authority. The AFM approved the First Supplement on 18 August 2016.

Each of BNPP (in respect of itself and BNPP B.V.) and BNPP B.V. (in respect of itself) accepts responsibility for the information contained in this First Supplement, the information contained herein is in accordance with the facts and does not omit anything likely to affect the import of such information.

Unless the context otherwise requires, terms defined in the Base Prospectus shall have the same meanings when used in this First Supplement.

To the extent that there is any inconsistency between (i) any statement in this First Supplement and (ii) any statement in, or incorporated by reference in, the Base Prospectus, the statement referred to in (i) above will prevail.

This First Supplement is available via BNPP's websites: (www.produitsdebourse.bnpparibas.fr; www.bnpparibasmarkets.be; www.bnpparibasmarkets.nl).

This First Supplement has been prepared in accordance with Article 16.1 of the Prospectus Directive, for the purposes of giving information which amends or is additional to the information already contained in the Base Prospectus.

This First Supplement has been prepared for the purposes of:

- (A) incorporating by reference the *Actualisation du Document de référence 2015 et rapport financier semestriel déposée auprès de l'AMF le 1<sup>er</sup> août 2016* (in English) in the section "Documents incorporated by reference";
- (B) amending the "Summary in relation to this Base Prospectus"; and
- (C) amending the "General Information" section.

The incorporation by reference referred to in (A) above has been made to update the BNPP disclosure. The amendments referred to in (B) and (C) above have also been made to reflect the updated disclosure referred to in (A) above.

In accordance with Article 16.2 of the Prospectus Directive, in the case of an offer of Securities to the public, investors who, before this First Supplement is published, have already agreed to purchase or subscribe for Securities issued under the Programme by BNPP or BNPP B.V. have the right, exercisable before the end of the period of two (2) working days beginning with the working day after the date of publication of this First Supplement to withdraw their acceptances. This right to withdraw shall expire by close of business on 22 August 2016.

# TABLE OF CONTENTS

	Page
AMENDMENTS TO THE SUMMARY IN RELATION TO THE BASE PROSPECTUS	4
AMENDMENTS TO DOCUMENTS INCORPORATED BY REFERENCE	8
AMENDMENTS TO THE GENERAL INFORMATION SECTION	13
RESPONSIBILITY STATEMENT	15

### AMENDMENTS TO THE SUMMARY IN RELATION TO THE BASE PROSPECTUS

The section "SUMMARY IN RELATION TO THIS BASE PROSPECTUS" on pages 8 to 53 of the Base Prospectus is amended as follows:

(a) Element B.12 is amended by the deletion of the table entitled "Comparative Interim Financial Data – In millions of EUR" under the heading "In relation to BNPP:" and immediately above the heading "Statements of no significant or material adverse change" and its replacement with the following:

	1H16	1H15
	(unaudited)	(unaudited)
Revenues	22,166	22,144
Cost of risk	(1,548)	(1,947)
Net income, Group share	4,374	4,203
	30/06/2016	31/12/2015
Common equity Tier 1 ratio (Basel 3 fully loaded, CRD4)	11.1%	10.9%
	30/06/2016 (unaudited)	31/12/2015 (audited)
Total consolidated balance sheet	2,171,989	1,994,193
Consolidated loans and receivables due from customers	693,304	682,497
Consolidated items due to customers	725,596	700,309
Shareholders' equity (Group share)	97,509	96,269

(b) In Element B.12, the first sentence of the paragraph under the sub-heading "*In relation to BNPP:*" under the heading "*Statements of no significant or material adverse change*" is deleted and replaced with the following:

"There has been no significant change in the financial or trading position of the BNPP Group since 30 June 2016 (being the end of the last financial period for which interim financial statements have been published)."

(c) Element B.13 is deleted in its entirety and replaced with the following:

<b>B.13</b>	Events impacting	Not applicable, as at the date of this Base Prospectus (in the case
	the Issuer's	of BNPP B.V.) and as at 18 August 2016 (in the case of BNPP)
	solvency	and to the best of the Issuers' knowledge, there have not been any
		recent events which are to a material extent relevant to the

evaluation of the Issuer's solvency since 31 December 2015 (in the case of BNPP B.V.) or 30 June 2016 (in the case of BNPP).

# Issue Specific Summary

[Not applicable, as at [insert in the case of BNPP B.V.: the date of this Base Prospectus]/[insert in the case of BNPP: 18 August 2016] and to the best of the Issuer's knowledge there have not been any recent events which are to a material extent relevant to the evaluation of the Issuer's solvency since [insert in the case of BNPP B.V.: 31 December 2015]/[insert in the case of BNPP: 30 June 2016]].[specify any recent events which are to a material extent relevant to the evaluation of the Issuer's solvency].

(d) In Element B.16, the paragraph under the heading "*In relation to BNPP*:" is deleted and replaced with the following:

"None of the existing shareholders controls, either directly or indirectly, BNPP. As at 30 June 2016, the main shareholders are Société Fédérale de Participations et d'Investissement ("**SFPI**") a *public-interest société anonyme* (public limited company) acting on behalf of the Belgian government holding 10.3% of the share capital, BlackRock Inc. holding 5.0% of the share capital and Grand Duchy of Luxembourg holding 1.0% of the share capital. To BNPP's knowledge, no shareholder other than SFPI owns more than 5% of its capital or voting rights."

(e) Element B.19/B.12 is amended by the deletion of the table entitled "Comparative Interim Financial Data – In millions of EUR" immediately above the heading "Statements of no significant or material adverse change" and its replacement with the following:

Comparative Interim Financial Data for the six-month period ended 30 June 2016 – I millions of EUR		
	1H16 (unaudited)	1H15 (unaudited)
Revenues	22,166	22,144
Cost of risk	(1,548)	(1,947)
Net income, Group share	4,374	4,203
	30/06/2016	31/12/2015
Common equity Tier 1 ratio (Basel 3 fully loaded, CRD4)	11.1%	10.9%
	30/06/2016 (unaudited)	31/12/2015 (audited)
Total consolidated balance sheet	2,171,989	1,994,193
Consolidated loans and receivables due from customers	693,304	682,497

Consolidated items due to customers	725,596	700,309
Shareholders' equity (Group share)	97,509	96,269

(f) In Element B.19/B.12 is amended by the deletion of the paragraphs under the heading "Statements of no significant or material adverse change" immediately above Element B.19/B.13 and their replacement with the following paragraphs:

"There has been no significant change in the financial or trading position of the BNPP Group since 30 June 2016 (being the end of the last financial period for which interim financial statements have been published). There has been no material adverse change in the prospects of BNPP or the BNPP Group since 31 December 2015 (being the end of the last financial period for which audited financial statements have been published).

# Issue Specific Summary

There has been no significant change in the financial or trading position of the BNPP Group since [30 June 2016 (being the end of the last financial period for which interim financial statements have been published)]. There has been no material adverse change in the prospects of BNPP or the BNPP Group since [31 December 2015 (being the end of the last financial period for which audited financial statements have been published)]."

(g) Element B.19/B.13 is deleted in its entirety and replaced with the following:

B.19/B. 13	Events impacting the Guarantor's solvency	Not applicable, as at 18 August 2016 and to the best of the Guarantor's knowledge, there have not been any recent events which are to a material extent relevant to the evaluation of the Guarantor's solvency since 30 June 2016.  **Issue Specific Summary**
		[Not applicable, as at 18 August 2016 and to the best of the Guarantor's knowledge there have not been any recent events which are to a material extent relevant to the evaluation of the Guarantor's solvency since [30 June 2016]].  [specify any recent events which are to a material extent relevant to the evaluation of the Guarantor's solvency.]

(h) Element B.19/B.16 is deleted in its entirety and replaced with the following:

B.19/B.16	Controlling	None of the existing shareholders controls, either directly or
	shareholders	indirectly, BNPP. As at 30 June 2016, the main shareholders are
		Société Fédérale de Participations et d'Investissement ("SFPI") a
		public-interest société anonyme (public limited company) acting on
		behalf of the Belgian government holding 10.3% of the share capital,
		BlackRock Inc. holding 5.0% of the share capital and Grand Duchy of
		Luxembourg holding 1.0% of the share capital. To BNPP's
		knowledge, no shareholder other than SFPI owns more than 5% of its

	*. 4
	capital or voting rights.
	capital of voting lights.

### AMENDMENTS TO DOCUMENTS INCORPORATED BY REFERENCE

On 1 August 2016, BNPP filed with the Autorité des marches financiers ("AMF") the Actualisation du Document de référence 2015 et rapport financier semestriel déposée auprès de l'AMF le 1<sup>er</sup> août 2016 including (i) the half year management report of BNPP and (ii) the unaudited financial information of BNPP as at and for the six-month period ended 30 June 2016 and the review report thereon.

The section "DOCUMENTS INCORPORATED BY REFERENCE" in the Base Prospectus is updated as follows:

- (a) the word "and" at the end of paragraph (d) is deleted;
- (b) the ";" at the end of paragraph (e) is deleted and replaced with "; and";
- (c) the following new paragraph (f) is added under paragraph (e):
  - "(f) the English translation of BNP Paribas' *Actualisation du Document de référence 2015 et rapport financier semestriel déposée auprès de l'AMF le 1<sup>er</sup> août 2016* (other than the sections entitled "Person responsible for the update of the Registration Document" and "Table of Concordance") (the "**Second Update to the BNPP 2015 Registration Document**");"
- (d) The table entitled "**BNP PARIBAS** Extracts of Annex XI of the European Regulation 809/2004/EC of 29 April 2004 in relation to BNP Paribas" is deleted in its entirety and replaced with the following:

BNP PARIBAS		
Extracts of Annex XI of the European Regulation 809/2004/EC of 29 April 2004		
3. Risk Factors		
3.1. Prominent disclosure of risk factors that may affect the Issuer's ability to fulfil its obligations under the securities	Pages 233 to 398 of the BNPP 2015 Registration Document	
to investors in a section headed "Risk Factors".	Pages 65, 66 to 71 of the First Update to the BNPP 2015 Registration Document	
	Pages 67 and 154 of the Second Update to the BNPP 2015 Registration Document	
4. Information about the Issuer		
4.1. History and development of the Issuer:	Pages 5 and 6 of the BNPP 2015 Registration Document	
4.1.1. The legal and commercial name of the Issuer;	Page 519 of the BNPP 2015 Registration Document	
4.1.2. The place of registration of the Issuer and its registration number;	Pages 519 and 538 (back cover) of the BNPP 2015 Registration Document	
4.1.3. The date of incorporation and the length of life of the Issuer, except where indefinite;	Page 519 of the BNPP 2015 Registration Document	
4.1.4.	Pages 519 and 538 (back cover) of the BNPP	
- the domicile and legal form of the Issuer,	2015 Registration Document	
- the legislation under which the Issuer operates,		

	T
- its country of incorporation, and	
<ul> <li>the address and telephone number of its registered office (or principal place of business if different from its registered office).</li> </ul>	
4.1.5. Any recent events particular to the Issuer which are to a material extent relevant to the evaluation of the Issuer's solvency.	Page 125 of the BNPP 2015 Registration Document
5. Business Overview	
5.1.1. A brief description of - the Issuer's principal activities stating,	Pages 6 to 15, 159 to 161 and 512 to 518 of the BNPP 2015 Registration Document
- the main categories of products sold and/or services performed.	Page 3 of the First Update to the BNPP 2015 Registration Document
periorinea	Page 3 of the Second Update to the BNPP 2015 Registration Document
5.1.2. An indication of any significant new products and/or activities.	Pages 6 to 15, 159 to 161 and 512 to 518 of the BNPP 2015 Registration Document
5.1.3. A brief description of the principal markets in which the Issuer competes.	Pages 6 to 15, 159 to 161 and 512 to 518 of the BNPP 2015 Registration Document
5.1.4. The basis for any statements in the registration document made by the Issuer regarding its competitive position.	Pages 6 to 15 and 106 to 116 of the BNPP 2015 Registration Document
6. Organisational Structure	
6.1. If the Issuer is part of a group, a brief description of the group and of the Issuer's position within it.	Page 4 of the BNPP 2015 Registration Document
	Page 3 of the First Update to the BNPP 2015 Registration Document
	Page 3 of the Second Update to the BNPP 2015 Registration Document
6.2. If the Issuer is dependent upon other entities within the group, this must be clearly stated together with an explanation of this dependence.	Page 510 of the BNPP 2015 Registration Document
8. Profit Forecasts or Estimates	

NA
NA
NA
Pages 30 to 45 and 101 of the BNPP 2015 Registration Document  Page 68 of the Second Update to the BNPP 2015 Registration Document

9.2. Administrative, Management, and Supervisory bodies conflicts of interests.	Pages 46 to 68 and 72 to 74 of the BNPP 2015 Registration Document
Potential conflicts of interests between any duties to the issuing entity of the persons referred to in item 9.1 and their private interests and or other duties must be clearly stated.	
In the event that there are no such conflicts, make a statement to that effect.	
10. Major Shareholders	
10.1. To the extent known to the Issuer, state whether the Issuer is directly or indirectly owned or controlled and by whom, and describe the nature of such control, and describe the measures in place to ensure that such control is not abused.	Pages 16 and 17 of the BNPP 2015 Registration Document  Page 164 of the Second Update to the BNPP 2015 Registration Document
10.2. A description of any arrangements, known to the Issuer, the operation of which may at a subsequent date result in a change in control of the Issuer.	Page 17 of the BNPP 2015 Registration Document
11. Financial Information concerning the Issuer's assets a and losses	and liabilities, financial position and profits
11.1. Historical Financial Information	Pages 4, 21, 103 to 128, 132 to 232, 400 to 438
Audited historical financial information covering the latest 2 financial years (or such shorter period that the issuer has been in operation), and the audit report in respect of each year.	of the BNPP 2015 Registration Document  Pages 4, 138 to 242, 384 to 422 of the BNPP 2014 Registration Document
11.2. Financial statements	Pages 132 to 230, 400 to 431 of the BNPP 2015 Registration Document
If the issuer prepares both own and consolidated financial statements, include at least the consolidated financial statements in the registration document.	Pages 138 to 240, 384 to 415 of the BNPP 2014 Registration Document
11.3. Auditing of historical annual financial information	
11.3.1. A statement that the historical financial information has been audited. If audit reports on the historical financial	Pages 231 to 232 and 437 to 438 of the BNPP 2015 Registration Document
information have been refused by the statutory auditors or if they contain qualifications or disclaimers, such refusal or such qualifications or disclaimers must be reproduced in full and the reasons given.	Pages 241 to 242 and 421 to 422 of the BNPP 2014 Registration Document
11.3.2. An indication of other information in the registration document which has been audited by the	Pages 99 to 100 and 524 to 526 of the BNPP 2015 Registration Document
auditors.	Pages 102 to 103 and 492 to 494 of the BNPP 2014 Registration Document
11.4. Age of latest financial information	
11.4.1. The last year of audited financial information may not be older than 18 months from the date of the registration document.	Pages 132 and 399 of the BNPP 2015 Registration Document
registration document.	Pages 138 and 383 of the BNPP 2014 Registration Document
11.5. Interim and other financial information	

	1
11.5.1. If the issuer has published quarterly or half yearly financial information since the date of its last audited financial statements, these must be included in the registration document. If the quarterly or half yearly financial information has been reviewed or audited the audit or review report must also be included. If the quarterly or half yearly financial information is unaudited or has not been reviewed state that fact.	Pages 4 to 64 of the First Update to the BNPP 2015 Registration Document  Pages 69 to 153 of the Second Update to the BNPP 2015 Registration Document
11.6. Legal and arbitration proceedings	Page 158, page 211 to 212 and 411 of the BNPP 2015 Registration Document
	Page 87 of the First Update to the BNPP 2015 Registration Document
	Pages 140 to 141 of the Second Update to the BNPP 2015 Registration Document

(e) The second paragraph below the table entitled "BNP PARIBAS ARBITRAGE ISSUANCE B.V. - Extract of the Annex IV of the European Regulation 809/2004/EC" is deleted in its entirety and replaced with the following:

"Each of the documents incorporated by reference in (b) to (f) above will only be made available by the relevant Issuer or the Guarantor (if applicable) to which such document relates."

#### AMENDMENTS TO THE GENERAL INFORMATION SECTION

The section "GENERAL INFORMATION" on pages 397 to 402 of the Base Prospectus is amended as follows:

- (a) The paragraphs under the heading "**4. Documents Available**" on pages 397 to 398 of the Base Prospectus are amended as follows:
  - (i) the word "and" at the end of sub-paragraph (x) is deleted;
  - (ii) the "." at the end of sub-paragraph (xi) is deleted and replaced with "; and";
  - (iii) the following new sub-paragraph (xii) is added under sub-paragraph (xi):
    - "(xii) the Second Update to the BNPP 2015 Registration Document."; and
  - (iv) the last paragraph is deleted in its entirety and replaced with the following:

"In the case of (i), (ii), (iv), (vi) to (viii) and (xii), the documents are also available via BNPP's website: www.invest.bnpparibas.com. In addition, copies of this Base Prospectus and any documents incorporated by reference in this Base Prospectus are available via BNPP's websites (www.produitsdebourse.bnpparibas.fr; www.bnpparibasmarkets.be; www.bnpparibasmarkets.nl). In addition, the constitutional documents of BNPP B.V., the Agency Agreement (as amended or supplemented from time to time), the Guarantee and the documents listed at (iii), (v) and (x) above are available at the registered office of BNPP B.V. ";

(b) The first paragraph under the heading "6. Legal and Arbitration Proceedings" on page 398 of the Base Prospectus is deleted and replaced with the following:

"Save as disclosed on pages 158, 211, 212 and 411 of the BNPP 2015 Registration Document, page 87 of the First Update to the BNPP 2015 Registration Document and pages 140 to 141 of the Second Update to the BNPP 2015 Registration Document, there have been no governmental, legal or arbitration proceedings (including any such proceedings which are pending or threatened of which BNPP is aware), during the period covering at least the twelve (12) months prior to the date of this Base Prospectus which may have, or have had in the recent past, significant effects on BNPP and/or the Group's financial position or profitability.";

(c) The first paragraph under the heading "7. Significant Change" on page 399 of the Base Prospectus is deleted and replaced with the following:

"There has been no significant change in the financial or trading position of BNPP or the BNPP Group since 30 June 2016 (being the end of the last financial period for which interim financial statements have been published).";

(d) The table under the heading "**16. Capitalization of BNPP and the BNP Paribas Group**" on page 401 of the Base Prospectus is deleted and replaced with the following:

TABLE OF CAPITALIZATION AND MEDIUM-TO-LONG TERM INDEBTEDNESS					
Millions of Fores	BNP PARIBAS	BNP PARIBAS			
Millions of Euros	GROUP	GROUP			
	December 31, 2015	June 30, 2016			
	(audited)	(unaudited)			
Medium-and Long Term Debt of which					
unexpired term to maturity is more than one					
year					
Debt securities at fair value through profit					
or lost	34,889	34,090			

		T
Other debt securities	65,756	61,725
Subordinated debt	12,070	14,956
Total Medium and Long-Term		==.
Debt	112,715	110,771
Shareholders' Equity and Equivalents		
Issued Capital	2,493	2,493
Additional paid-in		
capital	24,404	24,510
Preferred shares and equivalent		
instruments	7,855	7,969
Retained earnings	51,906	53,563
Unrealised or deferred gains and losses		
attributable to shareholders	6,736	7,043
Undated participating subordinated notes	222	222
Undated Subordinated		
FRNs	1,811	1,808
Total Shareholders' Equity and		
Equivalents	95,427	97,608
Minority	_	
Interest	3,719	3,876
TO A DO WAY OF THE PARTY OF		
Total Capitalization and Medium-to-	211 071	212 255
Long Term Indebtedness	211,861	212,255

(e) a new paragraph "18. Events impacting the solvency of BNPP" is added immediately below the paragraph under the heading "17. Yield" on page 402 of the Base Prospectus as follows:

# "18. Events impacting the solvency of BNPP

To the best of BNPP's knowledge, there have not been any recent events which are to a material extent relevant to the evaluation of BNPP's solvency since 30 June 2016."

## RESPONSIBILITY STATEMENT

Each of BNPP B.V. (in respect of itself) and BNPP (in respect of itself and BNPP B.V.) accepts responsibility for the information contained in this First Supplement. To the best of the knowledge of each of BNPP B.V. and BNPP (who have taken all reasonable care to ensure that such is the case), the information contained herein is in accordance with the facts and does not omit anything likely to affect the import of such information.

Information contained in this First Supplement which is sourced from a third party has been accurately reproduced and, as far as the Issuer is aware and is able to ascertain from information published by the relevant third party, no facts have been omitted which would render the reproduced information inaccurate or misleading. The Issuer has also identified the source(s) of such information.

## Second Supplement dated 7 October 2016

## to the Warrant and Certificate Programme Base Prospectus dated 5 July 2016



## BNP Paribas Arbitrage Issuance B.V.

(incorporated in The Netherlands)
(as Issuer)

#### **BNP Paribas**

(incorporated in France)
(as Issuer and Guarantor)

## **Warrant and Certificate Programme**

This second supplement (the "**Second Supplement**") is supplemental to, and should be read in conjunction with the base prospectus dated 5 July 2016 (the "**Base Prospectus**") and the first supplement to the Base Prospectus dated 18 August 2016 (the "**First Supplement**"), in each case, in relation to the Warrant and Certificate Programme (the "**Programme**") of BNP Paribas Arbitrage Issuance B.V. ("**BNPP B.V.**") and BNP Paribas ("**BNPP**").

The Base Prospectus constitutes a base prospectus for the purposes of Article 5.4 of Directive 2003/71/EC of 4 November 2003 (as amended) (the "**Prospectus Directive**") to the extent that such amendments have been implemented in a relevant Member State of the European Economic Area. The Authority for the Financial Markets ("**AFM**") in the Netherlands approved the Base Prospectus on 5 July 2016 and the First Supplement on 18 August 2016. Application has been made to the AFM for approval of this Second Supplement in its capacity as competent authority. The AFM approved the Second Supplement on 7 October 2016.

Each of BNPP (in respect of itself and BNPP B.V.) and BNPP B.V. (in respect of itself) accepts responsibility for the information contained in this Second Supplement, the information contained herein is in accordance with the facts and does not omit anything likely to affect the import of such information.

Unless the context otherwise requires, terms defined in the Base Prospectus, as amended by the First Supplement, shall have the same meanings when used in this Second Supplement.

To the extent that there is any inconsistency between (i) any statement in this Second Supplement and (ii) any statement in, or incorporated by reference in, the Base Prospectus, as amended by the First Supplement, the statement referred to in (i) above will prevail.

References in this Second Supplement to paragraphs of the Base Prospectus are to the Base Prospectus as amended by the First Supplement. References in this Second Supplement to page numbers in the Base Prospectus are to the page numbers in the Base Prospectus without taking into account any amendments made in the First Supplement.

This Second Supplement is available via BNPP's websites: (www.produitsdebourse.bnpparibas.fr; www.bnpparibasmarkets.be; www.bnpparibasmarkets.nl).

This Second Supplement has been prepared in accordance with Article 16.1 of the Prospectus Directive, for the purposes of giving information which amends or is additional to the information already contained in the Base Prospectus.

This Second Supplement has been prepared for the purposes of:

- (A) incorporating by reference BNPP B.V.'s interim financial statements for the six-month period ended 30 June 2016:
- (B) amending the "Summary in relation to this Base Prospectus" section;
- (C) amending the "Documents incorporated by reference." section;
- (D) amending the "Form of Final Terms" section;
- (E) amending the "Description of BNPP Indices" section;
- (F) amending the "Description of BNPP B.V." section; and
- (G) amending the "General Information" section.

The incorporation by reference referred to in (A) above has been made to update the BNPP B.V. disclosure. The amendments referred to in (B), (C), (F) and (G) above have been made to reflect the updated disclosure in respect of BNPP B.V. referred to in (A) above. The amendment referred to in (D) above has been made to enable the relevant Issuer to disclose additional U.S. Federal income tax considerations. The amendments referred to in (E) above have been made to correct disclosure in respect of four BNPP Indices.

In accordance with Article 16.2 of the Prospectus Directive, in the case of an offer of Securities to the public, investors who, before this Second Supplement is published, have already agreed to purchase or subscribe for Securities issued under the Programme by BNPP or BNPP B.V. have the right, exercisable before the end of the period of two (2) working days beginning with the working day after the date of publication of this Second Supplement to withdraw their acceptances. This right to withdraw shall expire by close of business on 11 October 2016.

# TABLE OF CONTENTS

	Page
AMENDMENTS TO THE SUMMARY IN RELATION TO THE BASE PROSPECTUS	4
AMENDMENTS TO DOCUMENTS INCORPORATED BY REFERENCE	6
AMENDMENTS TO THE FORM OF FINAL TERMS	8
AMENDMENTS TO THE DESCRIPTION OF BNPP INDICES	9
AMENDMENTS TO THE DESCRIPTION OF BNPP B.V	10
AMENDMENTS TO THE GENERAL INFORMATION SECTION	12
RESPONSIBILITY STATEMENT	13

## AMENDMENTS TO THE SUMMARY IN RELATION TO THE BASE PROSPECTUS

The section "SUMMARY IN RELATION TO THIS BASE PROSPECTUS" on pages 8 to 53 of the Base Prospectus is amended as follows:

- (a) In Element B.4b, the penultimate sentence in the paragraph under the sub-heading "*In respect of BNPP B.V.*" is deleted in its entirety and replaced with the following:
  - "The securities are hedged by acquiring hedging instruments and/or collateral from BNP Paribas and BNP Paribas entities as described in Element D.2 below."
- (b) In Element B.5, the number "75" in the paragraph below the sub-heading "*In respect of BNPP*" is deleted and replaced with the number "74";
- (c) In Element B.12, the following new table in relation to BNPP B.V. is inserted immediately above the sub-heading "*In relation to BNPP*:" and immediately below the table in relation to BNPP B.V. entitled "Comparative Annual Financial Data in EUR":

Comparative Interim Financial Data for the six-month period ended 30 June 2016 – In EUR					
	30/06/2016 (unaudited)	30/06/2015 (unaudited)			
Revenues	183,330	158,063			
Net Income, Group Share	12,506	10,233			
	30/06/2016 (unaudited)	31/12/2015 (audited)			
Total balance sheet	49,514,864,240	43,042,575,328			
Shareholders' equity (Group share)	477,498	464,992			

(d) In Element B.12, the paragraph under the sub-heading "*In relation to BNPP B.V.:*" under the heading "*Statements of no significant or material adverse change*" is deleted and replaced with the following:

"There has been no significant change in the financial or trading position of BNPP B.V. since 30 June 2016. There has been no material adverse change in the prospects of BNPP B.V. since 31 December 2015."

(e) Element B.13 is deleted in its entirety and replaced with the following:

B.13	Events impacting the Issuer's solvency	Not applicable, as at 7 October 2016 (in the case of BNPP B.V.) and as at 18 August 2016 (in the case of BNPP) and to the best of the Issuers' knowledge, there have not been any recent events which are to a material extent relevant to the evaluation of the
		Issuer's solvency since 30 June 2016.  Issue Specific Summary

	[Not applicable, as at [insert in the case of BNPP B.V.: 7 October 2016]/[insert in the case of BNPP: 18 August 2016] and to the best of the Issuer's knowledge there have not been any recent events which are to a material extent relevant to the evaluation of the Issuer's solvency since 30 June 2016].[specify any recent events which are to a material extent relevant to the evaluation of the
	Issuer's solvency].

(f) In Element B.14, the final sentence in the paragraph under the sub-heading "*In relation to BNPP B.V.*:" is deleted in its entirety and replaced with the following:

"The securities are hedged by acquiring hedging instruments and/or collateral from BNP Paribas and BNP Paribas entities as described in Element D.2 below."

(g) In Element B.19/B.5, the number "75" is deleted and replaced with the number "74";

#### AMENDMENTS TO DOCUMENTS INCORPORATED BY REFERENCE

BNPP B.V.'s unaudited interim financial statements for the six-month period ended 30 June 2016 (including the review report thereon issued by Mazars Paardekooper Hoffman Accountants N.V. represented by J.C. van Oldenbeek) have been filed with the AMF on 21 September 2016 for the purposes of the Prospectus Directive and, by virtue of this Second Supplement are incorporated in, and form part of, the Base Prospectus.

The section "DOCUMENTS INCORPORATED BY REFERENCE" in the Base Prospectus is updated as follows:

- (a) the word "and" at the end of paragraph (e) is deleted;
- (b) the ";" at the end of paragraph (f) is deleted and replaced with "; and";
- (c) the following new paragraph (g) is added under paragraph (f):
  - "(g) the unaudited interim financial statements for the six-month period ended 30 June 2016 of BNPP B.V. (including the review report thereon issued by Mazars Paardekooper Hoffman Accountants N.V. represented by J.C. Van Oldenbeek) (the "BNPP B.V. 2016 Interim Financial Statements"),";
- (d) The table entitled "BNP PARIBAS ARBITRAGE ISSUANCE B.V. Extract of the Annex IV of the European Regulation 809/2004/EC" is deleted in its entirety and replaced with the following:

	BNP PARIBAS ARBITRAGE ISSUANCE B.V.					
	Extract of the Annex IV of the European Regulation 809/2004/EC					
13.	Financial information concerning the Issuer's assets and liabilities, financial position and profits and losses					
13.1	Historical Financial Information	Pages 5-16 of the 2014 BNPP B.V. Annual Report				
		Pages 5-16 of the 2015 BNPP B.V. Annual Report				
13.3	Auditing of historical annual financial information					
13.3.1	A statement that the historical financial information has been audited.	Pages 18-22 of the 2014 BNPP B.V. Annual Report				
		Pages 18-21 of the 2015 BNPP B.V. Annual Report				
13.3.2	An indication of other information in the registration document which has been audited by the auditors.	N/A				
13.3.3	Where financial data in the registration document is not extracted from the issuer's audited financial statements state the source of	N/A				

	the data and state that the data is un-audited.	
13.4	Age of latest financial information	
13.4.1	The last year of audited financial information may not be older than 18 months from the date of the registration document.	Pages 5-8 of the 2015 BNPP B.V. Annual Report
13.5	Interim and other financial information	
13.5.1	If the issuer has published quarterly or half yearly financial information since the date of its last audited financial statements, these must be included in the registration document.	Pages 5-18 of the BNPP B.V. 2016 Interim Financial Statements
13.5.2	If the registration document is dated more than nine months after the end of the last audited financial year, it must contain interim financial information, covering at least the first six months of the financial year. If the interim financial information is un-audited state that fact.	N/A

(e) The second paragraph below the table entitled "BNP PARIBAS ARBITRAGE ISSUANCE B.V. - Extract of the Annex IV of the European Regulation 809/2004/EC" is deleted in its entirety and replaced with the following:

"Each of the documents incorporated by reference in (b) to (g) above will only be made available by the relevant Issuer or the Guarantor (if applicable) to which such document relates."

## AMENDMENTS TO THE FORM OF FINAL TERMS

The Form of Final Terms on pages 94 to 125 of the Base Prospectus is amended as follows:

- (a) The following new paragraph "37. Additional U.S. Federal income tax considerations:" is inserted immediately below the paragraph entitled "36. Non-exempt Offer:":
- [37. Additional U.S. Federal income tax considerations:

[insert details]/[Not applicable]/[The Securities are [not] Specified Securities for purposes of Section 871(m) of the U.S. Internal Revenue Code of 1986.] (The Securities will not be Specified Securities if they (i) are issued prior to 1 January 2017 or (ii) do not reference any U.S. equity or any index that contains any component U.S. equity or otherwise provide direct or indirect exposure to U.S. equities. If the Securities are issued on or after 1 January 2017 and reference a U.S. equity or an index that contains a component U.S. equity or otherwise provide direct or indirect exposure to U.S. equities, further analysis would be required.)]

## AMENDMENTS TO THE DESCRIPTION OF BNPP INDICES

In relation to the amendments to the rows in the table under the heading "2. Thematic Mutual Fund Indices" starting on page 317 of the Base Prospectus set out in this section: (i) text which, by virtue of this Second Supplement is added thereto is shown underlined, (ii) text which, by virtue of this Second Supplement is deleted therefrom is shown with a line drawn through the middle of the deleted text.

The section "Description of BNPP Indices" on pages 312 to 364 of the Base Prospectus is amended as follows:

(a) the following rows under the heading "2. Thematic Mutual Fund Indices" starting on page 706 are amended as follows:

BNP Paribas MSB - Income Fund Star Series 2 Index (EUR)	EUR	TR	Income Funds	0%	100% <del>150%</del>	5%	BNPI2CMB
BNP Paribas MSB – MultiStrat Fund Stars Index (EUR)	EUR	TR	Mutual Fund	0%	100% <del>150%</del>	4%	BNPIMSFB
BNP Paribas MSB - Allocation Fund Stars Index (EUR)	EUR	TR	Star managers	0%	100% <del>150%</del>	5%	BNPIA <u>F</u> S <b>F</b> B
BNP Paribas MSB — Newcits Fund Stars 3 Index (EUR)	EUR	TR	Newcits Funds	0%	100% <del>150%</del>	3.5%	BNPIN3FB

## AMENDMENTS TO THE DESCRIPTION OF BNPP B.V.

The section "Description of BNPP B.V." on pages 368 to 372 of the Base Prospectus is amended as follows:

(a) The information under the heading "11.2 Selected interim financial information" is deleted in its entirety and replaced with the following:

# **"BALANCE SHEET IN SUMMARY** (before appropriation of the net result)

	30.06.2016	31.12.2015
	(unaudited)	(audited)
	EUR	EUR
Financial fixed assets	32,209,558,049	30,238,524,334
Current assets	17,305,306,191	12,804,050,994
TOTAL ASSETS	49,514,864,240	43,042,575,328
Shareholder's equity	477,498	464,992
Long term liabilities	32,209,558,049	30,238,524,334
Current liabilities	17,304,828,693	12,803,586,002
TOTAL EQUITY AND LIABILITIES	49,514,864,240	43,042,575,328
PROFIT AND LOSS ACCOUNT in summary		
	01.01.2016 to	01.01.2015 to
	30.06.2016	30.06.2015
	(unaudited)	(unaudited)
	EUR	EUR
Income including interest received	183,330	158,063
Costs, including interest paid and the tax charge	(166,663)	(143,694)
Profit after taxation	12,506	10,233
CASH FLOW STATEMENT in summary		
	01.01.2016 to	01.01.2015
	30.06.2016	to
		30.06.2015

	(unaudited)	(unaudited)	
	EUR	EUR	
Cash flow from operating activities	(4,819)	(566,626)	
Cash flow from financing activities	0	0	
Increase/Decrease cash at banks	(4,819)	(566,626)	
Cash at bank at 30 June	71.193	85,827"	

#### AMENDMENTS TO THE GENERAL INFORMATION SECTION

The section "GENERAL INFORMATION" on pages 397 to 402 of the Base Prospectus is amended as follows:

- (a) The paragraphs under the heading "**4. Documents Available**" on pages 397 to 398 of the Base Prospectus are amended as follows:
  - (i) the word "and" at the end of sub-paragraph (xi) is deleted;
  - (ii) the "." at the end of sub-paragraph (xii) is deleted and replaced with "; and";
  - (iii) the following new sub-paragraph (xiii) is added under sub-paragraph (xii):
    - "(xiii) the BNPP B.V. 2016 Interim Financial Statements."; and
  - (iv) the last paragraph is deleted in its entirety and replaced with the following:

"In the case of (i), (ii), (iv), (vi) to (viii) and (xii), the documents are also available via BNPP's website: www.invest.bnpparibas.com. In addition, copies of this Base Prospectus and any documents incorporated by reference in this Base Prospectus are available via BNPP's websites (www.produitsdebourse.bnpparibas.fr; www.bnpparibasmarkets.be; www.bnpparibasmarkets.nl). In addition, the constitutional documents of BNPP B.V., the Agency Agreement (as amended or supplemented from time to time), the Guarantee and the documents listed at (iii), (v), (x) and (xiii) above are available at the registered office of BNPP B.V.";

(b) The second paragraph under the heading "7. Significant Change" on page 399 of the Base Prospectus is deleted and replaced with the following:

"There has been no significant change in the financial or trading position of BNPP B.V. since 30 June 2016 (being the end of the last financial period for which interim financial statements have been published).";

## RESPONSIBILITY STATEMENT

Each of BNPP B.V. (in respect of itself) and BNPP (in respect of itself and BNPP B.V.) accepts responsibility for the information contained in this Second Supplement. To the best of the knowledge of each of BNPP B.V. and BNPP (who have taken all reasonable care to ensure that such is the case), the information contained herein is in accordance with the facts and does not omit anything likely to affect the import of such information.

Information contained in this Second Supplement which is sourced from a third party has been accurately reproduced and, as far as the Issuer is aware and is able to ascertain from information published by the relevant third party, no facts have been omitted which would render the reproduced information inaccurate or misleading. The Issuer has also identified the source(s) of such information.

## Third Supplement dated 18 November 2016

## to the Warrant and Certificate Programme Base Prospectus dated 5 July 2016



## BNP Paribas Arbitrage Issuance B.V.

(incorporated in The Netherlands)
(as Issuer)

#### **BNP Paribas**

(incorporated in France)
(as Issuer and Guarantor)

## **Warrant and Certificate Programme**

This third supplement (the "Third Supplement") is supplemental to, and should be read in conjunction with the base prospectus dated 5 July 2016 (the "Base Prospectus"), the first supplement to the Base Prospectus dated 18 August 2016 (the "First Supplement") and the second supplement to the Base Prospectus dated 7 October 2016 (the "Second Supplement" and, together with the First Supplement, the "Previous Supplements"), in each case, in relation to the Warrant and Certificate Programme (the "Programme") of BNP Paribas Arbitrage Issuance B.V. ("BNPP B.V.") and BNP Paribas ("BNPP").

The Base Prospectus constitutes a base prospectus for the purposes of Article 5.4 of Directive 2003/71/EC of 4 November 2003 (as amended) (the "**Prospectus Directive**") to the extent that such amendments have been implemented in a relevant Member State of the European Economic Area. The Authority for the Financial Markets ("**AFM**") in the Netherlands approved the Base Prospectus on 5 July 2016, the First Supplement on 18 August 2016 and the Second Supplement on 7 October 2016. Application has been made to the AFM for approval of this Third Supplement in its capacity as competent authority. The AFM approved the Third Supplement on 18 November 2016.

Each of BNPP (in respect of itself and BNPP B.V.) and BNPP B.V. (in respect of itself) accepts responsibility for the information contained in this Third Supplement, the information contained herein is in accordance with the facts and does not omit anything likely to affect the import of such information.

Unless the context otherwise requires, terms defined in the Base Prospectus, as amended by the Previous Supplements, shall have the same meanings when used in this Third Supplement.

To the extent that there is any inconsistency between (i) any statement in this Third Supplement and (ii) any statement in, or incorporated by reference in, the Base Prospectus, as amended by the Previous Supplements, the statement referred to in (i) above will prevail.

References in this Third Supplement to paragraphs of the Base Prospectus are to the Base Prospectus as amended by the Previous Supplements. References in this Third Supplement to page numbers in the Base Prospectus are to the page numbers in the Base Prospectus without taking into account any amendments made in the Previous Supplements.

This Third Supplement is available via BNPP's websites: (www.produitsdebourse.bnpparibas.fr; www.bnpparibasmarkets.be; www.bnpparibasmarkets.nl).

This Third Supplement has been prepared in accordance with Article 16.1 of the Prospectus Directive, for the purposes of giving information which amends or is additional to the information already contained in the Base Prospectus.

This Third Supplement has been prepared for the purposes of:

- (A) incorporating by reference the BNPP *Troisième actualisation du Document de référence 2015 déposée auprès de l'AMF le 28 octobre 2016* (in English);
- (B) amending the "Summary in relation to this Base Prospectus" section;
- (C) amending the "Documents incorporated by reference" section; and
- (D) amending the "General Information" section.

The incorporation by reference referred to in (A) above has been made to update the BNPP disclosure. The amendments referred to in (B), (C) and (D) above have been made to reflect the updated disclosure in respect of BNPP referred to in (A) above. The amendments referred to in (B) above have also been made to correct the description of the status of the BNPP Guarantee and the status of Securities issued by the relevant Issuer.

In accordance with Article 16.2 of the Prospectus Directive, in the case of an offer of Securities to the public, investors who, before this Third Supplement is published, have already agreed to purchase or subscribe for Securities issued under the Programme by BNPP or BNPP B.V. have the right, exercisable before the end of the period of two (2) working days beginning with the working day after the date of publication of this Third Supplement to withdraw their acceptances. This right to withdraw shall expire by close of business on 22 November 2016.

# TABLE OF CONTENTS

	Page
AMENDMENTS TO THE SUMMARY IN RELATION TO THE BASE PROSPECTUS	4
AMENDMENTS TO DOCUMENTS INCORPORATED BY REFERENCE	7
AMENDMENTS TO THE GENERAL INFORMATION SECTION	12
RESPONSIBILITY STATEMENT	14

## AMENDMENTS TO THE SUMMARY IN RELATION TO THE BASE PROSPECTUS

The section "SUMMARY IN RELATION TO THIS BASE PROSPECTUS" on pages 8 to 53 of the Base Prospectus is amended as follows:

(a) In Element B.12, the following new table is inserted under the heading "In relation to BNPP:" immediately below the table entitled "Comparative Interim Financial Data for the six-month period ended 30 June 2016 – In million of EUR" and immediately above the heading "Statements of no significant or material adverse change":

Comparative Interim Financial Data for the nine-month period ended 30 September $2016-In$ millions of EUR		
	9M16	9M15
	(unaudited)	(unaudited)
Revenues	32,755	32,489
Cost of risk	(2,312)	(2,829)
Net Income, Group Share	6,260	6,029
	30/09/2016	31/12/2015
Common equity Tier 1 ratio (Basel 3 fully loaded, CRD4)	11.4%	10.9%
	30/09/2016	31/12/2015
	(unaudited)	(audited)
Total consolidated balance sheet	2,173,877	1,994,193
Consolidated loans and receivables due from customers	690,082	682,497
Consolidated items due to customers	741,897	700,309
Shareholders' equity (Group Share)	98,711	96,269

(b) Element B.13 is deleted in its entirety and replaced with the following:

B.13	Events impacting the Issuer's solvency	Not applicable, as at 7 October 2016 (in the case of BNPP B.V.) and as at 18 November 2016 (in the case of BNPP) and to the best of the Issuers' knowledge, there have not been any recent events which are to a material extent relevant to the evaluation of the Issuer's solvency since 30 June 2016.
		Issue Specific Summary
		[Not applicable, as at [insert in the case of BNPP B.V.: 7 October 2016]/[insert in the case of BNPP: 18 November 2016] and to the

best of the Issuer's knowledge there have not been any recent
events which are to a material extent relevant to the evaluation of
the Issuer's solvency since 30 June 2016].[specify any recent
events which are to a material extent relevant to the evaluation of
the Issuer's solvency].

(c) In Element B.18, the following third paragraph under the heading "*In relation to BNPP B.V.:*" and immediately above the heading "*In relation to BNPP*":

"The obligations under the Guarantee are direct unconditional, unsecured and unsubordinated obligations of BNPP and rank and will rank *pari passu* among themselves and at least *pari passu* with all other direct, unconditional, unsecured and unsubordinated indebtedness of BNPP (save for statutorily preferred exceptions)."

is deleted in its entirety and replaced with the following:

"The obligations under the Guarantee are unsubordinated and unsecured obligations of BNPP and will rank *pari passu* with all its other present and future unsubordinated and unsecured obligations subject to such exceptions as may from time to time be mandatory under French law."

(d) In Element B.19/B.12, the following new table is inserted immediately below the table entitled "Comparative Interim Financial Data for the six-month period ended 30 June 2016 – In million of EUR" and immediately above the heading "Statements of no significant or material adverse change":

Comparative Interim Financial Data for the nine-month period ended 30 September $2016-1$ millions of EUR		
	9M16 (unaudited)	9M15 (unaudited)
Revenues	32,755	32,489
Cost of risk	(2,312)	(2,829)
Net Income, Group Share	6,260	6,029
	30/09/2016	31/12/2015
Common equity Tier 1 ratio (Basel 3 fully loaded, CRD4)	11.4%	10.9%
	30/09/2016 (unaudited)	31/12/2015 (audited)
Total consolidated balance sheet	2,173,877	1,994,193
Consolidated loans and receivables due from customers	690,082	682,497
Consolidated items due to customers	741,897	700,309

Shareholders' equity (Group Share)	98,711	96,269
------------------------------------	--------	--------

(e) Element B.19/B.13 is deleted in its entirety and replaced with the following:

B.19/B. 13	Events impacting the Guarantor's solvency	Not applicable, as at 18 November 2016 and to the best of the Guarantor's' knowledge, there have not been any recent events which are to a material extent relevant to the evaluation of the Guarantor's solvency since 30 June 2016.
		Issue Specific Summary
		[Not applicable, as at 18 November 2016 and to the best of the Guarantor's knowledge there have not been any recent events which are to a material extent relevant to the evaluation of the Guarantor's solvency since [30 June 2016]].
		[specify any recent events which are to a material extent relevant to the evaluation of the Guarantor's solvency].

## (f) In Element C.8:

i. the following paragraph under the heading "Status" and immediately above the heading "Taxation":

"The Securities constitute direct, unconditional, unsecured and unsubordinated obligations of the Issuer and rank and will rank *pari passu* among themselves and at least *pari passu* with all other direct, unconditional, unsecured and unsubordinated indebtedness of the Issuer (save for statutorily preferred exceptions)."

is deleted in its entirety and replaced with the following:

"The Securities constitute unsubordinated and unsecured obligations of the Issuer and rank *pari passu* among themselves."

ii. the following paragraph under the heading "*Status*" under the heading "*Issue Specific Summary*" and immediately above the heading "*Taxation*":

"The [Warrants/Certificates] constitute direct, unconditional, unsecured and unsubordinated obligations of the Issuer and rank and will rank *pari passu* among themselves and at least *pari passu* with all other direct, unconditional, unsecured and unsubordinated indebtedness of the Issuer (save for statutorily preferred exceptions)."

is deleted in its entirety and replaced with the following:

"The Securities constitute unsubordinated and unsecured obligations of the Issuer and rank *pari passu* among themselves."

## AMENDMENTS TO DOCUMENTS INCORPORATED BY REFERENCE

On 28 October 2016, BNPP filed with the AMF the *Troisième actualisation du Document de référence 2015 déposée auprès de l'AMF le 28 octobre 2016* including the unaudited financial information of BNPP as at and for the nine-month period ended 30 September 2016 and the review report thereon.

The section "DOCUMENTS INCORPORATED BY REFERENCE" in the Base Prospectus is updated as follows:

- (a) the word "and" at the end of paragraph (f) is deleted;
- (b) the ";" at the end of paragraph (g) is deleted and replaced with "; and";
- (c) the following new paragraph (h) is added under paragraph (g):
  - "(h) BNPP's *Troisième actualisation du Document de référence 2015 déposée auprès de l'AMF le 28 octobre 2016* (in English) (other than the sections entitled "Persons Responsible for the Update to the Registration Document", the "Table of Concordance" and any reference to a completion letter (*lettre de fin de travaux*) therein) with filing number 16-0126-A03 (the "**Third Update to the BNPP 2015 Registration Document**"),";
- (d) the table entitled "**BNP PARIBAS** *Extracts of Annex XI of the European Regulation 809/2004/EC of 29 April 2004*" is deleted in its entirety and replaced with the following:

BNP PARIBAS		
Extracts of Annex XI of the European Regulation 809/2004/EC of 29 April 2004		
3. Risk Factors		
3.1. Prominent disclosure of risk factors that may affect the Issuer's ability to fulfil its obligations under the securities to investors in a section headed "Risk Factors".	Pages 233 to 398 of the BNPP 2015 Registration Document  Pages 65, 66 to 71 of the First Update to the BNPP 2015 Registration Document	
	Pages 67 and 154 to 163 of the Second Update to the BNPP 2015 Registration Document  Page 73 and 75 to 79 of the Third Update to the BNPP 2015 Registration Document	
4. Information about the Issuer		
4.1. History and development of the Issuer:	Pages 5 and 6 of the BNPP 2015 Registration Document	
4.1.1. The legal and commercial name of the Issuer;	Page 519 of the BNPP 2015 Registration Document	
4.1.2. The place of registration of the Issuer and its registration number;	Pages 519 and 538 (back cover) of the BNPP 2015 Registration Document	
4.1.3. The date of incorporation and the length of life of the Issuer, except where indefinite;	Page 519 of the BNPP 2015 Registration Document	
<ul><li>4.1.4.</li><li>- the domicile and legal form of the Issuer,</li></ul>	Pages 519 and 538 (back cover) of the BNPP 2015 Registration Document	

	T
- the legislation under which the Issuer operates,	
- its country of incorporation, and	
- the address and telephone number of its registered office (or principal place of business if different from its registered office).	
4.1.5. Any recent events particular to the Issuer which are to a material extent relevant to the evaluation of the Issuer's solvency.	Page 125 of the BNPP 2015 Registration Document
5. Business Overview	
5.1.1. A brief description of - the Issuer's principal activities stating,	Pages 6 to 15, 159 to 161 and 512 to 518 of the BNPP 2015 Registration Document
- the main categories of products sold and/or services performed.	Page 3 of the First Update to the BNPP 2015 Registration Document
services performed.	Page 3 of the Second Update to the BNPP 2015 Registration Document
	Page 3 of the Third Update to the BNPP 2015 Registration Document
5.1.2. An indication of any significant new products and/or activities.	Pages 6 to 15, 159 to 161 and 512 to 518 of the BNPP 2015 Registration Document
5.1.3. A brief description of the principal markets in which the Issuer competes.	Pages 6 to 15, 159 to 161 and 512 to 518 of the BNPP 2015 Registration Document
5.1.4. The basis for any statements in the registration document made by the Issuer regarding its competitive position.	Pages 6 to 15 and 106 to 116 of the BNPP 2015 Registration Document
6. Organisational Structure	
6.1. If the Issuer is part of a group, a brief description of the group and of the Issuer's position within it.	Page 4 of the BNPP 2015 Registration Document  Page 3 of the First Update to the BNPP 2015 Registration Document
	Page 3 of the Second Update to the BNPP 2015 Registration Document
	Page 3 of the Third Update to the BNPP 2015 Registration Document
6.2. If the Issuer is dependent upon other entities within the group, this must be clearly stated together with an explanation of this dependence.	Page 510 of the BNPP 2015 Registration Document
8. Profit Forecasts or Estimates	

	T
8.1. A statement setting out the principal assumptions upon which the Issuer has based its forecast, or estimate.	NA
There must be a clear distinction between assumptions about factors which the members of the administrative, management or supervisory bodies can influence and assumptions about factors which are exclusively outside the influence of the members of the administrative, management or supervisory bodies; be readily understandable by investors; be specific and precise; and not relate to the general accuracy of the estimates underlying the forecast.	
8.2. A report prepared by independent accountants or auditors stating that in the opinion of the independent accountants or auditors the forecast or estimate has been properly compiled on the basis stated, and that the basis of accounting used for the profit forecast or estimate is consistent with the accounting policies of the Issuer.	NA
Where financial information relates to the previous financial year and only contains non-misleading figures substantially consistent with the final figures to be published in the next annual audited financial statements for the previous financial year, and the explanatory information necessary to assess the figures, a report shall not be required provided that the prospectus includes all of the following statements:	
(a) the person responsible for this financial information, if different from the one which is responsible for the prospectus in general, approves that information;	
(b) independent accountants or auditors have agreed that this information is substantially consistent with the final figures to be published in the next annual audited financial statements;	
(c) this financial information has not been audited.	
8.3. The profit forecast or estimate must be prepared on a basis comparable with the historical financial information.	NA
9. Administrative, Management, and Supervisory Bodies	

,	<del>_</del>
9.1. Names, business addresses and functions in the Issuer of the following persons, and an indication of the principal activities performed by them outside the Issuer where these are significant with respect to that Issuer:	Pages 30 to 45 and 101 of the BNPP 2015 Registration Document  Page 68 of the Second Update to the BNPP 2015 Registration Document
(a) members of the administrative, management or supervisory bodies;	Page 74 of the Third Update to the BNPP 2015 Registration Document
(b) partners with unlimited liability, in the case of a limited partnership with a share capital.	
9.2. Administrative, Management, and Supervisory bodies conflicts of interests.	Pages 46 to 68 and 72 to 74 of the BNPP 2015 Registration Document
Potential conflicts of interests between any duties to the issuing entity of the persons referred to in item 9.1 and their private interests and or other duties must be clearly stated.	
In the event that there are no such conflicts, make a statement to that effect.	
10. Major Shareholders	
10.1. To the extent known to the Issuer, state whether the Issuer is directly or indirectly owned or controlled and by whom, and describe the nature of such control, and describe the measures	Pages 16 and 17 of the BNPP 2015 Registration Document  Page 164 of the Second Update to the BNPP
in place to ensure that such control is not abused.	2015 Registration Document
10.2. A description of any arrangements, known to the Issuer, the operation of which may at a subsequent date result in a change in control of the Issuer.	Page 17 of the BNPP 2015 Registration Document
11. Financial Information concerning the Issuer	's assets and liabilities, financial position and
profits and losses	
11.1. Historical Financial Information	Pages 4, 21, 103 to 128, 132 to 232, 400 to 438 of the BNPP 2015 Registration Document
Audited historical financial information covering the latest 2 financial years (or such shorter period that the issuer has been in operation), and the audit report in respect of each year.	Pages 4, 138 to 242, 384 to 422 of the BNPP 2014 Registration Document
11.2. Financial statements	Pages 132 to 230, 400 to 431 of the BNPP 2015 Registration Document
If the issuer prepares both own and consolidated financial statements, include at least the consolidated financial statements in the registration document.	Pages 138 to 240, 384 to 415 of the BNPP 2014 Registration Document
11.3. Auditing of historical annual financial information	
11.3.1. A statement that the historical financial information has been audited. If audit reports on the historical financial information have been refused by the statutory auditors or if they contain qualifications or disclaimers, such refusal or such qualifications or disclaimers must be reproduced in full and the reasons given.	Pages 231 to 232 and 437 to 438 of the BNPP 2015 Registration Document  Pages 241 to 242 and 421 to 422 of the BNPP 2014 Registration Document

11.3.2. An indication of other information in the registration document which has been audited by the auditors.	Pages 99 to 100 and 524 to 526 of the BNPP 2015 Registration Document  Pages 102 to 103 and 492 to 494 of the BNPP 2014 Registration Document	
11.4. Age of latest financial information		
11.4.1. The last year of audited financial information may not be older than 18 months from the date of the registration document.	Pages 132 and 399 of the BNPP 2015 Registration Document  Pages 138 and 383 of the BNPP 2014	
	Registration Document	
11.5. Interim and other financial information		
11.5.1. If the issuer has published quarterly or half yearly financial information since the date of its last audited financial statements, these must be included in the registration document. If the quarterly or half yearly financial information has been reviewed or audited the audit or review	Pages 4 to 64 of the First Update to the BNPP 2015 Registration Document	
	Pages 4 to 153 of the Second Update to the BNPP 2015 Registration Document	
report must also be included. If the quarterly or half yearly financial information is unaudited or has not been reviewed state that fact.	Pages 3 to 72 of the Third Update to the BNPP 2015 Registration Document	
11.6. Legal and arbitration proceedings	Page 158, page 211 to 212 and 411 of the BNPP 2015 Registration Document	
	Page 87 of the First Update to the BNPP 2015 Registration Document	
	Pages 140 to 141 of the Second Update to the BNPP 2015 Registration Document	
	Pages 80 to 81 of the Third Update tot the BNPP 2015 Registration Document	

(e) The second paragraph below the table entitled "BNP PARIBAS ARBITRAGE ISSUANCE B.V. - Extract of the Annex IV of the European Regulation 809/2004/EC" is deleted in its entirety and replaced with the following:

<sup>&</sup>quot;Each of the documents incorporated by reference in (b) to (h) above will only be made available by the relevant Issuer or the Guarantor (if applicable) to which such document relates."

#### AMENDMENTS TO THE GENERAL INFORMATION SECTION

The section "GENERAL INFORMATION" on pages 397 to 402 of the Base Prospectus is amended as follows:

- (a) The paragraphs under the heading "**4. Documents Available**" on pages 397 to 398 of the Base Prospectus are amended as follows:
  - (i) the word "and" at the end of sub-paragraph (xii) is deleted;
  - (ii) the "." at the end of sub-paragraph (xiii) is deleted and replaced with "; and";
  - (iii) the following new sub-paragraph (xiv) is added under sub-paragraph (xiii):
    - "(xiv) the Third Update to the BNPP 2015 Registration Document"; and
  - (iv) the last paragraph is deleted in its entirety and replaced with the following:

"In the case of (i), (ii), (iv), (vi) to (viii), (xii) and (xiv), the documents are also available via BNPP's website: www.invest.bnpparibas.com. In addition, copies of this Base Prospectus and any documents incorporated by reference in this Base Prospectus are available via BNPP's websites (www.produitsdebourse.bnpparibas.fr; www.bnpparibasmarkets.be; www.bnpparibasmarkets.nl). In addition, the constitutional documents of BNPP B.V., the Agency Agreement (as amended or supplemented from time to time), the Guarantee and the documents listed at (iii), (v), (x) and (xiii) above are available at the registered office of BNPP B.V.";

(b) The table under the heading "16. Capitalization of BNPP and the BNP Paribas Group" on page 401 of the Base Prospectus is deleted and replaced with the following:

TABLE OF CAPITALIZATION AND MEDIUM-TO-LONG TERM INDEBTEDNESS			
Millions of Euros	BNP PARIBAS GROUP	BNP PARIBAS GROUP	
	December 31, 2015	September 30, 2016	
	(audited)	(unaudited)	
Medium-and Long Term Debt of which			
unexpired term to maturity is more than one year			
Debt securities at fair value through profit			
or lost	34,889	35,142	
Other debt securities	65,756	60,740	
Subordinated debt	12,070	13,976	
Total Medium and Long-Term Debt	112,715	109,858	
Shareholders' Equity and Equivalents			
Issued Capital	2,493	2,493	
Additional paid-in			
capital	24,404	24,346	
Preferred shares and equivalent			
instruments	7,855	7,740	
Retained earnings	51,906	54,711	

Unrealised or deferred gains and losses		
attributable to shareholders	6,736	6,673
Undated participating subordinated notes	222	222
Undated Subordinated		
FRNs	1,811	1,769
Total Shareholders' Equity and		
Equivalents	95,427	97,954
Equivalents Minority	95,427	97,954
-	<b>95,427</b> 3,719	<b>97,954</b> 4,385
Minority	,	
Minority	,	

## RESPONSIBILITY STATEMENT

Each of BNPP B.V. (in respect of itself) and BNPP (in respect of itself and BNPP B.V.) accepts responsibility for the information contained in this Third Supplement. To the best of the knowledge of each of BNPP B.V. and BNPP (who have taken all reasonable care to ensure that such is the case), the information contained herein is in accordance with the facts and does not omit anything likely to affect the import of such information.

Information contained in this Third Supplement which is sourced from a third party has been accurately reproduced and, as far as the Issuer is aware and is able to ascertain from information published by the relevant third party, no facts have been omitted which would render the reproduced information inaccurate or misleading. The Issuer has also identified the source(s) of such information.

## Fourth Supplement dated 14 March 2017

## to the Warrant and Certificate Programme Base Prospectus dated 5 July 2016



## BNP Paribas Arbitrage Issuance B.V.

(incorporated in The Netherlands)
(as Issuer)

#### **BNP Paribas**

(incorporated in France)
(as Issuer and Guarantor)

## **Warrant and Certificate Programme**

This fourth supplement (the "Fourth Supplement") is supplemental to, and should be read in conjunction with the base prospectus dated 5 July 2016 (the "Base Prospectus"), the first supplement to the Base Prospectus dated 18 August 2016 (the "First Supplement"), the second supplement to the Base Prospectus dated 7 October 2016 (the "Second Supplement") and the third supplement to the Base Prospectus dated 18 November 2016 (the "Third Supplement" and, together with the First Supplement and the Second Supplement, the "Previous Supplements"), in each case, in relation to the Warrant and Certificate Programme (the "Programme") of BNP Paribas Arbitrage Issuance B.V. ("BNPP B.V.") and BNP Paribas ("BNPP").

The Base Prospectus constitutes a base prospectus for the purposes of Article 5.4 of Directive 2003/71/EC of 4 November 2003 (as amended) (the "**Prospectus Directive**") to the extent that such amendments have been implemented in a relevant Member State of the European Economic Area. The Authority for the Financial Markets ("**AFM**") in the Netherlands approved the Base Prospectus on 5 July 2016, the First Supplement on 18 August 2016, the Second Supplement on 7 October 2016 and the Third Supplement on 18 November 2016. Application has been made to the AFM for approval of this Fourth Supplement in its capacity as competent authority. The AFM approved the Fourth Supplement on 14 March 2017.

Each of BNPP (in respect of itself and BNPP B.V.) and BNPP B.V. (in respect of itself) accepts responsibility for the information contained in this Fourth Supplement, the information contained herein is in accordance with the facts and does not omit anything likely to affect the import of such information.

Unless the context otherwise requires, terms defined in the Base Prospectus, as amended by the Previous Supplements, shall have the same meanings when used in this Fourth Supplement.

To the extent that there is any inconsistency between (i) any statement in this Fourth Supplement and (ii) any statement in, or incorporated by reference in, the Base Prospectus, as amended by the Previous Supplements, the statement referred to in (i) above will prevail.

References in this Fourth Supplement to paragraphs of the Base Prospectus are to the Base Prospectus as amended by the Previous Supplements. References in this Fourth Supplement to page numbers in the Base Prospectus are to the page numbers in the Base Prospectus without taking into account any amendments made in the Previous Supplements.

This Fourth Supplement is available via BNPP's websites: (www.produitsdebourse.bnpparibas.fr; www.bnpparibasmarkets.be; www.bnpparibasmarkets.nl).

This Fourth Supplement has been prepared in accordance with Article 16.1 of the Prospectus Directive, for the purposes of giving information which amends or is additional to the information already contained in the Base Prospectus.

This Fourth Supplement has been prepared for the purposes of:

- (A) giving disclosure in respect of a press release and related presentation dated 7 February 2017 issued by BNP Paribas;
- (B) giving disclosure in respect of the audited Consolidated Financial Statements of BNPP for the year ended 31 December 2016 released on 7 March 2017;
- (C) amending the "Summary in relation to this Base Prospectus" section;
- (D) amending the "Risk Factors" section;
- (E) amending the "Form of Final Terms" section;
- (F) amending the "Hiring Incentives to Restore Employment Act" section; and
- (G) amending the "General Information" section.

The incorporation of the documents referred to in (A) and (B) above has been made to update the BNPP disclosure. The amendments referred to in (C) above have been made to reflect the updated disclosure referred to in (A) and (B) above. The amendments referred to in (D) above have been made to update the risk factors relating to BNPP. The amendments referred to in (E) and (F) have been made to update the disclosure in respect of withholding under Section 871(m) of the U.S. Internal Revenue Code of 1986. The amendments referred to in (G) above have been made to (i) update the material adverse change and significant change statements and the table of Capitalization of BNPP and the BNP Paribas Group and (ii) include a declaration concerning the unaudited annual results of BNP Paribas for the year ending 31 December 2016 and the unaudited fourth quarter results of BNP Paribas for the quarter ended 31 December 2016

In accordance with Article 16.2 of the Prospectus Directive, in the case of an offer of Securities to the public, investors who, before this Fourth Supplement is published, have already agreed to purchase or subscribe for Securities issued under the Programme by BNPP or BNPP B.V. have the right, exercisable before the end of the period of two (2) working days beginning with the working day after the date of publication of this Fourth Supplement to withdraw their acceptances. This right to withdraw shall expire by close of business on 16 March 2017.

# TABLE OF CONTENTS

	Page
PRESS RELEASE AND RELATED PRESENTATION DATED 7 FEBRUARY 2017	4
PUBLICATION OF THE AUDITED CONSOLIDATED FINANCIAL STATEMENTS OF BNP PARIBAS FOR THE YEA DECEMBER 2016	_
AMENDMENTS TO THE SUMMARY IN RELATION TO THE BASE PROSPECTUS	279
AMENDMENTS TO THE RISK FACTORS	286
AMENDMENTS TO THE FORM OF FINAL TERMS	300
AMENDMENTS TO THE HIRING INCENTIVES TO RESTORE EMPLOYMENT ACT SECTION	301
AMENDMENTS TO THE GENERAL INFORMATION SECTION	302
RESPONSIBILITY STATEMENT	304

#### PRESS RELEASE AND RELATED PRESENTATION DATED 7 FEBRUARY 2017

BNP Paribas have released the following press release and presentation dated 7 February 2017 relating to the unaudited financial information of BNP Paribas for the fourth quarter ended 31 December 2016 and the unaudited figures for the year ended 31 December 2016.

## **2016 FULL YEAR RESULTS**

PRESS RELEASE
Paris, 7 February 2017



# REVENUE GROWTH DESPITE A LOW INTEREST RATE ENVIRONMENT AND A LACKLUSTRE MARKET CONTEXT THIS YEAR

**REVENUES: +1.1% vs. 2015** 

**COST CONTAINMENT** 

+0.4% vs. 2015

RISE IN GROSS OPERATING INCOME

+2.6% vs. 2015

SIGNIFICANT DECREASE IN THE COST OF RISK

-14.1% vs. 2015 (46 bp)\*

RISE IN NET INCOME GROUP SHARE

€7,702 M (+15.1% vs. 2015)
DIVIDEND PER SHARE: €2.70\*\*

**SOLID ORGANIC CAPITAL GENERATION** 

CET1\*\*\*: 11.5% (+60 bp vs. 31.12.15)

<sup>\*</sup> COST OF RISK/CUSTOMER LOANS AT THE BEGINNING OF THE PERIOD; \*\* SUBJECT TO THE APPROVAL OF THE ANNUAL GENERAL MEETING ON 23 MAY 2017; \*\*\* AS AT 31 DECEMBER 2016, CRD4 (FULLY LOADED RATIO)



## **2016 FULL YEAR RESULTS**

PRESS RELEASE
Paris, 7 February 2017



#### SUCCESS OF THE 2014-2016 BUSINESS DEVELOPMENT PLAN

Progress on all the major strategic priorities

ROE in line with the objective of the plan

#### LAUNCH OF THE NEW 2017-2020 BUSINESS DEVELOPMENT PLAN

Leverage the strength of the integrated and diversified business model

Build the bank of the future by accelerating digital transformation

Conduct an ambitious Corporate Social Responsibility policy

\* \*

Commenting on these results, Chief Executive Officer Jean-Laurent Bonnafé stated:

"With 7.7 billion euros net income, BNP Paribas delivered a good performance in 2016 thanks to its integrated and diversified business model and the dedicated work of all its employees.

Revenues are up despite a lacklustre environment this year. Costs were well contained and the cost of risk was significantly lower.

The Group's balance sheet is rock-solid and the significant increase in the fully loaded Basel 3 common equity Tier 1 ratio to 11.5% testifies the capital generation.

After the success of its 2014-2016 plan, which allowed to attain the defined targets, the Group now unveils its 2020 business development plan that announces an acceleration of digitalisation and targets an average growth of net income of more than 6.5% per year until 2020.

Serving its customers all over the world, the Group is thus building the bank of the future."



The Board of Directors of BNP Paribas met on 6 February 2017. The meeting was chaired by Jean Lemierre and the Board examined the Group's results for the fourth quarter and endorsed the 2016 financial statements.

#### RISE IN INCOME AND SOLID CAPITAL GENERATION

BNP Paribas delivered a good overall performance this year, showing the strength of its integrated and diversified business model.

Revenues totalled 43,411 million euros, up by 1.1% compared to 2015 despite the low interest rate environment and a lacklustre market context this year. They included this year the exceptional impact of +597 million euros of the capital gain from the sale of Visa Europe shares as well as the -59 million euros in Own Credit Adjustment (OCA) and own credit risk included in derivatives (DVA) (+314 million euros in 2015).

Revenues were up by 0.2% in the operating divisions and by 0.9 % at constant scope and exchange rates given an unfavourable exchange rate. They were down by 0.5% in Domestic Markets<sup>1</sup> (-1.2% at constant scope and exchange rates) due to the low interest rate environment, rose by 1.2% at International Financial Services (+2.7% at constant scope and exchange rates) and decreased by 0.3% at CIB but were up by 1.2% at constant scope and exchange rates despite a particularly challenging market environment in the first quarter of 2016.

Operating expenses, which amounted to 29,378 million euros, were well contained (+0.4% compared to 2015). They included exceptional items for a total of 749 million euro impact (862 million euros in 2015): 159 million euros in the acquisitions' restructuring costs² (171 million euros in 2015), 395 million euros in CIB transformation costs (0 in 2015), 144 million euros in restructuring costs related to the businesses³ (0 in 2015) and the 52 million euros compulsory contribution to the resolution process of 4 Italian banks (69 million euros in 2015). They no longer included any costs related to the Simple & Efficient plan (622 million euros in 2015): in line with the target, the final costs related to this plan were booked in the fourth quarter 2015.

The operating expenses of the operating divisions were up by 1.0%: +2.3% for Domestic Markets<sup>1</sup>, +2.3% for International Financial Services and -1.8% for CIB. At constant scope and exchange rates, they rose by 0.5%<sup>4</sup> for Domestic Markets, by 3.6%<sup>4</sup> for International Financial Services and 0.1% for CIB. They included the impact of new regulations and of the strengthening of compliance but benefited from the success of the Simple & Efficient savings plan which offset the natural costs' drift, as well as from the first effects of CIB's savings plan.

The Group's gross operating income was up thus by 2.6%, at 14,033 million euros.

The cost of risk was down significantly by 14.1% due in particular to the good control of risk at loan origination, the low interest rate environment and the continued improvement in Italy. It came to 3,262 million euros (3,797 million euros in 2015) or 46 basis points of outstanding customer loans.

The Group's operating income rose by 10.1% to 10,771 million euros (9,787 million euros in 2015).

Non operating items totalled +439 million euros (+592 million euros in 2015). They included this year -127 million euros<sup>5</sup> in goodwill impairment (-993 million euros in goodwill impairments in 2015<sup>6</sup>). Non operating items also included in 2015 a +716 million euros capital gain from the sale

<sup>&</sup>lt;sup>1</sup> Including 100% of Private Banking in the domestic networks (excluding PEL/CEL effects)

<sup>&</sup>lt;sup>2</sup> LaSer, Bank BGZ, DAB Bank and GE LLD

<sup>&</sup>lt;sup>3</sup> BNL bc (50 million euros), Belgian Retail Banking (80 million euros), Wealth and Asset Management (7 million euros), Corporate Centre (7 million euros)

<sup>&</sup>lt;sup>4</sup> Excluding exceptional costs

<sup>&</sup>lt;sup>5</sup> Full goodwill impairment of BGZ

<sup>&</sup>lt;sup>6</sup> Of which BNL bc's full goodwill impairment: -€917m



of the residual stake in Klépierre-Corio, a +123 million euros dilution capital gain due to the merger between Klépierre and Corio and a +94 million euros capital gain from the sale of a non-strategic stake.

Pre-tax income thus came to 11,210 million euros compared to 10,379 million euros in 2015 (+8.0%).

Net income attributable to equity holders was 7,702 million euros, up by 15.1% compared to 2015. Excluding one-off items<sup>1</sup>, it came to 7,802 million euros (+6.3%). The return on equity was 9.3% (9.4% excluding one-off items). The return on tangible equity came to 11.1% (11.2% excluding one-off items). The net earnings per share was at €6.0.

At 31 December 2016, the fully loaded Basel 3 common equity Tier 1 ratio<sup>2</sup> was 11.5%, up by 60 basis points compared to 31 December 2015, illustrating the solid capital generation of the Group. The fully loaded Basel 3 leverage ratio<sup>3</sup> came to 4.4% (+40 basis points compared to 31 December 2015). The Liquidity Coverage Ratio was 123% at 31 December 2016. Lastly, the Group's immediately available liquidity reserve was 305 billion euros (266 billion euros as at 31 December 2015), equivalent to over one year of room to manoeuvre in terms of wholesale funding.

The net book value per share reached 73.9 euros, equivalent to a compounded annual growth rate of 6.2% since 31 December 2008, illustrating the continuous value creation throughout the cycle.

The Board of Directors will propose at the Shareholders' Meeting the payment of a dividend of €2.70 per share to be paid in cash, equivalent to a 45% pay-out ratio which is in line with the objective of the plan.

The Group is actively implementing the remediation plan agreed as part of the comprehensive settlement with the U.S. authorities and is continuing to reinforce its compliance and control procedures.

The Group's good overall performance this year illustrates the success of the 2014-2016 business development plan. The average annual revenue growth was 4.0% over the period and the target of 10% return on equity, calculated on the basis of a CET1 ratio of 10%, was exceeded4.

The Group unveiled the main highlights of its 2017-2020 business development plan. The plan leverages the strength of the integrated and diversified business model and takes into account regulatory constraints which will continue to grow during the period in the current Basel 3 regulatory framework. It is designed to build the bank of the future by continuing the development of the businesses and implementing an ambitious programme of new customer experience, digital transformation and savings. The target is thus to achieve more than 6.5% average annual growth of net income until 2020, a CET1 of 12%<sup>5</sup> in 2020 and a 10% return on equity at that date.

Effect of exceptional items after tax: -100 million euros in 2016, -644 million euros in 2015

<sup>&</sup>lt;sup>2</sup> Ratio taking into account all the CRD4 rules with no transitory provisions

<sup>&</sup>lt;sup>3</sup> Ratio taking into account all the CRD4 rules at 2019 with no transitory provisions, calculated according to the delegated act of the European Commission dated 10 October 2014

<sup>&</sup>lt;sup>4</sup> 10.3% of return on equity in 2016 (excluding one-off items) on the basis of a CET1 ratio of 10%.

<sup>&</sup>lt;sup>5</sup> With a constant regulatory framework



<u>In the fourth quarter 2016</u>, the Group reported a very solid performance. Revenues totalled 10,656 million euros, up by 2.0% compared to the fourth quarter 2015. They included the exceptional impact of -18 million euros in Own Credit Adjustment (OCA) and own credit risk included in derivatives (DVA) (+160 million euros in the fourth quarter 2015).

Revenues of the operating divisions were up by 2.8% compared to the fourth quarter 2015. They were down at Domestic Markets<sup>1</sup> (-1.0%) due to the persistently low interest rate environment but they were up in International Financial Services (+3.1%) and up significantly at CIB (+8.0%) in connection with a favourable market context. The foreign exchange effect this quarter was negligible.

Operating expenses, at 7,444 million euros, rose by only 0.5% compared to the fourth quarter 2015. They included a total of 342 million euros in exceptional items (355 million euros in the fourth quarter 2015): 48 million euros in acquisitions' restructuring costs<sup>2</sup> (54 million euros in the fourth quarter 2015), 98 million euros in CIB's transformation plan costs (0 in the fourth quarter 2015), 144 million euros in restructuring costs related to the businesses<sup>3</sup> (0 in the fourth quarter 2015) and the 52 million euros compulsory contribution to the resolution process of 4 Italian banks (69 million euros in the fourth quarter 2015). They no longer included any Simple & Efficient transformation costs (232 million euros in the fourth quarter 2015).

Operating expenses rose by 3.0% for Domestic Markets<sup>1</sup> but were down 0.5% excluding the impact of exceptional items<sup>4</sup> thanks to the effects of cost savings measures. They rose by 3.2% for International Financial Services as a result of the development of the businesses and decreased by 3.2% for CIB thanks to the effect of the cost cutting plan and despite business growth.

The gross operating income of the Group thus rose by 5.6%, to 3,212 million euros.

The cost of risk was down by 1.9% compared to the fourth quarter 2015. It came to 950 million euros (968 million euros in the fourth quarter 2015).

Non-operating items totalled +5 million euros (-502 million euros in the fourth quarter 2015 which included in particular -993 million euros<sup>5</sup> in exceptional goodwill impairments and the 352 million euros capital gain from the sale of the residual stake in Klépierre-Corio).

Pre-tax income thus came to 2,267 million euros compared to 1,473 million euros in the fourth quarter 2015 (+53.9%).

BNP Paribas posted 1,442 million euros in net income attributable to equity holders (665 million euros in the fourth quarter 2015). Excluding exceptional items<sup>6</sup>, it was 1,814 million euros, up by 14.3% compared to the same quarter a year earlier.

<sup>&</sup>lt;sup>1</sup> Including 100% of Private Banking in the domestic networks (excluding PEL/CEL effects)

<sup>&</sup>lt;sup>2</sup> LaSer, Bank BGZ, DAB Bank, General Electric LLD

<sup>&</sup>lt;sup>3</sup> BNL bc (50 million euros), Belgian Retail Banking (80 million euros), Wealth and Asset Management

<sup>(7</sup> million euros) and Corporate Centre (7 million euros)

<sup>&</sup>lt;sup>4</sup> BNL bc and Belgian Retail Banking restructuring costs totalling 130 million euros (20 million euros in the fourth quarter 2015) and a 47 million euros compulsory contribution to the resolution process of 4 Italian banks (65 million euros in the fourth quarter 2015)

<sup>&</sup>lt;sup>5</sup> Of which BNL bc's full goodwill impairment: -917 million euros

<sup>&</sup>lt;sup>6</sup> Effect of exceptional items after tax: -372 million euros in the fourth quarter 2016 (-922 million euros in the fourth quarter 2015)



#### **RETAIL BANKING & SERVICES**

#### **DOMESTIC MARKETS**

<u>For the whole of 2016</u>, Domestic Markets' outstanding loans rose by 2.5% compared to 2015 due to a good pick-up in demand. Deposits were up by 6.4% driven by a strong growth across all the networks. The sales and marketing drive was reflected in particular by growth in Private Banking's assets under management (+5.4% compared to 31 December 2015).

The operating division expanded its digital offering with the development of new customer journeys that provide a new, seamless and value added banking experience and the launch of new services. For example, the merger between Wa! and Fivory (Crédit Mutuel¹), will lead to the launch in 2017, in partnership with Carrefour, Auchan and Total, among others, a single universal mobile payment solution combining payment, loyalty programmes and discount offers. Hello bank! saw a rapid rise in the number of its clients to 2.5 million (+200,000 compared to the number as at 31 December 2015), and already generates 9.8% of revenues of individual clients².

Lastly, the operating division continued to transform its network by optimising the footprint and rolling out new branch formats.

At 15,715 million euros, revenues<sup>3</sup> were slightly down (-0.5%) compared to 2015. In addition to the impact of persistently low interest rates on interest margins, there was a decrease in financial fees due to an unfavourable market context this year. BRB and the specialised businesses however reported good performance and grew their revenues.

Operating expenses<sup>3</sup> (10,629 million euros) were up by 2.3% compared to last year. Excluding exceptional items<sup>4</sup>, they rose by 1.2%, driven by growing business units (Arval, Leasing Solutions). The effect of cost saving measures was partly offset by the impact of the evolution of banking taxes and contributions.

Gross operating income<sup>3</sup> thus decreased by 5.9%, at 5,086 million euros, compared to last year.

The cost of risk was down significantly (-16.4% compared to 2015), in particular due to the significant decline at BNL bc.

Thus, after allocating one-third of Domestic Markets Private Banking's net income to the Wealth Management business (International Financial Services division), the division reported pre-tax income<sup>5</sup> that was up 1.4% compared to 2015, at 3,382 million euros.

<u>In the fourth quarter 2016</u>, revenues<sup>3</sup>, which totalled 3,866 million euros, were down slightly (-1.0%) compared to the fourth quarter 2015 as a result of the persistently low interest rate environment. BRB and the specialised business units, however, reported good performance.

Operating expenses<sup>3</sup> (2,794 million euros) were up by 3.0% compared to the same quarter a year earlier. Excluding the impact of exceptional items<sup>4</sup>, they were down by 0.5% thanks to the effect of cost saving measures.

1

<sup>&</sup>lt;sup>1</sup> CM11-CIC

<sup>&</sup>lt;sup>2</sup> FRB, BNL bc, BRB and Personal Investors, excluding private banking

<sup>&</sup>lt;sup>3</sup> Including 100% of Private Banking in France (excluding PEL/CEL effects), Italy, Belgium and Luxembourg

<sup>&</sup>lt;sup>4</sup> 50 million euros in restructuring costs for BNL bc (20 million euros in the fourth quarter 2015) and 80 million euros for Belgian Retail Banking (0 in the fourth quarter 2015); BNL bc's 47 million euros contribution to the resolution process of 4 Italian banks (65 million euros in the fourth quarter 2015)

<sup>&</sup>lt;sup>5</sup> Excluding PEL/CEL effects (-2 million euros in 2016, -31 million euros in 2015)



Gross operating income<sup>1</sup> thus decreased by 10.0% (-2.1% excluding exceptional items), to 1.072 million euros.

The cost of risk was down significantly (-15.3% compared to the fourth quarter 2015), in particular in Italy.

Thus, after allocating one-third of Domestic Markets Private Banking's net income to the Wealth Management business (International Financial Services division), the division reported pre-tax income down by 7.8%, at 622 million euros. Excluding the impact of exceptional items, it was up by 5.2%.

#### French Retail Banking (FRB)

<u>For the whole of 2016</u>, FRB's outstanding loans rose by 0.3% compared to 2015 despite the impact of early repayments. There was a good pick-up in outstandings in the second half of the year which are thus up by 4.2% in the fourth quarter 2016 compared to the same quarter in 2015 with a rise in loans to individual and corporate clients. Deposits rose by 5.4% compared to 2015 driven by strong growth in current account deposits. The pick-up of the sales and marketing drive was also illustrated by the good performance of life insurance (rise of 2.6% in outstandings compared to 31 December 2015) and Private Banking (5.6% growth in assets under management thanks to strong net asset inflows of 2.8 billion euros). The business unit implemented new customer journeys with the BuyMyHome app which notably enables customers to simulate loans for home purchase.

Revenues<sup>2</sup> totalled 6,401 million euros, down by 3.0% compared to 2015. Net interest income<sup>2</sup> was down by 3.4% due to the impact of persistently low interest rates. Fees<sup>2</sup> were down for their part by 2.4% (-1.4% excluding the impact of a non-recurring item) with a decrease in financial fees due to the unfavourable market environment. Financial fees did though pick-up in the fourth quarter of the year (+4.6% compared to the fourth quarter 2015<sup>3</sup>).

Operating expenses<sup>2</sup>, at 4,673 million euros, were contained and rose by only 0.7% compared to 2015 despite the rise in taxes and regulatory costs.

Gross operating income<sup>2</sup> thus came to 1,728 million euros, down by 11.7% compared to last year.

The cost of risk<sup>2</sup> was still low, at 342 million euros (343 million euros in 2015). It was 24 basis points of outstanding customer loans.

Thus, after allocating one-third of French Private Banking's net income to the Wealth Management business (International Financial Services division), FRB posted 1,251 million euros in pre-tax income<sup>4</sup> (-14.2% compared to 2015) due to the lacklustre environment this year and the impact of persistently low interest rates. The business unit recorded however a good pick-up in its sales and marketing drive.

<u>In the fourth quarter 2016</u>, revenues<sup>2</sup> totalled 1,548 million euros, down by 3.4% compared to the fourth quarter 2015. Net interest income<sup>2</sup> were down by 5.0% due to the impact of persistently low interest rates. Fees<sup>2</sup> were down for their part by 1.2% but rose by 3.2% excluding the impact of a non-recurring item, with a good pick-up in banking fees and financial fees.

Operating expenses<sup>2</sup>, at 1,216 million euros, were contained and rose by only 0.7% compared to the fourth quarter 2015.

<sup>&</sup>lt;sup>1</sup> Including 100% of Private Banking in France (excluding PEL/CEL effects), Italy, Belgium and Luxembourg

<sup>&</sup>lt;sup>2</sup> Including 100% of Private Banking in France (excluding PEL/CEL effects)

<sup>&</sup>lt;sup>3</sup> Excluding a non-recurring item

<sup>&</sup>lt;sup>4</sup> Excluding PEL/CEL effects (-2 million euros in 2016, -31 million euros in 2015)



Gross operating income<sup>1</sup> thus totalled 332 million euros, down by 16.1% compared to the same guarter a year earlier (-8.8% excluding the impact of a non-recurring item).

The cost of risk<sup>1</sup> reflected this quarter the impact of a specific loan and totalled 124 million euros (88 million euros in the fourth guarter 2015) or 34 basis points of outstanding customer loans.

Thus, after allocating one-third of French Private Banking's net income to the Wealth Management business (International Financial Services division), FRB posted 177 million euros in pre-tax income<sup>2</sup> (-36.0% compared to the fourth quarter 2015).

#### BNL banca commerciale (BNL bc)

For the whole of 2016, BNL bc's outstanding loans were up by 0.5% compared to 2015 with a gradual recovery in volumes, in particular on individual clients. Deposits rose by 12.6% with a sharp rise in current accounts. BNL bc delivered a good performance in off balance sheet savings: life insurance outstandings were up by 9.8% and mutual fund outstandings by 7.2% compared to 31 December 2015. BNL bc continued to expand Private Banking with 1.2 billion euros in net asset inflows. The business unit implemented new customer journeys with for example the #Digibiz app that offers a wide range of online services to corporate clients.

Revenues<sup>3</sup> were down by 5.7% compared to 2015, to 2,972 million euros. Net interest income<sup>3</sup> was down by 7.1% due to the persistently low interest rate environment and the residual effect of the repositioning, finalised in 2016, on the better corporate clients. Fees<sup>3</sup> were down by -2.9% with a decrease in financial fees due to the unfavourable market context.

Operating expenses<sup>3</sup>, at 1,885 million euros, were down by 0.9%. Excluding the impact of nonrecurring items<sup>4</sup>, they were down by 1.7% thanks to the effect of cost reduction measures.

Gross operating income<sup>3</sup> thus totalled 1,086 million euros, down by 12.9% compared to last year.

The cost of risk<sup>3</sup>, at 124 basis points of outstanding customer loans, was down by 289 million euros compared to 2015 with a gradual improvement of the quality of the loan portfolio.

Thus, after allocating one-third of Italian Private Banking's net income to the Wealth Management business (International Financial Services division), BNL bc posted 90 million euros of pre-tax income, a strong improvement compared to 2015 (+134 million euros).

In the fourth quarter 2016, revenues<sup>3</sup> were down by 4.6% compared to the fourth quarter 2015, at 745 million euros. Net interest income<sup>3</sup> was down by 4.2% due to the persistently low interest rate environment and the last effects of the repositioning on the better corporate clients. Fees<sup>3</sup> were down by 5.2% due to banking fees.

Operating expenses<sup>3</sup>, at 543 million euros, were down by 1.3% compared to the fourth quarter 2015. Excluding the impact of non-recurring items<sup>4</sup>, they were down by 4.3% thanks to the effect of cost reduction measures.

Gross operating income<sup>3</sup> thus totalled 202 million euros, down by 12.5% (-5.1% excluding nonrecurring items).

Including 100% of Private Banking in France (excluding PEL/CEL effects)

<sup>&</sup>lt;sup>2</sup> Excluding PEL/CEL effects (8 million euros in the fourth quarter 2016, 5 million euros in the fourth quarter 2015)

<sup>&</sup>lt;sup>3</sup> With 100% of Private Banking in Italy

<sup>&</sup>lt;sup>4</sup> Restructuring costs: 50 million euros (20 million euros in the fourth quarter 2015); compulsory contribution to the resolution process of 4 Italian banks: 47 million euros (65 million euros in the fourth quarter 2015)



The cost of risk<sup>1</sup>, at 118 basis points of outstanding customer loans, was down by 71 million euros compared to the fourth quarter 2015.

Thus, after allocating one-third of Italian Private Banking's net income to the Wealth Management business (International Financial Services division), BNL bc posted -36 million euros of pre-tax losses (-80 million euros in the fourth quarter 2015). Excluding non-recurring items, it came to +61 million euros (+4 million euros in the fourth quarter 2015).

#### **Belgian Retail Banking (BRB)**

For the whole of 2016, BRB reported sustained business activity. Loans were up by 4.7% compared to 2015 with growth in loans to individual customers (in particular mortgages) and to SMEs. For their part, deposits rose by 5.8% thanks in particular to strong growth in current accounts. The business continued to develop digital banking with new features of the Easy Banking app and Easy Banking Web which now have 1 million and 2.4 million users respectively. The business unit also implemented new customer journeys with the Home on the Spot app which allows customers to simulate loans and offers tools assisting them in the context of home purchase projects.

Revenues<sup>2</sup> were up by 3.1% compared to 2015, at 3,661 million euros: net interest income<sup>2</sup> rose by 5.9% as a result of volume growth and margins holding up well, but fees<sup>2</sup> were down by 4.8% due to a decrease in financial fees as a result of the unfavourable market context.

Operating expenses<sup>2</sup> rose by 4.9% compared to 2015, to 2,582 million euros. Excluding the impact of exceptional items<sup>3</sup> and the evolution in banking taxes, they rose by only 0.9%, reflecting the good cost control.

At 1,079 million euros, gross operating income<sup>2</sup> was down by 1.0% compared to last year (+7.0% excluding exceptional items and the evolution in banking taxes).

The cost of risk<sup>2</sup>, at 98 million euros or 10 basis points of outstanding customer loans, was very low and rose by only 13 million euros compared to 2015.

Thus, after allocating one-third of Belgian Private Banking's net income to the Wealth Management business (International Financial Services division), BRB generated 918 million euros in pre-tax income, down by 1.1% compared to last year but up by 8.0% excluding exceptional items and evolution in banking taxes, which reflects the business unit's good performance.

<u>In the fourth quarter 2016</u>, revenues<sup>2</sup> were up by 2.9% compared to the fourth quarter 2015, at 908 million euros: net interest income<sup>2</sup> rose by 3.5% as a result of good growth in volumes and fees<sup>2</sup> rose by 1.3% with a rise in banking fees.

Operating expenses<sup>2</sup> rose by 12.5% compared to the fourth quarter 2015, to 661 million euros. Excluding exceptional items<sup>4</sup>, they were down by 1% thanks to the effects of cost saving measures.

Gross operating income<sup>2</sup>, at 247 million euros, was down by 16.3% compared to the same quarter a year earlier but rose by 10.7%, excluding exceptional items<sup>4</sup>.

The cost of risk<sup>2</sup>, at 9 million euros or 4 basis points of outstanding customer loans, was particularly low. It was down by 43 million euros compared to the fourth guarter 2015.

<sup>2</sup> With 100% of Private Banking in Belgium

<sup>&</sup>lt;sup>1</sup> With 100% of Private Banking in Italy

<sup>&</sup>lt;sup>3</sup> In particular 80 million euros in restructuring costs (0 in 2015) partly offset by a 30 million euros provision write-back

<sup>&</sup>lt;sup>4</sup> 80 million euros in restructuring costs (0 in the fourth quarter 2015)



After allocating one-third of Belgian Private Banking's net income to the Wealth Management business (International Financial Services division), BRB generated 222 million euros in pre-tax income, down by 5.6% compared to the same quarter a year earlier but up by 28.3% excluding exceptional items<sup>1</sup>.

# Other Domestic Markets business units (Arval, Leasing Solutions, Personal Investors and Luxembourg Retail Banking)

For the whole of 2016, the specialised businesses of Domestic Markets showed a good overall drive. The business activity of Arval was sustained and the financed fleet showed strong growth at constant scope (+10.1% compared to 2015) bringing the number of financed vehicles to over 1 million. The business unit actively implemented the integration of GE Fleet Services. The financing outstandings of Leasing Solutions were up (+4.8% at constant scope and exchange rates) thanks to the good growth in the core business, despite the continued reduction of the non-strategic portfolio. Personal Investors saw a good level of new clients' acquisition.

Luxembourg Retail Banking's outstanding loans rose by 1.5% compared to 2015, due in particular to mortgages and deposits were up by 14.4% with good inflows notably on the corporate segment.

Revenues<sup>2</sup> on the whole were up by 7.3% compared to 2015, at 2,681 million euros, reflecting the effect of the acquisition of GE Fleet Services in Europe. At constant scope and exchange rates, they rose by 3.4% with a rise in all the business units.

Operating expenses<sup>2</sup> rose by 7.3% compared to 2015, at 1,488 million euros. At constant scope and exchange rates, they were up by only 1.9%, the effect of the business development being partly offset by the first cost synergies between DAB Bank et Consors bank! in Germany.

The cost of risk<sup>2</sup> was down by 21 million euros compared to 2015, at 115 million euros.

Thus, the contribution of these four business units to Domestic Markets' pre-tax income, after allocating one-third of Luxembourg Private Banking's net income to the Wealth Management business (International Financial Services division), was 1,123 million euros, up sharply compared to 2015: +13.1% (+9.2% at constant scope and exchange rates).

<u>In the fourth quarter 2016</u>, revenues<sup>2</sup> were on the whole up by 4.2% compared to the fourth quarter 2015, at 666 million euros, reflecting the effect of the acquisition of GE Fleet Services in Europe. At constant scope and exchange rates, they were also up by 4.2% with a rise in all the businesses, as scope and exchange rates effects offset each other.

Operating expenses<sup>2</sup> rose by 1.5% compared to the fourth quarter 2015, at 374 million euros. At constant scope and exchange rates, they were down by 0.2% thanks to the first cost synergies between DAB Bank and Consors bank! in Germany.

The cost of risk<sup>2</sup> was up by 6 million euros compared to the fourth quarter 2015, at 37 million euros.

Thus, the contribution of these four business units to Domestic Markets' pre-tax income, after allocating one-third of Luxembourg Private Banking's net income to the Wealth Management business (International Financial Services division), was 259 million euros, up by 6.3% compared to the fourth quarter 2015 (+8.6% at constant scope and exchange rates).

<sup>&</sup>lt;sup>1</sup> 80 million euros in restructuring costs (0 in the fourth quarter 2015)

<sup>&</sup>lt;sup>2</sup> With 100% of Private Banking in Luxembourg



\* \*

#### INTERNATIONAL FINANCIAL SERVICES

<u>For the whole of 2016</u>, the International Financial Services' businesses reported a good sales and marketing drive: Personal Finance had a sustained business activity, Europe-Mediterranean and BancWest posted good growth in their activity while the Insurance and Wealth & Asset Management businesses generated good asset inflows. The division's sales and marketing drive was also illustrated by the development of digital offering and innovations in all the businesses.

At 15,479 million euros, revenues were up by 1.2% compared to 2015. At constant scope and exchange rates, they were up by +2.7% with growth in International Retail Banking, Insurance and Personal Finance, and Wealth & Asset Management held up well.

Operating expenses (9,544 million euros) were up by 2.3% compared to last year. At constant scope and exchange rates, they were up by 3.7%.

Gross operating income thus totalled 5,935 million euros, down by 0.4% compared to last year (+1.2% at constant scope and exchange rates).

The cost of risk was 1,496 million euros, down by 226 million compared to 2015 due in particular to the decline in the cost of risk at Personal Finance.

Operating income thus totalled 4,439 million euros, up by 4.7% compared to last year (+5.8% at constant scope and exchange rates).

Thus, International Financial Services' pre-tax income increased to 4,924 million euros (+4.0% compared to 2015 and +5.8% at constant scope and exchange rates).

In the fourth quarter 2016, revenues, at 4,025 million euros, were up by 3.1% compared to the fourth quarter 2015. They were up by +3.3% at constant scope and exchange rates with growth in all the businesses.

Operating expenses (2,481 million euros) were up by 3.2% compared to the same quarter a year earlier. At constant scope and exchange rates and excluding exceptional costs<sup>1</sup>, they were up by 3.3%, as a result of business growth.

Gross operating income thus totalled 1,544 million euros, up by 2.9% compared to the same quarter a year earlier (+2.8% at constant scope and exchange rates).

The cost of risk was 425 million euros, up by 14 million compared to the fourth quarter 2015.

Operating income thus totalled 1,118 million euros, up by 2.7% compared to the same quarter a year earlier (+2.0% at constant scope and exchange rates).

International Financial Services' pre-tax income was thus up by 2.5% compared to the fourth quarter 2015, at 1,236 million euros (+2.4% at constant scope and exchange rates).

-

<sup>&</sup>lt;sup>1</sup> In particular Wealth and Asset Management's restructuring costs for 7 million euros in (0 in the fourth quarter 2015)



#### **Personal Finance**

For the whole of 2016, Personal Finance continued its strong sales and marketing drive. Outstanding loans grew by +8.8%1 compared to 2015 in connection with the rise in demand and the effect of new commercial agreements. The business unit signed new partnership agreements this year in banking (Banco CTT in Portugal), in retail (Eggo Kitchen House in Belgium, Ikea and Mr Bricolage in France) and telecoms (Yoigo in Spain). Outstanding car loans rose by 16.5% compared to 2015<sup>2</sup> and the business unit forged new business deals with Honda in France and Volvo in Italy, Lastly, Personal Finance continued to expand the digital processing of loans with 3.1 million applications signed digitally, up 80% over last year.

Revenues were up by 0.4% compared to 2015, at 4,679 million euros with an unfavourable foreign exchange effect. At constant scope and exchange rates, they were up by 2.0% under the opposite influence of a rise in volumes and an increase in products that have a better risk profile. There was a good drive in Germany, Spain and Italy.

Operating expenses were down by 0.7% compared to 2015, at 2,298 million euros. They were up by 1.0% at constant scope and exchange rates, reflecting good cost control.

Gross operating income thus totalled 2,381 million euros, up by 1.5% compared to last year (+3.0% at constant scope and exchange rates).

At 979 million euros, or 159 basis points of outstanding customer loans, the business recorded a sharp decline in the cost of risk (-196 million euros compared to 2015) due to the low interest rate environment and the growing positioning on products with a better risk profile (car loans in particular) as well as 50 million euros in provisions write-backs following sales of doubtful loans.

Personal Finance's pre-tax income was thus 1,442 million euros, up sharply compared to 2015: +15.9% (+17.9% at constant scope and exchange rates).

In the fourth quarter 2016, Personal Finance's revenues were up by 2.1% compared to the fourth quarter 2015, at 1,185 million euros. At constant scope and exchange rates, they were up 2.5% as a result of volumes rise and the growing positioning on products with a better risk profile.

Operating expenses were up by 3.2% compared to the fourth guarter 2015, at 598 million euros. They were up by 3.6% at constant scope and exchange rates, as a result of good business development.

Gross operating income thus totalled 587 million euros, up by 0.9% compared to the same quarter a year earlier (+1.4% at constant scope and exchange rates).

At 269 million euros, or 170 basis points of outstanding customer loans, the business unit recorded a significant decrease in the cost of risk (-39 million euros compared to the fourth quarter 2015) due to the low interest rate environment and the growing positioning on products with a better risk profile.

Personal Finance's pre-tax income thus totalled 334 million euros, up sharply compared to the fourth quarter 2015: +14.0% (+16.7% at constant scope and exchange rates).

<sup>&</sup>lt;sup>1</sup> At constant scope and exchange rates

<sup>&</sup>lt;sup>2</sup> Outstandings at the end of the period at historical scope and constant exchange rates



#### **Europe-Mediterranean**

<u>For the whole of 2016</u>, Europe-Mediterranean reported good business growth. Outstanding loans rose by 5.5%<sup>1</sup> compared to 2015 with a rise in all regions. Deposits grew by 9.8%<sup>1</sup>, with good growth in all countries. There was a sustained development in the digital offering with 350,000 clients for CEPTETEB in Turkey and over 200,000 clients for BGZ OPTIMA in Poland.

At 2,513 million euros, revenues<sup>2</sup> were up by 6.0%<sup>1</sup> compared to 2015, in connection with the increase in volumes.

Operating expenses<sup>2</sup>, at 1,705 million euros, rose by 4.6%<sup>1</sup> compared to last year. Excluding the rise in banking taxes and contributions in Poland<sup>3</sup>, they were up by only 3.7%<sup>1</sup>, reflecting the good control of expenses and the effect of cost synergies in Poland.

The cost of risk<sup>2</sup> totalled 437 million euros, or 112 basis points of outstanding customer loans, largely stable compared to  $2015 (+0.7\%^{1})$ .

Given the rise in the contribution from associated companies and after allocating one-third of Turkish Private Banking's net income to the Wealth Management business, Europe-Mediterranean generated 566 million euros in pre-tax income, up sharply (+19.9% compared to last year).

<u>In the fourth quarter 2016</u>, revenues<sup>2</sup>, at 630 million euros, were up by 5.9%<sup>1</sup> compared to the fourth quarter 2015, in connection with increase in volumes and margins; they were up significantly in particular in Turkey.

At 431 million euros, operating expenses<sup>2</sup> rose by 1.1%<sup>1</sup> (+3.4% excluding the evolution of taxes and contributions in Poland) compared to the same quarter a year earlier.

Gross operating income<sup>2</sup> thus rose by 18.0%<sup>1</sup> compared to the fourth quarter 2015.

The cost of risk<sup>2</sup> totalled 127 million euros, or 129 basis points of outstanding customer loans. It was up by 31 million euros compared to the fourth quarter 2015 due to a rise in the cost of risk in Turkey but was stable compared to the third quarter 2016.

Given the good contribution of the associated companies and after allocating one-third of Turkish Private Banking's net income to the Wealth Management business, Europe-Mediterranean thus generated 120 million euros down by 1.2%<sup>5</sup> compared to the same quarter a year earlier.

#### **BancWest**

For the whole of 2016, BancWest continued its growth in a favourable economic context.

Loans were up by  $8.5\%^1$  compared to 2015, both for corporate and individual customers. Deposits were up by  $7.9\%^1$  with strong rise in current and savings accounts. BancWest continued to expand Private Banking with assets under management totalling 12.1 billion U.S. dollars as at 31 December 2016 (+19% compared to 31 December 2015).

<sup>2</sup> With 100% of Private Banking in Turkey

<sup>&</sup>lt;sup>1</sup> At constant scope and exchange rates

<sup>&</sup>lt;sup>3</sup> Introduction of a banking tax in Poland in 2016: 44 million euros (one-off contribution to the deposit guarantee fund & to the support fund for borrowers for 31 million euros in 2015

At constant scope and exchange rates (+10.2% at historical scope and exchange rates)

<sup>&</sup>lt;sup>5</sup> At constant scope and exchange rates (-9.8% at historical scope and exchange rates)



The year was also marked for BancWest by the success of the Comprehensive Capital Analysis and Review (CCAR) and by the success of the initial public offering of First Hawaiian Bank that continues to be fully consolidated so long as the Group maintains control over it.

Revenues<sup>1</sup>, at 2,984 million euros, rose by 5.5%<sup>2</sup> compared to 2015, the increase in volumes being partly offset by the effect of lower interest rates in the United States for the whole of 2016 compared to 2015.

At 2,038 million euros, operating expenses<sup>1</sup> rose by 8.5%<sup>2</sup> compared to 2015. Excluding regulatory costs<sup>3</sup> and non-recurring costs<sup>4</sup>, they grew by 6.9% as a result of the strengthening of the commercial set up (private banking, consumer finance).

The cost of risk<sup>1</sup> (85 million euros) was still at a low level, at 14 basis points of outstanding customer loans. It was however up by 35 million euros compared to the particularly low level in 2015.

Thus, after allocating one-third of U.S. Private Banking's net income to the Wealth Management business, BancWest generated 862 million euros in pre-tax income (-4.7%<sup>5</sup> compared to 2015).

<u>In the fourth quarter 2016</u>, revenues<sup>1</sup>, totalling 795 million euros, rose by 6.5%<sup>2</sup> compared to the fourth quarter 2015 in connection with a rise in volumes.

Operating expenses<sup>1</sup>, at 521 million euros, rose by 6.5%<sup>2</sup> compared to the fourth quarter 2015. Excluding regulatory costs<sup>3</sup> and non-recurring costs related to the initial public offering of First Hawaiian Bank, they grew by 5.3% because of the strengthening of the commercial set-ups.

The cost of risk<sup>1</sup> (23 million euros) was still at a low level, at 15 basis points of outstanding customer loans. It was up by 27 million euros compared to the fourth quarter 2015 when provisions were more than offset by write-backs.

Thus, after allocating one-third of U.S. Private Banking's net income to the Wealth Management business, BancWest generated 251 million euros in pre-tax income (-4.1% compared to the fourth quarter 2015).

#### **Insurance and Wealth and Asset Management**

Insurance and Wealth & Asset Management posted, in a lacklustre context in 2016, a good overall performance with good asset inflows in all the business units.

Their assets under management<sup>7</sup> reached, as at 31 December 2016, the record level of 1,010 billion euros (+5.8% compared to 31 December 2015). They rose by 56 billion euros compared to 31 December 2015 due in particular to very good net asset inflows totalling 34.9 billion euros (strong asset inflows at Wealth Management in Asia, France, Italy and at BancWest, very good asset inflows in Asset Management, in particular into diversified and bond funds; good asset inflows in Insurance particularly in unit-linked accounts).

As at 31 December 2016, assets under management<sup>7</sup> broke down as follows: Asset Management (416 billion euros), Wealth Management (344 billion euros), Insurance (226 billion euros) and Real Estate Services (24 billion euros).

<sup>&</sup>lt;sup>1</sup> With 100% of Private Banking in the United States

<sup>&</sup>lt;sup>2</sup> At constant scope and exchange rates

<sup>&</sup>lt;sup>3</sup> CCAR and Intermediate Holding Company

<sup>&</sup>lt;sup>4</sup> Costs related to the initial public offering of First Hawaiian Bank and a provision for an IT project

<sup>&</sup>lt;sup>5</sup> At constant scope and exchange rates (-6.6% at historical scope and exchange rates)

<sup>&</sup>lt;sup>6</sup> At constant scope and exchange rates (-2.5% at historical scope and exchange rates)

<sup>&</sup>lt;sup>7</sup> Including distributed assets



The implementation of new customer journeys and digital transformation is illustrated, for Wealth Management, by the launch of new digital services ("myAdvisory" a portfolio management mobile app and "myBioPass", a unique key to access digital banking services) and, for Insurance, by 70 digital projects to transform services and improve performances.

Insurance's revenues, at 2,382 million euros, were up by 2.7% compared to 2015, due to the rise in protection insurance revenues in Europe and in Latin America. Operating expenses, at 1,201 million euros, rose by 3.8%, due to the business development and the rise in regulatory costs. After taking into account the good performance of associated companies, pre-tax income was thus up by 3.0% compared to last year, at 1,369 million euros.

Wealth and Asset Management's revenues, at 2,977 million euros, held up well in a lacklustre context (-1.2% compared to 2015). Operating expenses, at 2,341 million euros, were up by 1.4% as a result in particular of the development of Wealth Management. At 685 million euros, Wealth and Asset Management's pre-tax income, after receiving one-third of the net income of private banking in the domestic markets, in Turkey and in the United States, was thus down by 5.4% compared to 2015.

<u>In the fourth quarter 2016</u>, Insurance and Wealth & Asset Management recorded 2 billion euros net asset inflows.

Insurance's revenues, at 636 million euros, were up by 5.3% compared to the fourth quarter 2015, with in particular the rise in protection insurance revenues in Europe. Operating expenses, at 315 million euros, rose by 4.4%, due to the business development and the rise in regulatory costs. Pre-tax income was thus up by 5.4% compared to last year, at 356 million euros,

Wealth and Asset Management's revenues, at 794 million euros, were up slightly (+0.5% compared to the fourth quarter 2015), driven by Wealth Management. Operating expenses, at 626 million euros, were up by 3.3%. Excluding the impact of exceptional restructuring costs, they rose by 2.3% as a result of the expansion of Wealth Management. At 176 million euros, Wealth and Asset Management's pre-tax income, after receiving one-third of the net income of private banking in the domestic markets, in Turkey and in the United States, was thus down by 5.0% compared to the fourth quarter 2015 (-1.1% excluding exceptional restructuring costs).

\* \*

### CORPORATE AND INSTITUTIONAL BANKING (CIB)

<u>For the whole of 2016</u>, CIB's business units continued to grow in their markets and the business reported solid growth in the second half of the year after a particularly challenging context in the first quarter. The division actively implemented its transformation plan, on track with the defined timetable, and launched transformation initiatives and cost-saving measures in all regions.

Revenues of the business, at 11,469 million euros, were on the whole virtually stable compared to 2015 (-0.3%) but they rose by 1.2% at constant scope and exchange rates.

At 5,650 million euros, Global Markets' revenues were down by 1.1% compared to 2015 but up by 1.6% at constant scope and exchange rates, showing a good recovery of the business after a particularly challenging market context in Europe at the beginning of the year. The revenues of FICC<sup>1</sup>, at 3,860 million euros, were up by 10.0% compared to 2015 with good performance of rates

<sup>&</sup>lt;sup>1</sup> Fixed Income, Currencies, and Commodities



and credit. The business unit reported sustained business performances and gained market share. It ranked number 1 for all bond issues in euros and number 9 for all international issues. At 1,791 million euros, Equity and Prime Services' revenues were down for their part by 18.7% compared to a high base in 2015 due to the less favourable context in the equity markets. The VaR, which measures market risks, remained very low (34 million euros).

Securities Services' revenues, at 1,824 million euros, were up by 1.9% (+2.2% at constant scope and exchange rates), in connection with the rise in assets under custody, reflecting good business development.

Corporate Banking's revenues, at 3,994 million euros, were stable (-0.3% compared to 2015 but +0.3% at constant scope and exchange rates) with a good pick-up in business after a lacklustre context in the first quarter. Revenues remained at a good level in Europe and Asia Pacific and grew in the Americas region. At 129.4 billion euros, loans were up by 4.3% compared to 2015. Deposits were up sharply, at 117.2 billion euros (+22.8% compared to 2015) in connection with the good development of cash management. The business unit continued to strengthen its positions and confirmed its number 1 ranking in Europe for syndicated financing. It gained new clients and developed transaction banking business (trade finance, etc.), also confirming its global number 4 ranking in cash management.

At 8,309 million euros, CIB's operating expenses were down by 1.8% compared to 2015 (stable at constant scope and exchange rates). They benefited from cost saving measures (about 350 million euros in savings in 2016) but recorded the impact of the rise in banking taxes and regulatory costs.

CIB's cost of risk totalled 217 million euros (+5 million euros compared to 2015). Corporate Banking's cost of risk was low at 292 million euros or 25 basis points of outstanding customer loans (+154 million euros increase compared to the very low level in 2015 which benefited from provision write-backs). Global Markets' cost of risk was a 72 million euros net write-back compared to an 80 million euro provision in 2015.

The operating income of CIB was thus up by 3.8% (+4.6% at constant scope and exchange rates), at 2,943 million euros.

CIB generated, though, income that was down by 1.2%, at 2,962 million euros, compared to last year which had recorded a one-off capital gain of 74 million euros from the sale of a non-strategic stake (+3.4% at constant scope and exchange rates).

<u>In the fourth quarter 2016</u>, CIB reported a very good performance. Revenues rose by 8.0% compared to the fourth quarter 2015, at 2,821 million euros.

Global Markets' revenues, at 1,284 million euros, were up sharply by 21.9% compared to the fourth quarter 2015 with strong client business in a favourable market context. The revenues of FICC¹, at 838 million euros, were up by 22.9% with very good growth of rates, credit and bond issues. At 446 million euros, the revenues of the Equity and Prime Services business unit were up by 20.2% with good volumes growth. The revenues of Securities Services, at 466 million euros, were up by 7.6% as a result of the rise in outstandings and in transaction volumes. At 1,071 million euros, Corporate Banking's revenues were down by 4.9% compared to a very good level in the fourth quarter 2015 which had registered significant transactions.

At 1,914 million euros, operating expenses were down by 3.2% compared to the fourth quarter 2015 due to cost savings measures and despite business growth.

CIB' cost of risk totalled 70 million euros (+7 million euros compared to the fourth quarter 2015). It was still low at Corporate Banking, at 115 million euros, or 39 basis points of outstanding customer

-

<sup>&</sup>lt;sup>1</sup> Fixed Income, Currencies, and Commodities



loans, but rose by 46 million euros compared to the same quarter a year earlier due to a specific file. Global Markets' cost of risk was a net write-back of 44 million euros (net write-back of 4 million euros during the same quarter a year earlier).

CIB thus posted income up sharply, at 841 million euros (+50.8% compared to the fourth quarter 2015).

\* \*

#### **CORPORATE CENTRE**

<u>For the whole of 2016</u>, Corporate Centre revenues were 1,294 million euros compared to 910 million euros in 2015. They included the exceptional impact of +597 million euros of the capital gain from the sale of Visa Europe shares, the -59 million euros in Own Credit Adjustment (OCA) and own credit risk included in derivatives (DVA) (+314 million euros in 2015) as well as a very good contribution of Principal Investments.

Operating expenses totalled 1,189 million euros compared to 1,336 million euros in 2015. They included the exceptional impact of 159 million euros in the acquisitions' restructuring costs (171 million euros in 2015), 395 million euros in CIB transformation costs (0 in 2015) and 7 million euros restructuring costs (0 in 2015). They no longer included any Simple & Efficient costs (622 million euros in 2015): in keeping with the objective, the final costs related to this plan were booked in the fourth quarter 2015.

The cost of risk totalled 39 million euros (51 million euros in 2015).

Non-operating items totalled -121 million euros (-79 million euros in 2015). They included -181 million euros² in goodwill impairments of subsidiaries' shares (-993 million euros in goodwill impairments in 2015³). Non-operating items also included in 2015 a +716 million euros capital gain from the sale of the residual stake in Klépierre-Corio; a +123 million euros dilution capital gain due to the merger between Klépierre and Corio and the +20 million euros share of the capital gain from the sale of a non-core investment allocated to the Corporate Centre.

The Corporate Centre's pre-tax income was -55 million euros compared to -656 million euros in 2015.

<u>In the fourth quarter 2016</u>, Corporate Centre revenues were 70 million euros compared to 151 million euros in the fourth quarter 2015. They included in particular -18 million euros in Own Credit Adjustment (OCA) and own credit risk included in derivatives (DVA) (+160 million euros in the fourth quarter 2015) and a good contribution of Principal Investments.

Operating expenses came to 330 million euros compared to 381 million euros in the fourth quarter 2015. They included 48 million euros in acquisitions' restructuring costs<sup>1</sup> (54 million euros in the fourth quarter 2015), 98 million euros in CIB transformation costs (0 in the fourth quarter 2015) and 7 million euros in restructuring costs (0 in the fourth quarter 2015). They no longer included any Simple & Efficient transformation costs (232 million euros in the fourth quarter 2015).

The cost of risk totalled 56 million euros (24 million euros in the fourth quarter 2015).

<sup>&</sup>lt;sup>1</sup> LaSer, Bank BGZ, DAB Bank and GE LLD

<sup>&</sup>lt;sup>2</sup> Of which -127 million euros for BGZ's full goodwill impairment

<sup>&</sup>lt;sup>3</sup> Of which BNL bc's full goodwill impairment: -917 million euros



For reference purposes, a final exceptional provision of 100 million euros was booked in the fourth quarter 2015 in connection with the remediation plan agreed as part of the comprehensive settlement with the U.S. authorities to industrialise existing processes.

Non-operating items totalled -123 million euros (-617 million euros in the fourth quarter 2015). They included -127 million euros<sup>1</sup> in goodwill impairments (-993 million euros in goodwill impairments in 2015<sup>2</sup>). Non-operating items also included in the fourth quarter 2015 the +352 million euros capital gain from the sale of the residual stake in Klépierre-Corio.

The Corporate Centre's pre-tax income was thus -440 million euros compared to -970 million euros in the fourth quarter 2015.

\* \*

#### FINANCIAL STRUCTURE

The Group's balance sheet is rock-solid.

The fully loaded Basel 3 common equity Tier 1 ratio<sup>3</sup> was 11.5% as at 31 December 2016, up by 60 basis points compared to 31 December 2015, primarily due to the year's results after the dividend payment.

The Basel 3 fully loaded leverage ratio<sup>4</sup>, calculated on total Tier 1 capital, totalled 4.4% as at 31 December 2016 (+40 basis points compared to 31 December 2015).

The Liquidity Coverage Ratio stood at 123% as at 31 December 2016.

The Group's liquid and asset reserve immediately available totalled 305 billion euros (compared to 266 billion euros as at 31 December 2015), which is equivalent to more than one year of room to manoeuvre in terms of wholesale funding.

The evolution of the Group's ratios illustrates its solid capital generation and its ability to manage its balance sheet in a disciplined manner.

\* \*

### SUCCESS OF THE 2014-2016 BUSINESS DEVELOPMENT PLAN

The good performance of the Group this year illustrates the success of the 2014-2016 business development plan.

During the period, the Group made progress on all the major strategic priorities defined in the plan. To prepare itself for the transformations of retail banking, the Group has launched Hello bank! which already has 2.5 million customers, developed digital banks in International Retail Banking, continued to adapt the branch networks and expanded private banking in all the networks. CIB,

<sup>2</sup> Of which BNL bc's full goodwill impairment: -917 million euros

<sup>&</sup>lt;sup>1</sup> Full goodwill impairment of BGZ

<sup>&</sup>lt;sup>3</sup> Taking into account all the rules of the CRD4 directives with no transitory provisions. Subject to the provisions of Article 26.2 of Regulation (EU) No 575/2013

<sup>&</sup>lt;sup>4</sup> Taking into account all the rules of the CRD4 directives in 2019 with no transitory provisions, calculated according to the delegated act of the European Commission dated 10 October 2014



strengthened by Securities Services, gained market share on large corporate and institutional clients and developed transaction banking. All the businesses managed to adapt to the transformations in their environment, like BNL bc. which refocused the corporate sales and marketing approach on the better clients, already reaping the first positive effects in terms of its results, and CIB that grouped together its market businesses in Global Markets. Lastly, regional business development plans (Germany, Asia Pacific, CIB-North America) achieved their growth targets, as well as the specialised businesses.

Average revenue growth¹ thus attained 4.0%² per year during the period despite a much more lacklustre environment than expected due to very low interest rates. Organic revenue growth¹ was sustained (+2.2% per year on average²) thanks to the good development of the businesses and the success of the regional business development plans, despite the low interest rate environment on Domestic Markets and the impact of the reduction of the Energy & Commodities business in CIB. Targeted acquisitions (DAB Bank, GE Fleet Services Europe, 50% not yet owned by LaSer and Bank BGZ) allowed to use available capital resources while preserving limited growth of risk-weighted assets (+0.7%² per year on average) and provided a positive contribution to the growth of revenues.

Operating expenses were well contained. They benefited from the success of the Simple & Efficient plan which helped to generate 3.3 billion euros in recurring savings<sup>3</sup> since it was launched in 2013 or 500 million euros above the initial objective. They recorded however the impact of new taxes and regulations that increased by 1.3 billion euros between 2013 and 2016. Excluding the impact of new taxes and regulations, the average annual growth of operating expenses was 2.7%<sup>2</sup> per year<sup>4</sup> and only 0.7% at constant scope and exchange rates. The jaws effect was thus positive at 1.2 point per year on average excluding new taxes and regulations.

Cost of risk was also reduced and the Group thus achieved or surpassed the main financial targets of the 2014-2016 plan with return on equity excluding exceptional items of 10.3% calculated based on a 10% CET1 ratio (for a 10% target), an 11.5% fully loaded Basel 3 common equity Tier 1 ratio and a 45% dividend pay-out ratio.

During the period, the Group carried out an active Corporate Social Responsibility policy (CSR) and introduced a new Code of Conduct that lead to a large-scale online training programme for employees. Many actions by the Group, such as financing socially responsible businesses, had a positive impact on society. The Group plays an active role in energy transition: it strictly limited financing in the coal industry and successfully launched a green bond. BNP Paribas is the European leader in the Banking category for CSR criteria according to Vigeo Eiris, the extra-financial rating agency.

\* \*

#### 2017-2020 BUSINESS DEVELOPMENT PLAN

The 2017-2020 business development plan is based on the Group's integrated and diversified business model with three pillars focused on customers' needs: Domestic Markets, International Financial Services (IFS) and Corporate and Institutional Banking (CIB).

Leveraging this balanced business model, which has demonstrated its strength, the plan aims to build the bank of the future by continuing to grow the businesses and implementing an ambitious

<sup>&</sup>lt;sup>1</sup> Excluding exceptionals (+€147m in 2013; +€538m in 2016)

<sup>&</sup>lt;sup>2</sup> 2013-2016 average annual growth rate

<sup>&</sup>lt;sup>3</sup> Of which 2.5 billion euros during the 2014-2016 period

<sup>&</sup>lt;sup>4</sup> 4.2% a year on average including new taxes and regulations



programme of digital transformation, new customer experience, and cost savings in strict compliance with the Corporate Social Responsibility policy.

The plan, which is based on conservative macroeconomic assumptions, factors in regulatory constraints expected by 2020 which continue to grow in the current Basel 3 regulatory framework (introduction of Net Stable Funding ratio (NSFR), TLAC requirement on top of the capital constraints...).

In this context, headwinds will continue to be strong at the beginning of the period before letting up in 2019-2020. On average, the Group's target is revenue growth above or equal to 2.5% per year in order to raise the ROE to 10% in 2020.

The Group is targeting an average growth of net income in excess of 6.5% per year for the whole period which will allow, with a 50% dividend pay-out ratio, to grow the dividend by 9% per year on average, and reach a 12% CET1 ratio in 2020.

The 2017-2020 business development plan is based on an ambitious transformation programme in all the operating divisions and on differentiated development strategies between Domestic Markets, IFS and CIB:

## <u>An ambitious programme of new customer experience, digital transformation & savings in all the divisions</u>

In all the divisions, the Group will implement an ambitious transformation programme that aims at the same time to implement a new customer experience, the acceleration of digital transformation and improvement of operating efficiency.

It will rely on the success of a significant number of initiatives already underway in terms of products, apps and digital platforms (such as, for example, Hello bank! and Wa! in Domestic Markets, Cepteteb and BGZ Optima in IFS, Centric and Cortex in CIB), Tech Labs (such as l'Atelier and l'Echangeur) and incubators (such as the International Hackathon and Wai).

The Group plans to invest 3 billion euros between 2017 and 2019 in this programme that will generate 3.4 billion euros in savings during the same period and 2.7 billion in annual recurring savings starting from 2020 with a balanced contribution of all the divisions.

Five levers will be implemented in all the divisions to renew the customer experience and build a more digital and efficient bank: implement new customer journeys (new services, and digital, expanded, seamless and personalised journeys); improve the operational model by streamlining end-to-end processes, simplifying the organisations, and developing mutualised platforms; adapt information systems by incorporating in particular new technologies in order to accelerate digital and by promoting agile practices; better use data by leveraging them for customers' benefit and by reinforcing data storage, protection and analysis capacities; and, lastly, develop more digital, collaborative and agile work practices.

#### Differentiated business development strategies per division

In an interest rate environment that will improve only very gradually and given new client expectations influenced by digital usages, Domestic Markets will reinforce the sales and marketing drive with new customer experiences, enhanced attractiveness of the offering and new services. The division will improve its operating efficiency by actively continuing to adapt the branch networks, transforming the operating model and accelerating digitalisation. In a risk environment that will continue to be favourable, it will continue its cost of risk control policy in Italy. The target of

\_

<sup>&</sup>lt;sup>1</sup> At constant regulatory framework



Domestic Markets<sup>1</sup> is thus an average annual revenue growth of more than 0.5% per year until 2020, a 3 point reduction in its cost income ratio and a return on equity<sup>2</sup> above 17.5% in 2020 (+2 points compared to 2016).

As a growth engine for the Group, International Financial Services will strengthen its positions by accelerating the development (new offerings, new partnerships, new regions for the specialised businesses), consolidating the leading positions of the businesses and continuing to expand retail banking outside of the Eurozone. The division will continue to adapt to future constraints (MIFID 2, etc.) and improve its operating efficiency, in particular by accelerating digital transformation and streamlining processes. The target of IFS³ is thus an average annual revenue growth of more than 5% per year until 2020, a 5 point reduction in its cost income ratio and a 20% return on equity² in 2020 (+2 points compared to 2016).

CIB will capitalise on the good start of its plan in 2016 in all its dimensions: resource optimisation, cost reduction and revenue growth. The operating division will extend to 2020 all the actions under way and accelerate the operating and digital transformation. It will expand its corporate and institutional client base, continue to grow fee-generating businesses (advisory services, cash management, Securities Services) and continue to leverage its regional positions to develop international services. It will also expand its client base in Europe, in particular in the countries of Northern Europe (Germany, Netherlands, etc.), and will continue to develop cooperations with other businesses in the Group. The target of CIB is thus an average annual revenue growth of more than 4.5% per year until 2020, a 8 point reduction in its cost income ratio and a return on equity<sup>2</sup> of more than 19% in 2020 (+6 points compared to 2016).

\* \*

<sup>1</sup> Including 100% of Private Banking (excluding PEL/CEL effects)

<sup>&</sup>lt;sup>2</sup> Return on notional equity (RONE)

<sup>&</sup>lt;sup>3</sup> Excluding First Hawaiian Bank

Page left intentionally blank



#### **CONSOLIDATED PROFIT AND LOSS ACCOUNT**

	4Q16	4Q15	4Q16 /	3Q16	4Q16 /	2016	2015	2016 /
€m			4Q15		3Q16			2015
Revenues	10,656	10,449	+2.0%	10,589	+0.6%	43,411	42,938	+1.1%
Operating Expenses and Dep.	-7,444	-7,406	+0.5%	-7,217	+3.1%	-29,378	-29,254	+0.4%
Gross Operating Income	3,212	3,043	+5.6%	3,372	-4.7%	14,033	13,684	+2.6%
Cost of Risk	-950	-968	-1.9%	-764	+24.3%	-3,262	-3,797	-14.1%
Costs related to the comprehensive settlement with US authorities	0	-100	n.s.	0	n.s.	0	-100	n.s.
Operating Income	2,262	1,975	+14.5%	2,608	-13.3%	10,771	9,787	+10.1%
Share of Earnings of Equity-Method Entities	151	154	-1.9%	163	-7.4%	633	589	+7.5%
Other Non Operating Items	-146	-656	-77.7%	9	n.s.	-194	3	n.s.
Non Operating Items	5	-502	n.s.	172	-97.1%	439	592	-25.8%
Pre-Tax Income	2,267	1,473	+53.9%	2,780	-18.5%	11,210	10,379	+8.0%
Corporate Income Tax	-721	-719	+0.3%	-790	-8.7%	-3,095	-3,335	-7.2%
Net Income Attributable to Minority Interests	-104	-89	+16.9%	-104	-0.0%	-413	-350	+18.0%
Net Income Attributable to Equity Holders	1,442	665	n.s.	1,886	-23.5%	7,702	6,694	+15.1%
Cost/Income	69.9%	70.9%	-1.0 pt	68.2%	+1.7 pt	67.7%	68.1%	-0.4 pt

BNP Paribas' financial disclosures for the fourth quarter 2016 and for the year 2016 are contained in this press release and in the presentation attached herewith.

All legally required disclosures, including the Registration document, are available online at http://invest.bnpparibas.com in the "Results" section and are made public by BNP Paribas pursuant to the requirements under Article L.451-1-2 of the French Monetary and Financial Code and Articles 222-1 et seq. of the Autorité des Marchés Financiers' general rules.



## **4Q16 – RESULTS BY CORE BUSINESSES**

		Domestic	International	CIB	Operating	Other	Group
		Markets	Financial		Divisions	Activities	
			Services				
€m							
Revenues		3,740	4,025	2,821	10,586	70	10,656
	%Change/4Q15	-1.1%	+3.1%	+8.0%	+2.8%	-53.6%	+2.0%
	%Change/3Q16	-1.1%	+2.0%	-2.9%	-0.5%	n.s.	+0.6%
Operating Expenses and Dep.		-2,719	-2,481	-1,914	-7,114	-330	-7,444
	%Change/4Q15	+2.8%	+3.2%	-3.2%	+1.3%	-13.3%	+0.5%
	%Change/3Q16	+9.0%	+7.0%	-5.4%	+4.1%	-13.4%	+3.1%
Gross Operating Income	Ü	1,022	1,544	907	3,472	-260	3,212
<b>3</b>	%Change/4Q15	-10.1%	+2.9%	+42.6%	+6.1%	+13.2%	+5.6%
	%Change/3Q16	-20.7%	-5.1%	+2.7%	-8.6%	-39.0%	-4.7%
Cost of Risk	· ·	-399	-425	-70	-894	-56	-950
	%Change/4Q15	-15.3%	+3.6%	+11.4%	-5.3%	n.s.	-1.9%
	%Change/3Q16	+21.8%	+13.1%	-5.7%	+15.0%	n.s.	+24.3%
Costs related to the comprehensive settlement with	US authorities	0	0	0	0	0	0
	%Change/4Q15	n.s.	n.s.	n.s.	n.s.	n.s.	n.s.
	%Change/3Q16	n.s.	n.s.	n.s.	n.s.	n.s.	n.s.
Operating Income		623	1,118	837	2,578	-316	2,262
	%Change/4Q15	-6.5%	+2.7%	+46.0%	+10.7%	-10.6%	+14.5%
	%Change/3Q16	-35.2%	-10.6%	+3.5%	-14.6%	-23.4%	-13.3%
Share of Earnings of Equity-Method Entities		13	116	9	138	13	151
Other Non Operating Items		-6	1	-5	-10	-136	-146
Pre-Tax Income		630	1,236	841	2,707	-440	2,267
	%Change/4Q15	-7.4%	+2.5%	+50.8%	+10.8%	-54.7%	+53.9%
	%Change/3Q16	-36.2%	-10.0%	+3.6%	-14.7%	+12.3%	-18.5%

		Domestic	International	CIB	Operating	Other	Group
		Markets	Financial		Divisions	Activities	
			Services				
€m							
Revenues		3,740	4,025	2,821	10,586	70	10,656
•	4Q 15	3,782	3,903	2,612	10,298	151	10,449
;	3Q16	3,782	3,946	2,905	10,634	-45	10,589
Operating Expenses and Dep.		-2,719	-2,481	-1,914	-7,114	-330	-7,444
•	4Q 15	-2,646	-2,403	-1,976	-7,025	-381	-7,406
;	3Q16	-2,494	-2,319	-2,022	-6,836	-381	-7,217
Gross Operating Income		1,022	1,544	907	3,472	-260	3,212
•	4Q 15	1,137	1,500	636	3,273	-230	3,043
;	3Q16	1,288	1,627	883	3,798	-426	3,372
Cost of Risk		-399	-425	-70	-894	-56	-950
4	4Q 15	-471	-411	-63	-944	-24	-968
;	3Q16	-327	-376	-74	-777	13	-764
Costs related to the comprehensive settlement with US authorities		0	0	0	0	0	0
4	4Q 15	0	0	0	0	-100	-100
;	3Q16	0	0	0	0	0	0
Operating Income		623	1,118	837	2,578	-316	2,262
•	4Q 15	666	1,089	574	2,329	-354	1,975
;	3Q16	961	1,251	809	3,021	-413	2,608
Share of Earnings of Equity-Method Entities		13	116	9	138	13	151
4	4Q 15	21	117	10	149	5	154
;	3Q16	18	122	2	141	22	163
Other Non Operating Items		-6	1	-5	-10	-136	-146
•	4Q 15	-7	0	-27	-34	-622	-656
;	3Q16	8	1	1	9	0	9
Pre-Tax Income		630	1,236	841	2,707	-440	2,267
4	4Q 15	680	1,206	558	2,443	-970	1,473
;	3Q16	987	1,373	812	3,171	-391	2,780
Corporate Income Tax							-721
Net Income Attributable to Minority Interests							-104
Net Income Attributable to Equity Holders							1,442



## 2016 - RESULTS BY CORE BUSINESSES

		Domestic	International	CIB	Operating	Other	Group
		Markets	Financial		Divisions	Activities	
			Services				
€m							
Revenues		15,170	15,479	11,469	42,117	1,294	43,411
	%Change/2015	-0.4%	+1.2%	-0.3%	+0.2%	+42.1%	+ 1.1%
Operating Expenses and Dep.		-10,336	-9,544	-8,309	-28,189	-1,189	-29,378
	%Change/2015	+2.1%	+2.3%	-1.8%	+1.0%	-11.0%	+0.4%
Gross Operating Income		4,834	5,935	3,160	13,928	105	14,033
	%Change/2015	-5.2%	-0.4%	+3.6%	-1.3%	n.s.	+2.6%
Cost of Risk		-1,509	-1,496	-217	-3,223	-39	-3,262
	%Change/2015	-16.6%	-13.1%	+2.3%	-14.0%	-23.7%	-14.1%
Costs related to the comprehensive settlement with US	authorities	0	0	0	0	0	0
	%Change/2015	n.s.	n.s.	n.s.	n.s.	n.s.	n.s.
Operating Income		3,324	4,439	2,943	10,705	66	10,771
	%Change/2015	+ 1.1%	+4.7%	+3.8%	+3.3%	n.s.	+ 10.1%
Share of Earnings of Equity-Method Entities		53	477	20	550	83	633
Other Non Operating Items		2	8	-1	10	-204	-194
Pre-Tax Income		3,379	4,924	2,962	11,265	-55	11,210
	%Change/2015	+2.3%	•	-1.2%	+2.1%	-91.6%	+8.0%
Corporate Income Tax	3						-3,095
Net Income Attributable to Minority Interests							-413
Net Income Attributable to Equity Holders							7,702



## **QUARTERLY SERIES**

€m	4Q16	3Q16	2Q16	1Q16	4Q15	3Q15	2Q15	1Q15
GROUP								
Revenues	10,656	10,589	11,322	10,844	10,449	10,345	11,079	11,065
Operating Expenses and Dep.	-7,444	-7,217	-7,090	-7,627	-7,406	-6,957	-7,083	-7,808
Gross Operating Income	3,212	3,372	4,232	3,217	3,043	3,388	3,996	3,257
Cost of Risk	-950	-764	-791	-757	-968	-882	-903	-1,044
Costs related to the comprehensive settlement with US authorities	0	0	0	0	-100	0	0	0
Operating Income	2,262	2,608	3,441	2,460	1,975	2,506	3,093	2,213
Share of Earnings of Equity-Method Entities	151	163	165	154	154	134	164	137
Other Non Operating Items	-146	9	-81	24	-656	29	428	202
Pre-Tax Income	2,267	2,780	3,525	2,638	1,473	2,669	3,685	2,552
Corporate Income Tax	-721	-790	-864	-720	-719	-770	-1,035	-811
Net Income Attributable to Minority Interests	-104	-104	-101	-104	-89	-73	-95	-93
Net Income Attributable to Equity Holders	1,442	1,886	2,560	1,814	665	1,826	2,555	1,648
Cost/Income	69.9%	68.2%	62.6%	70.3%	70.9%	67.2%	63.9%	70.6%



€m	4Q16	3Q16	2Q16	1Q16	4Q15	3Q15	2Q15	1Q15
RETAIL BANKING & SERVICES Excluding PEL/CEL E								
Revenues	7,758	7,735	7,636	7,522	7,681	7,582	7,719	7,571
Operating Expenses and Dep.	-5,200	-4,813	-4,681	-5,187	-5,049	-4,701	-4,636	-5,074
Gross Operating Income	2,558	2,922	2,956	2,335	2,632	2,881	3,082	2,496
Cost of Risk	-824	-704	-740	-738	-882	-837	-865	-950
Operating Income	1,733	2,218	2,216	1,598	1,750	2,045	2,218	1,546
Share of Earnings of Equity-Method Entities	130	140	124	136	138	117	139	115
Other Non Operating Items	-5	9	-2	8	-8	20	-2	-10
Pre-Tax Income	1,858	2,367	2,339	1,742	1,881	2,182	2,355	1,651
Allocated Equity (€bn, year to date)	49.0	48.8	48.6	48.7	48.4	48.4	48.3	47.7
€m	4Q16	3Q16	2Q16	1Q16	4Q15	3Q15	2Q15	1Q15
RETAIL BANKING & SERVICES								
Revenues	7,765	7,728	7,615	7,540	7,685	7,580	7,713	7,543
Operating Expenses and Dep.	-5,200	-4,813	-4,681	-5,187	-5,049	-4,701	-4,636	-5,074
Gross Operating Income	2,565	2,915	2,935	2,353	2,637	2,879	3,077	2,469
Cost of Risk	-824	-704	-740	-738	-882	-837	-865	-950
Operating Income	1,741	2,212	2,195	1,616	1,755	2,042	2,212	1,519
Share of Earnings of Equity-Method Entities	130	140	124	136	138	117	139	115
Other Non Operating Items	-5	9	-2	8	-8	20	-2	-10
Pre-Tax Income								
	1,866	2,360	2,318	1,760	1,885	2,180	2,349	1,623
Allocated Equity (€bn, year to date)	49.0	48.8	48.6	48.7	48.4	48.4	48.3	47.7
€m	4Q16	3Q16	2Q16	1Q16	4Q15	3Q15	2Q15	1Q15
DOMESTIC MARKETS (including 100% of Private Bar	nking in France	e, Italy, Belgiui	m and Luxemb	ourg)* Excludi	ng PEL/CEL Ef	fects		
Revenues	3,866	3,923	3,962	3,963	3,905	3,920	3,982	3,991
Operating Expenses and Dep.	-2,794	-2,567	-2,449	-2,818	-2,713	-2,526	-2,398	-2,755
Gross Operating Income	1,072	1,356	1,513	1,145	1,191	1,394	1,584	1,235
Cost of Risk	-399	-329	-388	-399	-471	-419	-433	-490
Operating Income	674	1,028	1,124	746	721	975	1,152	745
Share of Earnings of Equity-Method Entities	14	18	13	9	22	14	9	5
Other Non Operating Items	-6	8	2	-2	-7	-7	-4	-15
Pre-Tax Income	681	1,054	1,140	753	735	981	1,156	736
Income Attributable to Wealth and Asset Management	-59	-61	-63	-63	-60	-71	-72	-70
Pre-Tax Income of Domestic Markets	622	993	1,076	690	675	911	1,084	666
Allocated Equity (€bn, year to date)	23.0	22.9	22.9	22.9	22.7	22.6	22.6	22.6
€m	4Q16	3Q16	2Q16	1Q16	4Q15	3Q15	2Q15	1Q15
DOMESTIC MARKETS (including 2/3 of Private Banki	ng in France, I	taly, Belgium a	and Luxembou	ırg)				
Revenues	3,740	3,782	3,803	3,844	3,782	3,781	3,842	3,821
Operating Expenses and Dep.	-2,719	-2,494	-2,378	-2,745	-2,646	-2,459	-2,336	-2,685
Gross Operating Income	1,022	1,288	1,425	1,099	1,137	1,322	1,506	1,136
Cost of Risk	-399	-327	-385	-398	-471	-420	-432	-488
Operating Income	623	961	1,040	701	666	902	1,074	648
Share of Earnings of Equity-Method Entities	13	18	13	9	21	14	9	
Other Non Operating Items	-6	8	2	-2	-7	-7	-4	-15
Pre-Tax Income	630	987	1,055	708	680	908	1,078	638
								22.6
Allocated Equity (€bn, year to date)	23.0	22.9	22.9	22.9	22.7	22.6	22.6	2

<sup>\*</sup> Including 100% of Private Banking for Revenues down to Pre-tax income line items



€m	4Q16	3Q16	2Q16	1Q16	4Q15	3Q15	2Q15	1Q15
FRENCH RETAIL BANKING (including 100% of Private Ba	nking in France	e)*						
Revenues	1,556	1,594	1,587	1,661	1,608	1,649	1,663	1,646
Incl. Net Interest Income	907	916	879	972	951	959	929	934
Incl. Commissions	649	678	709	689	657	690	734	713
Operating Expenses and Dep.	-1,216	-1,178	-1,106	-1,173	-1,207	-1,172	-1,097	-1,164
Gross Operating Income	340	416	481	488	401	477	565	483
Cost of Risk	-124	-72	-72	-73	-88	-79	-87	-89
Operating Income	215	345	408	415	313	398	478	394
Non Operating Items	1	0	1	1	1	1	1	1
Pre-Tax Income	217	345	409	416	314	398	479	395
Income Attributable to Wealth and Asset Management	-32	-34	-32	-39	-34	-41	-43	-42
Pre-Tax Income of French Retail Banking	184	310	377	377	281	358	436	353
Allocated Equity (€bn, year to date)	8.7	8.6	8.5	8.6	8.3	8.3	8.3	8.3
€m	4Q16	3Q16	2Q16	1Q16	4Q15	3Q15	2Q15	1Q15
FRENCH RETAIL BANKING (including 100% of Private Ba	nking in France	e)* Excluding Pl	EL/CEL Effects**					
Revenues	1,548	1,601	1,608	1,643	1,603	1,651	1,668	1,674
Incl. Net Interest Income	899	923	900	954	946	961	935	961
Incl. Commissions	649	678	709	689	657	690	734	713
Operating Expenses and Dep.	-1,216	-1,178	-1,106	-1,173	-1,207	-1,172	-1,097	-1,164
Gross Operating Income	332	423	502	470	396	479	571	510
Cost of Risk	-124	-72	-72	-73	-88	-79	-87	-89
Operating Income	208	351	430	397	308	400	484	422
Non Operating Items	1	0	1	1	1	1	1	1
Pre-Tax Income	209	351	430	398	309	401	485	422
Income Attributable to Wealth and Asset Management	-32	-34	-32	-39	-34	-41	-43	-42
Pre-Tax Income of French Retail Banking	177	317	398	359	276	360	442	380
Allocated Equity (€bn, year to date)	8.7	8.6	8.5	8.6	8.3	8.3	8.3	8.3
€m	4Q16	3Q16	2Q16	1Q16	4Q15	3Q15	2Q15	1Q15
FRENCH RETAIL BANKING (including 2/3 of Private Banki	ing in France)							
Revenues	1,485	1,523	1,516	1,588	1,539	1,576	1,588	1,570
Operating Expenses and Dep.	-1,178	-1,141	-1,068	-1,139	-1,173	-1,141	-1,065	-1,130
Gross Operating Income	307	382	448	450	367	436	523	440
Cost of Risk	-124	-71	-72	-73	-87	-79	-87	-88
Operating Income	183	311	376	377	280	357	436	352
Non Operating Items	1	0	1	1	1	1	1	1
Pre-Tax Income	184	310	377	377	281	358	436	353
Allocated Equity (€bn, year to date)	8.7	8.6	8.5	8.6	8.3	8.3	8.3	8.3

<sup>\*</sup> Including 100% of Private Banking for the Revenues to Pre-tax income items

<sup>\*\*</sup> Reminder on PEL/CEL provision: this provision takes into account the risk generated by Plans Epargne Logement (PEL) and Comptes Epargne Logement (CEL) during their whole lifetime.

€m	4Q16	3Q16	2Q16	1Q16	4Q15	3Q15	2Q15	1Q15
PEL/CEL effects	8	-7	-21	18	5	-2	-6	-28



€m	4Q16	3Q16	2Q16	1Q16	4Q15	3Q15	2Q15	1Q15
BNL banca commerciale (Including 100% of Private Bank	ing in Italy)*							
Revenues	745	741	749	737	781	763	797	809
Operating Expenses and Dep.	-543	-448	-433	-462	-550	-446	-443	-464
Gross Operating Income	202	293	317	275	230	317	354	345
Cost of Risk	-229	-215	-242	-274	-300	-309	-318	-321
Operating Income	-27	78	74	1	-70	8	36	24
Non Operating Items	0	0	0	0	0	0	0	-1
Pre-Tax Income	-27	78	74	1	-70	8	36	23
Income Attributable to Wealth and Asset Management	-10	-9	-9	-10	-10	-9	-11	-10
Pre-Tax Income of BNL bc	-36	70	65	-8	-80	-1	24	13
Allocated Equity (€bn, year to date)	5.7	5.8	5.9	6.0	6.5	6.5	6.5	6.6
€m	4Q16	3Q16	2Q16	1Q16	4Q15	3Q15	2Q15	1Q15
BNL banca commerciale (Including 2/3 of Private Banking	in Italy)							
Revenues	725	721	730	718	762	745	777	790
Operating Expenses and Dep.	-533	-438	-423	-453	-541	-437	-434	-455
Gross Operating Income	192	284	307	265	221	308	342	335
Cost of Risk	-229	-214	-242	-274	-301	-309	-318	-321
Operating Income	-36	70	65	-8	-80	-1	24	14
Non Operating Items	0	0	0	0	0	0	0	-1
Pre-Tax Income	-36	70	65	-8	-80	-1	24	13
Allocated Equity (€bn, year to date)	5.7	5.8	5.9	6.0	6.5	6.5	6.5	6.6
€m	4Q16	3Q16	2Q16	1Q16	4Q15	3Q15	2Q15	1Q15
BELGIAN RETAIL BANKING (Including 100% of Private Ba	anking in Belgiur	n)*						
Revenues	908	914	923	917	882	880	893	897
Operating Expenses and Dep.	-661	-575	-555	-791	-588	-576	-525	-773
Gross Operating Income	247	339	367	126	295	305	368	123
Cost of Risk	-9	-19	-49	-21	-52	2	-2	-34
Operating Income	237	320	318	106	243	306	366	90
Share of Earnings of Equity-Method Entities	2	5	5	-4	3	3	5	-1
Other Non Operating Items	-1	-2	0	0	5	-7	-4	-13
Pre-Tax Income	239	323	323	102	250	303	367	76
Income Attributable to Wealth and Asset Management	-17	-18	-21	-14	-14	-20	-17	-17
Pre-Tax Income of Belgian Retail Banking	222	305	302	88	235	283	350	60
Allocated Equity (€bn, year to date)	4.7	4.7	4.7	4.6	4.5	4.5	4.5	4.4
€m	4Q16	3Q16	2Q16	1Q16	4Q15	3Q15	2Q15	1Q15
BELGIAN RET ALL BANKING (Including 2/3 of Private Bank	ing in Belgium)							
Revenues	867	871	878	875	846	838	856	852
Operating Expenses and Dep.	-636	-550	-534	-763	-565	-551	-506	-747
Gross Operating Income	230	321	344	112	280	286	350	105
Cost of Risk	-10	-19	-46	-20	-52	0	-1	-32
Operating Income	221	302	297	92	228	286	349	73
Share of Earnings of Equity-Method Entities	2	5	5	-4	3	3	5	-1
Other Non Operating Items	-1	-2	0	0	5	-7	-4	-13
Pre-Tax Income	222	305	302	88	235	283	350	60
Allocated Equity (€bn, year to date)	4.7	4.7	4.7	4.6	4.5	4.5	4.5	4.4

<sup>\*</sup> Including 100% of Private Banking for the Revenues to Pre-tax income items



€m	4Q16	3Q16	2Q16	1Q16	4Q15	3Q15	2Q15	1Q15
OTHER DOMESTIC MARKETS ACTIVITIES INCLUDING	LUXEMBOUR	G (Including 10	0% of Private Ba	nking in Luxemb	oourg)*			
Revenues	666	669	681	666	638	625	624	611
Operating Expenses and Dep.	-374	-367	-355	-393	-368	-332	-332	-354
Gross Operating Income	292	302	327	273	270	293	292	257
Cost of Risk	-37	-23	-25	-31	-31	-33	-26	-47
Operating Income	255	279	302	242	240	260	266	210
Share of Earnings of Equity-Method Entities	10	13	8	12	18	10	3	5
Other Non Operating Items	-6	10	3	-2	-13	0	0	-1
Pre-Tax Income	260	301	312	252	245	270	269	214
Income Attributable to Wealth and Asset Management	0	0	-1	-1	-1	-1	-1	-1
Pre-Tax Income of Other Domestic Markets	259	301	311	251	244	269	267	213
Allocated Equity (€bn, year to date)	3.8	3.8	3.8	3.8	3.5	3.4	3.4	3.3
€m	4Q16	3Q16	2Q16	1Q16	4Q15	3Q15	2Q15	1Q15
OTHER DOMESTIC MARKETS ACTIVITIES INCLUDING	LUXEMBOUR	G (Including 2/3	of Private Banki	ng in Luxembou	ırg)			
Revenues	663	666	679	663	636	622	621	608
Operating Expenses and Dep.	-372	-365	-353	-391	-366	-330	-331	-353
Gross Operating Income	291	301	326	272	269	292	290	255
Cost of Risk	-36	-23	-25	-31	-31	-33	-26	-47
Operating Income	255	278	301	241	238	259	265	209
Share of Earnings of Equity-Method Entities	10	13	8	12	18	10	3	5
Other Non Operating Items	-6	10	3	-2	-13	0	0	-1
Pre-Tax Income	259	301	311	251	244	269	267	213
Allocated Equity (€bn, year to date)	3.8	3.8	3.8	3.8	3.5	3.4	3.4	3.3

<sup>\*</sup> Including 100% of Private Banking for the Revenues to Pre-tax income items



€m	4Q16	3Q16	2Q16	1Q16	4Q15	3Q15	2Q15	1Q15
INTERNATIONAL FINANCIAL SERVICES								
Revenues	4,025	3,946	3,813	3,696	3,903	3,799	3,871	3,722
Operating Expenses and Dep.	-2,481	-2,319	-2,303	-2,442	-2,403	-2,242	-2,300	-2,389
Gross Operating Income	1,544	1,627	1,510	1,254	1,500	1,558	1,571	1,333
Cost of Risk	-425	-376	-355	-339	-411	-417	-432	-462
Operating Income	1,118	1,251	1,155	915	1,089	1,141	1,138	871
Share of Earnings of Equity-Method Entities	116	122	111	127	117	103	131	109
Other Non Operating Items	1	1	-4	10	0	27	2	5
Pre-Tax Income	1,236	1,373	1,262	1,052	1,206	1,272	1,271	985
Allocated Equity (€bn, year to date)	26.1	25.9	25.7	25.8	25.7	25.7	25.7	25.0
€m	4Q16	3Q16	2Q16	1Q16	4Q15	3Q15	2Q15	1Q15
PERSONAL FINANCE								,
Revenues	1,185	1,177	1,168	1,149	1,161	1,174	1,164	1,161
Operating Expenses and Dep.	-598	-544	-547	-609	-580	-545	-581	-609
Gross Operating Income	587	632	621	540	581	629	583	552
Cost of Risk	-269	-240	-248	-221	-309	-287	-288	-292
Operating Income	317	392	373	319	273	342	295	260
Share of Earnings of Equity-Method Entities	18	18	-8	13	21	22	15	17
Other Non Operating Items	-2	0	-1	1	-1	0	2	-2
Pre-Tax Income	334	411	364	333	293	364	312	276
Allocated Equity (€bn, year to date)	4.9	4.9	4.8	4.8	4.5	4.5	4.4	4.2
€m	4Q16	3Q16	2Q16	1Q16	4Q15	3Q15	2Q15	1Q15
EUROPE-MEDITERRANEAN (Including 100% of Private	Banking in Turke	ey)*						
Revenues	630	659	616	608	626	617	663	609
Operating Expenses and Dep.	-431	-413	-429	-432	-444	-404	-408	-452
Gross Operating Income	200	245	187	176	183	213	255	158
Cost of Risk	-127	-127	-87	-96	-96	-112	-109	-150
Operating Income	73	118	100	80	87	101	146	8
Share of Earnings of Equity-Method Entities	49	48	53	50	46	44	42	42
Other Non Operating Items	-1	0	-4	2	1	0	-2	1
Pre-Tax Income	121	166	149	132	134	145	186	51
Income Attributable to Wealth and Asset Management	-1	0	-1	-1	-1	-1	-1	-1
Pre-Tax Income of EUROPE-MEDITERRANEAN	120	165	149	132	133	145	185	51
Allocated Equity (€bn, year to date)	5.2	5.2	5.2	5.1	5.4	5.4	5.4	5.3
€m	4Q16	3Q16	2Q16	1Q16	4Q15	3Q15	2Q15	1Q15
EUROPE-MEDIT ERRANEAN (Including 2/3 of Private Ba	nking in Turkey)							
Revenues	628	656	614	606	625	614	661	607
Operating Expenses and Dep.	-429	-411	-428	-431	-442	-403	-406	-450
Gross Operating Income	199	245	187	176	182	212	254	157
Cost of Risk	-127	-127	-87	-96	-96	-112	-109	-150
Operating Income	72	118	100	80	86	100	145	8
Share of Earnings of Equity-Method Entities	49	48	53	50	46	44	42	42
Other Non Operating Items	-1	0	-4	2	1	0	-2	1
Pre-Tax Income	120	165	149	132	133	145	185	51
Allocated Equity (€bn, year to date)	5.2	5.2	5.2	5.1	5.4	5.4	5.4	5.3

<sup>\*</sup> Including 100% of Private Banking for the Revenues to Pre-tax income items



€m	4Q16	3Q16	2Q16	1Q16	4Q15	3Q15	2Q15	1Q15
BANCWEST (Including 100% of Private Banking in United								
Revenues	795	728	688	773	735	702	731	667
Operating Expenses and Dep.	-521	-501	-482	-534	-481	-465	-466	-470
Gross Operating Income	274	227	207	239	253	237	265	197
Cost of Risk	-23	-14	-23	-25	4	-19	-16	-19
Operating Income	251	213	184	214	257	218	249	178
Share of Earnings of Equity-Method Entities	0	0	0	0	0	0	0	0
Other Non Operating Items	4	1	1	10	2	25	1	3
Pre-Tax Income	255	214	184	225	260	243	250	180
Income Attributable to Wealth and Asset Management	-5	-4	-3	-3	-3	-3	-2	-2
Pre-Tax Income of BANCWEST	251	210	181	221	257	240	248	178
Allocated Equity (€bn, year to date)	6.3	6.2	6.3	6.4	6.3	6.3	6.3	6.0
€m	4Q16	3Q16	2Q16	1Q16	4Q15	3Q15	2Q15	1Q15
BANCWEST (Including 2/3 of Private Banking in United States)	•							
Revenues	782	716	677	762	724	692	721	658
Operating Expenses and Dep.	-513	-493	-474	-526	-474	-457	-459	-463
Gross Operating Income	269	223	203	236	250	234	262	195
Cost of Risk	-23	-14	-23	-25	4	-19	-16	-19
Operating Income	246	209	180	211	255	215	247	175
Non Operating Items	4	1	1	10	2	25	1	3
Pre-Tax Income	251	210	181	221	257	240	248	178
Allocated Equity (€bn, year to date)	6.3	6.2	6.3	6.4	6.3	6.3	6.3	6.0
€m	4Q16	3Q16	2Q16	1Q16	4Q15	3Q15	2Q15	1Q15
INSURANCE								
Revenues	636	679	611	456	604	579	562	575
Operating Expenses and Dep.	-315	-299	-278	-309	-302	-278	-276	-301
Gross Operating Income	321	380	333	147	302	301	286	275
Cost of Risk	-1	3	1	-1	-4	2	-4	0
Operating Income	320	383	334	146	298	304	282	275
Share of Earnings of Equity-Method Entities	36	44	54	55	40	28	60	42
Other Non Operating Items	0	0	0	-3	-1	0	1	0
Pre-Tax Income	356	427	387	199	337	332	343	316
Allocated Equity (€bn, year to date)	7.5	7.4	7.4	7.4	7.4	7.3	7.3	7.3
€m	4Q16	3Q16	2Q16	1Q16	4Q15	3Q15	2Q15	1Q15
WEALTH AND ASSET MANAGEMENT								
Revenues	794	718	743	723	789	739	764	720
Operating Expenses and Dep.	-626	-572	-577	-567	-605	-558	-579	-566
Gross Operating Income	168	146	166	156	184	181	185	154
Cost of Risk	-5	3	3	3	-7	-1	-16	-1
Operating Income	163	149	169	159	177	180	169	153
Share of Earnings of Equity-Method Entities	13	12	13	8	11	10	14	8
Other Non Operating Items	0	0	0	0	-3	2	0	3
Pre-Tax Income	176	161	181	167	185	191	183	165
Allocated Equity (€bn, year to date)	2.1	2.1	2.1	2.1	2.2	2.2	2.2	2.2

<sup>\*</sup> Including 100% of Private Banking for the Revenues to Pre-tax income items



€m	4Q16	3Q16	2Q16	1Q16	4Q15	3Q15	2Q15	1Q15
CORPORATE AND INSTITUTIONAL BANKING								
Revenues	2,821	2,905	3,056	2,686	2,612	2,567	3,014	3,313
Operating Expenses and Dep.	-1,914	-2,022	-2,115	-2,258	-1,976	-1,955	-2,051	-2,475
Gross Operating Income	907	883	942	428	636	612	963	838
Cost of Risk	-70	-74	-46	-28	-63	-40	-14	-96
Operating Income	837	809	896	400	574	572	948	742
Share of Earnings of Equity-Method Entities	9	2	13	-3	10	2	13	8
Other Non Operating Items	-5	1	-2	6	-27	-2	20	136
Pre-Tax Income	841	812	907	403	558	573	981	885
Allocated Equity (€bn, year to date)	22.2	22.2	22.0	21.9	21.6	21.6	21.5	20.6
Allocated Equity (EDI), year to date)	22.2	22.2	22.0	21.9	21.0	21.0	21.0	20.0
€m	4Q16	3Q16	2Q16	1Q16	4Q15	3Q15	2Q15	1Q15
CORPORATE BANKING								
Revenues	1,071	958	1,037	929	1,126	877	1,015	988
Operating Expenses and Dep.	-567	-591	-601	-693	-606	-584	-611	-669
Gross Operating Income	504	368	436	236	520	293	404	319
Cost of Risk	-115	-79	-42	-55	-69	-50	55	-73
Operating Income	388	289	394	181	451	243	459	246
Non Operating Items	14	-3	2	0	-10	-1	32	139
Pre-Tax Income	402	286	396	181	441	242	491	385
Allocated Equity (€bn, year to date)	12.4	12.3	12.3	12.2	11.4	11.4	11.3	11.0
€m	4Q16	3Q16	2Q16	1Q16	4Q15	3Q15	2Q15	1Q15
GLOBAL MARKETS								
Revenues	1,284	1,490	1,558	1,318	1,053	1,245	1,526	1,886
incl. FICC	838	1,082	1,050	890	682	766	900	1,159
incl. Equity & Prime Services	446	408	509	428	371	478	626	728
Operating Expenses and Dep.	-967	-1,065	-1,139	-1,184	-980	-1,001	-1,073	-1,450
	-907 <b>317</b>	-1,005 <b>425</b>	-1,139 <b>419</b>	134	-900 <b>73</b>	-1,001 <b>243</b>	-1,073 <b>453</b>	-1,430 <b>436</b>
Gross Operating Income								
Cost of Risk	44	5	-4	27	4	11	-72	-23
Operating Income	361	430	415	160	77	254	380	413
Share of Earnings of Equity-Method Entities	-3	5	11	-4	6	4	2	6
Other Non Operating Items	-8	0	-2	6	-12	-2	0	-1
Pre-Tax Income	350	435	424	163	72	256	382	418
Allocated Equity (€bn, year to date)	9.0	9.1	9.0	9.1	9.5	9.5	9.5	9.0
€m	4Q16	3Q16	2Q16	1Q16	4Q15	3Q15	2Q15	1Q15
SECURITIES SERVICES								
Revenues	466	457	461	440	433	444	473	439
Operating Expenses and Dep.	-380	-367	-374	-382	-390	-369	-368	-356
Gross Operating Income	86	90	87	59	43	75	106	83
Cost of Risk	2	0	1	0	3	0	3	0
Operating Income	87	90	88	59	45	75	109	83
Non Operating Items	1	1	0	0	0	0	0	0
Pre-Tax Income	88	91	87	59	45	75	109	83
Allocated Equity (€bn, year to date)	0.8	0.8	0.7	0.7	0.7	0.7	0.7	0.6
€m	4Q1	6 3	Q16 2Q <sup>2</sup>	16 1Q16	4Q15	3Q15	2Q15	1Q15
CORPORATE CENTRE				. 4.0				
Revenues	•	70	-45 6	50 618	3 151	198	352	209
Operating Expenses and Dep.				95 -182		-302	-395	-258
Incl. Restructuring and Transformation Costs	-15			08 -46		-160	-217	-130
Gross Operating Income				56 435		-103	-43	-50
Cost of Risk		56	13	-5		-6	-24	2
Costs related to the comprehensive settlement with US authorities	;	0	0	0 0		0	0	C
Operating Income		16 -	-413 3	50 444		-109	-67	-47
Share of Earnings of Equity-Method Entities		13	22	28 21	1 5	14	12	15
Other Non Operating Items	-13	36		.77 10		11	410	76
Pre-Tax Income	-4	40 -	-391 3	01 475	5 -970	-84	354	43



# ALTERNATIVE PERFORMANCE MEASURES (APM) ARTICLE 223-1 OF THE AMF'S GENERAL REGULATION

Alternative Performance Measures	Definition	Reason for use
Revenues of the operating divisions	Sum of the revenues of Domestic Markets, IFS and CIB Revenues for BNP Paribas Group = Revenues of the operating divisions + Revenues of Corporate Centre	Representative measure of the BNP Paribas Group's operating performance
Revenues excluding PEL/CEL effects	Revenues excluding PEL/CEL effects	Representative measure of the revenues of the period excluding changes in the provision that accounts for the risk generated by PEL and CEL accounts during their lifetime
Profit & Loss account of retail banking activitywith 100% of Private Banking	Profit & Loss account of a retail banking activity including the whole Profit & Loss account of private banking	Representative measure of the performance of retail banking activity including the total performance of private banking (before sharing the profit & loss account with the Wealth Management business, private banking being under a joint responsibility of retail banking (2/3) and Wealth Management business (1/3))
Cost of risk/Customer loans at the beginning of the period (in basis points)	Cost of risk (in €m) divided by customer loans at the beginning of the period	Measure of the risk level by business in percentage of the volume of outstanding loans
Net income Group share excluding exceptional items	Net income attributable to equity holders excluding exceptional items	Measure of BNP Paribas Group's net income excluding non-recurring items of a significant amount or items that do not reflect the underlying operating performance, notably Own Credit valuation Adjustments for debts (OCA) and for derivatives (Debit Valuation Adjustment - DVA) as well as transformation and restructuring costs
Return on Equity (ROE) excluding exceptional items	Net income Group share excluding exceptional items and remuneration of Undated Super Subordinated Notes divided by the average of permanent shareholders' equity of the period (shareholders' equity Group share excluding changes in assets and liabilities recognized directly in equity, Undated Super Subordinated Notes, remuneration net of tax payable to holders of Undated Super Subordinated Notes and proposed distribution of dividends)	Measure of the BNP Paribas Group's return on equity excluding non-recurring items of a significant amount or items that do not reflect the operating performance, notably Own Credit valuation Adjustments for debts (OCA) and for derivatives (Debit Valuation Adjustment - DVA) as well as transformation and restructuring costs
Return on Tangible Equity (ROTE) excluding exceptional items	Net income Group share excluding exceptional items and remuneration of Undated Super Subordinated Notes divided by the average of tangible permanent shareholders' equity of the period (permanent shareholders' equity correspond to permanent shareholders' equity less goodwill and intangible assets)	Measure of the BNP Paribas Group's return on tangible equity excluding non recurring items of a significant amount or items that do not reflect the operating performance, notably Own Credit valuation Adjustments for debts (OCA) and for derivatives (Debit Valuation Adjustment - DVA) as well as transformation and restructuring costs



#### Methodology - Comparative analysis at constant scope and exchange rates

The method used to determine the effect of changes in scope of consolidation depends on the type of transaction (acquisition, sale, etc.). The underlying purpose of the calculation is to facilitate period-on-period comparisons.

In case of acquired or created entity, the results of the new entity are eliminated from the constant scope results of current-year periods corresponding to the periods when the entity was not owned in the prior-year.

In case of divested entities, the entity's results are excluded symmetrically for the prior year for quarters when the entity was not owned. In case of change of consolidation method, the policy is to use the lowest consolidation percentage over the two years (current and prior) for results of quarters adjusted on a like-for-like basis.

Comparative analysis at constant exchange rates are prepared by restating results for the prior-year quarter (reference quarter) at the current quarter exchange rate (analysed quarter). All of these calculations are performed by reference to the entity's reporting currency.

#### Reminder

**Operating expenses:** sum of salary and employee benefit expenses, other operating expenses and depreciation, amortisation and impairment of property, plant and equipment. In the whole document, the terms operating expenses or costs can be used indifferently.

Operating divisions: they consist of 3 divisions:

- Domestic Markets including: French Retail Banking (FRB), BNL banca commerciale (BNL bc), Belgium Retail Banking (BRB), Other Domestic Markets activities including Arval, Leasing Solutions, Personal Investors and Luxembourg Retail Banking (LRB);
- International Financial Services (IFS) including: Europe-Mediterranean, BancWest, Personal Finance, Insurance, Wealth & Asset Management (WAM) that includes Asset Management, Wealth Management and Real Estate Services;
- Corporate and Institutional Banking (CIB) including: Corporate Banking, Global Markets, Securities Services.



RISE IN INCOME AND SOLID CAPITAL GENERATION	3
RETAIL BANKING & SERVICES	6
DOMESTIC MARKETS	6
INTERNATIONAL FINANCIAL SERVICES	11
CORPORATE AND INSTITUTIONAL BANKING (CIB)	15
CORPORATE CENTRE	17
FINANCIAL STRUCTURE	18
SUCCESS OF THE 2014-2016 BUSINESS DEVELOPMENT PLAN	18
2017-2020 BUSINESS DEVELOPMENT PLAN	19
CONSOLIDATED PROFIT AND LOSS ACCOUNT	23
4Q16 – RESULTS BY CORE BUSINESSES	24
2016 – RESULTS BY CORE BUSINESSES	25
QUARTERLY SERIES	26
ALTERNATIVE PERFORMANCE MEASURES (APM) ARTICLE 223-1 OF THE AMF'S GENERAL REGULATION	34

The figures included in this presentation are unaudited. On 29 March 2016, BNP Paribas issued a restatement of its quarterly results for 2015 reflecting, in particular (i) an increase in the capital allocated to each business line to 11% of risk-weighted assets, compared to 9% previously, (ii) the charge of subordination costs of Additional Tier 1 and Tier 2 debt issued by the Group to the divisions and business lines, a review of the way it charges and remunerates liquidity between the Corporate Centre and the business lines and the adaptation of the allocation practices for revenues and operating expenses of Treasury activities within CIB, (iii) the allocation to the divisions and business lines of the contribution to the Single Resolution Fund, the reduction of the French systemic tax and new contributions to the deposit guarantee funds of BNL and Luxembourg Retail Banking which had been temporarily booked in the operating expenses of the Corporate Centre and (iv) some limited internal transfers of business activities and results. The 2015 quarterly result series have been restated reflecting these effects as if they had occurred on 1<sup>st</sup> January 2015. This presentation is based on the restated 2015 quarterly series.

This presentation includes forward-looking statements based on current beliefs and expectations about future events. Forward-looking statements include financial projections and estimates and their underlying assumptions, statements regarding plans, objectives and expectations with respect to future events, operations, products and services, and statements regarding future performance and synergies. Forward-looking statements are not guarantees of future performance and are subject to inherent risks, uncertainties and assumptions about BNP Paribas and its subsidiaries and investments, developments of BNP Paribas and its subsidiaries, banking industry trends, future capital expenditures and acquisitions, changes in economic conditions globally or in BNP Paribas' principal local markets, the competitive market and regulatory factors. Those events are uncertain; their outcome may differ from current expectations which may in turn significantly affect expected results. Actual results may differ materially from those projected or implied in these forward looking statements. Any forward-looking statement contained in this presentation speaks as of the date of this presentation. BNP Paribas undertakes no obligation to publicly revise or update any forward-looking statements in light of new information or future events. It should be recalled in this regard that the Supervisory Review and Evaluation Process is carried out each year by the European Central Bank, which can modify each year its capital adequacy ratio requirements for BNP Paribas.

The information contained in this presentation as it relates to parties other than BNP Paribas or derived from external sources has not been independently verified and no representation or warranty expressed or implied is made as to, and no reliance should be placed on the fairness, accuracy, completeness or correctness of, the information or opinions contained herein. None of BNP Paribas or its representatives shall have any liability whatsoever in negligence or otherwise for any loss however arising from any use of this presentation or its contents or otherwise arising in connection with this presentation or any other information or material discussed.

The sum of values contained in the tables and analyses may differ slightly from the total reported due to rounding.

#### **Investor Relations & Financial Information**

Stéphane de Marnhac +33 (0)1 42 98 46 45 Livio Capece Galeota +33 (0)1 42 98 43 13 Thibaut de Clerck +33 (0)1 42 98 23 40 Philippe Regli +33 (0)1 43 16 94 89 Claire Sineux +33 (0)1 42 98 31 99

Fax +33 (0)1 42 98 21 22

E-mail: investor.relations@bnpparibas.com

https://invest.bnpparibas.com



## BNP PARIBAS 2016 FULL YEAR RESULTS



**7 FEBRUARY 2017** 



The bank for a changing world

### Disclaimer

The figures included in this presentation are unaudited. On 29 March 2016, BNP Paribas issued a restatement of its quarterly results for 2015 reflecting, in particular (i) an increase in the capital allocated to each business line to 11% of risk-weighted assets, compared to 9% previously, (ii) the charge of subordination costs of Additional Tier 1 and Tier 2 debt issued by the Group to the divisions and business lines, a review of the way it charges and remunerates liquidity between the Corporate Centre and the business lines and the adaptation of the allocation practices for revenues and operating expenses of Treasury activities within CIB, (iii) the allocation to the divisions and business lines of the contribution to the Single Resolution Fund, the reduction of the French systemic tax and new contributions to the deposit guarantee funds of BNL and Luxembourg Retail Banking which had been temporarily booked in the operating expenses of the Corporate Centre and (iv) some limited internal transfers of business activities and results. The 2015 quarterly result series have been restated reflecting these effects as if they had occurred on 1st January 2015. This presentation is based on the restated 2015 quarterly series.

This presentation includes forward-looking statements based on current beliefs and expectations about future events. Forward-looking statements include financial projections and estimates and their underlying assumptions, statements regarding plans, objectives and expectations with respect to future events, operations, products and services, and statements regarding future performance and synergies. Forward-looking statements are not guarantees of future performance and are subject to inherent risks, uncertainties and assumptions about BNP Paribas and its subsidiaries and investments, developments of BNP Paribas and its subsidiaries, banking industry trends, future capital expenditures and acquisitions, changes in economic conditions globally or in BNP Paribas' principal local markets, the competitive market and regulatory factors. Those events are uncertain; their outcome may differ from current expectations which may in turn significantly affect expected results. Actual results may differ materially from those projected or implied in these forward looking statements. Any forward-looking statement contained in this presentation speaks as of the date of this presentation. BNP Paribas undertakes no obligation to publicly revise or update any forward-looking statements in light of new information or future events. It should be recalled in this regard that the Supervisory Review and Evaluation Process is carried out each year by the European Central Bank, which can modify each year its capital adequacy ratio requirements for BNP Paribas.

The information contained in this presentation as it relates to parties other than BNP Paribas or derived from external sources has not been independently verified and no representation or warranty expressed or implied is made as to, and no reliance should be placed on the fairness, accuracy, completeness or correctness of, the information or opinions contained herein. None of BNP Paribas or its representatives shall have any liability whatsoever in negligence or otherwise for any loss however arising from any use of this presentation or its contents or otherwise arising in connection with this presentation or any other information or material discussed.

The sum of values contained in the tables and analyses may differ slightly from the total reported due to rounding.

## 2016 Key Messages

Revenue growth despite a low interest rate environment and a lacklustre market context this year	Revenues: +1.1% vs. 2015		
Cost containment	+0.4% vs. 2015		
Rise in gross operating income	+2.6% vs. 2015		
Significant decrease in the cost of risk	-14.1% vs. 2015 (46 bp)*		
Rise in net income Group share Dividend per share	€7,702m (+15.1% vs. 2015) €2.70**		
Solid organic capital generation	CET1***: 11.5% (+60 bp vs. 31.12.15)		

## Success of the 2014-2016 plan Launch of a new 2017-2020 business development plan

\* Cost of risk/Customer loans at the beginning of the period; \*\* Subject to the approval of Annual General Meeting on 23 May 2017; \*\*\* As at 31 December 2016, CRD4 ("fully loaded" ratio)

### **Group Results**

**Division Results** 

**Success of the 2014-2016 Business Development Plan** 

2020 Business Development Plan

**4Q16 Detailed Results** 

**Appendix** 

## Main Exceptional Items - 2016

#### Revenues

- Own credit adjustment and DVA (Corporate Centre)
- Capital gain on the sale of Visa Europe shares (Corporate Centre)

#### Total exceptional revenue items

#### **Operating expenses**

- Simple & Efficient transformation costs (Corporate Centre)
- CIB transformation costs and restructuring costs of acquisitions\* (Corporate Centre)
- Restructuring costs of Businesses\*\*
- Compulsory contribution to the resolution process of 4 Italian banks\*\*\*

Total exceptional operating expenses items

- Costs related to the comprehensive settlement with U.S. authorities (Corporate Centre)
  - Costs related to the remediation plan
- Other non operating items
  - Goodwill impairments\*\*\*\* (Corporate Centre)
  - Capital gain on the sale of a non-strategic stake\*\*\*\*\*
  - Sale of the stake in Klépierre-Corio (Corporate Centre)
  - Dilution capital gain due to the merger between Klépierre and Corio (Corporate Centre)

Total exceptional non operating items

Total exceptional items (pre-tax)

Total exceptional items (after tax)

2016	2015		
-€59m +€597m	+€314m		
+€538m	+€314m		
	-€622m		
-€553m	-€171m		
-€144m -€52m	-€69m		
-€749m	-€862m		
-6747111	-6002111		
	-€100m		
€0m	-€100m		
-€127m	-€993m		
	+€94m		
	+€716m		
	+€123m		
-€127m	-€60m		
-€338m	-€708m		
-€100m	-€644m		

-€338m	-€708m
-€100m	-€644m

\* LaSer, Bank BGZ, DAB Bank, GE LLD; \*\* BNL bc (-€50m), BRB (-€80m), WAM (-€7m), Corporate Centre (-€7m); \*\*\* BNL bc (-€47m in 2016, -€65m in 2015), Personal Finance (-€5m in 2016, -€4m in 2015), \*\*\*\* Of which full goodwill impairment of BNL bc (-€917m in 2015) and of BGZ (-€127m in 4Q16); \*\*\*\*\* CIB-Corporate Banking (€74m), Corporate Centre (€20m)



## Consolidated Group - 2016

	2016	2015	2016 vs. 2015
Revenues	€43,411m	€42,938m	+1.1%
Operating expenses	-€29,378m	-€29,254m	+0.4%
Gross operating income	€14,033m	€13,684m	+2.6%
Cost of risk Costs related to the comprehensive	-€3,262m	-€3,797m	-14.1%
settlement with U.S. authorities	€0m	-€100m	n.s.
Non operating items	€439m	€592m	-25.8%
Pre-tax income	€11,210m	€10,379m	+8.0%
Net income attributable to equity holders	€7,702m	€6,694m	+15.1%
Net income attributable to equity holders excluding one-off items*	€7,802m	€7,338m	+6.3%
ROE (ROTE)**: ROE calculated according to the 2014-2016 plan***:		9.3% (11.1%) 10.3%	



#### **Good overall performance**

\* See slide 5; \*\* ROE: return on equity, ROTE: return on tangible equity (ROE excluding exceptional elements: 9.4%; ROTE excluding exceptional elements: 11.2%);

\*\*\* Return on equity excluding exceptional elements calculated on the basis of CET1 ratio of 10%

## Consolidated Group - 4Q16

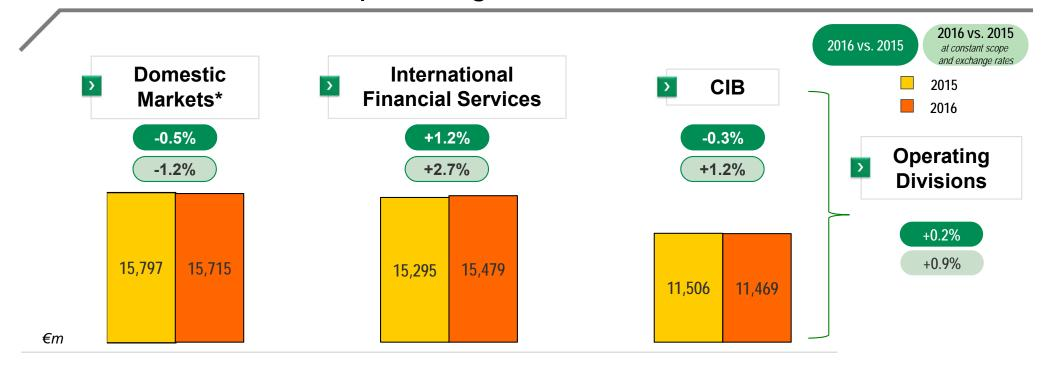
>	4Q16	<b>4Q15</b>	4Q16 vs. 4Q15
Revenues	€10,656m	€10,449m	+2.0%
Operating expenses	-€7,444m	-€7,406m	+0.5%
Gross operating income	€3,212m	€3,043m	+5.6%
Cost of risk	-€950m	-€968m	-1.9%
Operating income	€2,262m	€1,975m	+14.5%
Non operating items	€5m	-€502m	n.s.
Pre-tax income	€2,267m	€1,473m	+53.9%
Net income attributable to equity holders	€1,442m	€665m	n.s.
Net income attributable to equity holders excluding one-off items*	€1,814m	€1,587m	+14.3%



#### Good income growth this quarter

\* Exceptional elements: see slide 55

## Revenues of the Operating Divisions - 2016



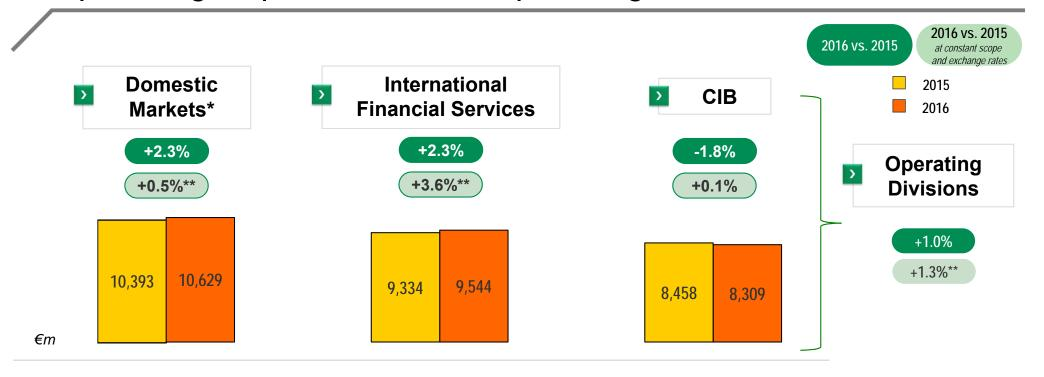
- Unfavourable foreign exchange effect this year
- Slight decrease in the revenues of Domestic Markets as a result of the low interest rate environment
- Rise in the revenues of IFS
- Growth in the revenues of CIB at constant scope and exchange rates despite a particularly unfavourable market environment in 1Q16



# Growth of the operating divisions despite a challenging environment

\* Including 100% of Private Banking in France (excluding PEL/CEL effects), Italy, Belgium and Luxembourg

## Operating Expenses of the Operating Divisions - 2016



- Rise in banking taxes and contributions (impact of +0.6%\*\*\*)
- Impact of the new regulations and the strengthening of compliance
- Simple & Efficient savings plan offsetting the natural costs' drift (inflation, etc.)
- First effects of CIB's savings plan

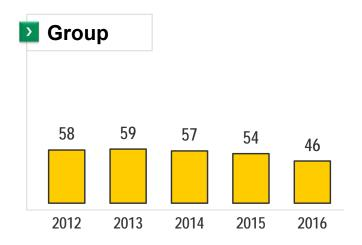


# Cost containment but rise in taxes as well as regulatory and compliance costs

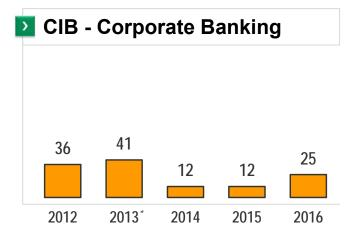
\* Including 100% of Private Banking in France (excluding PEL/CEL effects), Italy, Belgium and Luxembourg; \*\* Excluding exceptional operating expenses (see slide 5); \*\*\* Rise in taxes and banking contributions: +€172m vs. 2015

## Cost of Risk - 2016 (1/2)

Cost of risk/Customer loans at the beginning of the period (in bp)




- Cost of risk: €3,262m (-€535m vs. 2015)
- Significant decline in the cost of risk



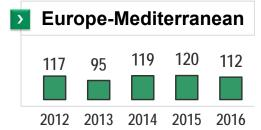
- €292m (+€154m vs. 2015)
- Cost of risk at a low level
- Reminder: positive effect of provisions write-backs in 2014 and 2015

## Cost of Risk - 2016 (2/2)

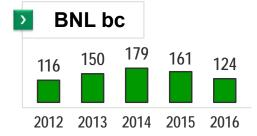
Cost of risk/Customer loans at the beginning of the period (in bp)



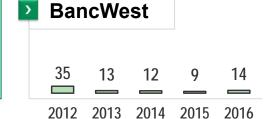
- €342m (stable vs. 2015)
- Cost of risk still low



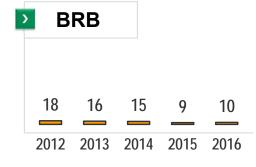
- €437m (-€29m vs. 2015)
- Cost of risk ~stable



- €959m (-€289m vs. 2015)
- Continued decrease in the cost of risk



- €85m (+€35m vs. 2015)
- Cost of risk still low



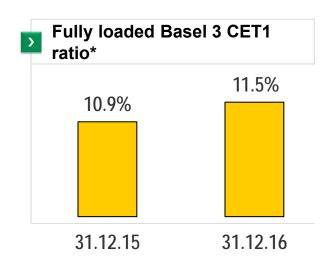
- €98m (+€13m vs. 2015)
- Very low cost of risk

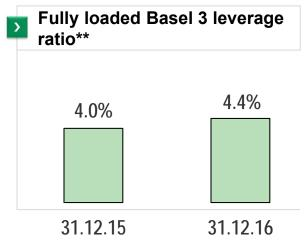


- €979m (-€196m vs. 2015)
  - Effect of the low interest rates and the growing positioning on products with a better risk profile
  - Provisions write-backs following sales of doubtful loans (~-€50m)

#### **Financial Structure**

- Fully loaded Basel 3 CET1 ratio\*: 11.5% as at 31.12.16;
   +60 bp vs. 31.12.15:
  - Essentially due to the 2016 results after taking into account the dividend payment
- Fully loaded Basel 3 leverage\*\*: 4.4% as at 31.12.16 (+40 bp vs. 31.12.15)
  - Calculated on total Tier 1 Capital
- Liquidity Coverage Ratio: 123% as at 31.12.16
- Immediately available liquidity reserve: €305bn\*\*\*
   (€266bn as at 31.12.15)
  - Equivalent to over 1 year of room to manœuvre in terms of wholesale funding



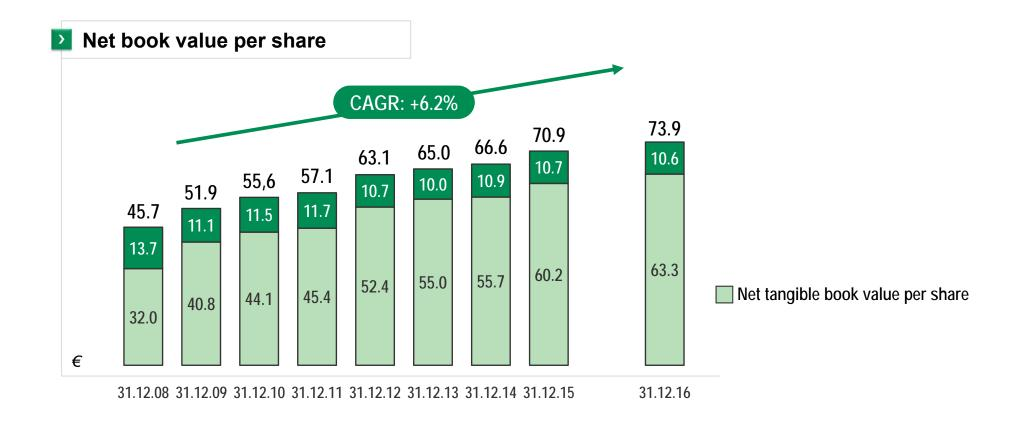




# Solid capital generation Continued increase of the fully loaded Basel 3 CET1 ratio

\*CRD4 "2019 fully loaded"; \*\* CRD4 "2019 fully loaded", calculated according to the delegated act of the EC dated 10.10.2014 on total Tier 1 Capital and using value date for securities transactions; \*\*\*\* Liquid market assets or eligible to central banks (counterbalancing capacity) taking into account prudential standards, notably US standards, minus intra-day payment system needs

## Net Book Value per Share

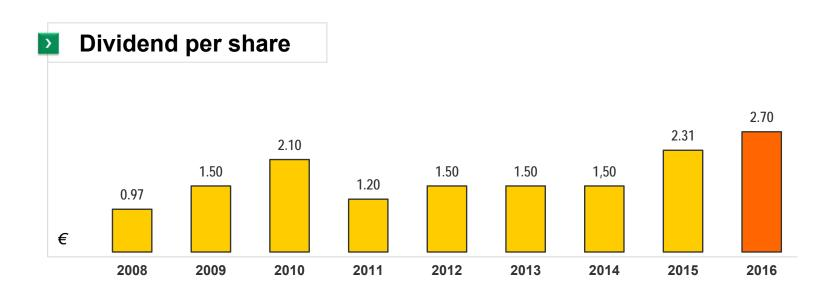




# Continued growth in the net book value per share throughout the cycle

### Dividend

- Dividend\*: €2.70 per share (+16.9% vs. 2015)
  - Paid in cash
  - Dividend yield: 4.6%\*\*
- Implying a pay-out ratio of 45%



>

2016 dividend: €2.70 per share

<sup>\*</sup> Subject to approval at the Shareholders' Meeting on 23 May 2017, shares will go ex-dividend on 30 May 2017, payment on 1st June 2017; \*\* Based on the closing price on 31 January 2017 (€59.18)

#### Remediation Plan and Reinforcement of Control Procedures

- Implementation of the remediation plan agreed as part of the comprehensive settlement with the U.S. authorities in line with the timetable defined
  - 72% of projects already finalised, as planned (34 projects out of 47 already finalised)
- Reinforcement of compliance and control procedures
  - Increase staffing of the Compliance function (>3,400 people as at 31.12.16) and General Inspection (>1,200 people as at 31.12.16)
  - Increase in the number of controls performed by the General Inspection: completion in July 2016 of the 1<sup>st</sup> round of audits of the entities whose USD flows are centralised at BNP Paribas New York and beginning of the 2<sup>nd</sup> round of audits (achievement target: December 2017)
  - Bolster operational implementation of a stronger culture of compliance: three compulsory
    e-learning training programmes (Code of Conduct, Sanctions and Embargos, Combating Money
    Laundering and Terrorism) completed by more than 90% of the employees of the Group
  - Reinforcement and harmonisation of mandatory periodic client portfolio review procedures (Know Your Customer)
  - New tool to filter transactions now operational throughout the entire Group



## Active implementation throughout the Group of the remediation plan and the reinforcement of internal control

### **Group Results**

#### **Division Results**

**Success of the 2014-2016 Business Development Plan** 

2020 Business Development Plan

**4Q16 Detailed Results** 

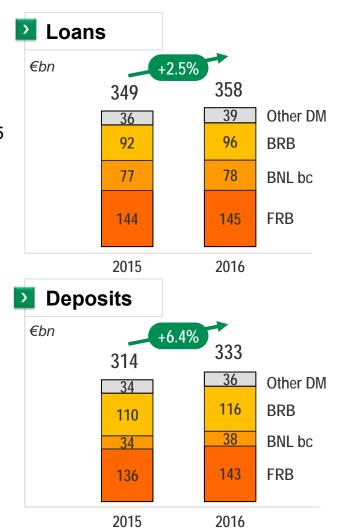
**Appendix** 

### Domestic Markets - 2016

- Growth in business activity
  - Loans: +2.5% vs. 2015, good pick-up in demand
  - Deposits: +6.4% vs. 2015, strong growth across all the networks
  - Growth in Private Banking assets under management: +5.4% vs. 31.12.15



- Hello bank!: generating 9.8% of individual clients\* revenues (+1.1 pt. vs. 2015)
- Revenues\*\*: €15,715m (-0.5% vs. 2015)
  - Persistently low interest rate environment
  - Decline in financial fees due to an unfavourable market context this year
  - Good performance of the specialised businesses and BRB
- Operating expenses\*\*: €10,629m (+2.3% vs. 2015)
  - +1.2% excluding exceptional items\*\*\*
  - Driven by the growing business lines (Arval, Leasing Solutions)
  - Effects of the cost saving measures but rise in banking taxes and contributions
- Pre-tax income\*\*\*\*: €3,382m (+1.4% vs. 2015)
  - Reduction of the cost of risk, in particular in Italy

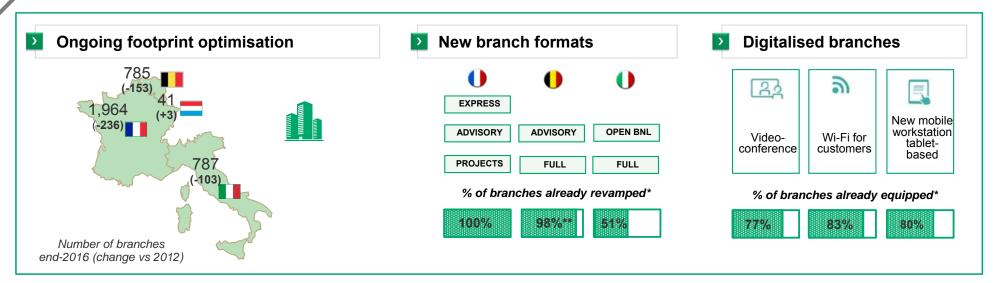


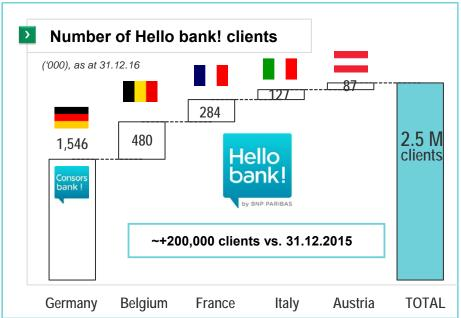


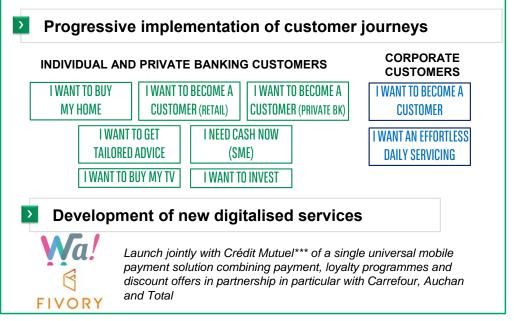
## Continued decrease in the cost of risk Rise in income

\* FRB, BNL, BRB and Personal Investors, excluding private banking; \*\* Including 100% of Private Banking, excluding PEL/CEL; \*\*\* Restructuring costs of BNL bc (-€50m) & of BRB (-€80m) and additional contribution of BNL bc to the resolution process of 4 Italian banks (-€47m in 2016, -€65m in 2015); \*\*\*\* Including 2/3 of Private Banking, excluding PEL/CEL

# Domestic Markets - Continued Transformation of the Networks and Development of the Digital Offering







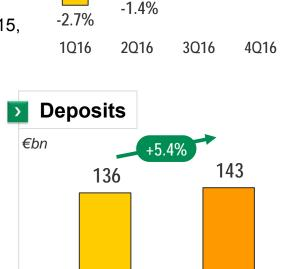
\*As at 31.12.16; \*\* % of targeted branches; \*\*\* CM11-CIC

## Domestic Markets French Retail Banking - 2016

- Good pick-up in business activity during the year
  - Loans: +0.3% vs. 2015, impact of early repayments but good pick-up in outstandings in the 2<sup>nd</sup> half of the year (+4.2% vs. 4Q15, rise in individual and corporate loans)
  - Deposits: +5.4% vs. 2015, strong growth in current accounts
  - Off balance sheet savings: good performance of life insurance (+2.6% vs. 31.12.15)
  - Private Banking: good growth of assets under management (+5.6% vs. 31.12.15, o.w +3.3% due to strong inflows: +€2.8bn)
    BuyMyHome



- Implementation of new customer journeys:
- Revenues\*: -3.0% vs. 2015
  - Net interest income: -3.4%, persistently low interest rate environment
  - Fees: -2.4% (-1.4% excluding non recurring item), decline in financial fees due to an unfavourable market environment but good recovery in 4Q (+4.6% vs. 4Q15\*\*)
- Operating expenses\*: +0.7% vs. 2015
  - Cost containment despite a rise in taxes and regulatory costs
- Pre-tax income\*\*\*: €1,251m (-14.2% vs. 2015)



2015

Loans

Q vs. Q-4



# Lacklustre environment this year and impact of low interest rates Good pick-up in the sales and marketing drive

\* Including 100% of French Private Banking, excluding PEL/CEL effects; \*\* Excluding non recurring item; \*\*\* Including 2/3 of French Private Banking, excluding PEL/CEL effects



2016

4.2%

1.3%

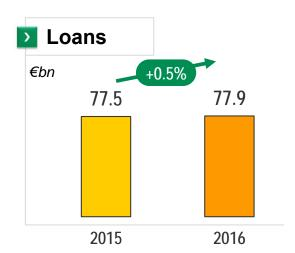
## Domestic Markets BNL banca commerciale - 2016

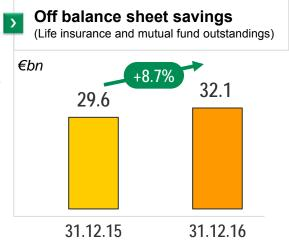
- Improving business activity
  - Loans: +0.5% vs. 2015, gradual recovery of volumes, in particular on individual clients
  - Deposits: +12.6% vs. 2015, sharp rise in current accounts
  - Off balance sheet savings: good performance (life insurance outstandings: +9.8% vs. 31.12.15, mutual fund outstandings: +7.2% vs. 31.12.15)
  - Continued expansion of Private Banking: €1.2bn in net asset inflows
- Implementation of new customer journeys:



First 100% digital offer for SMEs in Italy (initiating contact, applying for a loan,...

- Revenues\*: -5.7% vs. 2015
  - Net interest income: -7.1% vs. 2015, impact of the low interest rate environment and of the residual effect of the repositioning on the better corporate clients completed in 2016
  - Fees: -2.9% vs. 2015, reduction in financial fees due to an unfavourable market environment
- Operating expenses\*: -0.9% vs. 2015
  - -1.7% vs. 2015 excluding the impact of exceptional items\*\*
  - Effects of cost reduction measures
- Pre-tax income\*\*\*: €90m (+€134m vs. 2015)
  - Continued decrease in the cost of risk





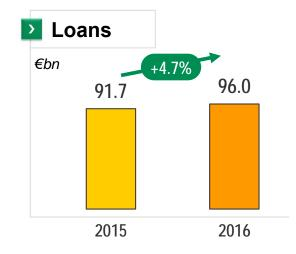


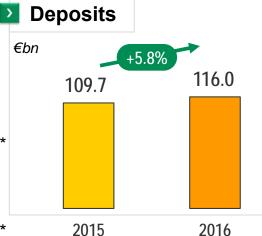
## Significant income improvement due to the decline of the cost of risk

\* Including 100% of Italian Private Banking; \*\* Additional contribution to the resolution process of 4 Italian banks: -€47m (-€65m in 2015) & one-off transformation costs: -€50m (-€20m in 2015); \*\*\* Including 2/3 of Italian Private Banking

## Domestic Markets Belgian Retail Banking - 2016

- Sustained business activity
  - Loans: +4.7% vs. 2015, growth in loans to individual customers especially mortgage loans; good increase in loans to SMEs
  - Deposits: +5.8% vs. 2015, strong growth in current accounts
  - Development of digital banking: ~1 million users of the Easy Banking App and ~2.4 million of Easy Banking Web; release of new functions in 2016 (peer-to-peer payments, etc.)
- Implementation of new customer journeys:
- Revenues\*: +3.1% vs. 2015
  - Net interest income: +5.9% vs. 2015, due to volume growth and margins holding up well
  - Fees: -4.8% vs. 2015, decrease in financial fees due to an unfavourable market context
- Operating expenses\*: +4.9% vs. 2015
  - +0.9% vs. 2015 excluding exceptional items\*\* and the evolution in banking taxes\*\*\*
  - Good cost containment
- Pre-tax income\*\*\*\*: €918m (-1.1% vs. 2015)
  - +8.0% vs. 2015 excluding exceptional items\*\* and the evolution in banking taxes\*\*\*







# Good results and sustained sales and marketing drive

**BNP Paribas Fortis** 

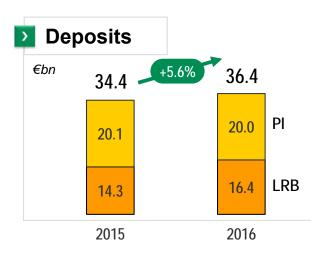
\* Including 100% of Belgian Private Banking; \*\* In particular transformation costs (-€80m in 4Q16) and partial write-back of a provision for charges (+€30m);
\*\*\*\* In particular -€21m related to the the new tax on credit institutions and one-off reimbursement of the Subscription Tax in 2015 (+€18m); \*\*\*\* Including 2/3 of Belgian Private Banking

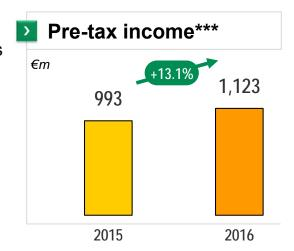
I oan simulation and

tools to assist home purchase projects

## Domestic Markets Other Activities - 2016

- Good overall drive of the specialised businesses
  - Arval: over 1 million financed vehicles (+10.1%\* vs. 2015), active implementation of the GE Fleet Services Europe integration plan
  - Leasing Solutions: continuous rise in outstandings of the core portfolio
  - Personal Investors (PI): good level of new client acquisition
- Luxembourg Retail Banking: good deposit inflows, growth in mortgage loans
- Revenues\*\*: +7.3% vs. 2015
  - Effect in particular of the acquisition of GE Fleet Services Europe
  - +3.3% at constant scope and exchange rates: growth across all business lines
- Operating expenses\*\*: +7.3% vs. 2015
  - +1.9% at constant scope and exchange rates
  - Effect of business development partly offset by the first cost synergies between DAB Bank and Consors bank! in Germany (PI)
- Pre-tax income\*\*\*: €1,123m (+13.1% vs. 2015)
  - +9.2% at constant scope and exchange rates
  - Decline in the cost of risk





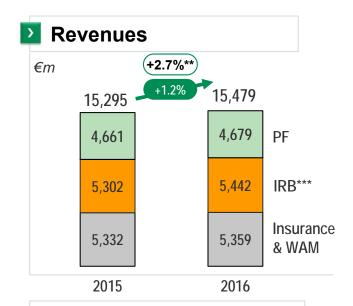


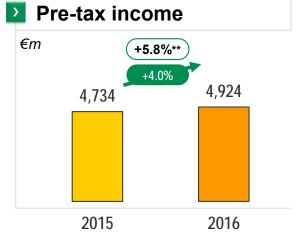
#### Good business growth and strong rise in income

\*At constant scope; \*\* Including 100% of Private Banking in Luxembourg; \*\*\* Including 2/3 of Private Banking in Luxembourg

### International Financial Services - 2016

- Business activity
  - Personal Finance: very good sales and marketing drive
  - International Retail Banking\*: good business growth
  - Insurance & WAM: good asset inflows in all business lines (+€34.9bn)
- Revenues: €15,479m; +1.2% vs. 2015
  - +2.7% at constant scope and exchange rates
  - Growth in International Retail Banking, Insurance and Personal Finance, WAM held up well in a lacklustre environment in Europe
- Operating income: €4,439m; +4.7% vs. 2015
  - +5.8% at constant scope and exchange rates
  - Decrease in the cost of risk at Personal Finance
- Pre-tax income: €4,924m; +4.0% vs. 2015
  - +5.8% at constant scope and exchange rates







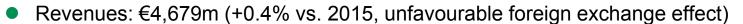
#### Good sales and marketing drive and rise in income

\* Europe-Mediterranean and BancWest; \*\* At constant scope and exchange rates; \*\*\* Including 2/3 of Private Banking in Turkey and in the United States

### International Financial Services Personal Finance - 2016

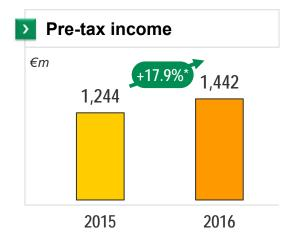


- Continued the very good sales and marketing drive
  - Outstanding loans: +8.8%\*, increase in demand in all countries and effect of new partnerships
  - Signed new partnership agreements in banking (Banco CTT in Portugal), retail (Eggo Kitchen House in Belgium, Bauhaus in Denmark, Ikea and Mr Bricolage in France) and telecoms (Yoigo in Spain)
  - Car loans: good growth in outstandings (+16.5%\*\* vs. 2015) and new commercial agreements (Volvo in Italy, Honda in France)
  - Files' digital processing: increase in the number of electronic signatures compared to 2015 (3.1m of files, ~+80%)



- +2.0% at constant scope and exchange rates: in connection with the rise in volumes and the positioning on products with a better risk profile
- Good business drive in particular in Germany, Spain and Italy
- Operating expenses: €2,298m (-0.7% vs. 2015)
  - +1.0% at constant scope and exchange rates
  - Good cost containment: positive jaws effect of +1.1 pt
- Pre-tax income: €1,442m (+15.9% vs. 2015)
  - +17.9% at constant scope and exchange rates
  - Significant decline in the cost of risk







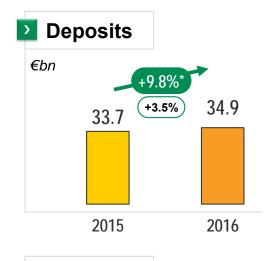
#### Good business growth and sharp rise in income

\* At constant scope and exchange rates; \*\* Outstandings at the end of the period, at historical scope and constant exchange rates



## International Financial Services Europe-Mediterranean - 2016

- Good business growth
  - Deposits: +9.8%\* vs. 2015, good growth in all countries
  - Loans: +5.5%\* vs. 2015, up in all regions
  - Digital banking: has 350,000 clients in Turkey and BGZODtime has 203,000 clients in Poland
  - Good growth of cross-selling in consumer lending in Poland (outstanding loans: +10.2%\* vs. 2015)
- Revenues\*\*: 6.0%\* vs. 2015
  - As a result of higher volumes
- Operating expenses\*\*: +4.6%\* vs. 2015
  - +3.7%\* excluding the rise in banking tax and contributions in Poland \*\*\*
  - Good control of expenses and effect of cost synergies in Poland (streamlining of the network: -78 agences vs. 2015)
- Pre-tax income\*\*\*\*: €566m (+19.9%\* vs. 2015)
  - Rise in the contribution from associated companies





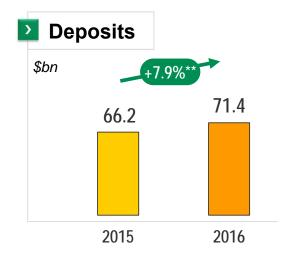


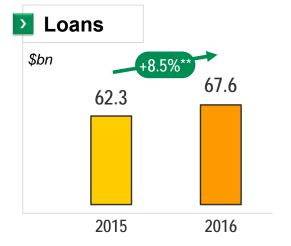
#### Good business and income growth

\* At constant scope and exchange rates; \*\* Including 100% of Turkish Private Banking; \*\*\* Introduction of a banking tax in 2016 (-€44m); one-off contribution to the deposit guarantee fund & to the support fund for borrowers in 2015 (-€31m); \*\*\*\* Including 2/3 of Turkish Private Banking

## International Financial Services BancWest - 2016

- Passed the CCAR
- Success of the IPO of First Hawaiian Bank (FHB)
  - 17.4% of the capital placed in the market in August 2016 (full consolidation of the entity maintained)
- Very good business drive
  - Deposits: +7.9%\* vs. 2015, strong rise in savings and current accounts
  - Loans: +8.5%\* vs. 2015, sustained growth in individual and corporate loans
  - Private Banking: +19%\* increase in assets under management vs. 31.12.15 (\$12.1bn as at 31.12.16)
- Revenues\*\*: +5.5%\* vs. 2015
  - Effect of increased volumes partially offset by lower interest rates in the United States on the whole 2016 compared to 2015
- Operating expenses\*\*: +8.5%\* vs. 2015
  - +6.9% excluding the increase in regulatory costs\*\*\* and non recurring elements\*\*\*\*
  - Strengthening of the commercial set up
- Pre-tax income\*\*\*\*\*: €862m (-4.7%\* vs. 2015)







#### Good sales and marketing performances

\* At constant scope and exchange rates; \*\* Including 100% of Private Banking in the United States; \*\*\* CCAR and Intermediate Holding Company; \*\*\*\* Costs linked to the IPO of First Hawaiian Bank & provision on IT project; \*\*\*\*\* Including 2/3 of Private Banking in the United States

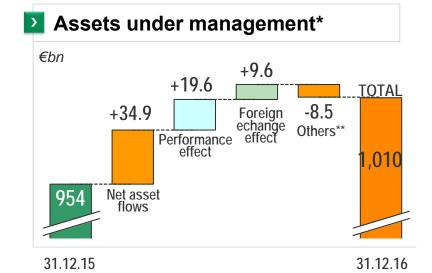
# International Financial Services Insurance and WAM - Asset Flows and AuM - 2016

- Assets under management\*: €1,010bn as at 31.12.16
  - +5.8% vs. 31.12.15 (+€56bn vs. 2015)
  - Very good net asset inflows
  - Positive performance effect
- Net asset flows: +€34.9bn in 2016
  - Wealth Management: strong asset inflows, in particular in Asia, France, Italy and at BancWest
  - Asset Management: very good asset inflows, in particular into diversified and bond funds
  - Insurance: good asset inflows particularly in unit-linked policies
- Implementation of new customer journeys and digital banking

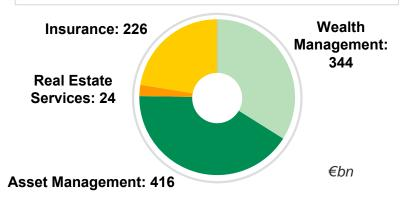




- Wealth Management: new digital services myAdvisory: investments management & financial advice via smartphone; myBioPass: a unique key to access digital banking services
- Insurance: 70 digital projects to transform services and improve performances; digital innovations in cooperation with FinTechs (Cardif Lab)









# Good asset inflows across all the business units Record level of assets under management: > €1,000bn

\* Including distributed assets; \*\* Sale of Insinger de Beaufort in 4Q16 (-€9bn)



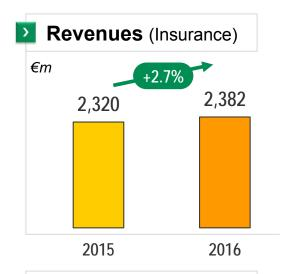
# International Financial Services Insurance and WAM - 2016

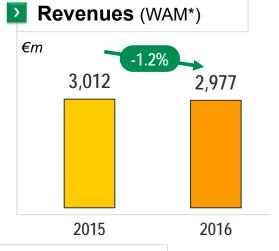
#### Insurance

- Revenues: €2,382m; +2.7% vs. 2015
  - Increase in protection insurance revenues in Europe and in Latin America
- Operating expenses: €1,201m; +3.8% vs. 2015
  - As a result of business development and higher regulatory costs
- Pre-tax income: €1,369m; +3.0% vs. 2015
  - Good performance of associated companies

#### Wealth and Asset management\*

- Revenues: €2,977m; -1,2% vs. 2015
  - Good overall resistance in a lacklustre context this year
- Operating expenses: €2,341m; +1.4% vs. 2015
  - As a result in particular of Wealth Management's business development
- Pre-tax income: €685m; -5.4% vs. 2015





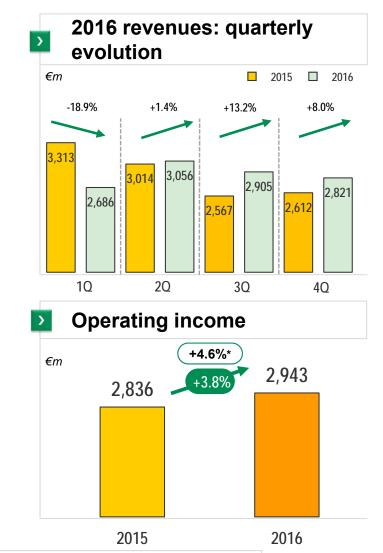


## Insurance: income increase WAM: resistance in a lacklustre context

\* Asset Management, Wealth Management, Real Estate Services

# Corporate and Institutional Banking - 2016 Summary

- Active implementation of the transformation plan
  - On track with the defined timetable
  - Transformation initiatives and cost saving measures launched in all regions
- Revenues: €11,469m (-0.3% vs. 2015)
  - +1.2% at constant scope and exchange rates: good pick-up of the business after a very challenging market context in Europe in 1Q16
  - Increase in all the business units: Global Markets (+1.6%\*), Securities Services (+2.2%\*) and Corporate Banking (+0.3%\*)
- Operating expenses: €8,309m (-1.8% vs. 2015)
  - Stable at constant scope and exchange rates (positive jaws effect: +1.1 pt)
  - Effect of the cost saving measures (~-€350m vs. 2015) but rise in banking taxes and regulatory costs
- Pre-tax income: €2,962m (-1.2% vs. 2015)
  - +3.4% at constant scope and exchange rates
  - 2015 reminder: one-off capital gain from the sale of a non-strategic equity investment (€74m)



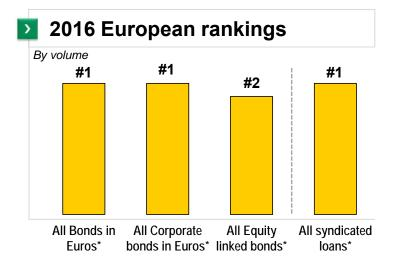


## Solid business growth after a particularly challenging environment in the 1<sup>st</sup> quarter

\* At constant scope and exchange rates

# Corporate and Institutional Banking - 2016 Business Activity

- Global Markets: significant pick-up in the 2<sup>nd</sup> half of the year
  - Good pick-up of the business after a particularly challenging market environment at the beginning of the year
  - Sustained commercial performances and market share gains
  - Bond issues: ranked #1 for all bonds issued in euros and #9 for all international bonds\*
  - VaR down at a very low level (€34m on average)
- Securities Services: good business growth
  - Assets under custody: +1.4% vs. 2015\*\*
  - Number of transactions: +16.0% vs. 2015
  - Sustainable development: Best Provider of ESG Investor Services\*\*\*
- Corporate Banking: stronger positions
  - Growth in client loans (€129.4bn, +4.3% vs. 2015\*\*)
  - Robust growth of deposits (€117.2bn, +22.8% vs. 2015\*\*) as a result of good business development in cash management
  - Ranked #1 for syndicated loans in Europe\*
  - New clients acquisition and development of transaction banking (trade finance, etc.)





- Equity Derivatives House of the Year
- · Euro Bond House of the Year
- EMEA Loan House of the Year
- EMEA Structured Equity House of the Year
- Europe Investment-Grade Corporate Bond House of the Year



- No. 4 Global Cash Management
- Best Bank for Transaction Services in Western Europe



• No. 1 European Large Corporate Trade Finance



#### Growth of the business lines in their markets

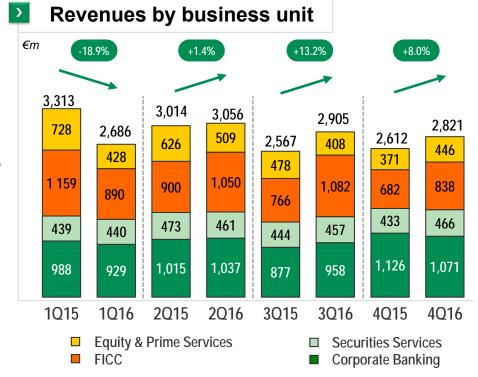
\* Source: Dealogic 2016 in volume; \*\* Average outstandings; \*\*\* Global Custodian, Industry Leaders Awards 2016 - Environment, Social & Governance

# Corporate and Institutional Banking - 2016 Revenues by Business Unit

- Global Markets: €5,650m (-1.1% vs. 2015)
  - +1.6% at constant scope and exchange rates
  - FICC: €3,860m (+10.0% vs. 2015), good recovery after a particularly challenging context in 1Q; good performance in rates and credit
  - Equity & Prime Services: €1,791m (-18.7% vs. 2015), less favourable environment and high 2015 comparison basis (reminder 2015 revenues: +23.6% vs. 2014)
  - Good performance of Global Markets in 4Q16 (+21.9% vs. 4Q15)
- Securities Services: €1,824m (+1.9% vs. 2015)
  - +2.2% at constant scope and exchange rates
  - In connection notably with the rise in outstandings
- Corporate Banking: €3,994m (-0.3% vs. 2015)
  - +0.3% at constant scope and exchange rates: good pick-up in business after a lacklustre environment in the 1<sup>st</sup> quarter of the year
  - Maintained a good level in Europe and in Asia Pacific, rise in the Americas



# Good pick-up in revenues after a very challenging context at the beginning of the year



## **Group Results**

#### **Division Results**

# Success of the 2014-2016 Business Development Plan

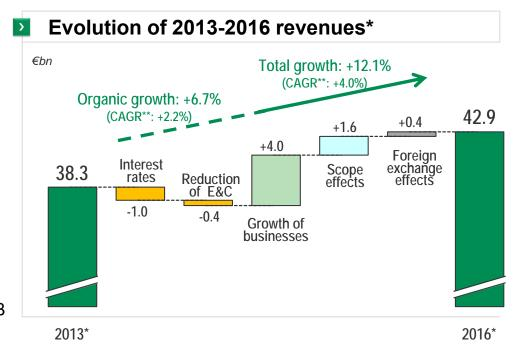
2020 Business Development Plan

**4Q16 Detailed Results** 

**Appendix** 

# Success of the 2014-2016 Plan Good Revenue Growth

- Revenue growth\*: +12.1% vs. 2013 (2013-2016 CAGR\*\*: +4.0%)
  - Despite a more lacklustre macroeconomic context than expected
- Sustained organic growth\*: +6.7% vs. 2013 (2013-2016 CAGR\*\*: +2.2%)
  - Good development of the businesses and success of the regional plans
  - Despite the negative impact of low interest rates, in particular on Domestic Markets
  - Impact of the significant reduction of the Energy & Commodities (E&C) business at CIB



- Positive contribution of targeted acquisitions
  - Use of available capital resources while keeping a limited growth of RWA during the period (CAGR\*\*: +0.7% vs ≥ +3% expected)
  - Development of the specialised businesses and retail banking outside the Eurozone: acquisition of DAB Bank (Consors bank!), GE Fleet Services Europe (Arval), 50% of LaSer (Personal Finance) and Bank BGZ (Poland)
  - Acquisitions that generate synergies

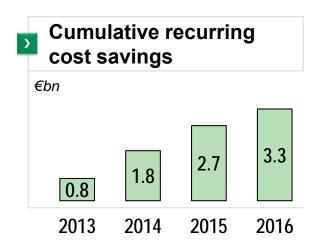


#### Good revenue growth despite a lacklustre environment

\* Excluding exceptional elements (+€147m in 2013, +€538m in 2016); \*\* Compounded annual growth rate

## Simple & Efficient

- Finalisation in 2016 of all the projects in line with the plan
  - 1,386 programmes including 2,699 projects completed since 2013
- Cost savings: €3,313m realised since the launch of the plan
  - Of which €575m booked in 2016
  - Reminder: cost savings target raised from €2.8bn to €3.3bn (2013-2016)
- Breakdown of cost savings by division since 2013
  - Domestic Markets (45%), IFS (26%) and CIB (29%)
- Reminder: no Simple & Efficient transformation costs in 2016

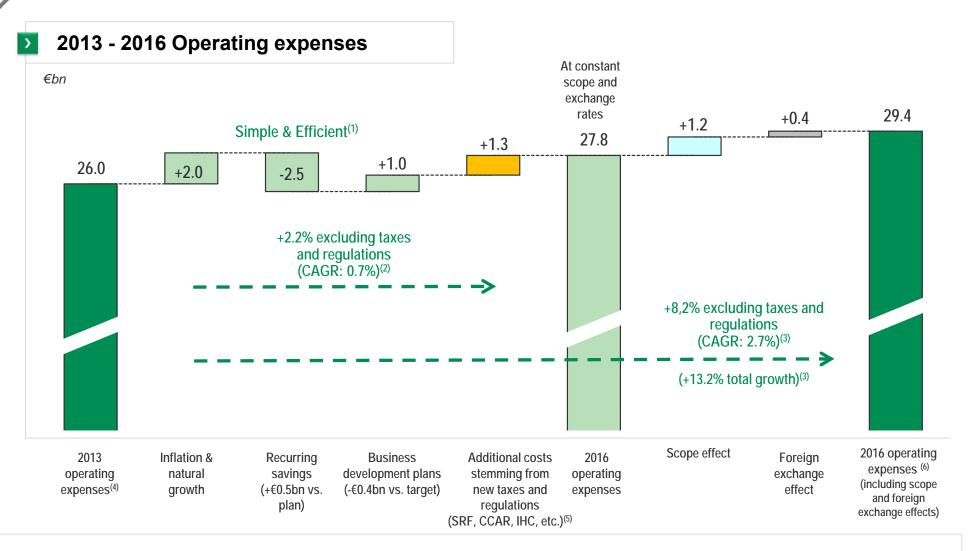






## Success of the Simple & Efficient plan Cost savings largely above the initial target

# Success of the 2014-2016 Plan: Cost Containment but Impact of New Taxes and Regulations







### Positive jaws effect excluding new taxes and regulations

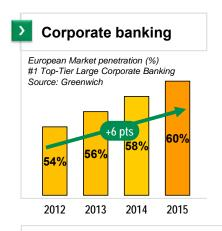
(¹) Reminder: €800m in savings in 2013; (²) 2013-2016, at constant scope and exchange rates; (³) 2013-2016, at historical scope and exchange rates; (⁴) Including Simple & Efficient costs: €660m; (⁵) Resolution funds (€508m), Poland/Belgium (€124m); (CAR and IHC (€238m), Compliance (€235m), other taxes and regulations (€248m); (6) Including the transformation costs of the business units, restructuring costs of the acquisitions and the contribution to the resolution process of 4 Italian banks: €749m

# Success of the 2014-2016 Plan Progress on all the Major Strategic Priorities

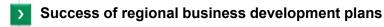
- Preparing the retail banking of the future
  - Launch of Hello bank! and development of digital banks at IRB
  - Continued adaptation of the branch network
  - Good development of Private Banking in all the networks
- Positions strengthened on corporate and institutional clients
  - Market share gains
  - Development of transaction banking
  - Tie-up between CIB and Securities Services
- Adaptation of the businesses to the new environments
  - BNL: refocus of the corporate commercial approach on the better clients completed and initial positive effects on the cost of risk
  - CIB: creation of Global Markets and market share gains
- Success of development initiatives
  - Success of regional business development plans (Asia-Pacific, Germany, CIB-North America)
  - Good growth of the specialised businesses (Personal Finance, Arval, leasing, insurance, etc)

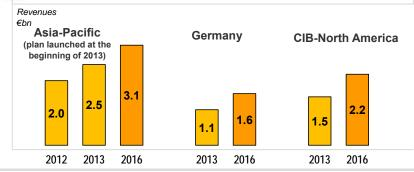












# Success of the 2014-2016 Plan Financial Targets Achieved

			2016 Target	2016 Achieved	
Growth	Organic growth	of revenues	≥ +10% vs. 2013	+12.1% (including acquisitions)(1)	V
	Simple & Efficient costs savings target	€2.0bn in 2015 Initial Plan	€2.8bn	€3.3bn	
Епісіепсу	Cost income ratio	66% in 2013 excluding S&E costs	-3 pts vs. 2013	66.8% <sup>(2)</sup> -2 pts excluding regulatory costs	×
Profitability	ROE <sup>(3)</sup>	7.8% in 2013	≥ 10%	10.3%	
Conital	Fully loaded Basel 3 CET1 Ratio	10.3% <sup>(4)</sup> end 2013	10.0%	11.5%	
Capital	Pay-out ratio	2002-2007: 33-40% 2008-2012: 25-33%	~45%	45% <sup>(5)</sup>	

- Strong net income growth: €7.7bn in 2016 vs. €4.8bn in 2013
  - Excluding exceptional elements: €7.8bn vs. €6.0bn (+29.1%)<sup>(6)</sup>
- Increase in earnings per share: €6.0 in 2016 vs. €3.68 in 2013
  - Excluding exceptional elements: €6.1 vs. €4.7 equivalent to +9.3% per year on average



### Strong income growth

(1) +6.7% excluding acquisitions; (2) Excluding exceptional elements; (3) Excluding exceptional elements, on the basis of CET1 ratio of 10%; (4) CRD4 (fully loaded); (5) Subject to approval at the Shareholders' Meeting; (6) Net impact of exceptional elements: -€0.1bn in 2016, -€1.2bn in 2013

# New Code of Conduct and Active Corporate Social Responsibility Policy (CSR)

- Elaboration of a new Code of Conduct
  - > 182,000 employees trained online
  - Additional programmes to support employees assimilate ethical rules (CIB Conduct Program, etc.)
- Actions that have a positive impact on society
  - Financing of socially responsible businesses: €890m\*
  - Origination of solidarity financing: structuring of the 1<sup>st</sup> French Social Impact Contract and of a Social Impact Bond for the State of Connecticut (United States)
  - Policies setting restrictions in the financing of some sectors (agriculture, tobacco)
  - €5m specifically earmarked to aid refugees
  - > 300,000 beneficiaries of microcredit loans made by microfinance organisations funded by the bank
- An active participation in the energy transition
  - Success of the inaugural issue of BNP Paribas "green bonds" (€500m)
  - Strict limitations of coal industry financing
  - €25bn in SRI outstandings\*\* (carbon free outstandings) in funds managed by Asset Management

#### New Code of Conduct

Mission	Finance the economy, advise our clients, support them in their projects with a deep commitment to ethical responsibility
Values	4 strengths: Sturdiness, Responsibility, Expertise, a "good place to work" 4 levers: Agility, Culture of compliance, Customer satisfaction, Openness
Rules	Defined at the Group level and detailed in the businesses (clients' interests, financial security, market integrity, ethics, etc.)
Practice	Training of employees Use of a whistle-blower procedure Encouragement to be exemplary

European Leader in the Banking category according to Vigeo Eiris\*\*\*



Ranks amongst the Global 100 Most Sustainable Corporations for the 3<sup>rd</sup> year in a row



\* Outstandings as at end 2016; \*\* Socially Responsible Investments, outstandings as at the end of 2016; \*\*\* Extra-financial rating agency

## **Group Results**

### **Division Results**

# Success of the 2014-2016 Business Development Plan

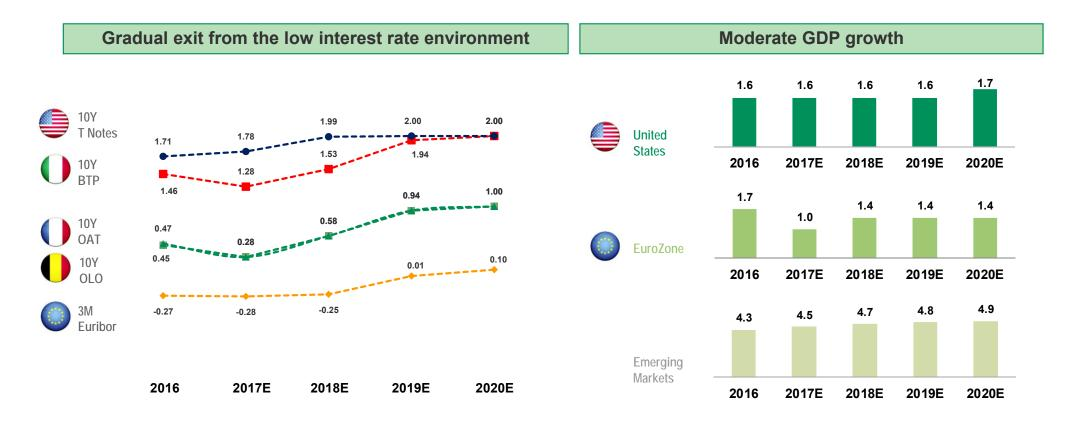
## 2020 Business Development Plan

**4Q16 Detailed Results** 

## **Appendix**

## 2020 Business Development Plan A Scenario Based on Conservative Assumptions

#### Conservative assumptions of a lacklustre macroeconomic environment





A business development plan based on a scenario of moderate, gradual and differentiated economic recovery

# 2020 Business Development Plan: a Trajectory Based on Expected 2020 Regulatory Constraints

		2016	2020 Target <sup>(2)</sup>
CET 1 ratio	<ul> <li>CRD IV (Basel 3)</li> <li>2016 SREP: anticipated level of fully loaded Basel 3 CET1 ratio of 10.25% in 2019<sup>(1)</sup></li> </ul>	<b>11.5%</b> Fully loaded Basel 3 CET1 ratio	12%
Total capital TLAC MREL	<ul> <li>2016 SREP: anticipated level of Total Capital requirement of 13.75% in 2019<sup>(3)</sup></li> <li>TLAC requirement: 20.5% in 2019<sup>(4)</sup></li> <li>MREL: thresholds to be determined on a case by case basis by the resolution authorities (SRB) according to the CRD V/CRR 2 (under discussion)</li> </ul>	Total Capital (fully loaded) ratio: 14.2% • CET1 ratio: 11.5% • Tier 1 and Tier 2: 2.7%	Total Capital (fully loaded) ratio: 15% • CET1 ratio: 12% • Tier 1 and Tier 2: 3%  TLAC ratio: 21%
Liquidity	<ul><li>LCR: CRD IV/CRR</li><li>NSFR: CRD V/CRR 2 (under discussion)</li></ul>	LCR: 123%	LCR > 100% NSFR > 100%
Leverage	<ul> <li>CRD IV (minimum level of 3%)</li> <li>Additional requirements for G-SIB still under discussion</li> </ul>	4.4% Fully loaded Basel 3 leverage	4%



# Regulatory constraints that continue to increase during the period (5)

(1) Excluding Pillar 2 Guidance; (2) Assuming constant regulatory framework; (3) Anticipated level of Tier 1 requirement in 2019: 11.75%; (4) Minimum requirement raised to 22.5% as at 01/01/2022; (5) In the current Basel 3 regulatory framework

## An Ambitious Corporate Social Responsibility Policy (CSR)

### OUR ECONOMIC RESPONSIBILITY

Financing the economy in an ethical manner

## OUR SOCIAL RESPONSIBILITY

Developing and engaging our people responsibly

## OUR CIVIC RESPONSIBILITY

Being a positive agent for change

## OUR ENVIRONMENTAL RESPONSIBILITY

Combating climate change









#### A corporate culture marked by ethical responsibility

- Ensure that all the employees of the Group have mastered the Code of Conduct rules
- Contribute to combating fraud, money laundering, bribery and the financing of terrorism
- Ensure that our activities and operations with our customers strictly comply with all applicable fiscal rules

#### A positive impact for society through our financing and our philanthropic actions

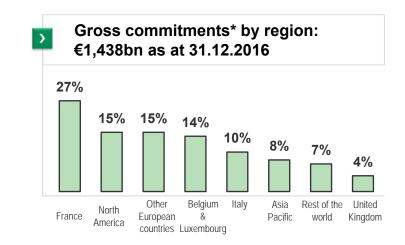
- Contribute to achieving the U.N. Sustainable Development Targets through our loans to corporates and our range of investment products
- Rigorously anticipate and manage the potential impacts on the environment and human rights of our financings
- Continue our corporate sponsorship policy in the arts, solidarity and the environment and support the engagements of our employees in favour of solidarity

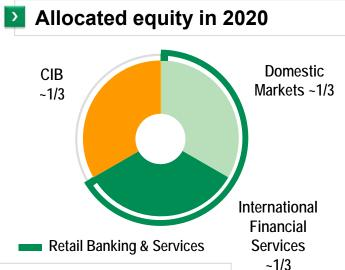
#### A major role in the transition towards a low carbon economy

- Reduce our carbon footprint based on a best standards internal policy, in compliance with the International Energy Agency's 2°C scenario
- Increase the amount of financing devoted to renewable energies to €15bn in 2020 (x2 vs. 2015)
- Invest €100m by 2020 in innovative start-ups that contribute to accelerate energy transition

# 2020 Business Development Plan: Leverage the Strength of the Integrated and Diversified Business Model

- A business model diversified by country and business which has demonstrated its strength
  - No country, business or industry concentration
  - Presence primarily in developed countries (>85%)
  - No business unit >20% of allocated equity
  - Business units and regions evolving according to different cycles
- Activities focused on customers' needs
  - A strong cooperation between businesses & regions
- A clear strength in the new environment
  - Sizeable retail banking operations allowing significant investments in digital banking and new technologies
  - Critical mass in market activities that helps to support credit disintermediation
  - A growing presence in stronger potential areas



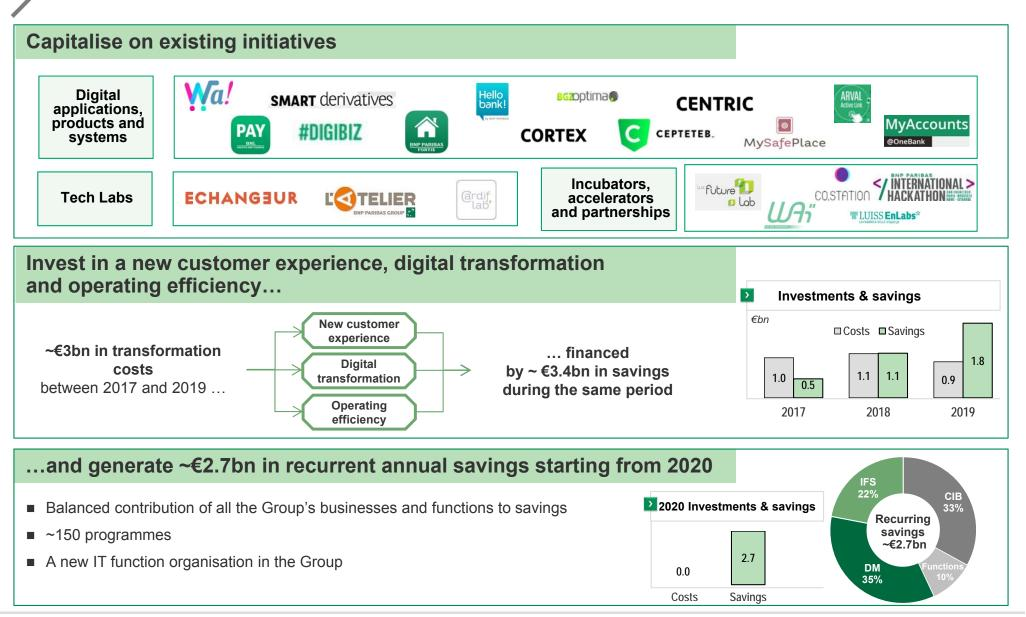




Confirmation of the well-balanced business model based on 3 pillars: Domestic Markets, IFS and CIB

\* Gross commitments on and off-balance sheet

# An Ambitious Programme of New Customer Experience, Digital Transformation & Savings



# 2020 Business Development Plan: 5 Levers for a New Customer Experience & a More Effective and Digital Bank

- 1 Implement new customer journeys
- New digitalised, expanded, seamless and personalised customer journeys (more services, more attractiveness, choice of channel, etc.)
- Upgraded service models (better customer segmentation based on user habits, "the right product at the right time and through the right channel," etc.)
- Digitalisation of distribution by developing digital customer interfaces
- New services made available
- 2 Upgrade the operational model
- Streamlining and automatisation of end-to-end processes
- Simplification of the organisations
- Shared platforms and smart sourcing
- 3 Adapt information systems
- Evolution of information systems and incorporation of new technologies in order to accelerate digital
- Improvement of IT efficiency and agile practices
- Promotion of innovation
- Make better use of data to serve clients
- Better reliability of data and enhancement of data use for the benefit of customers
- Reinforcement of data storage, protection and analysis capacities
- Use of cutting-edge technologies (artificial intelligence, machine learning, etc.)

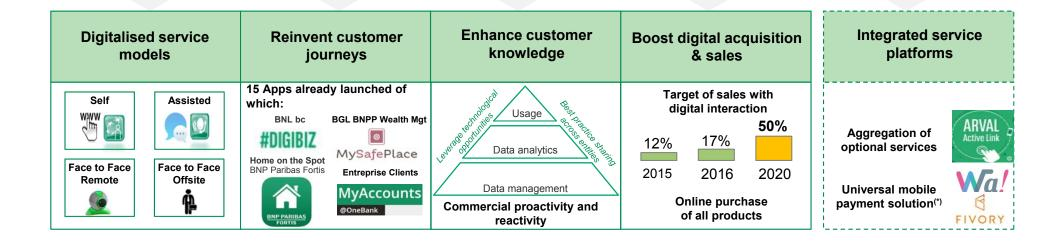
- **5** Work differently
- More digital, collaborative and agile work practices
- Day-to-day digital environment & digital and innovation driven culture
- Staff training

# Domestic Markets 2020: Reinvent Customer Experience and Accelerate Digital Transformation



New customer experience relying on the journeys' digitalisation and a better use of data...

...and development of new services



Implement the 5 levers for a new customer experience, digital transformation and efficiency improvement

\* Shared solution with Crédit Mutuel (CM11-CIC)

# Domestic Markets 2020: Strengthen the Sales and Marketing Drive and Improve Operating Efficiency

# Strengthen the sales and marketing drive in an environment that is improving only gradually

- Strong headwinds (low interest rates, MIFID 2,...) still in 2017 and 2018
- Strengthen the sales and marketing drive: enhance the attractiveness of the offering, offer new services, gain new customers...
- Disciplined growth of risk-weighted assets
- Maintain leading position in Belgium, continue the commercial development in France and selective growth in Italy

## A risk environment that continues to be favourable

■ Continued improvement in particular in Italy (50 bp in 2020 versus 124 bp in 2016)

#### Generate €1bn in recurring cost savings

- Actively continue to adapt the branch networks by 2020
- Transform the operational model and adapt the information systems
- 2017-2020 transformation costs: €0.8bn<sup>(1)</sup>

(1) Presented in the Corporate Centre

### Main financial targets\*

<b>2020 Targets</b> vs. 2016	<b>Revenues</b> (CAGR)	Cost income ratio
Domestic Markets	>+0.5%	-3 pts

2020 RONE\*\*: >17.5% (+2 pts vs. 2016)



### Significant income growth by 2020

\* Including 100% of Private Banking, excluding PEL/CEL; \*\* Return on notional equity



## International Financial Services 2020 Continued Growth, Innovation and Digitalisation

#### **Personal Finance**

- **Develop partnerships** in the automotive, banking, retail and other new sectors (telecoms, etc.)
- Pursue international business development: United States, Nordic countries, Germany, Austria, etc.
- Broaden the business model: develop digital banks (Hello bank! by Cetelem) by leveraging the large customer bases

#### Insurance

- Expand the non-life insurance offering (new partner in France: Matmut)
- Consolidate international growth: Europe, Latin America, Asia-Pacific
- Renew and consolidate distribution partnerships

Implement the 5 levers for a new customer experience, digital transformation and efficiency improvement

#### **Wealth and Asset Management**

- Wealth Management: continue business development in Asia-Pacific and extend collaborations with retail banking
- Investment Partners: improve the product offering and continue to grow asset inflows
- Real Estate Services: growth in service businesses (in particular in Germany and France)

#### **International Retail Banking**

- Step up the growth in the United States: continue in particular to strengthen cooperations with the Group (corporate clients, PF, Leasing, Wealth Management)
- Controlled development of TEB in Turkey and consolidate positions in other countries
- Complete the integration of BGŻ BNP Paribas, expand the customer offering and market penetration thanks to the roll-out of the business offering

## International Financial Services 2020 A Growth Engine for the Group

## Strengthen our positions in a context of transformation

- Step up the pace of growth (new offerings, new partnerships, new regions, etc.) and adapt to the evolution of customers' habits
- Consolidate our leading positions in the business units by leveraging best in class offers
- Continue to expand retail banking outside the Eurozone (Poland, United States, Turkey, etc.) and cooperations with the Group
- Prepare for forthcoming constraints (MIFID 2, regulatory impacts, etc.)

# Improve operating efficiency: €0.6bn in cost savings

- Digital initiatives specific to each of the businesses (customer distribution and acquisition, product lifecycle management, new full digital products, etc.)
- Initiatives to streamline and pool processes that support the business units
- 2017-2020 transformation costs: €0.9bn<sup>(1)</sup>

(1) Presented in the Corporate Centre

### Main financial targets\*

<b>2020 Targets vs.</b> <i>2016</i>	<b>Revenues</b> (CAGR)	Cost income ratio
IFS	>+5%	-5 pts

**2020 RONE\*\*: >20%** (+2pts vs. 2016)



### Sustained revenue and income growth by 2020

\* Excluding FHB; \*\* Return on notional equity

# CIB 2020: Momentum Generated by the Transformation Plan Implemented from 2016

#### Good start of the transformation plan in 2016

Resources optimisation FOCUS

Cost reduction IMPROVE

Revenue growth GROW

-€8.3bn of RWA in 2016 (~42% of the target of -€20bn in 2019)

~-€0.3bn of costs savings in 2016 (~35% of the 2019 target of -€0.95bn)

~+€200m of revenues\* in 2016 +€2.9bn of RWA\* in 2016

#### Of which:

- Right-sizing sub-profitable businesses or portfolios: -€4.4bn in risk-weighted assets in Global Markets (sale of legacy, etc.)
- Actively managing financial resources: -€3.1bn in risk-weighted assets in Corporate Banking (securitisation, sale of outstandings, etc.)

#### Of which:

- Simplifying and streamlining processes: €91m of savings in 2016 in Global Markets and €85m in support functions (IT, etc.)
- Headcount reduction under way:
  - Voluntary departure plan in France
  - Simplifying the organisation and smart sourcing initiatives

#### Of which:

- Global Markets: revenues +1.6% vs. 2015\*\* despite a challenging environment
- Securities Services: robust business activity and targeted business development focused on institutional clients
- Corporate Banking: new clients' acquisition and good development of the businesses



### Capitalise on the good start of the transformation plan

\* Excluding Focus initiatives and non-recurring items; \*\* At constant scope and exchange rates



# CIB 2020: Step up the Operational and Digital Transformation & Business Development in Europe

#### **Extend the transformation plan to 2020**

- Continue resources optimisation, cost reduction and revenue growth
- Grow the corporate and institutional client franchises
- Continue growing fee businesses (advisory services, cash management, Securities Services)
- Continue to leverage well adapted regional positioning and to develop cross-border business

# Main financial targets

<b>2020 Targets vs.</b> <i>2016</i>	<b>Revenues</b> (CAGR)	Cost income ratio
CIB	>+4.5%	-8 pts

2020 RONE\*: >19% (+6pts vs. 2016)

# Step up the expansion of the customer base in Europe

- Grow the corporate customer base (2020 target: +350 new customer groups vs. 2015)
- Specific focus on Northern Europe (Germany, The Netherlands, United Kingdom, Scandinavia)
- Develop cooperations with other business units in the Group

# Implement the 5 levers for efficiency, digitalisation and new customer experience

- Accelerate the digital transformation
- ► >€200m of additional cost savings generated by End-to-End programmes
- 2020 savings target: ~-€0.9bn vs. 2016 (reminder: ~-€0.3bn achieved in 2016 vs. 2015)
- 2017-2020 transformation costs: €1.1bn<sup>(1)</sup>

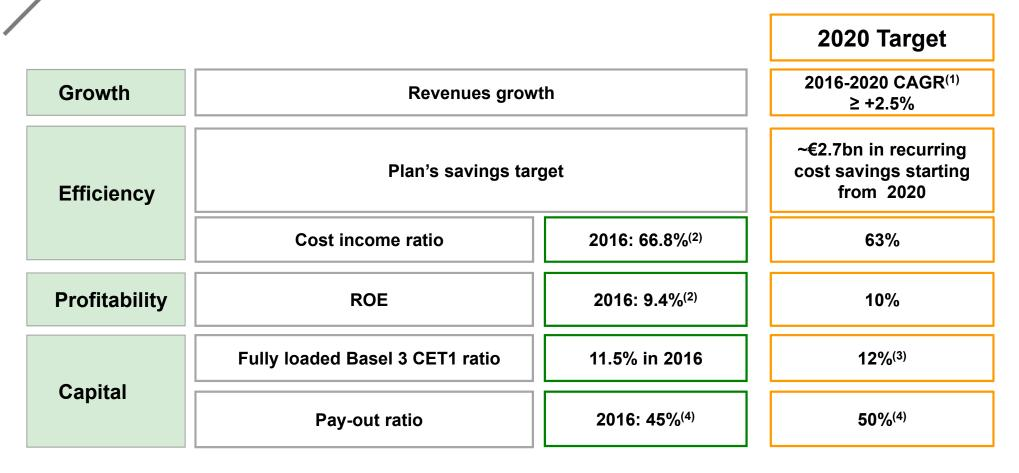
(1) Presented in the Corporate Centre

>

### Sustained revenue and income growth by 2020

\* Return on notional equity

# Group's 2020 Business Development Plan Financial Targets



Average growth of dividend per share<sup>(4)</sup> > 9% per year (CAGR) until 2020



An ambitious plan that aims to generate an average increase in net income > 6.5% a year until 2020

(1) Compounded annual growth rate; (2) Excluding exceptional items; (3) Assuming constant regulatory framework; (4) Subject to shareholder approval

### Conclusion



### **Good Group performance in 2016**

Net income attributable to equity holders: €7.7bn



### Success of the 2014-2016 business development plan

Progress on all the major strategic priorities ROE in line with the objective of the plan



### Launch of the new 2017-2020 business development plan

Leverage the strength of the integrated and diversified business model Build the bank of the future by accelerating digital transformation Conduct an ambitious Corporate Social Responsibility policy

## **Group Results**

**Division Results** 

**Success of the 2014-2016 Business Development Plan** 

2020 Business Development Plan

**4Q16 Detailed Results** 

**Appendix** 

## Main Exceptional Items - 4Q16

- Revenues
  - Own credit adjustment and DVA (Corporate Centre)
- Operating expenses
  - Simple & Efficient transformation costs (Corporate Centre)
  - CIB transformation costs and restructuring costs of acquisitions\* (Corporate Centre)
  - Restructuring costs of Businesses\*\*
  - Compulsory contribution to the resolution process of 4 Italian banks\*\*\*
- Costs related to the comprehensive settlement with U.S. authorities (Corporate Centre)
  - Costs related to the remediation plan
- Other non operating elements
  - Goodwill impairments\*\*\*\* (Corporate Centre)
  - Sale of the stake in Klépierre-Corio (Corporate Centre)

Total exceptional items (pre-tax)

Total exceptional items (after tax)

<b>4</b> Q16	4Q15
-€18m	+€160m
-€18m	+€160m
	-€232m
- €146m	-€54m
- <i>€</i> 144m -€52m	- €69m
-€342m	-€355m
	-€100m
<i>€0m</i>	-€100m
£127m	£002m
-€12/111	
-€127m	-€641m
<i>€0m</i> -€127m	-€100m -€100m -€993m +€352m

-€487m	-€936m
-€372m	-€922m

\*LaSer, Bank BGZ, DAB Bank, GE LLD; \*\*BNL bc (-€50m), BRB (-€80m), WAM (-€7m), Corporate Centre (-€7m); \*\*\*BNL bc (-€47m in 4Q16, -€65m in 4Q15), Personal Finance (-€5m in 4Q16, -€4m in 4Q15); \*\*\*\*Of which full goodwill impairment of BGZ: -€127m in 4Q16 and of BNL bc: -€917m in 4Q15



## BNP Paribas Group - 4Q16

	4Q16	4Q15	4Q16 /	3Q16	4Q16 /	2016	2015	2016 /
€m			4Q15		3Q16			2015
Revenues	10,656	10,449	+2.0%	10,589	+0.6%	43,411	42,938	+1.1%
Operating Expenses and Dep.	-7,444	-7,406	+0.5%	-7,217	+3.1%	-29,378	-29,254	+0.4%
Gross Operating Income	3,212	3,043	+5.6%	3,372	-4.7%	14,033	13,684	+2.6%
Cost of Risk	-950	-968	-1.9%	-764	+24.3%	-3,262	-3,797	-14.1%
Costs related to the comprehensive settlement with US authorities	0	-100	n.s.	0	n.s.	0	-100	n.s.
Operating Income	2,262	1,975	+14.5%	2,608	-13.3%	10,771	9,787	+10.1%
Share of Earnings of Equity-Method Entitles	151	154	-1.9%	163	-7.4%	633	589	+7.5%
Other Non Operating Items	-146	-656	-77.7%	9	n.s.	-194	3	n.s.
Non Operating Items	5	-502	n.s.	172	-97.1%	439	592	-25.8%
Pre-Tax Income	2,267	1,473	+53.9%	2,780	-18.5%	11,210	10,379	+8.0%
Corporate Income Tax	-721	-719	+0.3%	-790	-8.7%	-3,095	-3,335	-7.2%
Net Income Attributable to Minority Interests	-104	-89	+16.9%	-104	-0.0%	-413	-350	+18.0%
Net Income Attributable to Equity Holders	1,442	665	n.s.	1,886	-23.5%	7,702	6,694	+15.1%
Cost/Income	69.9%	70.9%	-1.0 pt	68.2%	+1.7 pt	67.7%	68.1%	-0.4 pt

- Corporate income tax: average rate of 28.8% in 2016
  - Positive effect of the low fiscal impact on the capital gain on the sale of Visa Europe shares (long term capital gains regime)
  - No significant impact from reevaluation of differed taxes due to lower income tax rate in France in 2020 (« Loi de Finance 2017 »)

## Retail Banking and Services - 4Q16

	4Q16	4Q15	4Q16 /	3Q16	4Q16 /	2016	2015	2016 /
€m			4Q15		3Q16			2015
Revenues	7,758	7,681	+1.0%	7,735	+0.3%	30,651	30,552	+0.3%
Operating Expenses and Dep.	-5,200	-5,049	+3.0%	-4,813	+8.0%	-19,880	-19,460	+2.2%
Gross Operating Income	2,558	2,632	-2.8%	2,922	-12.5%	10,771	11,092	-2.9%
Cost of Risk	-824	-882	-6.5%	-704	+17.1%	-3,005	-3,533	-14.9%
Operating Income	1,733	1,750	-1.0%	2,218	-21.9%	7,765	7,559	+2.7%
Share of Earnings of Equity-Method Entities	130	138	-6.1%	140	-7.1%	530	509	+4.1%
Other Non Operating Items	-5	-8	-35.9%	9	n.s.	10	1	n.s.
Pre-Tax Income	1,858	1,881	-1.2%	2,367	-21.5%	8,305	8,069	+2.9%
Cost/Income	67.0%	65.7%	+1.3 pt	62.2%	+4.8 pt	64.9%	63.7%	+1.2 pt
Allocated Equity (€bn)						49.0	48.4	+1.4%

Including 100% of Private Banking in France (excluding PEL/CEL effects), Italy, Belgium, Luxembourg, at BancWest and TEB for the Revenues to Pre-tax income line items

## Domestic Markets - 4Q16

	4Q16	4Q15	4Q16 /	3Q16	4Q16 /	2016	2015	2016 /
€m			4Q15		3Q16			2015
Revenues	3,866	3,905	-1.0%	3,923	-1.5%	15,715	15,797	-0.5%
Operating Expenses and Dep.	-2,794	-2,713	+3.0%	-2,567	+8.8%	-10,629	-10,393	+2.3%
Gross Operating Income	1,072	1,191	-10.0%	1,356	-20.9%	5,086	5,404	-5.9%
Cost of Risk	-399	-471	-15.3%	-329	+21.3%	-1,515	-1,812	-16.4%
Operating Income	674	721	-6.5%	1,028	-34.5%	3,572	3,592	-0.6%
Share of Earnings of Equity-Method Entities	14	22	-37.2%	18	-26.0%	54	50	+8.8%
Other Non Operating Items	-6	-7	-13.6%	8	n.s.	2	-34	n.s.
Pre-Tax Income	681	735	-7.3%	1,054	-35.4%	3,628	3,608	+0.6%
Income Attributable to Wealth and Asset Management	-59	-60	-1.6%	-61	-3.2%	-246	-273	-9.9%
Pre-Tax Income of Domestic Markets	622	675	-7.8%	993	-37.4%	3,382	3,335	+1.4%
Cost/Income	72.3%	69.5%	+2.8 pt	65.4%	+6.9 pt	67.6%	65.8%	+1.8 pt
Allocated Equity (€bn)						23.0	22.7	+1.3%

Including 100% of Private Banking in France (excluding PEL/CEL effects), Italy, Belgium and Luxembourg for the Revenues to Pre-tax income items

- Revenues: -1.0% vs. 4Q15
  - Persistently low interest rate environment
  - Good growth at BRB, LRB and in the specialised businesses (Arval, Personal Investors)
- Operating expenses: +3.0% vs. 4Q15
  - -0.5% vs. 4Q15 excluding the impact of exceptional items\*
  - Effect of the cost saving measures
- Pre-tax income: -7.8% vs. 4Q15
  - +5.2% vs. 4Q15 excluding the impact of exceptional items\*
  - Decrease in the cost of risk in Italy

\* Additional compulsory contribution of BNL bc to the resolution process of 4 Italian banks: -€47m (-€65m in 4Q15) & restructuring costs: BNL bc -€50m (-€20m in 4Q15); BRB -€80m (0 in 4Q15)



## Domestic Markets French Retail Banking - 4Q16 (excluding PEL/CEL effets)

	4Q16	4Q15	4Q16 /	3Q16	4Q16 /	2016	2015	2016 /
€m			4Q15		3Q16			2015
Revenues	1,548	1,603	-3.4%	1,601	-3.3%	6,401	6,597	-3.0%
Incl. Net Interest Income	899	946	-5.0%	923	-2.5%	3,676	3,804	-3.4%
Incl. Commissions	649	657	-1.2%	678	-4.3%	2,725	2,793	-2.4%
Operating Expenses and Dep.	-1,216	-1,207	+0.7%	-1,178	+3.2%	-4,673	-4,641	+0.7%
Gross Operating Income	332	396	-16.1%	423	-21.5%	1,728	1,956	-11.7%
Cost of Risk	-124	-88	+41.6%	-72	+73.2%	-342	-343	-0.2%
Operating Income	208	308	-32.5%	351	-40.9%	1,386	1,613	-14.1%
Non Operating Items	1	1	-25.5%	0	n.s.	3	4	-29.8%
Pre-Tax Income	209	309	-32.5%	351	-40.6%	1,389	1,617	-14.1%
Income Attributable to Wealth and Asset Management	-32	-34	-3.6%	-34	-5.8%	-138	-159	-13.4%
Pre-Tax Income of French Retail Banking	177	276	-36.0%	317	-44.3%	1,251	1,458	-14.2%
Cost/Income	78.5%	75.3%	+3.2 pt	73.6%	+4.9 pt	73.0%	70.3%	+2.7 pt
Allocated Equity (€bn)						8.7	8.3	+5.5%

Including 100% of French Private Banking for the Revenues to Pre-tax income line items (excluding PEL/CEL effects)\*

- Revenues: -3.4% vs. 4Q15
  - Net interest income: -5.0%, persistently low interest rate environment (decrease in margin on deposits and on renegotiated loans but gradual effect of the rise in outstandings)
  - Fees: -1.2% but +3.2% excluding non recurring item, rise in financial fees and banking fees
- Operating expenses: +0.7% vs. 4Q15
  - Cost control
- Increase in the cost of risk due to a specific file

\* PEL/CEL effects: -€2m in 2016 (-€31m in 2015) and +€8m in 4Q16 (+€5m in 4Q15)

## Domestic Markets French Retail Banking - Volumes

Average outstandings (€bn)	Outstandings 4Q16	%Var/4Q15	%Var/3Q16	Outstandings 2016	%Var/2015
LOANS	148.8	+4.2%	+1.9%	144.8	+0.3%
Individual Customers	80.3	+4.8%	+3.1%	77.4	-0.4%
Incl. Mortgages	70.0	+4.9%	+3.1%	67.4	-0.2%
Incl. Consumer Lending	10.3	+4.5%	+3.5%	10.0	-0.1%
Corporates	68.5	+3.6%	+0.6%	67.4	+1.1%
DEPOSITS AND SAVINGS	147.6	+8.6%	+1.5%	143.1	+5.4%
Current Accounts	83.2	+21.7%	+2.5%	78.2	+22.0%
Savings Accounts	57.8	-0.8%	-1.4%	58.2	-2.3%
Market Rate Deposits	6.6	-28.5%	+14.7%	6.7	-44.3%
		%Var/	%Var/		
€bn	31.12.16	31.12.15	30.09.16		
OFF BALANCE SHEET SAVINGS					
Life Insurance	85.5	+2.6%	+0.1%		
Mutual Funds	46.3	+0.6%	+2.8%		

- Loans: +4.2% vs. 4Q15, rise in corporate loans, good pick-up in loan origination on individual customers
- Deposits: +8.6% vs. 4Q15, strong growth in current accounts, significant decrease in market rate deposits
- Off balance sheet savings: increase in life insurance vs. 31.12.15

## Domestic Markets BNL banca commerciale - 4Q16

	4Q16	4Q15	4Q16 /	3Q16	4Q16 /	2016	2015	2016 /
€m			4Q15		3Q16			2015
Revenues	745	781	-4.6%	741	+0.6%	2,972	3,150	-5.7%
Operating Expenses and Dep.	-543	-550	-1.3%	-448	+21.3%	-1,885	-1,903	-0.9%
Gross Operating Income	202	230	-12.5%	293	-31.1%	1,086	1,247	-12.9%
Cost of Risk	-229	-300	-23.9%	-215	+6.5%	-959	-1,248	-23.1%
Operating Income	-27	-70	-61.5%	78	n.s.	127	-2	n.s.
Non Operating Items	0	0	n.s.	0	+19.8%	0	-1	n.s.
Pre-Tax Income	-27	-70	-61.8%	78	n.s.	127	-3	n.s.
Income Attributable to Wealth and Asset Management	-10	-10	-8.1%	-9	+12.4%	-37	-41	-9.5%
Pre-Tax Income of BNL bc	-36	-80	-54.8%	70	n.s.	90	-44	n.s.
Cost/Income	72.9%	70.5%	+2.4 pt	60.5%	+12.4 pt	63.4%	60.4%	+3.0 pt
Allocated Equity (€bn)						5.7	6.5	-11.3%

Including 100% of the Italian Private Banking for the Revenues to Pre-tax income line items

- Revenues: -4.6% vs. 4Q15
  - Net interest income: -4.2% vs. 4Q15, impact of the low interest rate environment and last effects of the repositioning on the better corporate clients
  - Fees: -5.2% vs. 4Q15, decrease of banking fees
- Operating expenses: -1.3% vs. 4Q15
  - -4.3% vs. 4Q15 excluding the impact of exceptional items\*: effect of cost reduction measures
- Cost of risk: -23.9% vs. 4Q15
  - Continued decrease in the cost of risk
- Pre-tax income: -54.8% vs. 4Q15
  - €61m excluding the impact of exceptional items\*

\* Additional compulsory contribution to the resolution process of 4 Italian banks: -€47m (-€65m in 4Q15) & one-off transformation costs: -€50m (-€20m in 4Q15)



## Domestic Markets BNL banca commerciale - Volumes

Average outstandings (€bn)	Outstandings 4Q16	%Var/4Q15	%Var/3Q16	Outstandings 2016	%Var/2015
LOANS	78.6	+1.4%	+0.8%	77.9	+0.5%
Individual Customers	39.4	+0.9%	+0.5%	39.2	+1.5%
Incl. Mortgages	24.5	-2.2%	-0.4%	24.8	-1.0%
Incl. Consumer Lending	4.2	+3.3%	+1.0%	4.2	+3.3%
Corporates	39.2	+1.9%	+1.1%	38.7	-0.5%
DEPOSITS AND SAVINGS	39.9	+14.9%	+3.8%	38.0	+12.6%
Individual Deposits	26.4	+12.3%	+2.3%	25.6	+13.2%
Incl. Current Accounts	26.1	+12.6%	+2.4%	25.2	+13.7%
Corporate Deposits	13.5	+20.2%	+6.9%	12.4	+11.4%

€bn	31.12.16	%Var/ 31.12.15	%Var/ 30.09.16
OFF BALANCE SHEET SAVINGS			
Life Insurance	18.3	+9.8%	+1.4%
Mutual Funds	13.8	+7.2%	+1.4%

- Loans: +1.4% vs. 4Q15
  - Individuals: +0.9% vs. 4Q15, gradual recovery in volumes
  - Corporates: +1.9% vs. 4Q15, good growth in particular on the better corporate clients
- Deposits: +14.9% vs. 4Q15
  - Individuals and corporates: strong rise in current accounts
- Off balance sheet savings: good asset inflows in life insurance, rise in mutual fund outstandings

## Domestic Markets Belgian Retail Banking - 4Q16

	4Q16	4Q15	4Q16 /	3Q16	4Q16 /	2016	2015	2016 /
€m			4Q15		3Q16			2015
Revenues	908	882	+2.9%	914	-0.6%	3,661	3,552	+3.1%
Operating Expenses and Dep.	-661	-588	+12.5%	-575	+15.1%	-2,582	-2,462	+4.9%
Gross Operating Income	247	295	-16.3%	339	-27.3%	1,079	1,090	-1.0%
Cost of Risk	-9	-52	-82.3%	-19	-52.4%	-98	-85	+15.1%
Operating Income	237	243	-2.2%	320	-25.7%	981	1,005	-2.4%
Non Operating Items	2	7	-78.7%	3	-55.0%	6	-9	n.s.
Pre-Tax Income	239	250	-4.4%	323	-26.0%	987	996	-0.9%
Income Attributable to Wealth and Asset Management	-17	-14	+15.2%	-18	-5.9%	-69	-68	+1.1%
Pre-Tax Income of Belgian Retail Banking	222	235	-5.6%	305	-27.2%	918	928	-1.1%
Cost/Income	72.8%	66.6%	+6.2 pt	62.9%	+9.9 pt	70.5%	69.3%	+1.2 pt
Allocated Equity (€bn)						4.7	4.5	+6.2%

Including 100% of Belgian Private Banking for the Revenues to Pre-tax income line items

Revenues: +2.9% vs. 4Q15

Net interest income: +3.5% vs. 4Q15, due to volume growth

Fees: +1.3% vs. 4Q15, rise in banking fees

Operating expenses: +12.5% vs. 4Q15

-1.0% vs. 4Q15 excluding exceptional item\*

Effect of the cost reduction measures

Pre-tax income: -5.6% vs. 4Q15

+28.3% vs. 4Q15 excluding exceptional item\*

<sup>\*</sup> Restructuring costs: -€80m in 4Q16

## Domestic Markets Belgian Retail Banking - Volumes

Average outstandings (€bn)	Outstandings 4Q16	%Var/4Q15	%Var/3Q16	Outstandings 2016	%Var/2015
LOANS	97.0	+3.9%	+0.3%	96.0	+4.7%
Individual Customers	65.5	+3.8%	+0.5%	64.7	+5.6%
Incl. Mortgages	46.8	+3.8%	+0.7%	46.2	+6.3%
Incl. Consumer Lending	0.2	+21.3%	-29.5%	0.2	-40.2%
Incl. Small Businesses	18.5	+3.8%	+0.4%	18.4	+4.8%
Corporates and Local Governments	31.5	+4.1%	-0.1%	31.3	+2.8%
DEPOSITS AND SAVINGS	117.9	+6.5%	-0.2%	116.0	+5.8%
Current Accounts	47.4	+16.7%	-0.7%	45.4	+17.4%
Savings Accounts	67.2	+3.1%	+0.3%	66.5	+1.7%
Term Deposits	3.4	-32.9%	-3.3%	4.0	-27.4%

€bn	31.12.16	%Var/ 31.12.15	%Var/ 30.09.16
OFF BALANCE SHEET SAVINGS			
Life Insurance	24.7	+0.1%	-0.6%
Mutual Funds	30.4	+0.4%	+1.0%

- Loans: +3.9% vs. 4Q15
  - Individuals: +3.8% vs. 4Q15, rise in particular of mortgage loans
  - Corporates: +4.1% vs. 4Q15, good increase in loans to SMEs
- Deposits: +6.5% vs. 4Q15
  - Individuals and corporates: strong growth in current accounts

## Domestic Markets Other Activities - 4Q16

	4Q16	4Q15	4Q16 /	3Q16	4Q16 /	2016	2015	2016 /
€m			4Q15		3Q16			2015
Revenues	666	638	+4.2%	669	-0.4%	2,681	2,498	+7.3%
Operating Expenses and Dep.	-374	-368	+1.5%	-367	+1.8%	-1,488	-1,387	+7.3%
Gross Operating Income	292	270	+8.0%	302	-3.2%	1,193	1,111	+7.4%
Cost of Risk	-37	-31	+19.5%	-23	+60.1%	-115	-136	-15.2%
Operating Income	255	240	+6.5%	279	-8.4%	1,078	975	+10.5%
Share of Earnings of Equity-Method Entities	10	18	-43.7%	13	-17.6%	43	36	+18.8%
Other Non Operating Items	-6	-13	-52.9%	10	n.s.	5	-14	n.s.
Pre-Tax Income	260	245	+5.8%	301	-13.8%	1,125	997	+12.8%
Income Attributable to Wealth and Asset Management	0	-1	-77.0%	0	-0.7%	-2	-5	-55.2%
Pre-Tax Income of Other Domestic Markets	259	244	+6.3%	301	-13.8%	1,123	993	+13.1%
Cost/Income	56.1%	57.6%	-1.5 pt	54.9%	+1.2 pt	55.5%	55.5%	+0.0 pt
Allocated Equity (€bn)						3.8	3.5	+8.5%

Including 100% of Private Banking in Luxembourg for the Revenues to Pre-tax income line items

- Scope effect linked to the acquisition of GE Fleet Services Europe (Arval)
- At constant scope and exchange rates vs. 4Q15
  - Revenues\*: +4.2%, rise across all business lines
  - Operating expenses\*: -0.2%, effect of the first cost synergies between DAB Bank and Consors bank! in Germany (Personal Investors)
  - Pre-tax income\*\*: +8.6%

## **Domestic Markets** LRB - Personal Investors

### **Luxembourg Retail Banking (LRB)**

Average outstandings (€bn)	4Q16	%Var/4Q15	%Var/3Q16	2016	%Var/2015
LOANS	8.5	+1.5%	+2.0%	8.4	+1.5%
Individual Customers	6.1	+2.2%	+0.4%	6.0	+2.2%
Corporates and Local Governments	2.5	-0.4%	+6.1%	2.4	-0.3%
DEPOSITS AND SAVINGS	17.6	+16.3%	+3.9%	16.4	+14.4%
Current Accounts	8.6	+23.1%	+12.6%	7.5	+14.6%
Savings Accounts	8.2	+23.5%	-1.4%	8.0	+32.3%
Term Deposits	0.7	-50.3%	-21.0%	0.9	-47.6%
€bn	31.12.16	%Var/ 31.12.15	%Var/ 30.09.16		
OFF BALANCE SHEET SAVINGS					
Life Insurance	0.9	+2.4%	+0.5%		
Mutual Funds	1.7	-4.9%	+0.8%		

- Loans vs. 4Q15: increase in mortgage loans
- Deposits vs. 4Q15: increase in sight deposits and savings accounts particularly in the corporate client segment

#### **Personal Investors**

Average outstandings (€bn)	4Q16	%Var/4Q15	%Var/3Q16	2016
LOANS DEPOSITS	0.5 20.4	-1.0% +1.2%	+0.5% +1.8%	0.9 20.0
€bn	31.12.16	%Var/ 31.12.15	%Var/ 30.09.16	
ASSETS UNDER MANAGEMENT European Customer Orders (millions)	84.0 4.2	+12.3% -2.8%	+9.0% +3.5%	

Assets under management vs. 4Q15:

%Var/2015

+0.8%

-0.6%

0.5

20.0

- Effect of the acquisition of Sharekhan\*
- +6.8% at constant scope and exchange rates: positive asset inflows and effect of rising markets
- Digital: success of the launch of Video Legitimation in Germany (opening an account fully online)
- Cortal Consors named Best Online-Broker 2016 by Focus Money

\* Closed on 23 November 2016 (€4bn of assets under management)



## Domestic Markets Arval - Leasing Solutions



Average outstandings (€bn)	4Q16	%Var*/4Q15	%Var*/3Q16	2016	%Var*/2015
Consolidated Outstandings	14.0	+12.0%	+3.1%	13.5	+12.6%
Financed vehicles ('000 of vehicles)	1,028	+8.4%	+2.7%	997	+10.1%

- Consolidated outstandings: +12.0%\* vs. 4Q15, good growth in all regions
- Financed vehicles: +8.4%\* vs. 4Q15, very good sales and marketing drive, now over 1 million financed vehicles

### Leasing Solutions

Average outstandings (€bn)	4Q16	%Var*/4Q15	%Var*/3Q16	2016	%Var*/2015
Consolidated Outstandings	16.8	+6.7%	+3.5%	16.6	+4.8%

 Consolidated outstandings: +6.7%\* vs. 4Q15, good growth in the outstandings of the core portfolio and continued reduction of the non-core portfolio

## International Financial Services - 4Q16

	4Q16	4Q15	4Q16 /	3Q16	4Q16 /	2016	2015	2016 /
€m			4Q15		3Q16			2015
Revenues	4,025	3,903	+3.1%	3,946	+2.0%	15,479	15,295	+1.2%
Operating Expenses and Dep.	-2,481	-2,403	+3.2%	-2,319	+7.0%	-9,544	-9,334	+2.3%
Gross Operating Income	1,544	1,500	+2.9%	1,627	-5.1%	5,935	5,961	-0.4%
Cost of Risk	-425	-411	+3.6%	-376	+13.1%	-1,496	-1,722	-13.1%
Operating Income	1,118	1,089	+2.7%	1,251	-10.6%	4,439	4,239	+4.7%
Share of Earnings of Equity-Method Entities	116	117	-0.2%	122	-4.2%	477	460	+3.6%
Other Non Operating Items	1	0	n.s.	1	+66.6%	8	35	-76.0%
Pre-Tax Income	1,236	1,206	+2.5%	1,373	-10.0%	4,924	4,734	+4.0%
Cost/Income	61.6%	61.6%	+0.0 pt	58.8%	+2.8 pt	61.7%	61.0%	+0.7 pt
Allocated Equity (€bn)						26.1	25.7	+1.4%

- Limited foreign exchange effect this quarter
- At constant scope and exchange rates vs. 4Q15
  - Revenues: +3.3% growth across all the business lines
  - Operating expenses: +3.6% (+3.3% excluding exceptional costs\*)
  - Operating income: +2.0%
  - Pre-tax income: +2.4%

\* Restructuring costs of WAM (-€7m in 4Q16) and Personal Finance's compulsory contribution to the resolution process of 4 Italian banks (-€5 m in 4Q16, -€4m in 4Q15)

## International Financial Services Personal Finance - 4Q16

	4Q16	4Q15	4Q16 /	3Q16	4Q16 /	2016	2015	2016 /
€m			4Q15		3Q16			2015
Revenues	1,185	1,161	+2.1%	1,177	+0.7%	4,679	4,661	+0.4%
Operating Expenses and Dep.	-598	-580	+3.2%	-544	+10.0%	-2,298	-2,315	-0.7%
Gross Operating Income	587	581	+0.9%	632	-7.2%	2,381	2,346	+1.5%
Cost of Risk	-269	-309	-12.7%	-240	+12.2%	-979	-1,176	-16.7%
Operating Income	317	273	+16.4%	392	-19.1%	1,401	1,170	+19.8%
Share of Earnings of Equity-Method Entities	18	21	-12.5%	18	-2.4%	42	74	-43.7%
Other Non Operating Items	-2	-1	n.s.	0	n.s.	-1	0	n.s.
Pre-Tax Income	334	293	+14.0%	411	-18.7%	1,442	1,244	+15.9%
Cost/Income	50.5%	49.9%	+0.6 pt	46.3%	+4.2 pt	49.1%	49.7%	-0.6 pt
Allocated Equity (€bn)						4.9	4.5	+9.4%

#### At constant scope and exchange rates

- Revenues: +2.5% vs. 4Q15, in connection with the rise in volumes and the positioning on products with a better risk profile; revenue growth in Germany, Italy and Spain
- Operating expenses: +3.6% vs. 4Q15, as a result of the good business development
- Pre-tax income: +16.7% vs. 4Q15 (decrease in the cost of risk)

# International Financial Services Personal Finance - Volumes and risks

	Outstandings	%Var/4Q15		%Var/3Q16		Outstandings	Outstandings %Var/2015	
Average outstandings (€bn)	4Q16	historical	at constant scope and exchange rates	historical	at constant scope and exchange rates	2016	historical	at constant scope and exchange rates
TOTAL CONSOLIDATED OUTSTANDINGS TOTAL OUTSTANDINGS UNDER MANAGEMENT (1)	65.3 75.7	+8.7% +7.9%		+2.5% +2.7%		63.0 73.1	+7.5% +6.8%	+8.8% +8.1%

<sup>(1)</sup> Including 100% of outstandings of subsidiaries not fully owned as well as of all partnerships

Very good sales and marketing drive

#### Cost of risk/outstandings

Annualised cost of risk/outstandings as at beginning of period	4Q15	1Q16	2Q16	3Q16	4Q16
France	1.60%	2.23%	1.62%	1.35%	1.46%
Italy	2.54%	0.94%	1.84%	1.17%	1.44%
Spain	1.96%	0.40%	1.04%	1.72%	1.93%
Other Western Europe	1.57%	0.91%	1.35%	1.28%	1.47%
Eastern Europe	2.30%	0.57%	0.22%	0.77%	1.77%
Brazil	10.7%*	7.76%	5.65%	6.89%	6.15%
Others	2.58%	1.20%	2.03%	2.15%	1.89%
Personal Finance	2.16%	1.49%	1.64%	1.54%	1.70%

<sup>\*</sup> Exceptional adjustment for the whole year 2015

## International Financial Services Europe-Mediterranean - 4Q16

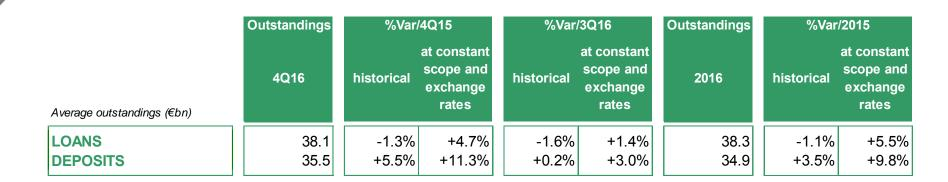
	4Q16	4Q15	4Q16 /	3Q16	4Q16 /	2016	2015	2016 /
€m			4Q15		3Q16			2015
Revenues	630	626	+0.6%	659	-4.3%	2,513	2,516	-0.1%
Operating Expenses and Dep.	-431	-444	-2.9%	-413	+4.2%	-1,705	-1,707	-0.1%
Gross Operating Income	200	183	+9.1%	245	-18.7%	808	809	-0.0%
Cost of Risk	-127	-96	+31.8%	-127	-0.5%	-437	-466	-6.2%
Operating Income	73	87	-16.1%	118	-38.3%	371	342	+8.4%
Non Operating Items	48	47	+2.3%	48	+0.7%	197	174	+13.3%
Pre-Tax Income	121	134	-9.6%	166	-27.1%	568	516	+10.0%
Income Attributable to Wealth and Asset Management	-1	-1	+32.2%	0	n.s.	-2	-3	-18.7%
Pre-Tax Income of Europe-Mediterranean	120	133	-9.8%	165	-27.5%	566	513	+10.2%
Cost/Income	68.3%	70.8%	-2.5 pt	62.7%	+5.6 pt	67.8%	67.9%	-0.1 pt
Allocated Equity (€bn)						5.2	5.4	-2.5%

Including 100% of Turkish Private Banking for the Revenue to Pre-tax income line items

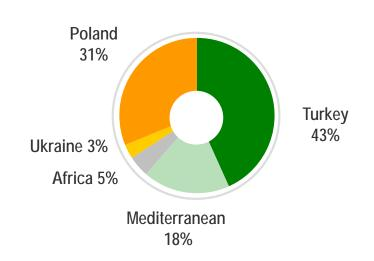
- Foreign exchange effect due in particular to the depreciation of the Turkish lira
  - TRY vs. EUR\*: -10.3% vs. 4Q15, -6.7% vs. 3Q16, -9.7% vs. 2015
- At constant scope and exchange rates vs. 4Q15
  - Revenues: +5.9%, as a result of the rise in volumes and margins
  - Operating expenses: +1.1% (+3.4% excluding the development of taxes and contributions in Poland\*\*)
  - Cost of risk: rise in Turkey
  - Non operating items: good contribution from associated companies in Asia
  - Pre-tax income: -1.2% (increase in the cost of risk in Turkey offset by the rise in margins)

<sup>\*</sup> Average rates; \*\* Introduction of a banking tax in 2016 (-€13m in 4Q16) and contribution to the deposit guarantee fund & to the support fund for borrowers in 2015 (-€31m in 4Q15)

## International Financial Services Europe-Mediterranean - Volumes and Risks



## Geographic distribution of 4Q16 outstanding loans



#### Cost of risk/outstandings

Annualised cost of risk / outstandings as at beginning of period	4Q15	1Q16	2Q16	3Q16	4Q16
Turkey	1.28%	1.20%	1.29%	1.82%	1.77%
Ukraine	2.51%	1.40%	0.59%	4.62%	-2.12%
Poland	0.43%	0.42%	0.67%	0.44%	0.77%
Others	1.09%	1.30%	0.40%	0.89%	1.47%
Europe-Mediterranean	1.01%	1.00%	0.89%	1.29%	1.29%

#### TEB: a solid and well capitalised bank

- 14.4% solvency ratio\* as at 31.12.16
- Largely self financed
- 1.1% of the Group's commitments\*\*
- Limited exposure to Turkish government bonds
- 1.9 % of the Group's pre-tax income

\* Capital Adequacy Ratio (CAR); \*\* Gross commitments, on and off balance sheet, unweighted

### International Financial Services BancWest - 4Q16

	4Q16	4Q15	4Q16 /	3Q16	4Q16 /	2016	2015	2016 /
€m			4Q15		3Q16			2015
Revenues	795	735	+8.2%	728	+9.1%	2,984	2,834	+5.3%
Operating Expenses and Dep.	-521	-481	+8.2%	-501	+3.9%	-2,038	-1,882	+8.3%
Gross Operating Income	274	253	+8.2%	227	+20.6%	947	952	-0.5%
Cost of Risk	-23	4	n.s.	-14	+60.3%	-85	-50	+69.9%
Operating Income	251	257	-2.5%	213	+18.0%	862	902	-4.4%
Non Operating Items	4	2	+86.1%	1	n.s.	16	31	-48.6%
Pre-Tax Income	255	260	-1.7%	214	+19.5%	878	933	-5.9%
Income Attributable to Wealth and Asset Management	-5	-3	+69.5%	-4	+26.0%	-15	-10	+52.1%
Pre-Tax Income of BANCWEST	251	257	-2.5%	210	+19.4%	862	923	-6.6%
Cost/Income	65.5%	65.6%	-0.1 pt	68.8%	-3.3 pt	68.3%	66.4%	+1.9 pt
Allocated Equity (€bn)						6.3	6.3	+1.0%

Including 100% of U.S Private Banking for the Revenues to Pre-tax income line items

- Limited USD vs. EUR\* foreign exchange effect: +1.6% vs. 4Q15, +3.6% vs. 3Q16, ~stable vs. 2015
- Revenues: +6.5%\*\* vs. 4Q15
  - Effect of the increase in volumes
- Operating expenses: +6.5%\*\* vs. 4Q15
  - +5.3%\*\* excluding the increase in regulatory costs\*\*\* and non recurring costs related to the IPO of First Hawaiian Bank
  - Strengthening of the commercial set up
- Pre-tax income: -4.1%\*\* vs. 4Q15

### International Financial Services BancWest - Volumes

	Outstandings	%Var/	4Q15 at constant	%Var/	3Q16 at constant	Outstandings	%Var	/2015 at constant
Average outstandings (€bn)	4Q16	historical	scope and exchange rates	historical	scope and exchange rates	2016	historical	scope and exchange rates
LOANS	65.0	+11.0%	+9.2%	+6.3%	+2.6%	61.1	+8.8%	+8.5%
Individual Customers	28.6	+8.2%	+6.5%	+6.7%	+3.0%	27.0	+5.6%	+5.3%
Incl. Mortgages	11.5	+9.4%	+7.6%	+6.5%	+2.8%	10.8	+4.3%	+4.0%
Incl. Consumer Lending	17.1	+7.4%	+5.7%	+6.8%	+3.1%	16.2	+6.5%	+6.2%
Commercial Real Estate	17.8	+13.4%	+11.6%	+4.6%	+1.0%	16.8	+12.9%	+12.6%
Corporate Loans	18.5	+13.1%	+11.3%	+7.3%	+3.6%	17.3	+10.2%	+9.8%
DEPOSITS AND SAVINGS	69.6	+11.8%	+10.0%	+6.6%	+2.9%	64.6	+8.3%	+7.9%
Deposits Excl. Jumbo CDs	58.7	+9.2%	+7.5%	+5.9%	+2.3%	55.2	+7.8%	+7.5%

- Loans: +9.2%\* vs. 4Q15
  - Increase in individual and corporate loans
- Deposits: +10.0%\* vs. 4Q15
  - Good growth in current and savings accounts

<sup>\*</sup> At constant scope and exchange rates

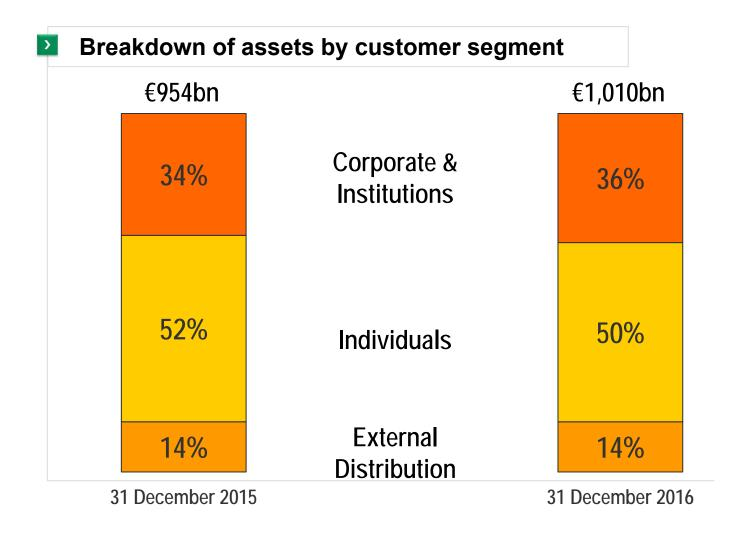
## International Financial Services Insurance and WAM\* - Business

	31.12.16	31.12.15	%Var/ 31.12.15	30.09.16	%Var/ 30.09.16
Assets under management (€bn)	<u>1,010</u>	<u>954</u>	+5.8%	<u>1,004</u>	<u>+0.6%</u>
Asset Management	416	390	+6.7%	413	+0.7%
Wealth Management	344	327	+5.0%	341	+0.7%
Real Estate Services	24	22	+9.5%	23	+5.5%
Insurance	226	215	+5.1%	227	-0.4%
	4Q16	4Q15	%Var/ 4Q15	3Q16	%Var/ 3Q16
Net asset flows (€bn)	<u>2.0</u>	<u>15.3</u>	<u>-87.0%</u>	<u>17.3</u>	<u>-88.6%</u>
Asset Management	-2.7	11.9	n.s.	13.6	n.s.
Wealth Management	3.6	1.9	+90.2%	2.3	+57.2%
Real Estate Services	0.3	0.5	-43.7%	0.3	+15.1%
Insurance	0.8	0.9	-7.0%	1.2	-28.9%

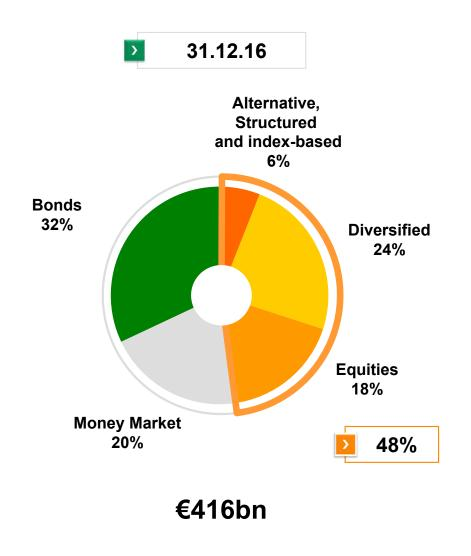
#### In 4Q16

- Positive net asset flows (+€2.0bn) driven by Wealth Managament
- Slightly positive performance effect (+€0.4bn)
- Largely positive foreign exchange effect (+€12.6bn)

# International Financial Services - Insurance & WAM Breakdown of Assets by Customer Segment



# International Financial Services - Asset Management Breakdown of Managed Assets



# International Financial Services Insurance - 4Q16

	4Q16	4Q15	4Q16 /	3Q16	4Q16 /	2016	2015	2016 /
€m			4Q15		3Q16			2015
Revenues	636	604	+5.3%	679	-6.3%	2,382	2,320	+2.7%
Operating Expenses and Dep.	-315	-302	+4.4%	-299	+5.5%	-1,201	-1,156	+3.8%
Gross Operating Income	321	302	+6.3%	380	-15.6%	1,181	1,164	+1.5%
Cost of Risk	-1	-4	-73.7%	3	n.s.	2	-5	n.s.
Operating Income	320	298	+7.3%	383	-16.5%	1,183	1,158	+2.1%
Share of Earnings of Equity-Method Entities	36	40	-9.7%	44	-17.9%	189	170	+10.9%
Other Non Operating Items	0	-1	-67.1%	0	n.s.	-3	1	n.s.
Pre-Tax Income	356	337	+5.4%	427	-16.7%	1,369	1,329	+3.0%
Cost/Income	49.6%	50.0%	-0.4 pt	44.0%	+5.6 pt	50.4%	49.8%	+0.6 pt
Allocated Equity (€bn)						7.5	7.4	+1.3%

Technical reserves: +4.9% vs. 4Q15

Revenues: +5.3% vs. 4Q15

Increase in particular of the protection business in Europe

Operating expenses: +4.4% vs. 4Q15

As a result of business development and higher regulatory costs

# International Financial Services Wealth and Asset Management - 4Q16

	4Q16	4Q15	4Q16 /	3Q16	4Q16 /	2016	2015	2016 /
€m			4Q15		3Q16			2015
Revenues	794	789	+0.5%	718	+10.6%	2,977	3,012	-1.2%
Operating Expenses and Dep.	-626	-605	+3.3%	-572	+9.5%	-2,341	-2,308	+1.4%
Gross Operating Income	168	184	-8.7%	146	+14.9%	636	704	-9.7%
Cost of Risk	-5	-7	-21.3%	3	n.s.	3	-25	n.s.
Operating Income	163	177	-8.3%	149	+9.3%	639	679	-5.9%
Share of Earnings of Equity-Method Entities	13	11	+25.3%	12	+13.2%	46	43	+7.3%
Other Non Operating Items	0	-3	-100.0%	0	-99.3%	0	3	n.s.
Pre-Tax Income	176	185	-5.0%	161	+9.7%	685	725	-5.4%
Cost/Income	78.8%	76.7%	+2.1 pt	79.6%	-0.8 pt	78.6%	76.6%	+2.0 pt
Allocated Equity (€bn)						2.1	2.2	-3.9%

Revenues: +0.5% vs. 4Q15

Slight increase driven by Wealth Management

Operating expenses: +3.3% vs. 4Q15

+2.3% vs. 4Q15 excluding the impact of one exceptional item\*

Increase related in particular to the development of Wealth Management

## Corporate and Institutional Banking - 4Q16

·	4Q16	4Q15	4Q16 /	3Q16	4Q16 /	2016	2015	2016 /
€m			4Q15		3Q16			2015
Revenues	2,821	2,612	+8.0%	2,905	-2.9%	11,469	11,506	-0.3%
Operating Expenses and Dep.	-1,914	-1,976	-3.2%	-2,022	-5.4%	-8,309	-8,458	-1.8%
Gross Operating Income	907	636	+42.6%	883	+2.7%	3,160	3,049	+3.6%
Cost of Risk	-70	-63	+11.4%	-74	-5.7%	-217	-212	+2.3%
Operating Income	837	574	+46.0%	809	+3.5%	2,943	2,836	+3.8%
Share of Earnings of Equity-Method Entities	9	10	-17.9%	2	n.s.	20	34	-39.8%
Other Non Operating Items	-5	-27	-80.7%	1	n.s.	-1	127	n.s.
Pre-Tax Income	841	558	+50.8%	812	+3.6%	2,962	2,997	-1.2%
Cost/Income	67.8%	75.6%	-7.8 pt	69.6%	-1.8 pt	72.4%	73.5%	-1.1 pt
Allocated Equity (€bn)						22.2	21.6	+2.8%

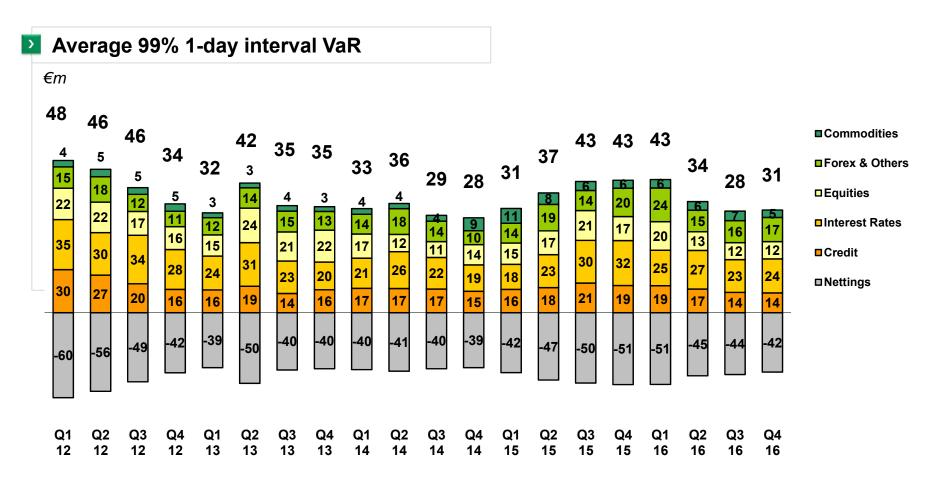
- Revenues: +8.0% vs. 4Q15
  - Strong growth at Global Markets (+21.9%), good growth at Securities Services (+7.6%)
     and decrease at Corporate Banking (-4.9%) compared to a good 4Q15
- Operating expenses: -3.2% vs. 4Q15
  - Effect of the cost saving measures
  - Very good cost control despite business growth

## Corporate and Institutional Banking Global Markets - 4Q16

	4Q16	4Q15	4Q16 /	3Q16	4Q16 /	2016	2015	2016 /
€m			4Q15		3Q16			2015
Revenues	1,284	1,053	+21.9%	1,490	-13.8%	5,650	5,710	-1.1%
incl. FICC	838	682	+22.9%	1,082	-22.6%	3,860	3,507	+10.0%
incl. Equity & Prime Services	446	371	+20.2%	408	+9.4%	1,791	2,203	-18.7%
Operating Expenses and Dep.	-967	-980	-1.3%	-1,065	-9.2%	-4,355	-4,504	-3.3%
Gross Operating Income	317	73	n.s.	425	-25.5%	1,295	1,206	+7.4%
Cost of Risk	44	4	n.s.	5	n.s.	72	-80	n.s.
Operating Income	361	77	n.s.	430	-16.0%	1,367	1,125	+21.5%
Share of Earnings of Equity-Method Entities	-3	6	n.s.	5	n.s.	8	17	-51.4%
Other Non Operating Items	-8	-12	-33.2%	0	n.s.	-3	-15	-77.3%
Pre-Tax Income	350	72	n.s.	435	-19.5%	1,372	1,127	+21.7%
Cost/Income	75.3%	93.0%	-17.7 pt	71.4%	+3.9 pt	77.1%	78.9%	-1.8 pt
Allocated Equity (€bn)						9.0	9.5	-5.1%

- Revenues: +21.9% vs. 4Q15
  - Positive environment this quarter, robust client business
  - Very good growth of FICC driven by rates, credit and bond issues
  - Strong rise of Equity & Prime Services, good volumes growth
- Operating expenses: -1.3% vs. 4Q15
  - Positive effect of cost saving measures
  - Good cost control despite business growth
- Cost of risk: positive impact of net write-backs this quarter

## Corporate and Institutional Banking Market Risks - 4Q16



- VaR still at a very low level this quarter\*
  - One backtesting event this quarter ("hypothetical" loss\*\* greater than VaR)
  - Reminder: only 15 days of losses greater than VaR since 01.01.2007, i.e. less than 2 per year over a long period including the financial crisis, which confirms the soundness of the internal VaR calculation model (1 day, 99%)

\* VaR calculated for the monitoring of market limits; \*\* Theoretical loss excluding intraday result, costs and commissions earned

# Corporate and Institutional Banking Corporate Banking - 4Q16

	4Q16	4Q15	4Q16 /	3Q16	4Q16 /	2016	2015	2016 /
€m			4Q15		3Q16			2015
Revenues	1,071	1,126	-4.9%	958	+11.8%	3,994	4,007	-0.3%
Operating Expenses and Dep.	-567	-606	-6.5%	-591	-4.0%	-2,451	-2,470	-0.8%
Gross Operating Income	504	520	-3.1%	368	+37.1%	1,544	1,536	+0.5%
Cost of Risk	-115	-69	+67.1%	-79	+46.2%	-292	-138	n.s.
Operating Income	388	451	-13.8%	289	+34.6%	1,251	1,398	-10.5%
Non Operating Items	14	-10	n.s.	-3	n.s.	13	159	-91.7%
Pre-Tax Income	402	441	-8.7%	286	+40.9%	1,265	1,558	-18.8%
Cost/Income	52.9%	53.8%	-0.9 pt	61.6%	-8.7 pt	61.4%	61.7%	-0.3 pt
Allocated Equity (€bn)						12.4	11.4	+8.7%

- Revenues: -4.9% vs. 4Q15
  - Decrease in Europe and in North America compared to a very good level in 4Q15 in which significant transactions had been booked, growth in Asia Pacific region
- Operating expenses: -6.5% vs. 4Q15
  - Effect of the cost saving measures
- Cost of risk
  - Impact of a specific file this quarter

## Corporate and Institutional Banking Securities Services - 4Q16

	4Q16	4Q15	4Q16 /	3Q16	4Q16 /	2016	2015	2016 /
€m			4Q15		3Q16			2015
Revenues	466	433	+7.6%	457	+1.9%	1,824	1,790	+1.9%
Operating Expenses and Dep.	-380	-390	-2.6%	-367	+3.5%	-1,503	-1,483	+1.3%
Gross Operating Income	86	43	n.s.	90	-4.6%	321	307	+4.8%
Cost of Risk	2	3	-35.6%	0	n.s.	3	6	-46.5%
Operating Income	87	45	+93.3%	90	-3.0%	324	312	+3.8%
Non Operating Items	1	0	n.s.	1	-11.4%	1	-1	n.s.
Pre-Tax Income	88	45	+94.7%	91	-3.1%	325	312	+4.4%
Cost/Income	81.6%	90.1%	-8.5 pt	80.3%	+1.3 pt	82.4%	82.9%	-0.5 pt
Allocated Equity (€bn)						8.0	0.7	+13.1%

	31.12.16	31.12.15	%Var/ 31.12.15	30.09.16	%Var/ 30.09.16
Securities Services  Assets under custody (€bn)  Assets under administration (€bn)	8,610 1,962	8,068 1,848	+6.7% +6.2%	8,521 1,934	+1.0% +1.5%
	4Q16	4Q15	4Q16/4Q15	3Q16	4Q16/3Q16
Number of transactions (million)	21.8	18.9	+15.2%	20.4	+6.9%

- Revenues: +7.6% vs. 4Q15
  - In connection with the growth in outstandings and transaction volumes
- Operating expenses: -2.6% vs. 4Q15
  - Effect of the cost saving measures

## Corporate and Institutional Banking Transactions - 4Q16

DANONE	France / USA: Danone In the context of the USD 12.5bn planned acquisition of WhiteWave Foods: - Bookrunner, MLA and Underwriter of the USD 13.1bn bridge-to-bond - Joint Global Coordinator of EUR 6.2bn and USD 5.5bn bond issues July & October 2016
The Art & Science of Risk	France: SCOR EUR 300m 3-year Contingent Capital Equity Line Sole Structurer and Sole Underwriter December 2016
SIEMENS	Germany / USA: Siemens USD 4.5bn planned acquisition of Mentor Graphics Corp. Financial Advisor November 2016
<b>UPS</b>	USA: UPS EUR 500m 12-year senior unsecured bond issue Active Bookrunner October 2016



# Corporate and Institutional Banking Ranking and Awards - 2016

World's Best Bank 2016 (Euromoney, September 2016)

#### Global Markets:

- Euro Bond House of the Year, Europe IG Corporate Bond House of the Year (IFR Awards, December 2016)
- #1 All bonds in EUR and #1 Corporate bonds in EUR (Dealogic, 2016)
- #9 All International bonds All Currencies (Dealogic, 2016)
- Equity Derivatives House of the Year (IFR Awards, December 2016)
- Institutional Structurer of the Year, Retail Structurer of the Year (Structured Products Awards Europe, 2016)

#### Securities Services:

Best Provider of ESG Investor Services (Global Custodian Industry Leaders Awards, 2016)

#### Corporate Banking:

- #1 EMEA Syndicated Loan Bookrunner by volume and number of deals (Dealogic, 2016)
- Aviation House of the Year (Global Transport Finance, 2016)
- Global Best Trade Finance Bank (Global Finance World's Best Trade Finance Providers, 2017)
- Global Bank of the Year for Financial Supply Chain Management (TMI Awards for Innovation & Excellence, 2016)
- #1 EMEA Equity-Linked Bookrunner by number of deals and # 2 by volume (Dealogic, 2016)
- #8 Global Equity-Linked and #10 EMEA All ECM Bookrunner by volume (Dealogic, 2016)

















## Corporate Centre - 4Q16

€m	4Q16	4Q15	3Q16	2016	2015
Revenues	70	151	-45	1,294	910
Operating Expenses and Dep.	-330	-381	-381	-1,189	-1,336
Incl. Restructuring and Transformation Costs	-154	-286	-253	-561	-793
Gross Operating income	-260	-230	-426	105	-426
Cost of Risk	-56	-24	13	-39	-51
Costs related to the comprehensive settlement with US authorities	0	-100	0	0	-100
Operating Income	-316	-354	-413	66	-577
Share of Earnings of Equity-Method Entities	13	5	22	83	46
Other non operating items	-136	-622	0	-204	-125
Pre-Tax Income	-440	-970	-391	-55	-656

#### Revenues

- Own Credit Adjustment (OCA)\* and own credit risk included in derivatives (DVA)\*: -€18m (+€160m in 4Q15)
- Good contribution of Principal Investments

#### Operating expenses

- Restructuring costs of the acquisitions (LaSer, Bank BGZ, DAB Bank, GE LLD): -€48m (-€54m in 4Q15)
- CIB transformation costs: -€98m (€0m in 4Q15)
- Exceptional restructuring costs: -€7m (€0m in 4Q15)
- Reminder: Simple & Efficient transformation costs: €0m (-€232m in 4Q15)

#### Other non operating elements

- Goodwill impairments: -€127m, full goodwill impairment of BGZ
   (-€993m in 4Q15, of which -€917m due to full goodwill impairment of BNL bc)
- Reminder: sale of the stake in Klépierre-Corio in 4Q15: +€352m

<sup>\*</sup> Fair value takes into account any change in value attributable to issuer risk relating to the BNP Paribas Group. It is the replacement value of instruments, calculated by discounting the expected liabilities' profile, stemming from derivatives or securities issued by the Bank, using a discount rate corresponding to that of a similar instrument that could be issued by the BNP Paribas Group at the closing date



### Corporate Centre - 2016

#### Revenues

- Capital gain on the sale of Visa Europe shares: +€597m
- Own Credit Adjustment (OCA)\* and own credit risk included in derivatives (DVA)\*: -€59m (+€314m in 2015)
- Very good contribution of Principal Investments

#### Operating expenses

- Restructuring costs related to the acquisitions (LaSer, Bank BGZ, DAB Bank and GE LLD): -€159m (-€171m in 2015)
- CIB transformation costs: -€395m (€0m in 2015)
- Exceptional restructuring costs: -€7m (€0m in 2015)
- Reminder: Simple & Efficient transformation costs: €0m (-€622m in 2015)

#### Other non operating items

- Goodwill impairments of subsidiaries' shares: -€181m, of which -€127m for the full goodwill impairment of BGZ (-€993m in 2015, of which -€917m for the full goodwill impairment of BNL bc)
- 2015 reminders:
  - Sale of the stake in Klépierre-Corio: +€716m
  - Dilution capital gain due to the merger between Klépierre and Corio: +€123m
  - Capital gain from the sale of a non-core investment: +€20m (€74m at CIB-Corporate Banking)

<sup>\*</sup> Fair value takes into account any change in value attributable to issuer risk relating to the BNP Paribas Group. It is the replacement value of instruments, calculated by discounting the expected liabilities' profile, stemming from derivatives or securities issued by the Bank, using a discount rate corresponding to that of a similar instrument that could be issued by the BNP Paribas Group at the closing date

### **Group Results**

### **Division Results**

# Success of the 2014-2016 Business Development Plan

2020 Business Development Plan

**4Q16 Detailed Results** 

## **Appendix**

## Number of Shares and Earnings per Share

#### Number of Shares

in millions	31-Dec-16	31-Dec-15
Number of Shares (end of period)	1,247	1,246
Number of Shares excluding Treasury Shares (end of period)	1,246	1,245
Average number of Shares outstanding excluding Treasury Shares	1,244	1,243

### Earnings per Share

in millions	2016	2015
Average number of Shares outstanding excluding Treasury Shares		1,243
Net income attributable to equity holders	7,702	6,694
Remuneration net of tax of Undated Super Subordinated Notes	-357	-282
Exchange rate effect on reimbursed Undated Super Subordinated Notes	125	-27
Net income attributable to equity holders, after remuneration and exchange rate effect on Undated Super Subordinated Notes	7,470	6,385
Net Earnings per Share (EPS) in euros	6.00	5.14

# Capital Ratios, Book Value per Share and Permanent Shareholders' Equity

### Capital Ratios

	31-Dec-16	31-Dec-15
Total Capital Ratio (a)	14.5%	13.6%
Tier 1 Ratio (a)	12.9%	12.2%
Common equity Tier 1 ratio (a)	11.6%	11.0%

(a) Basel 3 (CRD4), taking into consideration CRR transitory provisions (but with full deduction of goodwill), on risk-weighted assets of €630 bn as at 31.12.15 and of €638 bn as at 31.12.16. Subject to the provisions of article 26.2 of (EU) regulation n° 575/2013. As at 31.12.16, the capital surplus of the financial conglomerate was estimated at €33.5bn

#### Book Value per Share

in millions of euros	31-Dec-16	31-Dec-15	
Shareholders' Equity Group share	100,665	96,269	(1)
of which changes in assets and liabilities recognised directly in equity (valuation reserve)	6,169	6,736	
of which Undated Super Subordinated Notes	8,430	7,855	(2)
of which remuneration net of tax payable to holders of Undated Super Subordinated Notes	91	99	(3)
Net Book Value (a)	92,144	88,315	(1)-(2)-(3)
Goodwill and intangibles	13,218	13,421	_
Tangible Net Book Value (a)	78,926	74,894	_
Number of Shares excluding Treasury Shares (end of period) in millions	1,246	1,245	_
Book Value per Share (euros)	73.9	70.9	-
of which book value per share excluding valuation reserve (euros)	69.0	65.5	
Net Tangible Book Value per Share (euros)	63.3	60.2	

<sup>(</sup>a) Excluding Undated Super Subordinated Notes and remuneration net of tax payable to holders of Undated Super Subordinated Notes

#### Permanent Shareholders' Equity Group share, not revaluated

in millions of euros	31-Dec-16	31-Dec-15	
Net Book Value	92,144	88,315	(1)
of which changes in assets and liabilities recognised directly in equity (valuation reserve)	6,169	6,736	(2)
of which proposed distribution of dividends	3,364	2,875	(3)
Permanent shareholders' equity, not revaluated (a)	82,611	78,704	(1)-(2)-(3)
Tangible permanent shareholders' equity, not revaluated (a)	69,393	65,283	

<sup>(</sup>a) Excluding Undated Super Subordinated Notes, remuneration net of tax payable to holders of Undated Super Subordinated Notes and after proposed distribution of dividends



## Return on Equity

#### >

#### **Calculation of Return on Equity**

in millions of euros	31-Dec-16	31-Dec-15
Net income Group share	7,702	6,694
Remuneration net of tax of Undated Super Subordinated Notes	-357	-282
Exchange rate effect on reimbursed Undated Super Subordinated Notes	125	-27
Net income Group share used for the calculation of ROE / ROTE	7,470	6,385
Exceptional items (after tax) (a)	-100	-644
Average permanent shareholders' equity, not revaluated (b)	80,657	76,772
Return on Equity	9.3%	8.3%
Return on Equity excluding exceptional items	9.4%	9.2%
Average tangible permanent shareholders' equity, not revaluated (c)	67,338	63,298
Return on Tangible Equity	11.1%	10.1%
Return on Tangible Equity excluding exceptional items	11.2%	11.1%

a) See slides 5 of FY 2016 results and of FY 2015 results

b) Average Permanent shareholders' equity: average of beginning of the year and end of the period, including notably net income excluding exceptional items.

<sup>(</sup>Permanent Shareholders' equity = Shareholders' equity attributable to shareholders - changes in assets and liabilities recognised directly in equity - Undated Super Subordinated Notes - remuneration net of tax payable to holders of Undated Super Subordinated Notes - proposed distribution of dividends)

c) Average Tangible permanent shareholders' equity: average of beginning of the year and end of the period including notably net income excluding exceptional items.

<sup>(</sup>Tangible permanent shareholders' equity = permanent shareholders' equity - goodwill - intangible assets)

### A Solid Financial Structure

### Doubtful loans/gross outstandings

	31-Dec-16	31-Dec-15
Doubtful loans (a) / Loans (b)	3.8%	4.0%

- (a) Doubtful loans to customers and credit institutions excluding repos, netted of guarantees
- (b) Gross outstanding loans to customers and credit institutions excluding repos

### Coverage ratio

€bn	31-Dec-16	31-Dec-15
Doubtful loans (a)	31.2	30.7
Allowance for loan losses (b)	27.8	26.9
Coverage ratio	89%	88%

- (a) Gross doubtful loans, balance sheet and off-balance sheet, netted of guarantees and collaterals
- (b) Specific and on a portfolio basis

### Immediately available liquidity reserve

€bn	31-Dec-16	31-Dec-15
Immediately available liquidity reserve (counterbalancing capacity) (a)	305	266

<sup>(</sup>a) Liquid market assets or eligible to central banks taking into account prudential standards, notably US standards, minus intra-day payment systems needs

## Ratio Common Equity Tier 1

### >

### **Basel 3 fully loaded common equity Tier 1 ratio\***

(Accounting capital to prudential capital reconciliation)

€bn	31-Dec-16	30-Sep-16	31-Dec-15
Consolidated Equity	105.2	103.2	100.1
Undated super subordinated notes	-8.4	-7.7	-7.9
Proposed distribution of dividends	-3.4**	-2.7	-2.9
Regulatory adjustments on equity***	-1.8	-2.9	-2.8
Regulatory adjustments on minority interests	-2.6	-2.4	-2.1
Goodwill and intangible assets	-13.4	-13.2	-13.5
Deferred tax assets related to tax loss carry forwards	-0.9	-0.9	-1.0
Other regulatory adjustments	-1.1	-1.1	-1.0
Common Equity Tier One capital	73.6	72.2	68.9
Risk-weighted assets	641	633	634
Common Equity Tier 1 Ratio	11.5%	11.4%	10.9%

<sup>\*</sup> CRD4, taking into account all the rules of the CRD4 with no transitory provisions. Subject to the provisions of article 26.2 of (EU) regulation n°575/2013; "Subject to the approval of AGM of 23 May 2017; \*\*\* Including Prudent Valuation Adjustment

# Wholesale Medium/Long-Term Funding 2016 Programme

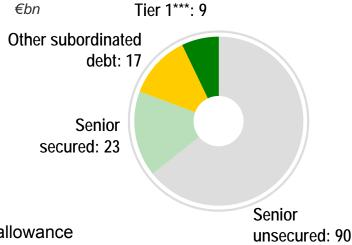
- **2016: €25bn MLT funding programme completed**
- Additional Tier 1: €2.0bn issued\*
  - \$750m issued on 7 December 2016, perpetual Non Call 5.25,
     6.75% coupon, over \$5bn order book, 364 investors
  - Reminder: \$1.5bn AT1 issued on 23 March 2016, perpetual Non Call 5, 7.625% coupon, 325 investors
- Tier 2: €4.5bn issued\*
  - Mid-swap +198 bp on average, average maturity of 10.3 years\*\*
- Senior debt: €18.5bn issued\*
  - Average maturity of 5.8 years, mid-swap +51 bp on average
  - Of which €6.8bn of senior unsecured debt eligible to the 2.5% MREL allowance as at 01.01.2019
  - Of which €500m issued in covered bond at 7 years, mid-swap -10 bp by BNP Paribas Fortis in October 2016
  - Of which €500m inaugural issuance of green bond at 5.5 years, mid-swap +40 pb, in November 2016



## 2016 issuance programme completed at favourable conditions

breakdown: €139bn as at 31.12.16 (excluding TLTRO)

Wholesale MLT funding structure



\* As at 31 December 2016; \*\* Including the Tier 2 prefunding of €750m issued in November 2015; \*\*\* Debt qualified prudentially as Tier 1 booked as subordinated debt or as equity

# Wholesale Medium/Long-Term Funding 2017 Programme

- 2017: €25bn MLT funding programme
- Of which issues of capital instruments to be carried out with a total target objective of 3% by 2020\*
- Of which non-preferred senior debt: €10bn
   (€2.7bn already completed as at 3 January 2017)
  - Inaugural issue of \$1.75bn in non-preferred senior debt, maturity of 7 years, T + 160 bp, order book of over \$5.5bn
  - Inaugural issue of €1.0bn in non-preferred senior debt, maturity of 6.75 years, mid-swap + 92 bp, order book of over €2.6bn
- Remaining part of the programme to be completed with structured products and, to a lesser extent, with covered bonds

Evolution of existing Tier 1 and Tier 2 debt (outstanding as at 01.01.17; eligible or admitted to grandfathering)\*\*

in €bn	01.01.17	01.01.2018	01.01.2019
AT1	9	8	7
T2	13	12	12

>

### Success of both inaugural issues of non-preferred senior debt

\* Subject to market conditions; \*\* Evolution taking into account prudential amortisation of instruments outstanding as at 01.01.17, excluding future issuances, assuming callable institutional instruments are called at the first call date



### Distance to Maximum Distributable Amount Restrictions

- Reminder: since 2016 SREP, Pillar 2 is composed of:
  - "Pillar 2 Requirement" (public), applicable to CET1, Tier 1 and **Total Capital ratios**
  - "Pillar 2 Guidance" (non public), non applicable for distributable amount restrictions (MDA - Maximum Distributable Amount\*)
- 2017 Capital requirements:

CET1: 8.0%

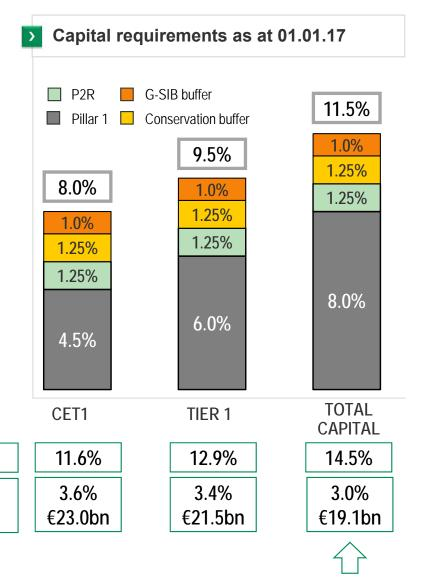
Tier 1: 9.5%

Total Capital: 11.5%

Distance as at 01 01 17 to Maximum Distributable Amount\* restrictions equal to the lowest of the 3 calculated amounts: €19.1bn

Phased in ratios of BNP Paribas as at 31.12.2016

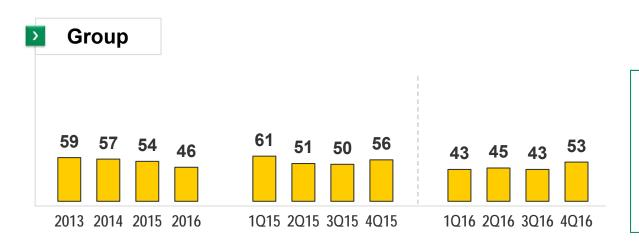
Distance\*\* as at 01.01.17 to Maximum Distributable Amount\* restrictions



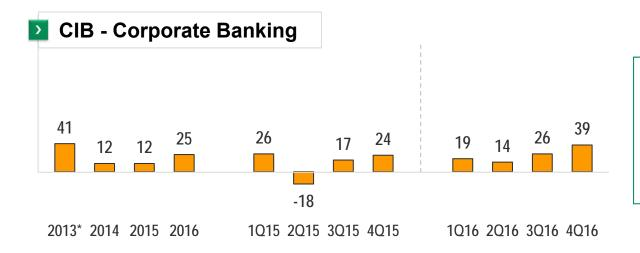


## Variation in the Cost of Risk by Business Unit (1/3)

Cost of risk/Customer loans at the beginning of the period (in annualised bp)



- Cost of risk: €950m
  - +€186m vs. 3Q16
  - -€18m vs. 4Q15
- Decrease in the cost of risk vs. 4Q15



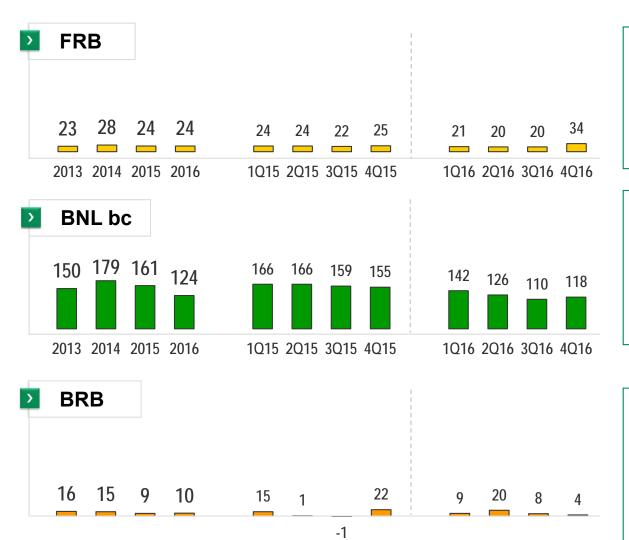
- Cost of risk: €115m
  - +€37m vs. 3Q16
  - +€46m vs. 4Q15
- Cost of risk still low
  - Impact of a specific file

\* Restated

## Variation in the Cost of Risk by Business Unit (2/3)

Cost of risk/Customer loans at the beginning of the period (in annualised bp)

1016 2016 3016 4016



1Q15 2Q15 3Q15 4Q15

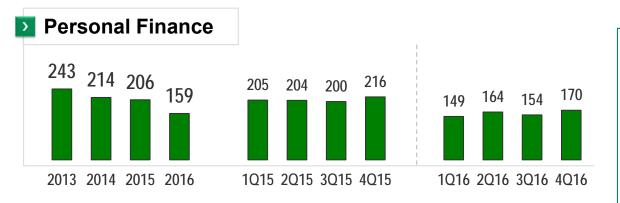
- Cost of risk: €124m
  - +€53m vs. 3Q16
  - +€37m vs. 4Q15
- Cost of risk still low
  - Impact of a specific file
- Cost of risk: €229m
  - +€14m vs. 3Q16
  - -€72m vs. 4Q15
- Continued decrease in the cost of risk

- Cost of risk: €9m
  - -€10m vs. 3Q16
  - -€43m vs. 4Q15
- Very low cost of risk

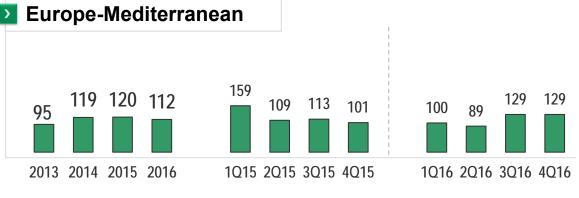
2013 2014 2015 2016

## Variation in the Cost of Risk by Business Unit (3/3)

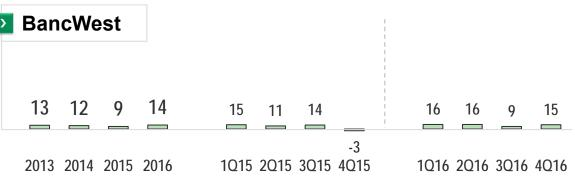
Cost of risk/Customer loans at the beginning of the period (in annualised bp)



- Cost of risk: €269m
  - +€29m vs. 3Q16
  - -€39m vs. 4Q15
- Sharp decline in the cost of risk vs. 4Q15
  - Effect of low interest rates and the growing positioning on products with a better risk profile (car loans in particular)



- Cost of risk: €127m
  - Stable vs. 3Q16
  - +€31m vs. 4Q15
- Rise in the cost of risk in Turkey (~stable vs. 3Q16)



- Cost of risk: €23m
  - +€9m vs. 3Q16
  - +€27m vs. 4Q15
- Cost of risk still low

## Cost of Risk on Outstandings (1/2)

### Cost of risk/Customer loans at the beginning of the period (in annualised bp)

	2013	2014	1Q15	2Q15	3Q15	4Q15	2015	1Q16	2Q16	3Q16	4Q16	2016
Domestic Markets*												
Loan outstandings as of the beg. of the quarter (€bn)	340.5	335.2	338.4	338.3	341.5	338.4	339.2	341.4	341.1	347.2	348.0	344.4
Cost of risk (€m)	1,848	2,074	490	433	419	471	1,812	399	388	329	399	1,515
Cost of risk (in annualised bp)	54	62	58	51	49	56	53	47	46	38	46	44
FRB*												
Loan outstandings as of the beg. of the quarter (€bn)	147.1	143.4	145.6	145.2	146.1	142.1	144.7	142.9	142.0	145.4	146.8	144.3
Cost of risk (€m)	343	402	89	87	79	88	343	73	72	72	124	342
Cost of risk (in annualised bp)	23	28	24	24	22	25	24	21	20	20	34	24
BNL bc*												
Loan outstandings as of the beg. of the quarter (€bn)	80.1	78.1	77.5	76.8	77.6	77.6	77.4	77.3	76.9	78.1	77.4	77.4
Cost of risk (€m)	1,205	1,398	321	318	309	300	1,248	274	242	215	229	959
Cost of risk (in annualised bp)	150	179	166	166	159	155	161	142	126	110	118	124
BRB*												
Loan outstandings as of the beg. of the quarter (€bn)	87.7	88.4	90.1	90.8	92.0	93.0	91.5	95.0	96.1	97.4	97.1	96.4
Cost of risk (€m)	142	131	34	2	-2	52	85	21	49	19	9	98
Cost of risk (in annualised bp)	16	15	15	1	-1	22	9	9	20	8	4	10

<sup>\*</sup>With Private Banking at 100%

## Cost of Risk on Outstandings (2/2)

#### Cost of risk/Customer loans at the beginning of the period (in annualised bp)

	2013	2014	1Q15	2Q15	3Q15	4Q15	2015	1Q16	2Q16	3Q16	4Q16	2016
BancWest*												
Loan outstandings as of the beg. of the quarter (€bn)	41.8	43.3	50.5	57.1	55.7	56.8	55.0	60.1	58.0	61.1	61.8	60.3
Cost of risk (€m)	54	50	19	16	19	-4	50	25	23	14	23	85
Cost of risk (in annualised bp)	13	12	15	11	14	-3	9	16	16	9	15	14
Europe-Mediterranean*												
Loan outstandings as of the beg. of the quarter (€bn)	28.5	30.0	37.6	40.0	39.6	38.0	38.8	38.6	39.0	39.5	39.3	39.1
Cost of risk (€m)	272	357	150	109	112	96	466	96	87	127	127	437
Cost of risk (in annualised bp)	95	119	159	109	113	101	120	100	89	129	129	112
Personal Finance												
Loan outstandings as of the beg. of the quarter (€bn)	45.2	51.3	56.9	56.5	57.4	57.1	57.0	59.4	60.6	62.3	63.4	61.4
Cost of risk (€m)	1,098	1,095	292	288	287	309	1,176	221	248	240	269	979
Cost of risk (in annualised bp)	243	214	205	204	200	216	206	149	164	154	170	159
CIB - Corporate Banking												
Loan outstandings as of the beg. of the quarter (€bn)	106.0	105.3	113.6	118.8	118.7	114.9	116.5	117.9	118.2	120.4	118.3	118.7
Cost of risk (€m)	437	131	73	-55	50	69	138	55	42	79	115	292
Cost of risk (in annualised bp)	41	12	26	-18	17	24	12	19	14	26	39	25
Group**												
Loan outstandings as of the beg. of the quarter (€bn)	644.5	647.2	682.0	709.9	710.9	692.7	698.9	703.2	702.2	717.5	716.1	709.8
Cost of risk (€m)	3,801	3,705	1,044	903	882	968	3,797	757	791	764	950	3,262
Cost of risk (in annualised bp)	59	57	61	51	50	56	54	43	45	43	53	46

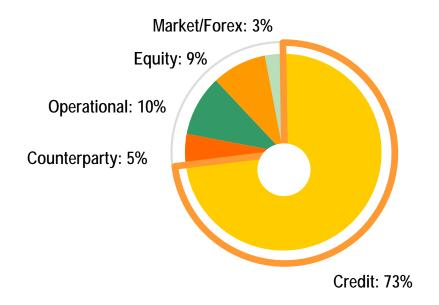
<sup>\*</sup> With Private Banking at 100%; \*\* Including cost of risk of market activities, Investment Solutions (until end 2014), International Financial Services and Corporate Centre

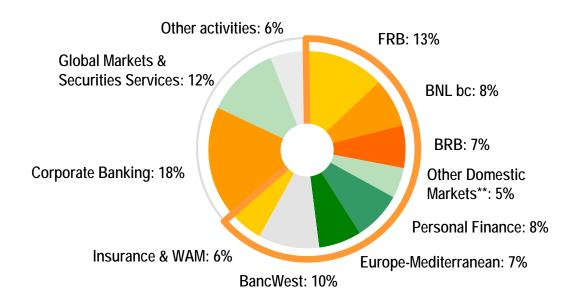
## Basel 3\* Risk-Weighted Assets

- Basel 3\* risk-weighted assets: €641bn (€634bn as at 31.12.15)
  - Increase in particular of risk-weighted assets related to credit risk and counterparty risks

Basel 3\* risk weighted assets by type of risk as at 31.12.2016

Basel 3\* risk-weighted assets by business as at 31.12.2016



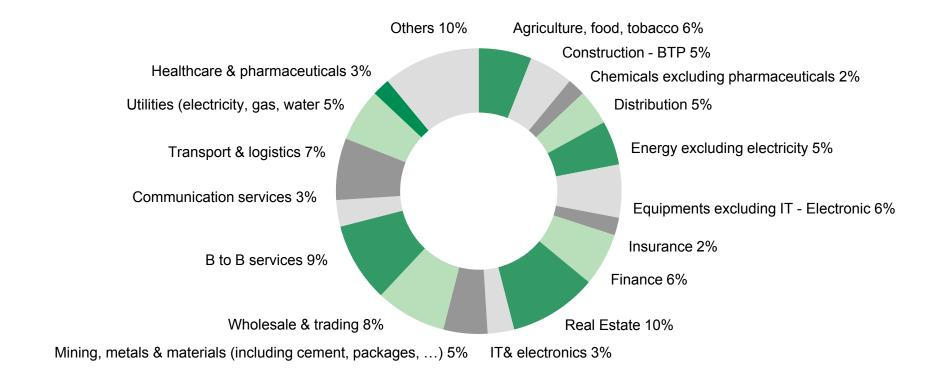


**Retail Banking and Services: 64%** 

\* CRD4; \*\* Including Luxembourg



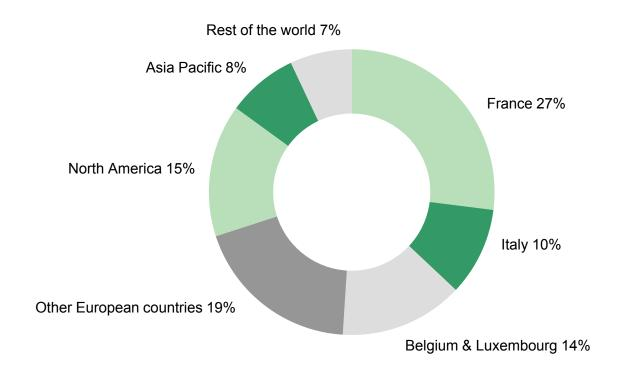
# Breakdown of Commitments by Industry (Corporate Asset Class)





Total gross commitments on and off-balance sheet, unweighted (corporate asset class) = €621bn as at 31.12.2016

## Breakdown of Commitments by Region





Total gross commitments on and off balance sheet, unweighted = €1,438bn as at 31.12.2016

### PUBLICATION OF THE AUDITED CONSOLIDATED FINANCIAL STATEMENTS OF BNP PARIBAS FOR THE YEAR ENDED 31 DECEMBER 2016

BNP Paribas have released the following audited Consolidated Financial Statements for the year ended 31 December 2016 on 7 March 2017.



## **CONSOLIDATED FINANCIAL STATEMENTS**

Year ended 31 December 2016





## **CONTENTS**

CONS	OLIDATED FINANCIAL STATEMENTS	4
STATE	T AND LOSS ACCOUNT FOR THE YEAR ENDED 31 DECEMBER 2016 EMENT OF NET INCOME AND CHANGES IN ASSETS AND LIABILITIES RECOGNISED CTLY IN EQUITY	4 5
BALA! CASH	NCE SHEET AT 31 DECEMBER 2016 FLOW STATEMENT FOR THE YEAR ENDED 31 DECEMBER 2016 EMENT OF CHANGES IN SHAREHOLDERS' EQUITY BETWEEN 1 JAN. 2015 AND 31 DEC. 2016	6 7 8
	S TO THE FINANCIAL STATEMENTS	10
<b>1.</b> 1.a	SUMMARY OF SIGNIFICANT ACCOUNTING POLICIES APPLIED BY THE GROUP Accounting standards	<b>10</b> 10
1.a 1.b	Consolidation	16
1.c	Financial assets and financial liabilities	20
1.d	Accounting standards specific to the insurance business	31
1.e	Property, plant, equipment and intangible assets	33
1.f	Leases	34
1.g	Non-current assets held for sale and discontinued operations	35
1.h	Employee benefits	36
1.i	Share-based payments	37
1.j	Provisions recorded under liabilities	38
1.k	Current and deferred taxes	39
1.1	Cash flow statement	39
1.m	Use of estimates in the preparation of the financial statements	40
2.	NOTES TO THE PROFIT AND LOSS ACCOUNT FOR THE YEAR ENDED 31 DECEMBER 2016	41
2.a	Net interest income	41
2.b	Commission income and expense	42
2.c	Net gain on financial instruments at fair value through profit or loss	42
2.d	Net gain on available-for-sale financial assets and other financial assets not measured at fair value	43
2.e	Net income from other activities	43
2.f	Other operating expenses	44
2.g	Cost of risk	45
2.h	Costs related to the comprehensive settlement with US authorities	47
2.i	Corporate income tax	47
3.	SEGMENT INFORMATION	48
4.	NOTES TO THE BALANCE SHEET AT 31 DECEMBER 2016	51
4.a	Financial assets, financial liabilities and derivatives at fair value through profit or loss	51
4.b	Derivatives used for hedging purposes	53
4.c	Available-for-sale financial assets	53
4.d	Measurement of the fair value of financial instruments	55
4.e	Reclassification of financial instruments initially recognised as at fair value through profit or loss held for trading purposes or as available-for-sale assets	66
4.f	Interbank and money-market items	67
4.g	Customer items	67
4.h	Past-due and doubtful loans	68
4.i	Debt securities and subordinated debt	70
4.j	Held-to-maturity financial assets	73
4.k	Current and deferred taxes	74
4.1	Accrued income/expense and other assets/liabilities	75
4.m	Equity-method investments	76
4.n	Property, plant, equipment and intangible assets used in operations, investment property	77 <b>7</b> 0
4.0	Goodwill	78
4.p	Technical reserves of insurance companies	82
4.q	Provisions for contingencies and charges	83
4.r	Offsetting of financial assets and liabilities	84
4.s	Transfers of financial assets	87

- 2 -



5. a 5.b 5.c	FINANCING COMMITMENTS AND GUARANTEE COMMITMENTS Financing commitments given or received Guarantee commitments given by signature Other guarantee commitments	<b>88</b> 88 88 89
<b>6.</b> 6.a 6.b	SALARIES AND EMPLOYEE BENEFITS Salary and employee benefit expenses Post-employment benefits	<b>90</b> 90 90
6.c	Other long-term benefits	98
6.d 6.e	Termination benefits Share-based payments	99 99
7.	ADDITIONAL INFORMATION	103
7.a	Changes in share capital and earnings per share	103
7.b	Contingent liabilities: legal proceedings and arbitration	107
7.c	Business combinations	108
7.d	Minority interests	109
7.e	Significant restrictions in subsidiaries, joint ventures and associates	111
7.f	Structured entities	112
7.g	Compensation and benefits awarded to the Group's corporate officers	115
7.h	Other related parties	116
7.i	Fair value of financial instruments carried at amortised cost	118
7.j	Scope of consolidation	120
7.k	Fees paid to the statutory auditors	126



## **CONSOLIDATED FINANCIAL STATEMENTS**

Prepared in accordance with International Financial Reporting Standards as adopted by the European Union

The consolidated financial statements of the BNP Paribas Group are presented for the years ended 31 December 2016 and 31 December 2015. In accordance with Article 20.1 of Annex I of European Commission Regulation (EC) 809/2004, the consolidated financial statements for 2014 are provided in the registration document filed with the Autorité des marchés financiers on 9 March 2016 under number D.16-0126.

# PROFIT AND LOSS ACCOUNT FOR THE YEAR ENDED 31 DECEMBER 2016

	Notes	Year to 31 Dec. 2016	Year to 31 Dec. 2015
In millions of euros	140103	1 car to 01 Dcc. 2010	1 Cui to 01 Dec. 2010
Interest income	2.a	40,894	41,381
Interest expense	2.a	(18,518)	(18,828)
Commission income	2.b	12,765	13,335
Commission expense	2.b	(5,563)	(5,720)
Net gain on financial instruments at fair value through profit or loss	2.c	6,189	6,054
Net gain on available-for-sale financial assets and other financial assets not measured at fair value	2.d	2,211	1,485
Income from other activities	2.e	36,532	38,289
Expense on other activities	2.e	(31,099)	(33,058)
REVENUES		43,411	42,938
Salary and employee benefit expense	6.a	(16,402)	(16,061)
Other operating expenses	2.f	(11,279)	(11,539)
Depreciation, amortisation and impairment of property, plant and equipment and intangible assets	4.n	(1,697)	(1,654)
GROSS OPERATING INCOME		14,033	13,684
Cost of risk	2.g	(3,262)	(3,797)
Costs related to the comprehensive settlement with US authorities	2.h	-	(100)
OPERATING INCOME		10,771	9,787
Share of earnings of equity-method entities	4.m	633	589
Net gain on non-current assets		(12)	996
Goodwill	4.0	(182)	(993)
PRE-TAX INCOME		11,210	10,379
Corporate income tax	2.i	(3,095)	(3,335)
NET INCOME		8,115	7,044
Net income attributable to minority interests		413	350
NET INCOME ATTRIBUTABLE TO EQUITY HOLDERS		7,702	6,694
Basic earnings per share	7.a	6.00	5.14
Diluted earnings per share	7.a	6.00	5.13



## STATEMENT OF NET INCOME AND CHANGES IN ASSETS AND LIABILITIES RECOGNISED DIRECTLY IN **EQUITY**

In millions of euros	Year to 31 Dec. 2016	Year to 31 Dec. 2015
Net income for the period	8,115	7,044
Changes in assets and liabilities recognised directly in equity	(805)	1,086
Items that are or may be reclassified to profit or loss	(589)	629
- Changes in exchange rate items	324	531
- Changes in fair value of available-for-sale financial assets, including those reclassified as loans and receivables	500	619
- Changes in fair value of available-for-sale financial assets reported in net income, including those reclassified as loans and receivables	(1,132)	(441)
- Changes in fair value of hedging instruments	(196)	(176)
- Changes in fair value of hedging instruments reported in net income	(2)	(22)
- Changes in equity-method investments	(83)	118
Items that will not be reclassified to profit or loss	(216)	457
- Remeasurement gains (losses) related to post-employment benefit plans	(202)	455
- Changes in equity-method investments	(14)	2
Total	7,310	8,130
- Attributable to equity shareholders	6,925	7,790
- Attributable to minority interests	385	340

- 5 -



## **BALANCE SHEET AT 31 DECEMBER 2016**

In millions of euros	Notes	31 December 2016	31 December 2015
ASSETS			
Cash and amounts due from central banks		160,400	134,547
Financial instruments at fair value through profit or loss			
Trading securities	4.a	123,679	133,500
Loans and repurchase agreements	4.a	152,242	131,783
Instruments designated as at fair value through profit or loss	4.a	87,644	83,076
Derivative financial instruments	4.a	328,162	336,624
Derivatives used for hedging purposes	4.b	18,133	18,063
Available-for-sale financial assets	4.c	267,559	258,933
Loans and receivables due from credit institutions	4.f	47,411	43,427
Loans and receivables due from customers	4.g	712,233	682,497
Remeasurement adjustment on interest-rate risk hedged portfolios		4,664	4,555
Held-to-maturity financial assets	4.j	6,100	7,757
Current and deferred tax assets	4.k	7,966	7,865
Accrued income and other assets	4.1	115,967	108,018
Equity-method investments	4.m	6,910	6,896
Investment property	4.n	1,911	1,639
Property, plant and equipment	4.n	22,523	21,593
Intangible assets	4.n	3,239	3,104
Goodwill	4.0	10,216	10,316
TOTAL ASSETS	-	2,076,959	1,994,193
LIABILITIES			
Due to central banks		233	2,385
Financial instruments at fair value through profit or loss			
Trading securities	4.a	70,326	82,544
Borrowings and repurchase agreements	4.a	183,206	156,771
Instruments designated as at fair value through profit or loss	4.a	54,076	53,118
Derivative financial instruments	4.a	318,740	325,828
Derivatives used for hedging purposes	4.b	19,626	21,068
Due to credit institutions	4.f	75,660	84,146
Due to customers	4.g	765,953	700,309
Debt securities	4.i	153,422	159,447
Remeasurement adjustment on interest-rate risk hedged portfolios		4,202	3,946
Current and deferred tax liabilities	4.k	3,087	2,993
Accrued expenses and other liabilities	4.1	99,407	88,629
Technical reserves of insurance companies	4.p	193,626	185,043
Provisions for contingencies and charges	4.q	11,801	11,345
Subordinated debt	4.i	18,374	16,544
TOTAL LIABILITIES	-	1,971,739	1,894,116
CONSOLIDATED EQUITY			
Share capital, additional paid-in capital and retained earnings		86,794	82,839
Net income for the period attributable to shareholders		7,702	6,694
Total capital, retained earnings and net income for the period attributable to shareholders		94,496	89,533
Changes in assets and liabilities recognised directly in equity		6,169	6,736
Shareholders' equity		100,665	96,269
Retained earnings and net income for the period attributable to minority interests		4,460	3,691
Changes in assets and liabilities recognised directly in equity		95	117
Total minority interests		4,555	3,808
TOTAL CONSOLIDATED EQUITY	-	105,220	100,077



# CASH FLOW STATEMENT FOR THE YEAR ENDED 31 DECEMBER 2016

In millions of euros	Notes	Year to 31 Dec. 2016	Year to 31 Dec. 2015
Pre-tax income		11,210	10,379
Non-monetary items included in pre-tax net income and other adjustments		12,474	18,354
Net depreciation/amortisation expense on property, plant and equipment and intangible assets		4,444	3,764
Impairment of goodwill and other non-current assets		155	989
Net addition to provisions		10,241	12,662
Share of earnings of equity-method entities		(633)	(589
Net expense (income) from investing activities  Net expense from financing activities		56 1,232	(889 2,545
Other movements		(3,021)	(128
Net increase (decrease) in cash related to assets and liabilities generated by operating activities		1,977	(8,408
Net decrease in cash related to transactions with credit institutions		(19,515)	(7,121
Net increase (decrease) in cash related to transactions with customers		25,749	(1,780
Net increase in cash related to transactions involving other financial assets and liabilities		3,045	7,021
Net decrease in cash related to transactions involving non-financial assets and liabilities		(5,163)	(4,153
Taxes paid		(2,139)	(2,375
NET INCREASE IN CASH AND EQUIVALENTS GENERATED BY OPERATING ACTIVITIES		25,661	20,325
Net increase in cash related to acquisitions and disposals of consolidated entities		468	150
Net decrease related to property, plant and equipment and intangible assets		(1,485)	(1,756
NET DECREASE IN CASH AND EQUIVALENTS RELATED TO INVESTING ACTIVITIES		(1,017)	(1,606
Decrease in cash and equivalents related to transactions with shareholders		(1,834)	(645
Decrease in cash and equivalents generated by other financing activities		(2,608)	(5,069
NET DECREASE IN CASH AND EQUIVALENTS RELATED TO FINANCING ACTIVITIES		(4,442)	(5,714
EFFECT OF MOVEMENT IN EXCHANGE RATES ON CASH AND EQUIVALENTS		2,587	8,176
NET INCREASE IN CASH AND EQUIVALENTS		22,789	21,181
Balance of cash and equivalent accounts at the start of the period		133,174	111,993
Cash and amounts due from central banks		134,547	117,473
Due to central banks		(2,385)	(1,680
On demand deposits with credit institutions	4.f	9,346	7,924
On demand loans from credit institutions	4.f	(8,527)	(11,618
Deduction of receivables and accrued interest on cash and equivalents		193	(106
Balance of cash and equivalent accounts at the end of the period		155,963	133,174
Cash and amounts due from central banks		160,400	134,547
Due to central banks	Λſ	(233)	(2,385
On demand deposits with credit institutions On demand loans from credit institutions	4.f 4.f	6,513 (10,775)	9,346 (8,527
Deduction of receivables and accrued interest on cash and equivalents	4.1	(10,775)	(6,52 <i>1</i> 193
<u> </u>		* *	
NET INCREASE IN CASH AND EQUIVALENTS		22,789	21,181



## STATEMENT OF CHANGES IN SHAREHOLDERS'

	Capital and retained earnings						
	A	ttributable to	shareholders		M	inority interes	sts
In millions of euros	Share capital and additional paid-in capital	Undated Super Subordinated Notes	Non- distributed reserves	Total	Capital and retained earnings	Preferred shares eligible as Tier 1 capital	Total
Capital and retained earnings at 31 December 2014	26,971	6,589	49,807	83,367	4,025	73	4,098
Appropriation of net income for 2014			(1,867)	(1,867)	(131)		(131)
Increases in capital and issues	19	2,094		2,113			-
Reduction or redemption of capital		(862)	(29)	(891)			-
Movements in own equity instruments	(93)	34	(56)	(115)			-
Share-based payment plans			7	7			-
Remuneration on preferred shares and undated super subordinated notes			(257)	(257)	(2)		(2)
Impact of internal transactions on minority shareholders (note 7.d)			(2)	(2)	2		2
Movements in consolidation scope impacting minority shareholders			(2)	(2)	(521)		(521)
Acquisitions of additional interests or partial sales of interests (note 7.d)			(3)	(3)	(4)		(4)
Change in commitments to repurchase minority shareholders' interests			49	49	(103)		(103)
Other movements			(11)	(11)	(4)		(4)
Changes in assets and liabilities recognised directly in equity			451	451	6		6
Net income for 2015			6,694	6,694	350		350
Capital and retained earnings at 31 December 2015	26,897	7,855	54,781	89,533	3,618	73	3,691
Appropriation of net income for 2015			(2,877)	(2,877)	(112)		(112)
Increases in capital and issues	29	2,035	(5)	2,059			-
Reduction or redemption of capital	(3)	(1,437)	125	(1,315)			-
Movements in own equity instruments	25	(23)	3	5			-
Share-based payment plans			1	1			-
Remuneration on preferred shares and undated super subordinated notes			(365)	(365)	(2)		(2)
Impact of internal transactions on minority shareholders (note 7.d)			4	4	(4)		(4)
Movements in consolidation scope impacting minority shareholders				-	3		3
Acquisitions of additional interests or partial sales of interests (note 7.d)			(32)	(32)	494		494
Change in commitments to repurchase minority shareholders' interests			(2)	(2)	(7)		(7)
Other movements			(7)	(7)	(10)		(10)
Changes in assets and liabilities recognised directly in equity			(210)	(210)	(6)		(6)
Net income for 2016			7,702	7,702	413		413
Capital and retained earnings at 31 December 2016	26,948	8,430	59,118	94,496	4,387	73	4,460



## EQUITY BETWEEN 1 JAN. 2015 AND 31 DEC. 2016

	quity	Changes in assets and liabilities recognised directly in eq						
		Attributable to shareholders						
Total equity	Minority interests	Total	Derivatives used for hedging purposes	Financial assets available for sale and reclassified as loans and receivables	Exchange rates			
93,689	133	6,091	1,517	4,865	(291)			
(1,998)								
2,113								
(891)								
(115)								
7								
(259)								
-								
(523)								
(7)								
(54)								
(15)								
1,086	(16)	645	(172)	201	616			
7,044								
100,077	117	6,736	1,345	5,066	325			
(2,989)								
2,059								
(1,315)								
5 1								
(367)								
(301)								
3								
462								
(9)								
(17)								
(805)	(22)	(567)	(193)	(694)	320			
8,115	, ,	, ,	, ,	,				
105,220	95	6,169	1,152	4,372	645			



### NOTES TO THE FINANCIAL STATEMENTS

Prepared in accordance with International Financial Reporting Standards as adopted by the European Union

# 1. SUMMARY OF SIGNIFICANT ACCOUNTING POLICIES APPLIED BY THE BNP PARIBAS GROUP

#### 1.a ACCOUNTING STANDARDS

#### 1.a.1 APPLICABLE ACCOUNTING STANDARDS

The consolidated financial statements of the BNP Paribas Group have been prepared in accordance with international accounting standards (International Financial Reporting Standards – IFRS), as adopted for use in the European Union<sup>1</sup>. Accordingly, certain provisions of IAS 39 on hedge accounting have been excluded, and certain recent texts have not yet undergone the approval process.

The introduction of standards which are mandatory as of 1 January 2016 has no effect on the 2016 financial statements.

The Group did not choose to early-adopt the new standards, amendments, and interpretations adopted by the European Union, whose application in 2016 was optional.

Information on the nature and extent of risks relating to financial instruments as required by IFRS 7 "Financial Instruments: Disclosures" and to insurance contracts as required by IFRS 4 "Insurance Contracts", along with information on regulatory capital required by IAS 1 "Presentation of Financial Statements" is presented in Chapter 5 of the Registration document. This information, which is an integral part of the notes to the BNP Paribas Group's consolidated financial statements, is covered by the opinion of the Statutory Auditors concerning the consolidated financial statements, and is identified in the Annual Report by the word "Audited".

#### 1.a.2 NEW MAJOR ACCOUNTING STANDARDS, PUBLISHED BUT NOT YET APPLICABLE

#### IFRS 9 "Financial Instruments"

IFRS 9 "Financial Instruments", issued by the IASB in July 2014, will replace IAS 39 Financial Instruments: recognition and measurement, related to the classification and measurement of financial instruments. It sets out the new principles for the classification and measurement of financial instruments, for impairment for credit risk on debt instruments measured at amortised cost or at fair value through shareholders' equity, loan commitments given, financial guarantee contracts, lease receivables and contract assets, as well as for general hedge accounting (i.e. micro hedging).

IFRS 9, which was adopted by the European Union on 22 November 2016, is mandatory for annual periods beginning on or after 1 January 2018.

- 10 - Consolidated financial statements as at 31 December 2016

<sup>(1)</sup> The full set of standards adopted for use in the European Union can be found on the website of the European Commission at: <a href="http://ec.europa.eu/internal\_market/accounting/ias\_en.htm#adopted-commission.">http://ec.europa.eu/internal\_market/accounting/ias\_en.htm#adopted-commission.</a>



#### Classification and measurement

According to IFRS 9, classification and measurement of financial assets will depend on the business model and the contractual characteristics of the instruments. On initial recognition, financial assets will be measured at amortised cost, at fair value through shareholders' equity (on a separate line), or at fair value through profit or loss.

It will no longer be possible to recognise derivatives embedded in financial assets separately from the host contract.

Application of the criteria relating to the business model and the contractual characteristics of the instruments may lead to different classification and measurement of some financial assets compared with IAS 39.

Debt instruments (loans, receivables or debt securities) will be classified at amortised cost, at fair value through shareholders' equity (on a separate line), or at fair value through profit or loss.

- They will be classified at amortised cost if the business model objective is to hold the financial assets in order to collect contractual cash flows, and if the contractual cash flows solely consist of payments relating to principal and interest on the principal.
- They will be classified at fair value through shareholders' equity if the business model is achieved by both holding the financial assets in order to collect contractual cash flows and selling the assets and if the cash flows solely consist of payments relating to principal and interest on the principal. Upon disposal, amounts previously recognised in shareholders' equity will be transferred to profit or loss.
- All debt instruments not eligible for classification at amortised cost or at fair value through shareholders' equity will be presented at fair value through profit or loss.

Debt instruments may only be designated as at fair value through profit or loss if the use of this option enables the entity to eliminate or significantly reduce an accounting mismatch in profit or loss.

Investments in equity instruments such as shares will be classified as instruments at fair value through profit or loss, or, as an option, as instruments at fair value through shareholders' equity (on a separate line). In the latter case, upon disposal of equity instruments classified at fair value through shareholders' equity, amounts previously recognised in shareholders' equity shall not be transferred to profit or loss. Only dividends will be recognised in profit or loss.

With respect to financial liabilities, the only change introduced by IFRS 9 relates to recognition of changes in fair value attributable to changes in the credit risk of the liabilities designated as at fair value through profit or loss (fair value option), which will be recognised on a separate line in shareholders' equity and no longer through profit or loss.

The provisions of IAS 39 concerning the derecognition of financial assets and financial liabilities have been maintained in IFRS 9 without any modification. Moreover, IFRS 9 provides details on the accounting treatment of modified assets, depending on whether they are derecognised or not.

Based on existing business models, the main classifications would be expected to be as follows:

- Apart from those not complying with the contractual characteristics criterion, loans and receivables due from credit institutions and customers and repurchase agreements recognised in "Loans and receivables" under IAS 39 should be eligible to amortised cost under IFRS 9;
- Treasury bills, Government bonds and other fixed-income securities classified as "Available-for-sale financial assets" under IAS 39 should be recognised at amortised cost or at fair value through shareholders' equity depending on the business model, apart from those not complying with the contractual characteristics criterion;
- Financial assets classified at fair value through profit or loss under IAS 39 should remain in this category under IFRS 9;
- The majority of investments in equity instruments are likely to be classified as instruments at fair value through profit or loss, making income more volatile than under IAS 39. Some of these investments are likely to be classified at fair value through shareholders' equity.



#### *Impairment*

IFRS 9 establishes a new credit risk impairment model based on expected losses.

This model will apply to loans and debt instruments measured at amortised cost or at fair value through shareholders' equity (on a separate line), to loan commitments and financial guarantees not recognised at fair value, as well as to lease receivables.

Under the impairment model in IAS 39, an impairment loss is recognised when there is an objective evidence of a decrease in value. Counterparties that are not individually impaired are risk-assessed on the basis of portfolios with similar characteristics, and groups of counterparties which, as a result of events occurring since inception of the loans, present objective indication of impairment, are subject to a portfolio-based impairment. Moreover, the Group may recognise additional collective impairment with respect to a given economic sector or geographic area affected by exceptional economic events.

The new impairment model under IFRS 9 requires accounting for 12-month expected credit losses (that result from the risk of default in the next 12 months) on the financial instruments issued or acquired, as of the date of initial recognition on the balance sheet.

Expected credit losses at maturity (that result from the risk of default over the life of the financial instrument) must be recognised if the credit risk has increased significantly since initial recognition.

Financial assets for which a 12-month expected credit loss will be recognised, will be included in "Stage 1". Interest income will be measured according to the effective interest method using the financial asset's gross value (before impairment).

Financial assets for which the credit risk has increased significantly since the initial recognition will be included in "Stage 2". Interest income will be measured according to the effective interest method using the financial asset's gross value (before impairment).

Significant increase in the credit risk will be assessed on an individual basis or on a collective basis (by grouping the financial instruments according to common credit risk characteristics) by taking into consideration all reasonable and supportable information and comparing the default risk of the financial instrument at the reporting date with the default risk on the date of its initial recognition.

Assessment of deterioration will be measured by comparing probability of default/ratings on the date of initial recognition and those existing on the reporting date.

Under the standard, there is also a rebuttable presumption that the credit risk on a financial asset has increased significantly since initial recognition when contractual payments are more than 30 days past due.

The standard suggests that it may be assumed that the credit risk of a financial instrument has not increased significantly since initial recognition if this risk is considered to be low on the reporting date (for example, a financial instrument which has an 'investment grade' rating). This provision could be applied to debt securities.

The amount of expected credit loss will be measured on the basis of probability-weighted scenarios, in view of past events, current conditions and reasonable and supportable economic forecasts.

Financial assets for which there is objective evidence of a decrease in value as a result of an event occurring after inception of the loan or acquisition of the asset will be considered as impaired and be included in "Stage 3". Criteria for identifying impaired assets will be similar to those prevailing under IAS 39. Interest income will be measured according to the effective interest method using the financial asset's net value (after impairment).



Treatment of restructuring for financial difficulties is likely to remain similar to that prevailing under IAS 39.

The new impairment model is likely to result in an increase in impairment for credit risk since all financial assets will be subject to a 12-month expected credit loss assessment. Moreover, the scope of the assets for which there is a significant increase in credit risk could be different from the scope of assets for which portfolio-based impairment was recognised under IAS 39.

Furthermore, the impairment model of IFRS 9 is based on more forward-looking information than that of IAS 39, inducing a more volatile amount of expected credit losses.

The Group is considering using existing concepts and methods (in particular the Basel framework) on exposures for which the capital requirement for credit risk is measured according to the IRBA methodology. This method will also need to be applied to portfolios for which the capital requirement for credit risk is measured according to the standardised approach. Moreover, the Basel framework will need to be supplemented with the specific provisions of IFRS 9, in particular the use of forward-looking information.

Methods of measuring expected credit losses will be based on 3 main parameters: the probability of default ("PD"), loss given default ("LGD") and exposure at default ("EAD") in light of amortisation profiles. Expected credit losses will be measured as the product of the PD, LGD and EAD.

#### Hedge accounting

The objective of the hedge accounting model under IFRS 9 is to better reflect risk management, especially by expanding the eligible hedging instruments and eliminating some overly prescriptive rules. On initial application of IFRS 9, the Group may choose either to apply the new hedge accounting provisions or to maintain the hedge accounting principles under IAS 39 until the new macro hedging standard comes into force. Irrespective of the chosen hedge accounting option, additional information will be required in the notes to the financial statements concerning risk management and the impacts of the hedge accounting on the financial statements.

IFRS 9 does not explicitly address the fair value hedge of the interest rate risk on a portfolio of financial assets or liabilities. The provisions of IAS 39 for these portfolio hedges, as adopted by the European Union, will continue to apply.

Based on the analyses made to date, the Group is considering maintaining all the provisions of IAS 39 for hedge accounting.

#### Transition

The IFRS 9 classification and measurement provisions, as well as its new impairment model, are applicable retrospectively by adjusting the opening balance sheet on the date of first application, without any obligation to restate the comparative figures for prior periods.

IFRS 9 allows early application of the requirements for the presentation of gains and losses attributable to changes in the credit risk of the financial liabilities designated as at fair value through profit or loss (fair value option). However, the Group does not envisage an early application of these requirements.



Implementation of IFRS 9 within the Group

The implementation of IFRS 9 within the Group relies on a set of projects corresponding to each of the different phases of the standard. Steering committees bringing together the heads of the Risk and Finance functions have been set up, as well as operational committees dedicated to the various issues associated with the implementation of the new standard.

The project on classification and measurement is managed by the Finance Department, through dedicated governance.

The work relating to the analysis of business models and the contractual cash flows characteristics of the Group's assets is being finalised. Meanwhile, the required IT developments and adaptations have proceeded through 2016 and will be finalised in 2017.

The project on the impairment model is conducted under the joint responsibility of the Finance and Risk Departments.

The work conducted to this day has led to the definition of the Group methodology for the new impairment model (see above). The model is currently being adapted to operational requirements and refined.

Operational implementation is based on the convergence of Finance, Risk and Liquidity reporting streams with the aim of guaranteeing high quality data.

#### IFRS 15 Revenue from contracts with customers

IFRS 15 Revenue from Contracts with Customers, issued in May 2014, will supersede a number of standards and interpretations on revenue recognition (in particular IAS 18 Revenue and IAS 11 Construction Contracts). Revenues from lease contracts, insurance contracts or financial instruments are excluded from the scope of this standard.

Adopted by the European Union on 22 September 2016, IFRS 15 will become mandatory for years beginning on, or after, 1 January 2018.

IFRS 15 defines a single model for recognising revenue based on five-step principles. These five steps make it notably possible to identify the distinct performance obligations in the contracts with customers and to allocate the transaction price to them. The transaction price amounts that are allocated to the different performance obligations are recognised as revenue when the performance obligations are satisfied, namely when the control of the promised goods or services has been transferred.

The Group is in the process of analysing the standard and its potential impacts. Revenues from net banking income falling within the scope of application concern in particular the commissions received for banking and similar services provided (except those arising from the effective interest rate), revenues from property development and revenues from services provided in connection with lease contracts.

The implementation of IFRS 15 within the Group is based on a project structure managed by the Finance Department. The analysis of the standard and the documentation and identification of its potential impacts will be finalised in 2017. Impacts are not expected to be material.



#### **IFRS 16 Leases**

IFRS 16 Leases, issued in January 2016, will supersede IAS 17 Leases and the interpretations relating to the accounting of such contracts. The new definition of leases relies on both the identification of an asset and the right to control the identified asset by the lessee.

From the lessor's point of view, the expected impact should be limited, as the requirements of IFRS 16 remain mostly unchanged from the current IAS 17.

For the lessee, IFRS 16 will require recognition in the balance sheet of all leases, in the form of a right-of-use on the leased asset presented under fixed assets, along with the recognition of a financial liability for the rent and other payments to be made over the leasing period. The right-of-use assets will be amortised on a straight-line basis and the financial liabilities will be amortised on an actuarial basis over the lease period. The main change induced by this new standard is related to contracts which, under IAS 17, met the definition of operating leases, and as such, did not require recognition in the balance sheet of the leased assets.

IFRS 16 will become mandatory for annual periods beginning on or after 1 January 2019, after its adoption by the European Union for application in Europe. Following the publication of the standard, the Group has started to analyse the standard and define its potential impacts.



### 1.b CONSOLIDATION

#### 1.b.1 SCOPE OF CONSOLIDATION

The consolidated financial statements of BNP Paribas include entities that are controlled by the Group, jointly controlled, and under significant influence, with the exception of those entities whose consolidation is regarded as immaterial to the Group. The consolidation of an entity is regarded as immaterial if its contribution to the consolidated financial statements is below the following three thresholds: EUR 15 million of consolidated revenues, EUR 1 million of consolidated net income before tax, EUR 500 million of total consolidated assets. Companies that hold shares in consolidated companies are also consolidated.

Subsidiaries are consolidated from the date on which the Group obtains effective control. Entities under temporary control are included in the consolidated financial statements until the date of disposal.

#### 1.b.2 CONSOLIDATION METHODS

Controlled enterprises are fully consolidated. The Group controls a subsidiary when it is exposed, or has rights, to variable returns from its involvement with the entity and has the ability to affect those returns through its power over the entity.

For entities governed by voting rights, the Group generally controls the entity if it directly or indirectly holds the majority of voting rights and if there are no other agreements altering the power of these voting rights.

Structured entities are defined as entities that are not governed by voting rights, such as when those voting rights relate to administrative tasks only, whereas the relevant activities are directed by means of contractual arrangements. They often have the following features or attributes: restricted activities, a narrow and well-defined objective and insufficient equity to permit them to finance their activities without subordinated financial support.

For these entities, the analysis of control shall consider the purpose and design of the entity, the risks to which the entity is designed to be exposed and to what extent the Group absorbs the related variability. The assessment of control shall consider all facts and circumstances able to determine the Group's practical ability to make decisions that could significantly affect its returns, even if such decisions are contingent on uncertain future events or circumstances.

In assessing whether it has power, the Group considers only substantive rights which it holds or which are held by third parties. For a right to be substantive, the holder must have the practical ability to exercise that right when decisions about the relevant activities of the entity need to be made.

Control shall be reassessed if facts and circumstances indicate that there are changes to one or more of the elements of control.

Where the Group contractually holds the decision-making power, for instance where the Group acts as fund manager, it shall determine whether it is acting as agent or principal. Indeed, when associated with a certain level of exposure to the variability of returns, this decision-making power may indicate that the Group is acting on its own account and that it thus has control over those entities.

Where the Group carries out an activity with one or more partners, sharing control by virtue of a contractual agreement which requires unanimous consent on relevant activities (those that significantly affect the entity's returns), the Group exercises joint control over the activity. Where the jointly controlled activity is structured through a separate vehicle in which the partners have rights to the net assets, this joint venture is accounted for using the equity method. Where the jointly controlled activity is not structured through a separate vehicle or where the partners have rights to the assets and obligations for the liabilities of the jointly controlled activity, the Group accounts for its share of the assets, liabilities, revenues and expenses in accordance with the applicable IFRSs.



Enterprises over which the Group exercises significant influence (associates) are accounted for by the equity method. Significant influence is the power to participate in the financial and operating policy decisions of an enterprise without exercising control. Significant influence is presumed to exist when the Group holds, directly or indirectly, 20% or more of the voting power of an enterprise. Interests of less than 20% are excluded from consolidation unless they represent a strategic investment and the Group effectively exercises significant influence. This applies to companies developed in partnership with other groups, where the BNP Paribas Group participates in strategic decisions of the enterprise through representation on the Board of Directors or equivalent governing body, exercises influence over the enterprise's operational management by supplying management systems or senior managers, or provides technical assistance to support the enterprise's development.

Changes in the net assets of associates (companies accounted for under the equity method) are recognised on the assets side of the balance sheet under "Investments in equity-method entities" and in the relevant component of shareholders' equity. Goodwill on associates is also included under "Investments in equity-method entities".

Whenever there is an indication of impairment, the carrying amount of the investment consolidated under the equity method (including goodwill) is subjected to an impairment test, by comparing its recoverable value (the higher of value-in-use and market value less costs to sell) to its carrying amount. Where appropriate, impairment is recognised under "Share of earnings of equity-method entities" in the consolidated income statement and can be reversed at a later date.

If the Group's share of losses of an equity-method entity equals or exceeds the carrying amount of its investment in this entity, the Group discontinues including its share of further losses. The investment is reported at nil value. Additional losses of the equity-method entity are provided for only to the extent that the Group has a legal or constructive obligation to do so, or has made payments on behalf of this entity.

Minority interests are presented separately in the consolidated profit and loss account and balance sheet within consolidated equity. The calculation of minority interests takes into account the outstanding cumulative preferred shares classified as equity instruments issued by subsidiaries, when such shares are held outside the Group.

As regards fully consolidated funds, units held by third-party investors are recognised as debts at fair value through profit or loss, inasmuch as they are redeemable at market value at the subscriber's initiative.

For transactions resulting in a loss of control, any equity interest retained by the Group is remeasured at its fair value through profit or loss.

Realised gains and losses on investments in consolidated undertakings are recognised in the profit and loss account under "Net gain on non-current assets".

#### 1.b.3 CONSOLIDATION PROCEDURES

The consolidated financial statements are prepared using uniform accounting policies for reporting like transactions and other events in similar circumstances.

#### • Elimination of intragroup balances and transactions

Intragroup balances arising from transactions between consolidated enterprises, and the transactions themselves (including income, expenses and dividends), are eliminated. Profits and losses arising from intragroup sales of assets are eliminated, except where there is an indication that the asset sold is impaired. Unrealised gains and losses included in the value of available-for-sale assets are maintained in the consolidated financial statements.



#### • Translation of financial statements expressed in foreign currencies

The consolidated financial statements of BNP Paribas are prepared in euros.

The financial statements of enterprises whose functional currency is not the euro are translated using the closing rate method. Under this method, all assets and liabilities, both monetary and non-monetary, are translated using the spot exchange rate at the balance sheet date. Income and expense items are translated at the average rate for the period.

The same method is applied to the financial statements of enterprises located in hyperinflationary economies, after adjusting for the effects of inflation by applying a general price index.

Differences arising from the translation of balance sheet items and profit and loss items are recorded in shareholders' equity under "Exchange rates" for the portion attributable to shareholders, and in "Minority interests" for the portion attributable to outside investors. Under the optional treatment permitted by IFRS 1, the Group has reset to zero all translation differences, by booking all cumulative translation differences attributable to shareholders and to minority interests in the opening balance sheet at 1 January 2004 to retained earnings.

On liquidation or disposal of some or all of an interest held in a foreign enterprise located outside the euro zone, leading to a change in the nature of the investment (loss of control, loss of significant influence or loss of joint control without keeping a significant influence), the cumulative translation adjustment at the date of liquidation or sale, determined according to the step method, is recognised in the profit and loss account.

Should the interest percentage held change without any modification in the nature of the investment, the translation adjustment is reallocated between the portion attributable to shareholders and that attributable to minority interests, if the enterprise is fully consolidated. For enterprises consolidated under the equity method, the portion related to the interest sold is recognised in the profit and loss account.

#### 1.b.4 BUSINESS COMBINATIONS AND MEASUREMENT OF GOODWILL

#### • Business combinations

Business combinations are accounted for using the purchase method.

Under this method, the acquiree's identifiable assets and liabilities assumed are measured at fair value at the acquisition date except for non-current assets classified as assets held for sale, which are accounted for at fair value less costs to sell.

The acquiree's contingent liabilities are not recognised in the consolidated balance sheet unless they represent a present obligation on the acquisition date and their fair value can be measured reliably.

The cost of a business combination is the fair value, at the date of exchange, of assets given, liabilities incurred or assumed, and equity instruments issued to obtain control of the acquiree. Costs directly attributable to the business combination are treated as a separate transaction and recognised through profit or loss.

Any contingent consideration is included in the cost, as soon as control is obtained, at fair value on the date when control was acquired. Subsequent changes in the value of any contingent consideration recognised as a financial liability are recognised through profit or loss.

The Group may recognise any adjustments to the provisional accounting within 12 months of the acquisition date.

Goodwill represents the difference between the cost of the combination and the acquirer's interest in the net fair value of the identifiable assets and liabilities of the acquiree at the acquisition date. Positive goodwill is recognised in the acquirer's balance sheet, while negative goodwill is recognised immediately in profit or loss, on the acquisition date. Minority interests are measured at their share of the fair value of the acquiree's identifiable assets and liabilities. However, for each business combination, the Group can elect to measure minority interests at fair value, in which case a proportion of goodwill is allocated to them. To date, the Group has never used this latter option.



Goodwill is recognised in the functional currency of the acquiree and translated at the closing exchange rate.

On the acquisition date, any previously held equity interest in the acquiree is remeasured at its fair value through profit or loss. In the case of a step acquisition, the goodwill is therefore determined by reference to the acquisition-date fair value.

Since the revised IFRS 3 is applied prospectively, business combinations completed prior to 1 January 2010 were not restated for the effects of changes to IFRS 3.

As permitted under IFRS 1, business combinations that took place before 1 January 2004 and were recorded in accordance with the previously applicable accounting standards (French GAAP), have not been restated in accordance with the principles of IFRS 3.

#### • Measurement of goodwill

The BNP Paribas Group tests goodwill for impairment on a regular basis.

#### - Cash-generating units

The BNP Paribas Group has split all its activities into cash-generating units<sup>2</sup> representing major business lines. This split is consistent with the Group's organisational structure and management methods, and reflects the independence of each unit in terms of results and management approach. It is reviewed on a regular basis in order to take account of events likely to affect the composition of cash-generating units, such as acquisitions, disposals and major reorganisations.

#### - Testing cash-generating units for impairment

Goodwill allocated to cash-generating units is tested for impairment annually and whenever there is an indication that a unit may be impaired, by comparing the carrying amount of the unit with its recoverable amount. If the recoverable amount is less than the carrying amount, an irreversible impairment loss is recognised, and the goodwill is written down by the excess of the carrying amount of the unit over its recoverable amount.

#### - Recoverable amount of a cash-generating unit

The recoverable amount of a cash-generating unit is the higher of the fair value of the unit less costs to sell, and its value in use.

Fair value is the price that would be obtained from selling the unit at the market conditions prevailing at the date of measurement, as determined mainly by reference to actual prices of recent transactions involving similar entities or on the basis of stock market multiples for comparable companies.

Value in use is based on an estimate of the future cash flows to be generated by the cash-generating unit, derived from the annual forecasts prepared by the unit's management and approved by Group Executive Management, and from analyses of changes in the relative positioning of the unit's activities on their market. These cash flows are discounted at a rate that reflects the return that investors would require from an investment in the business sector and region involved.

<sup>(2)</sup> As defined by IAS 36.



#### 1.c FINANCIAL ASSETS AND FINANCIAL LIABILITIES

#### 1.c.1 LOANS AND RECEIVABLES

Loans and receivables include credit provided by the Group, the Group's share in syndicated loans, and purchased loans that are not quoted in an active market, unless they are held for trading purposes. Loans that are quoted in an active market are classified as "Available-for-sale financial assets" and measured using the methods applicable to this category.

Loans and receivables are initially measured at fair value or equivalent, which is usually the net amount disbursed at inception including directly attributable origination costs and certain types of fees or commission (syndication commission, commitment fees and handling charges) that are regarded as an adjustment to the effective interest rate on the loan.

Loans and receivables are subsequently measured at amortised cost. The income from the loan, representing interest plus transaction costs and fees/commission included in the initial value of the loan, is calculated using the effective interest method and taken to profit or loss over the life of the loan.

Commission earned on financing commitments prior to the inception of a loan is deferred and included in the value of the loan when the loan is made.

Commission earned on financing commitments when the probability of drawdown is low, or when there is uncertainty as to the timing and amount of drawdowns, is recognised on a straight-line basis over the life of the commitment.

#### 1.c.2 REGULATED SAVINGS AND LOAN CONTRACTS

Home savings accounts (*Comptes Épargne-Logement* – "CEL") and home savings plans (*Plans d'Épargne Logement* – "PEL") are government-regulated retail products sold in France. They combine a savings phase and a loan phase which are inseparable, with the loan phase contingent upon the savings phase.

These products contain two types of obligations for BNP Paribas: an obligation to pay interest on the savings for an indefinite period, at a rate set by the government at the inception of the contract (in the case of PEL products) or at a rate reset every six months using an indexation formula set by law (in the case of CEL products); and an obligation to lend to the customer (at the customer's option) an amount contingent upon the rights acquired during the savings phase, at a rate set at the inception of the contract (in the case of PEL products) or at a rate contingent upon the savings phase (in the case of CEL products).

The Group's future obligations with respect to each generation (in the case of PEL products, a generation comprises all products with the same interest rate at inception; in the case of CEL products, all such products constitute a single generation) are measured by discounting potential future earnings from at-risk outstandings for that generation.

At-risk outstandings are estimated on the basis of a historical analysis of customer behaviour, and are equivalent to:

- for the loan phase: statistically probable loans outstanding and actual loans outstanding;
- for the savings phase: the difference between statistically probable outstandings and minimum expected outstandings, with minimum expected outstandings being deemed equivalent to unconditional term deposits.

Earnings for future periods from the savings phase are estimated as the difference between the reinvestment rate and the fixed savings interest rate on at-risk savings outstanding for the period in question. Earnings for future periods from the loan phase are estimated as the difference between the refinancing rate and the fixed loan interest rate on at-risk loans outstanding for the period in question.



The reinvestment rate for savings and the refinancing rate for loans are derived from the swap yield curve and from the spreads expected on financial instruments of similar type and maturity. Spreads are determined on the basis of actual spreads on fixed rate home loans in the case of the loan phase and products offered to individual clients in the case of the savings phase. In order to reflect the uncertainty of future interest rate trends, and the impact of such trends on customer behaviour models and on atrisk outstandings, the obligations are estimated using the Monte-Carlo method.

Where the sum of the Group's estimated future obligations with respect to the savings and loan phases of any generation of contracts indicates a potentially unfavourable situation for the Group, a provision is recognised (with no offset between generations) in the balance sheet in "Provisions for contingencies and charges". Movements in this provision are recognised as interest income in the profit and loss account.

#### 1.c.3 SECURITIES

#### • Categories of securities

Securities held by the Group are classified into one of four categories.

- Financial assets at fair value through profit or loss

Apart from derivative instruments, financial assets at fair value through profit or loss are composed of:

- financial assets held for trading purposes;
- financial assets that the Group has designated, on initial recognition, at fair value through profit or loss using the fair value option available under IAS 39. The conditions for applying the fair value option are set out in section 1.c.11.

Securities in this category are measured at fair value at the balance sheet date. Transaction costs are directly posted in the profit and loss account. Changes in fair value (excluding accrued interest on fixed-income securities) are presented in the profit and loss account under "Net gain/loss on financial instruments at fair value through profit or loss", along with dividends from variable-income securities and realised gains and losses on disposal.

Income earned on fixed-income securities classified into this category is shown under "Interest income" in the profit and loss account.

- Loans and receivables

Securities with fixed or determinable payments that are not traded on an active market, apart from securities for which the owner may not recover almost all of its initial investment due to reasons other than credit deterioration, are classified as "Loans and receivables" if they do not meet the criteria to be classified as "Financial assets at fair value through profit or loss". These securities are measured and recognised as described in section 1.c.1.

- Held-to-maturity financial assets

Held-to-maturity financial assets are investments with fixed or determinable payments and fixed maturity that the Group has the intention and ability to hold until maturity. Hedges contracted to cover assets in this category against interest rate risk do not qualify for hedge accounting as defined in IAS 39.



Assets in this category are accounted for at amortised cost using the effective interest method, which builds in amortisation of premium and discount (corresponding to the difference between the purchase price and redemption value of the asset) and acquisition costs (where material). Income earned from this category of assets is included in "Interest income" in the profit and loss account.

#### - Available-for-sale financial assets

Available-for-sale financial assets are fixed-income and variable-income securities other than those classified as "fair value through profit or loss" or "held-to-maturity" or "loans and receivables".

Assets included in the available-for-sale category are initially recorded at fair value, plus transaction costs where material. At the balance sheet date, they are remeasured at fair value, with changes in fair value (excluding accrued interest) shown on a separate line in shareholders' equity. Upon disposal, these unrealised gains and losses are transferred from shareholders' equity to the profit and loss account, where they are shown on the line "Net gain/loss on available-for-sale financial assets". The same applies in the event of impairment.

Income recognised using the effective interest method for fixed-income available-for-sale securities is recorded under "Interest income" in the profit and loss account. Dividend income from variable-income securities is recognised under "Net gain/loss on available-for-sale financial assets" when the Group's right to receive payment is established.

#### • Repurchase agreements and securities lending/borrowing

Securities temporarily sold under repurchase agreements continue to be recorded in the Group's balance sheet in the category of securities to which they belong. The corresponding liability is recognised in the appropriate debt category on the balance sheet except in the case of repurchase agreements contracted for trading purposes where the corresponding liability is classified under "Financial liabilities at fair value through profit or loss".

Securities temporarily acquired under reverse repurchase agreements are not recognised in the Group's balance sheet. The corresponding receivable is recognised under "Loans and receivables" except in the case of reverse repurchase agreements contracted for trading purposes, where the corresponding receivable is recognised under "Financial assets at fair value through profit or loss".

Securities lending transactions do not result in derecognition of the lent securities, and securities borrowing transactions do not result in recognition of the borrowed securities on the balance sheet. In cases where the borrowed securities are subsequently sold by the Group, the obligation to deliver the borrowed securities on maturity is recognised on the balance sheet under "Financial liabilities at fair value through profit or loss".

#### • Date of recognition for securities transactions

Securities classified as at fair value through profit or loss, held-to-maturity or available-for-sale financial assets are recognised at the trade date.

Regardless of their classification (at fair value through profit or loss, loans and receivables or debt), temporary sales of securities as well as sales of borrowed securities are initially recognised at the settlement date. For reverse repurchase agreements and repurchase agreements, a financing commitment, respectively given and received, is recognized between the trade date and the settlement date when the transactions are recognised, respectively, as "Loans and receivables" and "Liabilities". When reverse repurchase agreements and repurchase agreements are recognised, respectively, as "Financial assets at fair value through profit or loss" and "Financial liabilities at fair value through profit or loss", the repurchase commitment is recognised as a derivative financial instrument.

Securities transactions are carried on the balance sheet until the Group's rights to receive the related cash flows expire, or until the Group has substantially transferred all the risks and rewards related to ownership of the securities.



#### 1.c.4 FOREIGN CURRENCY TRANSACTIONS

The methods used to account for assets and liabilities relating to foreign currency transactions entered into by the Group, and to measure the foreign exchange risk arising on such transactions, depend on whether the asset or liability in question is classified as a monetary or a non-monetary item.

- Monetary assets and liabilities<sup>3</sup> expressed in foreign currencies

Monetary assets and liabilities expressed in foreign currencies are translated into the functional currency of the relevant Group entity at the closing rate. Translation differences are recognised in the profit and loss account, except for those arising from financial instruments designated as a cash flow hedge or a net foreign investment hedge, which are recognised in shareholders' equity.

- Non-monetary assets and liabilities expressed in foreign currencies

Non-monetary assets may be measured either at historical cost or at fair value. Non-monetary assets expressed in foreign currencies are translated using the exchange rate at the date of the transaction if they are measured at historical cost, and at the closing rate if they are measured at fair value.

Translation differences on non-monetary assets expressed in foreign currencies and measured at fair value (variable-income securities) are recognised in the profit and loss account if the asset is classified under "Financial assets at fair value through profit or loss", and in shareholders' equity if the asset is classified under "Available-for-sale financial assets", unless the financial asset in question is designated as an item hedged against foreign exchange risk in a fair value hedging relationship, in which case the translation difference is recognised in the profit and loss account.

#### 1.c.5 IMPAIRMENT AND RESTRUCTURING OF FINANCIAL ASSETS

#### Doubtful assets

Doubtful assets are defined as assets where the Bank considers that there is a risk that the debtors will be unable to honour all or part of their commitments.

• Impairment of loans and receivables and held-to-maturity financial assets, provisions for financing and guarantee commitments

An impairment loss is recognised against loans and held-to-maturity financial assets where (i) there is objective evidence of a decrease in value as a result of an event occurring after inception of the loan or acquisition of the asset; (ii) the event affects the amount or timing of future cash flows; and (iii) the consequences of the event can be reliably measured. Loans are initially assessed for evidence of impairment on an individual basis, and subsequently on a portfolio basis. Similar principles are applied to financing and guarantee commitments given by the Group, with the probability of drawdown taken into account in any assessment of financing commitments.

3) Monetary assets and liabilities are assets and liabilities to be received or paid in fixed or determinable amounts of cash.



At an individual level, objective evidence that a financial asset is impaired includes observable data regarding the following events:

- the existence of accounts that are more than three months past due;
- knowledge or indications that the borrower meets significant financial difficulty, such that a risk can be considered to have arisen regardless of whether the borrower has missed any payments;
- concessions with respect to the credit terms granted to the borrower that the lender would not have considered had the borrower not been meeting financial difficulty (see section "Restructuring of assets classified as "Loans and receivables"").

The amount of the impairment is the difference between the carrying amount before impairment and the present value, discounted at the original effective interest rate of the asset, of those components (principal, interest, collateral, etc.) regarded as recoverable. Changes in the amount of impairment losses are recognised in the profit and loss account under "Cost of risk". Any subsequent decrease in an impairment loss that can be related objectively to an event occurring after the impairment loss was recognised is credited to the profit and loss account, also under "Cost of risk". Once an asset has been impaired, the theoretical income earned on the carrying amount of the asset calculated at the original effective interest rate used to discount the estimated recoverable cash flows is recognised under "Interest income" in the profit and loss account.

Impairment losses on loans and receivables are usually recorded in a separate provision account which reduces the amount for which the loan or receivable was recorded in assets upon initial recognition. Provisions relating to off-balance sheet financial instruments, financing and guarantee commitments or disputes are recognised in liabilities. Impaired receivables are written off in whole or in part and the corresponding provision is reversed for the amount of the loss when all other means available to the Bank for recovering the receivables or guarantees have failed, or when all or part of the receivables have been waived.

Counterparties that are not individually impaired are risk-assessed on a portfolio basis with similar characteristics. This assessment draws upon an internal rating system based on historical data, adjusted as necessary to reflect circumstances prevailing at the balance sheet date. It enables the Group to identify groups of counterparties which, as a result of events occurring since inception of the loans, have collectively acquired a probability of default at maturity that provides objective evidence of impairment of the entire portfolio, but without it being possible at that stage to allocate the impairment to individual counterparties. This assessment also estimates the amount of the loss on the portfolios in question, taking account of trends in the economic cycle during the assessment period. Changes in the amount of portfolio impairments are recognised in the profit and loss account under "Cost of risk".

Based on the experienced judgement of the Bank's divisions or Risk Management, the Group may recognise additional collective impairment provisions with respect to a given economic sector or geographic area affected by exceptional economic events. This may be the case when the consequences of these events cannot be measured with sufficient accuracy to adjust the parameters used to determine the collective provision recognised against affected portfolios of loans with similar characteristics.

#### • Impairment of available-for-sale financial assets

Impairment of available-for-sale financial assets (which mainly comprise securities) is recognised on an individual basis if there is objective evidence of impairment as a result of one or more events occurring since acquisition.

In the case of variable-income securities quoted in an active market, the control system identifies securities that may be impaired on a long term basis and is based on criteria such as a significant decline in quoted price below the acquisition cost or a prolonged decline, which prompts the Group to carry out an additional individual qualitative analysis. This may lead to the recognition of an impairment loss calculated on the basis of the quoted price.



Apart from the identification criteria, the Group has determined three indications of impairment, one being a significant decline in price, defined as a fall of more than 50% of the acquisition price, another being a prolonged decline over two consecutive years and the final one being a decline on average of at least 30% over an observation period of one year. The Group believes that a period of two years is what is necessary for a moderate decline in price below the purchase cost to be considered as something more than just the effect of random volatility inherent in the stock markets or a cyclical change lasting a few years, but which represents a lasting phenomenon justifying an impairment.

A similar method is applied for variable-income securities not quoted in an active market. Any impairment is then determined based on the model value.

In the case of fixed-income securities, impairment is assessed based on the same criteria applied to individually impaired loans and receivables. For securities quoted in an active market, impairment is determined based on the quoted price. For all the others, it is determined based on model value.

Impairment losses taken against variable-income securities are recognised as a component of Revenues on the line "Net gain/loss on available-for-sale financial assets", and may not be reversed through the profit and loss account until these securities are sold. Any subsequent decline in fair value constitutes an additional impairment loss, recognised in the profit and loss account.

Impairment losses taken against fixed-income securities are recognised under "Cost of risk", and may be reversed through the profit and loss account in the event of an increase in fair value that relates objectively to an event occurring after the last impairment was recognised.

#### Restructuring of assets classified as "Loans and receivables"

The restructuring of an asset classified in loans and receivables is considered to be a troubled debt restructuring when the Bank, for economic or legal reasons related to the borrower's financial difficulties, agrees to a modification of terms of the original transaction that it would not otherwise consider, resulting in the borrower's contractual obligation to the Bank, measured at present value, being reduced compared with the original terms.

At the time of restructuring, a discount is applied to the loan to reduce its carrying amount to the present value of the new expected future cash flows discounted at the original effective interest rate.

The decrease in the asset value is recognised in the profit and loss account under "Cost of risk".

When the restructuring consists of a partial or full settlement with other substantially different assets, the original debt (see note 1.c.14) and the assets received in settlement are recognised at their fair value on the settlement date. The difference in value is recognised in profit or loss under "Cost of risk".

#### RECLASSIFICATION OF FINANCIAL ASSETS 1.c.6

The only authorised reclassifications of financial assets are the following:

- For a non-derivative financial asset which is no longer held for the purposes of selling it in the near-term, out of "Financial assets at fair value through profit or loss" and into:
  - "Loans and receivables" if the asset meets the definition for this category and the Group has the intention and ability to hold the asset for the foreseeable future or until maturity; or



- Other categories only under rare circumstances when justified and provided that the reclassified assets meet the conditions applicable to the host portfolio.
- Out of "Available-for-sale financial assets" and into:
  - "Loans and receivables" with the same conditions as set out above for "Financial assets at fair value through profit or loss";
  - "Held-to-maturity financial assets," for assets that have a maturity, or "Financial assets at cost," for unlisted variable-income assets.

Financial assets are reclassified at fair value, or at the value calculated by a model, on the reclassification date. Any derivatives embedded in the reclassified financial assets are recognised separately and changes in fair value are recognised through profit or loss.

After reclassification, assets are recognised according to the provisions applied to the host portfolio. The transfer price on the reclassification date is deemed to be the initial cost of the asset for the purpose of determining any impairment.

In the event of reclassification from "Available-for-sale financial assets" to another category, gains or losses previously recognised through equity are amortised to profit or loss over the residual life of the instrument using the effective interest method.

Any upward revisions to the estimated recoverable amounts are recognised through an adjustment to the effective interest rate as of the date on which the estimate is revised. Downward revisions are recognised through an adjustment to the financial asset's carrying amount.

#### 1.c.7 ISSUES OF DEBT SECURITIES

Financial instruments issued by the Group are qualified as debt instruments if the Group company issuing the instruments has a contractual obligation to deliver cash or another financial asset to the holder of the instrument. The same applies if the Group is required to exchange financial assets or financial liabilities with another entity under conditions that are potentially unfavourable to the Group, or to deliver a variable number of the Group's own equity instruments.

Issues of debt securities are initially recognised at the issue value including transaction costs, and are subsequently measured at amortised cost using the effective interest method.

Bonds redeemable for or convertible into equity instruments of the Group are accounted for as hybrid instruments with a debt component and an equity component, determined on initial recognition.



#### 1.c.8 OWN EQUITY INSTRUMENTS AND OWN EQUITY INSTRUMENT DERIVATIVES

The term "own equity instruments" refers to shares issued by the parent company (BNP Paribas SA) and by its fully consolidated subsidiaries. External costs that are directly attributable to an issue of new shares are deducted from equity net of all related taxes.

Own equity instruments held by the Group, also known as treasury shares, are deducted from consolidated shareholders' equity irrespective of the purpose for which they are held. Gains and losses arising on such instruments are eliminated from the consolidated profit and loss account.

When the Group acquires equity instruments issued by subsidiaries under the exclusive control of BNP Paribas, the difference between the acquisition price and the share of net assets acquired is recorded in retained earnings attributable to BNP Paribas shareholders. Similarly, the liability corresponding to put options granted to minority shareholders in such subsidiaries, and changes in the value of that liability, are offset initially against minority interests, with any surplus offset against retained earnings attributable to BNP Paribas shareholders. Until these options have been exercised, the portion of net income attributable to minority interests is allocated to minority interests in the profit and loss account. A decrease in the Group's interest in a fully consolidated subsidiary is recognised in the Group's accounts as a change in shareholders' equity.

Own equity instrument derivatives are treated as follows, depending on the method of settlement:

- as equity instruments if they are settled by physical delivery of a fixed number of own equity instruments for a fixed amount of cash or other financial asset. Such instruments are not revalued;
- as derivatives if they are settled in cash, or by choice, depending on whether they are settled by physical delivery of the shares or in cash. Changes in value of such instruments are taken to the profit and loss account.

If the contract includes an obligation, whether contingent or not, for the bank to repurchase its own shares, the bank must recognise the debt at its present value with an offsetting entry in equity.

#### 1.c.9 DERIVATIVE INSTRUMENTS AND HEDGE ACCOUNTING

All derivative instruments are recognised in the balance sheet on the trade date at the transaction price, and are remeasured to fair value on the balance sheet date.

#### • Derivatives held for trading purposes

Derivatives held for trading purposes are recognised in the balance sheet in "Financial assets at fair value through profit or loss" when their fair value is positive, and in "Financial liabilities at fair value through profit or loss" when their fair value is negative. Realised and unrealised gains and losses are recognised in the profit and loss account on the line "Net gain/loss on financial instruments at fair value through profit or loss".

#### • Derivatives and hedge accounting

Derivatives contracted as part of a hedging relationship are designated according to the purpose of the hedge.

Fair value hedges are particularly used to hedge interest rate risk on fixed rate assets and liabilities, both for identified financial instruments (securities, debt issues, loans, borrowings) and for portfolios of financial instruments (in particular, demand deposits and fixed rate loans).



Cash flow hedges are particularly used to hedge interest rate risk on floating-rate assets and liabilities, including rollovers, and foreign exchange risks on highly probable forecast foreign currency revenues.

At the inception of the hedge, the Group prepares formal documentation which details the hedging relationship, identifying the instrument, or portion of the instrument, or portion of risk that is being hedged, the hedging strategy and the type of risk hedged, the hedging instrument, and the methods used to assess the effectiveness of the hedging relationship.

On inception and at least quarterly, the Group assesses, in consistency with the original documentation, the actual (retrospective) and expected (prospective) effectiveness of the hedging relationship. Retrospective effectiveness tests are designed to assess whether the ratio of actual changes in the fair value or cash flows of the hedging instrument to those in the hedged item is within a range of 80% to 125%. Prospective effectiveness tests are designed to ensure that expected changes in the fair value or cash flows of the derivative over the residual life of the hedge adequately offset those of the hedged item. For highly probable forecast transactions, effectiveness is assessed largely on the basis of historical data for similar transactions.

Under IAS 39 as adopted by the European Union, which excludes certain provisions on portfolio hedging, interest rate risk hedging relationships based on portfolios of assets or liabilities qualify for fair value hedge accounting as follows:

- the risk designated as being hedged is the interest rate risk associated with the interbank rate component of interest rates on commercial banking transactions (loans to customers, savings accounts and demand deposits);
- the instruments designated as being hedged correspond, for each maturity band, to a portion of the interest rate gap associated with the hedged underlyings;
- the hedging instruments used consist exclusively of "plain vanilla" swaps;
- prospective hedge effectiveness is established by the fact that all derivatives must, on inception, have the effect of reducing interest rate risk in the portfolio of hedged underlyings. Retrospectively, a hedge will be disqualified from hedge accounting once a shortfall arises in the underlyings specifically associated with that hedge for each maturity band (due to prepayment of loans or withdrawals of deposits).

The accounting treatment of derivatives and hedged items depends on the hedging strategy.

In a fair value hedging relationship, the derivative instrument is remeasured at fair value in the balance sheet, with changes in fair value recognised in profit or loss in "Net gain/loss on financial instruments at fair value through profit or loss", symmetrically with the remeasurement of the hedged item to reflect the hedged risk. In the balance sheet, the fair value remeasurement of the hedged component is recognised in accordance with the classification of the hedged item in the case of a hedge of identified assets and liabilities, or under "Remeasurement adjustment on interest rate risk hedged portfolios" in the case of a portfolio hedging relationship.

If a hedging relationship ceases or no longer fulfils the effectiveness criteria, the hedging instrument is transferred to the trading book and accounted for using the treatment applied to this category. In the case of identified fixed-income instruments, the remeasurement adjustment recognised in the balance sheet is amortised at the effective interest rate over the remaining life of the instrument. In the case of interest rate risk hedged fixed-income portfolios, the adjustment is amortised on a straight-line basis over the remainder of the original term of the hedge. If the hedged item no longer appears in the balance sheet, in particular due to prepayments, the adjustment is taken to the profit and loss account immediately.

In a cash flow hedging relationship, the derivative is measured at fair value in the balance sheet, with changes in fair value taken to shareholders' equity on a separate line, "Unrealised or deferred gains or losses". The amounts taken to shareholders' equity over the life of the hedge are transferred to the profit and loss account under "Net interest income" as and when the cash flows from the hedged item impact profit or loss. The hedged items continue to be accounted for using the treatment specific to the category to which they belong.

If the hedging relationship ceases or no longer fulfils the effectiveness criteria, the cumulative amounts recognised in shareholders' equity as a result of the remeasurement of the hedging instrument remain in equity until the hedged transaction itself impacts profit or loss, or until it becomes clear that the transaction will not occur, at which point they are transferred to the profit and loss account.



If the hedged item ceases to exist, the cumulative amounts recognised in shareholders' equity are immediately taken to the profit and loss account.

Whatever the hedging strategy used, any ineffective portion of the hedge is recognised in the profit and loss account under "Net gain/loss on financial instruments at fair value through profit or loss".

Hedges of net foreign currency investments in subsidiaries and branches are accounted for in the same way as cash flow hedges. Hedging instruments may be currency derivatives or any other non-derivative financial instrument.

#### **Embedded derivatives**

Derivatives embedded in hybrid financial instruments are separated from the value of the host contract and accounted for separately as a derivative if the hybrid instrument is not recorded as a financial asset or liability at fair value through profit or loss, and if the economic characteristics and risks of the embedded derivative are not closely related to those of the host contract.

#### 1.c.10 **DETERMINATION OF FAIR VALUE**

Fair value is the price that would be received to sell an asset or paid to transfer a liability in an orderly transaction between market participants in the principal market or most advantageous market, at the measurement date.

The Group determines the fair value of financial instruments either by using prices obtained directly from external data or by using valuation techniques. These valuation techniques are primarily market and income approaches encompassing generally accepted models (e.g. discounted cash flows, Black-Scholes model, and interpolation techniques). They maximize the use of observable inputs and minimize the use of unobservable inputs. They are calibrated to reflect current market conditions and valuation adjustments are applied as appropriate, when some factors such as model, liquidity and credit risks are not captured by the models or their underlying inputs but are nevertheless considered by market participants when setting the exit price.

The unit of measurement is generally the individual financial asset or financial liability but a portfoliobased measurement can be elected, subject to certain conditions. Accordingly, the Group retains this portfolio-based measurement exception to determine the fair value when some group of financial assets and financial liabilities and other contracts within the scope of the standard relating to financial instruments with substantially similar and offsetting market risks or credit risks are managed on the basis of a net exposure, in accordance with the documented risk management strategy.

Assets and liabilities measured or disclosed at fair value are categorised into the three following levels of the fair value hierarchy:

- Level 1: fair values are determined using directly quoted prices in active markets for identical assets and liabilities. Characteristics of an active market include the existence of a sufficient frequency and volume of activity and of readily available prices.
- Level 2: fair values are determined based on valuation techniques for which significant inputs are observable market data, either directly or indirectly. These techniques are regularly calibrated and the inputs are corroborated with information from active markets.
- Level 3: fair values are determined using valuation techniques for which significant inputs are unobservable or cannot be corroborated by market-based observations, due for instance to illiquidity of the instrument and significant model risk. An unobservable input is a parameter for which there are no market data available and that is therefore derived from proprietary assumptions about what other market participants would consider when assessing fair value. The assessment of whether a product is illiquid or subject to significant model risks is a matter of judgment.



The level in the fair value hierarchy within which the asset or liability is categorised in its entirety is based upon the lowest level input that is significant to the entire fair value.

For financial instruments disclosed in Level 3 of the fair value hierarchy, a difference between the transaction price and the fair value may arise at initial recognition. This "Day One Profit" is deferred and released to the profit and loss account over the period during which the valuation parameters are expected to remain non-observable. When parameters that were originally non-observable become observable, or when the valuation can be substantiated in comparison with recent similar transactions in an active market, the unrecognised portion of the day one profit is released to the profit and loss account.

## 1.c.11 FINANCIAL ASSETS AND LIABILITIES DESIGNATED AS AT FAIR VALUE THROUGH PROFIT OR LOSS (FAIR VALUE OPTION)

Financial assets or financial liabilities may be designated on initial recognition as at fair value through profit or loss, in the following cases:

- hybrid financial instruments containing one or more embedded derivatives which otherwise would have been separated and accounted for separately;
- where using the option enables the entity to eliminate or significantly reduce a mismatch in the measurement and accounting treatment of assets and liabilities that would arise if they were to be classified in separate categories;
- when a group of financial assets and/or financial liabilities is managed and measured on the basis of fair value, in accordance with a documented risk management and investment strategy.

## 1.c.12 INCOME AND EXPENSES ARISING FROM FINANCIAL ASSETS AND FINANCIAL LIABILITIES

Income and expenses arising from financial instruments measured at amortised cost and from fixed-income securities classified in "Available-for-sale financial assets" are recognised in the profit and loss account using the effective interest method.

The effective interest rate is the rate that exactly discounts estimated future cash flows through the expected life of the financial instrument or, when appropriate, a shorter period, to the net carrying amount of the asset or liability in the balance sheet. The effective interest rate calculation takes into account all fees received or paid that are an integral part of the effective interest rate of the contract, transaction costs, and premiums and discounts.

The method used by the Group to recognise service-related commission income and expenses depends on the nature of the service. Commission treated as an additional component of interest is included in the effective interest rate, and is recognised in the profit and loss account in "Net interest income". Commission payable or receivable on execution of a significant transaction is recognised in the profit and loss account in full on execution of the transaction, under "Commission income and expense". Commission payable or receivable for recurring services is recognised over the term of the service, also under "Commission income and expense".

Commission received in respect of financial guarantee commitments is regarded as representing the fair value of the commitment. The resulting liability is subsequently amortised over the term of the commitment, under commission income in Revenues.



#### 1.c.13 COST OF RISK

Cost of risk includes movements in provisions for impairment of fixed-income securities and loans and receivables due from customers and credit institutions, movements in provisions for financing and guarantee commitments given, losses on irrecoverable loans and amounts recovered on loans written off. This caption also includes impairment losses recorded with respect to default risk incurred on counterparties for over-the-counter financial instruments, as well as expenses relating to fraud and to disputes inherent to the financing business.

#### 1.c.14 DERECOGNITION OF FINANCIAL ASSETS AND FINANCIAL LIABILITIES

The Group derecognises all or part of a financial asset either when the contractual rights to the cash flows from the asset expire or when the Group transfers the contractual rights to the cash flows from the asset and substantially all the risks and rewards of ownership of the asset. Unless these conditions are fulfilled, the Group retains the asset in its balance sheet and recognises a liability for the obligation created as a result of the transfer of the asset.

The Group derecognises all or part of a financial liability when the liability is extinguished in full or in part.

#### 1.c.15 OFFSETTING FINANCIAL ASSETS AND FINANCIAL LIABILITIES

A financial asset and a financial liability are offset and the net amount presented in the balance sheet if, and only if, the Group has a legally enforceable right to set off the recognised amounts, and intends either to settle on a net basis, or to realise the asset and settle the liability simultaneously.

Repurchase agreements and derivatives traded with clearing houses that meet the two criteria set out in the accounting standard are offset in the balance sheet.

#### 1.d ACCOUNTING STANDARDS SPECIFIC TO THE INSURANCE BUSINESS

The specific accounting policies relating to assets and liabilities generated by insurance contracts and financial contracts with a discretionary participation feature written by fully consolidated insurance companies are retained for the purposes of the consolidated financial statements. These policies comply with IFRS 4.

All other insurance company assets and liabilities are accounted for using the policies applied to the Group's assets and liabilities generally, and are included in the relevant balance sheet and profit and loss account headings in the consolidated financial statements.

#### 1.d.1 ASSETS

Financial assets and property are accounted for using the policies described elsewhere in this note. The only exceptions are shares in civil property companies (SCIs) held in unit-linked insurance contract portfolios, which are measured at fair value on the balance sheet date with changes in fair value taken to profit or loss.

Financial assets and property representing technical provisions related to unit-linked business are shown respectively in "Financial assets at fair value through profit or loss" and in "Investment property", and are stated at the realisable value of the underlying assets at the balance sheet date.



#### 1.d.2 LIABILITIES

The Group's obligations to policyholders and beneficiaries are shown in "Technical reserves of insurance companies" and are comprised of liabilities relating to insurance contracts carrying a significant insurance risk (e.g., mortality or disability) and to financial contracts with a discretionary participation feature, which are covered by IFRS 4. A discretionary participation feature is one which gives life policyholders the right to receive a share of actual profits as a supplement to guaranteed benefits.

Liabilities relating to other financial contracts, which are covered by IAS 39, are shown in "Due to customers".

Unit-linked contract liabilities are measured in reference to the fair value of the underlying assets at the balance sheet date.

The benefits offered for life insurance relate mainly to the risk of death (term life insurance, annuities, loan repayment, guaranteed minimum on unit-linked contracts) and, for borrowers' insurance, to disability, incapacity and unemployment risks. These types of risks are controlled by the use of appropriate mortality tables (certified tables in the case of annuity-holders), medical screening appropriate to the level of benefit offered, statistical monitoring of insured populations, and reinsurance programmes.

For life insurance, technical reserves consist mainly of mathematical reserves which correspond, as a minimum, to the surrender value of the contract.

Non-life technical reserves consist of unearned premium reserves (corresponding to the portion of written premiums relating to future periods) and outstanding claims reserves, inclusive of claims handling costs.

The adequacy of technical reserves (net of unamortised acquisition costs) is tested at the balance sheet date by comparing them with the average value of future cash flows as derived from stochastic analyses. Any adjustments to technical reserves are taken to the profit and loss account for the period.

A capitalisation reserve is set up in individual statutory accounts of French life-insurance companies on the sale of amortisable securities in order to defer part of the net realised gain and hence maintain the yield to maturity on the portfolio of admissible assets. In the consolidated financial statements, this reserve is reclassified into "Policyholders' surplus" on the liabilities side of the consolidated balance sheet, to the extent that it is highly probable it will be used.

The policyholders' surplus reserve also includes amounts resulting from the application of shadow accounting representing the interest of policyholders, mainly within French life insurance subsidiaries, in unrealised gains and losses on assets where the benefit paid under the policy is linked to the return on those assets. This interest is an average derived from stochastic analyses of unrealised gains and losses attributable to policyholders in various scenarios.

In the event of an unrealised loss on shadow accounted assets, a policyholders' loss reserve is recognised on the assets side of the consolidated balance sheet in an amount equal to the probable deduction from the policyholders' future profit share. The recoverability of the policyholders' loss reserve is assessed prospectively, taking into account policyholders' surplus reserves recognised elsewhere, capital gains on financial assets that are not shadow accounted due to accounting elections made (held-to-maturity financial assets and property investments measured at cost) and the company's ability and intention to hold the assets carrying the unrealised loss. The policyholders' loss reserve is recognised symmetrically with the corresponding assets and shown on the assets side of the balance sheet under the line item "Accrued income and other assets".



#### 1.d.3 PROFIT AND LOSS ACCOUNT

Income and expenses arising on insurance contracts written by the Group are recognised in the profit and loss account under "Income from other activities" and "Expense on other activities".

Other insurance company income and expenses are included in the relevant profit and loss account item. Consequently, movements in the policyholders' surplus reserve are shown on the same line as gains and losses on the assets that generated the movements.

### 1.e PROPERTY, PLANT, EQUIPMENT AND INTANGIBLE ASSETS

Property, plant and equipment and intangible assets shown in the consolidated balance sheet are composed of assets used in operations and investment property.

Assets used in operations are those used in the provision of services or for administrative purposes, and include non-property assets leased by the Group as lessor under operating leases.

Investment property comprises property assets held to generate rental income and capital gains.

Property, plant and equipment and intangible assets are initially recognised at purchase price plus directly attributable costs, together with borrowing costs where a long period of construction or adaptation is required before the asset can be brought into service.

Software developed internally by the BNP Paribas Group that fulfils the criteria for capitalisation is capitalised at direct development cost, which includes external costs and the labour costs of employees directly attributable to the project.

Subsequent to initial recognition, property, plant and equipment and intangible assets are measured at cost less accumulated depreciation or amortisation and any impairment losses. The only exceptions are shares in civil property companies (SCIs) held in unit-linked insurance contract portfolios, which are measured at fair value on the balance sheet date, with changes in fair value taken to profit or loss.

The depreciable amount of property, plant and equipment and intangible assets is calculated after deducting the residual value of the asset. Only assets leased by the Group as the lessor under operating leases are presumed to have a residual value, as the useful life of property, plant and equipment and intangible assets used in operations is generally the same as their economic life.

Property, plant and equipment and intangible assets are depreciated or amortised using the straightline method over the useful life of the asset. Depreciation and amortisation expense is recognised in the profit and loss account under "Depreciation, amortisation and impairment of property, plant and equipment and intangible assets".

Where an asset consists of a number of components which may require replacement at regular intervals, or which have different uses or generate economic benefits at different rates, each component is recognised separately and depreciated using a method appropriate to that component. The BNP Paribas Group has adopted the component-based approach for property used in operations and for investment property.

The depreciation periods used for office property are as follows: 80 years or 60 years for the shell (for prime and other property respectively); 30 years for facades; 20 years for general and technical installations; and 10 years for fixtures and fittings.

Software is amortised, depending on its type, over periods of no more than 8 years in the case of infrastructure developments and 3 years or 5 years in the case of software developed primarily for the purpose of providing services to customers.

Software maintenance costs are expensed as incurred. However, expenditure that is regarded as upgrading the software or extending its useful life is included in the initial acquisition or production cost.

Depreciable property, plant and equipment and intangible assets are tested for impairment if there is an indication of potential impairment at the balance sheet date. Non-depreciable assets are tested for impairment at least annually, using the same method as for goodwill allocated to cash-generating units.



If there is an indication of impairment, the new recoverable amount of the asset is compared with the carrying amount. If the asset is found to be impaired, an impairment loss is recognised in the profit and loss account. This loss is reversed in the event of a change in the estimated recoverable amount or if there is no longer an indication of impairment. Impairment losses are taken to the profit and loss account in "Depreciation, amortisation and impairment of property, plant and equipment and intangible assets".

Gains and losses on disposals of property, plant and equipment and intangible assets used in operations are recognised in the profit and loss account in "Net gain on non-current assets".

Gains and losses on disposals of investment property are recognised in the profit and loss account in "Income from other activities" or "Expense on other activities".

#### 1.f LEASES

Group companies may either be the lessee or the lessor in a lease agreement.

#### 1.f.1 LESSOR ACCOUNTING

Leases contracted by the Group as lessor are categorised as either finance leases or operating leases.

#### • Finance leases

In a finance lease, the lessor transfers substantially all the risks and rewards of ownership of an asset to the lessee. It is treated as a loan made to the lessee to finance the purchase of the asset.

The present value of the lease payments, plus any residual value, is recognised as a receivable. The net income earned from the lease by the lessor is equal to the amount of interest on the loan, and is taken to the profit and loss account under "Interest income". The lease payments are spread over the lease term, and are allocated to reduction of the principal and to interest such that the net income reflects a constant rate of return on the net investment outstanding in the lease. The rate of interest used is the rate implicit in the lease.

Individual and portfolio impairments of lease receivables are determined using the same principles as applied to other loans and receivables.

#### Operating leases

An operating lease is a lease under which substantially all the risks and rewards of ownership of an asset are not transferred to the lessee.

The asset is recognised under property, plant and equipment in the lessor's balance sheet and depreciated on a straight-line basis over the its useful life. The depreciable amount excludes the residual value of the asset. The lease payments are taken to the profit and loss account in full on a straight-line basis over the lease term. Lease payments and depreciation expenses are taken to the profit and loss account under "Income from other activities" and "Expense on other activities".

#### 1.f.2 LESSEE ACCOUNTING

Leases contracted by the Group as lessee are categorised as either finance leases or operating leases.



#### Finance leases

A finance lease is treated as an acquisition of an asset by the lessee, financed by a loan. The leased asset is recognised in the balance sheet of the lessee at the lower of its fair value or the present value of the minimum lease payments calculated at the interest rate implicit in the lease. A matching liability, equal to the fair value of the leased asset or the present value of the minimum lease payments, is also recognised in the balance sheet of the lessee. The asset is depreciated using the same method as that applied to owned assets, after deducting the residual value from the amount initially recognised, over the useful life of the asset. If there is no reasonable certainty that the lessee will obtain ownership by the end of the lease term, the asset shall be fully depreciated over the shorter of the lease term and its useful life. The lease obligation is accounted for at amortised cost.

#### Operating leases

The asset is not recognised in the balance sheet of the lessee. Lease payments made under operating leases are taken to the profit and loss account of the lessee on a straight-line basis over the lease term.

#### 1.g Non-current assets held for sale and discontinued operations

Where the Group decides to sell non-current assets and it is highly probable that the sale will occur within 12 months, these assets are shown separately in the balance sheet, on the line "Non-current assets held for sale". Any liabilities associated with these assets are also shown separately in the balance sheet, on the line "Liabilities associated with non-current assets held for sale".

Once classified in this category, non-current assets and groups of assets and liabilities are measured at the lower of carrying amount or fair value less costs to sell.

Such assets are no longer depreciated. If an asset or group of assets and liabilities becomes impaired, an impairment loss is recognised in the profit and loss account. Impairment losses may be reversed.

Where a group of assets and liabilities held for sale represents a cash generating unit, it is categorised as a "discontinued operation". Discontinued operations include operations that are held for sale, operations that have been shut down, and subsidiaries acquired exclusively with a view to resell.

All gains and losses related to discontinued operations are shown separately in the profit and loss account, on the line "Post-tax gain/loss on discontinued operations and assets held for sale". This line includes the post-tax profits or losses of discontinued operations, the post-tax gain or loss arising from remeasurement at fair value less costs to sell, and the post-tax gain or loss on disposal of the operation.



#### 1.h EMPLOYEE BENEFITS

Employee benefits are classified in one of four categories:

- short-term benefits, such as salary, annual leave, incentive plans, profit-sharing and additional payments;
- long-term benefits, including compensated absences, long-service awards, and other types of cash-based deferred compensation;
- termination benefits;
- post-employment benefits, including top-up banking industry pensions and retirement bonuses in France and pension plans in other countries, some of which are operated through pension funds.

#### • Short-term benefits

The Group recognises an expense when it has used services rendered by employees in exchange for employee benefits.

#### • Long-term benefits

These are benefits, other than short-term benefits, post-employment benefits and termination benefits. This relates, in particular, to compensation deferred for more than 12 months and not linked to the BNP Paribas share price, which is accrued in the financial statements for the period in which it is earned.

The actuarial techniques used are similar to those used for defined-benefit post-employment benefits, except that the revaluation items are recognised in the profit and loss account and not in equity.

#### • Termination benefits

Termination benefits are employee benefits payable in exchange for the termination of an employee's contract as a result of either a decision by the Group to terminate a contract of employment before the legal retirement age, or a decision by an employee to accept voluntary redundancy in exchange for these benefits. Termination benefits due more than 12 months after the balance sheet date are discounted.

#### • Post-employment benefits

In accordance with IFRS, the BNP Paribas Group draws a distinction between defined-contribution plans and defined-benefit plans.

Defined-contribution plans do not give rise to an obligation for the Group and do not require a provision. The amount of the employer's contributions payable during the period is recognised as an expense.

Only defined-benefit schemes give rise to an obligation for the Group. This obligation must be measured and recognised as a liability by means of a provision.

The classification of plans into these two categories is based on the economic substance of the plan, which is reviewed to determine whether the Group has a legal or constructive obligation to pay the agreed benefits to employees.

Post-employment benefit obligations under defined-benefit plans are measured using actuarial techniques that take demographic and financial assumptions into account.



The net liability recognised with respect to post-employment benefit plans is the difference between the present value of the defined-benefit obligation and the fair value of any plan assets.

The present value of the defined-benefit obligation is measured on the basis of the actuarial assumptions applied by the Group, using the projected unit credit method. This method takes into account various parameters, specific to each country or Group entity, such as demographic assumptions, the probability that employees will leave before retirement age, salary inflation, a discount rate, and the general inflation rate.

When the value of the plan assets exceeds the amount of the obligation, an asset is recognised if it represents a future economic benefit for the Group in the form of a reduction in future contributions or a future partial refund of amounts paid into the plan.

The annual expense recognised in the profit and loss account under "Salaries and employee benefits", with respect to defined-benefit plans includes the current service cost (the rights vested by each employee during the period in return for service rendered), the net interests linked to the effect of discounting the net defined-benefit liability (asset), the past service cost arising from plan amendments or curtailments, and the effect of any plan settlements.

Remeasurements of the net defined-benefit liability (asset) are recognised in shareholders' equity and are never reclassified to profit or loss. They include actuarial gains and losses, the return on plan assets and any change in the effect of the asset ceiling (excluding amounts included in net interest on the defined-benefit liability or asset).

## 1.i SHARE-BASED PAYMENTS

Share-based payment transactions are payments based on shares issued by the Group, whether the transaction is settled in the form of equity or cash of which the amount is based on trends in the value of BNP Paribas shares.

IFRS 2 requires share-based payments granted after 7 November 2002 to be recognised as an expense. The amount recognised is the value of the share-based payment granted to the employee.

The Group grants employees stock subscription option plans and deferred share-based or share price-linked cash-settled compensation plans, and also offers them the possibility to purchase specially-issued BNP Paribas shares at a discount, on condition that they retain the shares for a specified period.

### · Stock option and share award plans

The expense related to stock option and share award plans is recognised over the vesting period, if the benefit is conditional upon the grantee's continued employment.

Stock options and share award expenses are recorded under salary and employee benefits expenses, with a corresponding adjustment to shareholders' equity. They are calculated on the basis of the overall plan value, determined at the date of grant by the Board of Directors.

In the absence of any market for these instruments, financial valuation models are used that take into account any performance conditions related to the BNP Paribas share price. The total expense of a plan is determined by multiplying the unit value per option or share awarded by the estimated number of options or shares awarded vested at the end of the vesting period, taking into account the conditions regarding the grantee's continued employment.

The only assumptions revised during the vesting period, and hence resulting in a remeasurement of the expense, are those relating to the probability that employees will leave the Group and those relating to performance conditions that are not linked to the price value of BNP Paribas shares.



## • Share price-linked cash-settled deferred compensation plans

The expense related to these plans is recognised in the year during which the employee rendered the corresponding services.

If the payment of share-based variable compensation is explicitly subject to the employee's continued presence at the vesting date, the services are presumed to have been rendered during the vesting period and the corresponding compensation expense is recognised on a pro rata basis over that period. The expense is recognised under salary and employee benefits expenses with a corresponding liability in the balance sheet. It is revised to take into account any non-fulfilment of the continued presence or performance conditions and the change in BNP Paribas share price.

If there is no continued presence condition, the expense is not deferred, but recognised immediately with a corresponding liability in the balance sheet. This is then revised on each reporting date until settlement to take into account any performance conditions and the change in the BNP Paribas share price.

### · Share subscriptions or purchases offered to employees under the company savings plan

Share subscriptions or purchases offered to employees under the company savings plan (*Plan d'Épargne Entreprise*) at lower-than-market rates over a specified period do not include a vesting period. However, employees are prohibited by law from selling shares acquired under this plan for a period of five years. This restriction is taken into account when measuring the benefit to the employees, which is reduced accordingly. Therefore, the benefit equals the difference, at the date the plan is announced to employees, between the fair value of the share (after allowing for the restriction on sale) and the acquisition price paid by the employee, multiplied by the number of shares acquired.

The cost of the mandatory five-year holding period is equivalent to the cost of a strategy involving the forward sale of shares subscribed at the time of the capital increase reserved for employees and the cash purchase of an equivalent number of BNP Paribas shares on the market, financed by a loan repaid at the end of a five-year period out of the proceeds from the forward sale transaction. The interest rate on the loan is the rate that would be applied to a five-year general purpose loan taken out by an individual with an average risk profile. The forward sale price for the shares is determined on the basis of market parameters.

## 1.j Provisions recorded under liabilities

Provisions recorded under liabilities (other than those relating to financial instruments, employee benefits and insurance contracts) mainly relate to restructuring, claims and litigation, fines and penalties, and tax risks.

A provision is recognised when it is probable that an outflow of resources embodying economic benefits will be required to settle an obligation arising from a past event, and a reliable estimate can be made of the amount of the obligation. The amount of such obligations is discounted, where the impact of discounting is material, in order to determine the amount of the provision.



#### 1.k CURRENT AND DEFERRED TAXES

The current income tax charge is determined on the basis of the tax laws and tax rates in force in each country in which the Group operates during the period in which the income is generated.

Deferred taxes are recognised when temporary differences arise between the carrying amount of an asset or liability in the balance sheet and its tax base.

Deferred tax liabilities are recognised for all taxable temporary differences other than:

- taxable temporary differences on initial recognition of goodwill;
- taxable temporary differences on investments in enterprises under the exclusive or joint control of the Group, where the Group is able to control the timing of the reversal of the temporary difference and it is probable that the temporary difference will not reverse in the foreseeable future.

Deferred tax assets are recognised for all deductible temporary differences and unused carryforwards of tax losses only to the extent that it is probable that the entity in question will generate future taxable profits against which these temporary differences and tax losses can be offset.

Deferred tax assets and liabilities are measured using the liability method, using the tax rate which is expected to apply to the period when the asset is realised or the liability is settled, based on tax rates and tax laws that have been or will have been enacted by the balance sheet date of that period. They are not discounted.

Deferred tax assets and liabilities are offset when they arise within the same tax group, they fall under the jurisdiction of a single tax authority, and there is a legal right to offset.

Current and deferred taxes are recognised as tax income or expenses in the profit and loss account, except for those relating to a transaction or an event directly recognised in shareholders' equity, which are also recognised in shareholders' equity.

When tax credits on revenues from receivables and securities are used to settle corporate income tax payable for the period, the tax credits are recognised on the same line as the income to which they relate. The corresponding tax expense continues to be carried in the profit and loss account under "Corporate income tax".

#### **1.1 CASH FLOW STATEMENT**

The cash and cash equivalents balance is composed of the net balance of cash accounts and accounts with central banks, and the net balance of interbank demand loans and deposits.

Changes in cash and cash equivalents related to operating activities reflect cash flows generated by the Group's operations, including cash flows related to investment property, held-to-maturity financial assets and negotiable certificates of deposit.

Changes in cash and cash equivalents related to investing activities reflect cash flows resulting from acquisitions and disposals of subsidiaries, associates or joint ventures included in the consolidated group, as well as acquisitions and disposals of property, plant and equipment excluding investment property and property held under operating leases.

Changes in cash and cash equivalents related to financing activities reflect the cash inflows and outflows resulting from transactions with shareholders, cash flows related to bonds and subordinated debt, and debt securities (excluding negotiable certificates of deposit).



## 1.m Use of estimates in the preparation of the financial statements

Preparation of the financial statements requires managers of core businesses and corporate functions to make assumptions and estimates that are reflected in the measurement of income and expense in the profit and loss account and of assets and liabilities in the balance sheet, and in the disclosure of information in the notes to the financial statements. This requires the managers in question to exercise their judgement and to make use of information available at the date of the preparation of the financial statements when making their estimates. The actual future results from operations where managers have made use of estimates may in reality differ significantly from those estimates, mainly according to market conditions. This may have a material effect on the financial statements.

## This applies in particular to:

- impairment losses recognised to cover credit risks inherent in banking intermediation activities;
- the use of internally-developed models to measure positions in financial instruments that are not quoted in active markets;
- calculations of the fair value of unquoted financial instruments classified in "Available-for-sale financial assets", "Financial assets at fair value through profit or loss" or "Financial liabilities at fair value through profit or loss", and more generally calculations of the fair value of financial instruments subject to a fair value disclosure requirement;
- whether a market is active or inactive for the purposes of using a valuation technique;
- impairment losses on variable-income financial assets classified as "Available-for-sale";
- impairment tests performed on intangible assets;
- the appropriateness of the designation of certain derivative instruments such as cash flow hedges, and the measurement of hedge effectiveness;
- estimates of the residual value of assets leased under finance leases or operating leases, and more generally of assets on which depreciation is charged net of their estimated residual value;
- the measurement of provisions for contingencies and charges.

This is also the case for assumptions applied to assess the sensitivity of each type of market risk and the sensitivity of valuations to non-observable parameters.



## 2. NOTES TO THE PROFIT AND LOSS ACCOUNT FOR THE YEAR ENDED 31 DECEMBER 2016

## 2.a NET INTEREST INCOME

The BNP Paribas Group includes in "Interest income" and "Interest expense" all income and expense from financial instruments measured at amortised cost (interest, fees/commissions, transaction costs), and from financial instruments measured at fair value that do not meet the definition of a derivative instrument. These amounts are calculated using the effective interest method. The change in fair value on financial instruments at fair value through profit or loss (excluding accrued interest) is recognised under "Net gain/loss on financial instruments at fair value through profit or loss".

Interest income and expense on derivatives accounted for as fair value hedges are included with the revenues generated by the hedged item. Similarly, interest income and expense arising from derivatives used to hedge transactions designated as at fair value through profit or loss is allocated to the same accounts as the interest income and expense relating to the underlying transactions.

	Yea	ar to 31 Dec. 20	16	Year to 31 Dec. 2015			
In millions of euros	Income	Expense	Net	Income	Expense	Net	
Customer items	24,635	(7,082)	17,553	25,204	(7,498)	17,706	
Deposits, loans and borrowings	23,412	(6,969)	16,443	23,998	(7,438)	16,560	
Repurchase agreements	29	(58)	(29)	38	(11)	27	
Finance leases	1,194	(55)	1,139	1,168	(49)	1,119	
Interbank items	1,483	(1,716)	(233)	1,368	(1,305)	63	
Deposits, loans and borrowings	1,459	(1,548)	(89)	1,310	(1,165)	145	
Repurchase agreements	24	(168)	(144)	58	(140)	(82)	
Debt securities issued		(1,662)	(1,662)		(1,805)	(1,805)	
Cash flow hedge instruments	3,893	(2,567)	1,326	4,249	(3,334)	915	
Interest rate portfolio hedge instruments	3,468	(3,356)	112	3,105	(3,409)	(304)	
Financial instruments at fair value through profit or loss	2,289	(2,135)	154	2,231	(1,477)	754	
Fixed-income securities	858		858	1,406		1,406	
Loans / borrowings	57	(418)	(361)	187	(348)	(161)	
Repurchase agreements	1,374	(1,513)	(139)	638	(778)	(140)	
Debt securities		(204)	(204)		(351)	(351)	
Available-for-sale financial assets	4,789		4,789	4,840		4,840	
Held-to-maturity financial assets	337		337	384		384	
Total interest income/(expense)	40,894	(18,518)	22,376	41,381	(18,828)	22,553	

Interest income on individually impaired loans amounted to EUR 600 million in the year ended 31 December 2016 compared with EUR 546 million in the year ended 31 December 2015.



#### **2.b COMMISSION INCOME AND EXPENSE**

Commission income and expense on financial instruments not measured at fair value through profit or loss amounted to EUR 2,592 million and EUR 282 million respectively in 2016, compared with income of EUR 2,975 million and expense of EUR 355 million in 2015.

Net commission income related to trust and similar activities through which the Group holds or invests assets on behalf of clients, trusts, pension and personal risk funds or other institutions amounted to EUR 2,482 million in 2016, compared with EUR 2,539 million in 2015.

#### **2.c** NET GAIN ON FINANCIAL INSTRUMENTS AT FAIR VALUE THROUGH PROFIT OR LOSS

Net gain on financial instruments at fair value through profit or loss includes all profit and loss items (including dividends) relating to financial instruments managed in the trading book and financial instruments that the Group has designated as at fair value through profit or loss under the fair value option, other than interest income and expense which are recognised in "Net interest income" (note 2.a).

Gains and losses on financial instruments designated as at fair value through profit or loss are mainly related to instruments whose changes in value may be compensated by changes in the value of economic hedging trading book instruments.

In millions of euros	Year to 31 Dec. 2016	Year to 31 Dec. 2015
Trading book	6,406	2,622
Interest rate and credit instruments	1,186	1,637
Equity financial instruments	1,096	3,416
Foreign exchange financial instruments	3,166	(1,676)
Other derivatives	991	(782)
Repurchase agreements	(33)	27
Financial instruments designated as at fair value through profit or loss	(177)	3,352
of which debt remeasurement effect arising from BNP Paribas Group issuer risk (note 4.d)	25	266
Impact of hedge accounting	(40)	80
Fair value hedging derivatives	(319)	609
Hedged items in fair value hedge	279	(529)
Total	6,189	6,054

Net gains on the trading book in 2016 and 2015 include a non-material amount related to the ineffective portion of cash flow hedges.



## 2.d NET GAIN ON AVAILABLE-FOR-SALE FINANCIAL ASSETS AND OTHER FINANCIAL ASSETS NOT MEASURED AT FAIR VALUE

In millions of euros	Year to 31 Dec. 2016	Year to 31 Dec. 2015
Loans and receivables, fixed-income securities (1)	843	510
Disposal gains and losses	843	510
Equities and other variable-income securities	1,368	975
Dividend income	611	580
Additions to impairment provisions	(376)	(333)
Net disposal gains	1,133	728
Total	2,211	1,485

<sup>(1)</sup> Interest income from fixed-income financial instruments is included in "Net interest income" (note 2.a), and impairment losses related to potential issuer default are included in "Cost of risk" (note 2.g).

After the impact of insurance policyholders' surplus reserve, unrealised gains and losses previously recorded under "Changes in assets and liabilities recognised directly in shareholders' equity" and included in the pre-tax income, amount to a gain of EUR 1,373 million for the year ended 31 December 2016 compared with a net gain of EUR 635 million for the year ended 31 December 2015.

The application of the automatic impairment criteria and qualitative analysis led to a first impairment of variable-income securities, for the following amounts:

- EUR 106 million linked to a decline in price of more than 50% of the acquisition price (EUR 40 million in 2015),
- EUR 45 million linked to the observation of an unrealised loss over two consecutive years (EUR 39 million in 2015),
- No impairment linked to the observation of an unrealised loss of at least an average of 30% over one year (EUR 9 million in 2015),
- EUR 85 million linked to an additional qualitative analysis (EUR 28 million in 2015).

## 2.e NET INCOME FROM OTHER ACTIVITIES

	Year	r to 31 Dec. 20	116	Year to 31 Dec. 2015			
In millions of euros	Income	Expense	Net	Income	Expense	Net	
Net income from insurance activities	26,545	(22,782)	3,763	29,184	(25,435)	3,749	
Net income from investment property	97	(47)	50	74	(60)	14	
Net income from assets held under operating leases	7,564	(6,207)	1,357	6,249	(5,019)	1,230	
Net income from property development activities	806	(632)	174	1,031	(834)	197	
Other net income	1,520	(1,431)	89	1,751	(1,710)	41	
Total net income from other activities	36,532	(31,099)	5,433	38,289	(33,058)	5,231	



#### Net income from insurance activities

In millions of euros	Year to 31 Dec. 2016	Year to 31 Dec. 2015
Gross premiums written	22,599	23,633
Policy benefit expenses	(14,738)	(14,763)
Changes in technical reserves	(4,828)	(7,024)
Change in value of admissible investments related to unit-linked policies	979	2,143
Reinsurance ceded	(335)	(320)
Other net income	86	80
Total net income from insurance activities	3,763	3,749

"Policy benefit expenses" include expenses arising from surrenders, maturities and claims relating to insurance contracts. "Changes in technical reserves" reflect changes in the value of financial contracts, in particular unit-linked policies. Interest paid on such contracts is recognised in interest expense related to customer items.

#### **2.f OTHER OPERATING EXPENSES**

In millions of euros	Year to 31 Dec. 2016	Year to 31 Dec. 2015
External services and other operating expenses	(9,581)	(9,950)
Taxes <sup>(1)</sup>	(1,698)	(1,589)
Total other operating expenses	(11,279)	(11,539)

<sup>(1)</sup>Taxes notably include the contribution to the Single Resolution Fund which amounts to EUR 508 million in 2016 compared with EUR 336 million in 2015.



## 2.g COST OF RISK

"Cost of risk" represents the net amount of impairment losses recognised in respect to credit risks inherent in the Group's banking intermediation activities, plus any impairment losses in the cases of known counterparty risks on over-the-counter financial instruments.

## · Cost of risk for the period

In millions of euros	Year to 31 Dec. 2016	Year to 31 Dec. 2015
Net allowances to impairment	(3,304)	(3,739)
Recoveries on loans and receivables previously written off	545	589
Irrecoverable loans and receivables not covered by impairment provisions	(503)	(647)
Total cost of risk for the period	(3,262)	(3,797)

## Cost of risk for the period by asset type

In millions of euros	Year to 31 Dec. 2016	Year to 31 Dec. 2015
Loans and receivables due from credit institutions	44	(10)
Loans and receivables due from customers	(3,199)	(3,639)
Available-for-sale financial assets	(8)	(18)
Financial instruments of trading activities	(3)	(16)
Other assets	(5)	(17)
Commitments given and other items	(91)	(97)
Total cost of risk for the period	(3,262)	(3,797)
Cost of risk on a specific basis	(3,682)	(3,961)
Cost of risk on a collective basis	420	164



## • Credit risk impairment

Impairment variance during the period

In millions of euros	Year to 31 Dec. 2016	Year to 31 Dec. 2015
Total impairment at beginning of year	27,676	27,945
Net allowance to impairment	3,304	3,739
Impairment provisions used	(2,648)	(4,342)
Effect of exchange rate movements and other items	143	334
Total impairment at end of year	28,475	27,676

## Impairment by asset type

In millions of euros	31 December 2016	31 December 2015
Impairment of assets		
Loans and receivables due from credit institutions (note 4.f)	188	241
Loans and receivables due from customers (note 4.g)	27,045	26,194
Financial instruments of trading activities	112	141
Available-for-sale financial assets (note 4.c)	78	75
Other assets	54	50
Total impairment of financial assets	27,477	26,701
of which specific impairment	24,335	23,200
of which collective provisions	3,142	3,501
Provisions recognised as liabilities		
Provisions for commitments given		
- to credit institutions	7	16
- to customers	477	422
Other specific provisions	514	537
Total provisions recognised for credit commitments (note 4.q)	998	975
of which specific impairment for commitments given	378	317
of which collective provisions	106	120
Total impairment and provisions	28,475	27,676



## 2.h Costs related to the comprehensive settlement with US authorities

On 30 June 2014, the Group has come to a comprehensive settlement of the pending investigation relating to US dollar transactions involving parties subject to US sanctions, including agreements with the U.S. Department of Justice, the U.S. Attorney's Office for the Southern District of New York, the New York County District Attorney's Office, the Board of Governors of the U.S. Federal Reserve System (FED), the New York State Department of Financial Services (DFS), and the US Department of the Treasury's Office of Foreign Assets Control (OFAC).

The settlement includes guilty pleas entered into by BNP Paribas SA in relation to violations of certain US laws and regulations regarding economic sanctions against certain countries and related recordkeeping. BNP Paribas also agrees to pay a total of USD 8.97 billion (EUR 6.55 billion). Beyond what had already been provisioned as at 31 December 2013 (EUR 0.8 billion), this resulted in an exceptional charge of EUR 5.75 billion recorded in the second quarter of 2014. An uncertainty remains regarding the fiscal rule that will apply eventually to the different Group entities involved in the settlement. BNP Paribas has also accepted a temporary suspension of one year, starting 1 January 2015, of the USD direct clearing focused mainly on the Oil & Gas Energy & Commodity Finance business line in certain locations.

In 2014, the Group recorded a EUR 250 million provision for implementation costs related to the remediation plan agreed upon with US authorities, bringing the total costs related to the comprehensive settlement to EUR 6 billion for the year ended 31 December 2014.

In 2015, the Group reassessed the costs related to the remediation plan and recognised an additional allowance of EUR 100 million.

## 2.i CORPORATE INCOME TAX

<b>.</b>	Year to 31	Dec. 2016	Year to 31 Dec. 2015		
Reconciliation of the effective tax expense to the theoretical tax expense at standard tax rate in France	in millions of euros	tax rate	in millions of euros	tax rate	
Corporate income tax expense on pre-tax income at standard tax rate in France (1)	(3,704)	34.4%	(4,098)	38.0%	
Impact of differently taxed foreign profits	232	-2.2%	450	-4.2%	
Impact of dividends and securities disposals taxed at reduced rate	278	-2.5%	334	-3.1%	
Tax impact of the non-deductibility of bank levies (2)	(187)	1.7%	(150)	1.4%	
Tax impact of previously unrecognised deferred taxes (tax losses and temporary differences)	268	-2.4%	7	-0.1%	
Tax impact of using tax losses for which no deferred tax asset was previously recognised	9	-0.1%	30	-0.3%	
Other items	9	-0.1%	92	-0.8%	
Corporate income tax expense	(3,095)	28.8%	(3,335)	30.9%	
of which					
Current tax expense for the year to 31 December	(2,366)		(2,428)		
Deferred tax expense for the year to 31 December (note 4.k)	(729)		(907)		

<sup>(1)</sup> Restated for the share of profits in equity-method entities and goodwill impairment.

<sup>(2)</sup> Bank levies are related to the contribution to the Single Resolution Fund and non-deductible systemic bank levies.



## 3. SEGMENT INFORMATION

The Group is composed of two operating divisions:

- Retail Banking and Services, which covers Domestic Markets and International Financial Services. Domestic Markets include retail banking networks in France (FRB), Italy (BNL banca commerciale), Belgium (BRB), and Luxembourg (LRB), as well as certain specialised retail banking divisions (Personal Investors, Leasing Solutions and Arval). International Financial Services is composed of all BNP Paribas Group retail banking businesses out of the Eurozone, split between Europe Mediterranean and BancWest in the United States, as well as Personal Finance and the Insurance and Wealth and Asset Management activities (Wealth Management, Investment Partners and Real Estate);
- Corporate and Institutional Banking (CIB), which includes Corporate Banking (Europe, Middle East, Africa, Asia, Americas, and Corporate Finance activities), Global Markets (Fixed Income, Currency and Commodities, as well as Equity and Prime Services), and Securities Services to management companies, financial institutions and other corporations.

Other activities mainly include Principal Investments, activities related to the Group's central treasury function, some costs related to cross-business projects, the residential mortgage lending business of Personal Finance (a significant part of which is managed in run-off), and certain investments.

They also include non-recurring items resulting from applying the rules on business combinations. In order to provide consistent and relevant economic information for each core business, the impact of amortising fair value adjustments recognised in the net equity of entities acquired and restructuring costs incurred in respect to the integration of entities, have been allocated to the "Other Activities" segment. The same applies to transformation costs relating to the Group's cross-business savings programmes.

Inter-segment transactions are conducted at arm's length. The segment information presented comprises agreed inter-segment transfer prices.

The capital allocation is carried out on the basis of risk exposure, taking into account various conventions relating primarily to the capital requirement of the business as derived from the risk-weighted asset calculations required under capital adequacy rules. Normalised equity income by segment is determined by attributing to each segment the income of its allocated equity. The equity allocation to segments is based on 11% of weighted assets. The breakdown of balance sheet by core business follows the same rules as the breakdown of the profit or loss by core business.

So as to be comparable with 2016, the segment information for 2015 has been restated of the following main effects as if these had occurred from 1 January 2015:

- 1. The capital allocated to each business line is now based on 11% of risk-weighted assets, compared to 9% previously. Furthermore, the capital allocated to the Insurance business is henceforth based on Solvency 2 standards.
- 2. Subordination costs of Additional Tier 1 and Tier 2 debt issued by the Group have been charged to the divisions and business lines. The Group has also reviewed the way it charges and remunerates liquidity between the Corporate Centre and the business lines. The allocation practices for revenues and operating expenses of Treasury activities within CIB have been adapted to take into account the new regulations on liquidity.
- 3. The contribution to the Single Resolution Fund, the reduction of the French systemic tax and the new contributions to the deposit guarantee funds of BNL bc and Luxembourg Retail Banking had been temporarily booked in the operating expenses of the Corporate Centre. These items have been allocated to the divisions and business lines.
- 4. Some limited internal transfers of activities and results have been made, the main one being the transfer of Cortal Consors France from Other Domestic Markets Activities (Personal Investors) to French Retail Banking.



These changes do not affect the Group income but only its analytical breakdown.

## Income by business segment

			Year to 31	Dec. 2016					Yea	er to 31 Dec.	2015		
In millions of euros	Revenues	Operating expenses	Cost of risk	Operating income	Non- operating items	Pre-tax income	Revenues	Operating expenses	Cost of risk	Exception- al costs <sup>(2)</sup>	Operating income	Non- operating items	Pre-tax income
Retail Banking & Services													
Domestic Markets													
French Retail Banking (1)	6,113	(4,525)	(341)	1,247	2	1,249	6,274	(4,508)	(341)		1,425	3	1,428
BNL banca commerciale (1)	2,895	(1,846)	(959)	90		90	3,073	(1,868)	(1,248)		(42)	(1)	(44)
Belgian Retail Banking (1)	3,490	(2,484)	(95)	912	6	918	3,392	(2,370)	(86)		936	(9)	928
Other Domestic Markets activities (1)	2,671	(1,481)	(115)	1,076	47	1,123	2,487	(1,380)	(136)		970	22	993
International Financial Services													
Personal Finance	4,679	(2,298)	(979)	1,401	40	1,442	4,661	(2,315)	(1,176)		1,170	74	1,244
International Retail Banking													
Europe-Mediterranean (1)	2,505	(1,699)	(437)	369	197	566	2,507	(1,701)	(466)		339	174	513
BancWest (1)	2,937	(2,006)	(85)	846	16	862	2,795	(1,853)	(50)		892	31	923
Insurance	2,382	(1,201)	2	1,183	186	1,369	2,320	(1,156)	(5)		1,158	171	1,329
Wealth and Asset Management	2,977	(2,341)	3	639	46	685	3,012	(2,308)	(25)		679	46	725
Corporate & Institutional Banking													
Corporate Banking	3,994	(2,451)	(292)	1,251	13	1,265	4,007	(2,470)	(138)		1,398	159	1,558
Global Markets	5,650	(4,355)	72	1,367	5	1,372	5,710	(4,504)	(80)		1,125	2	1,127
Securities Services	1,824	(1,503)	3	324	1	325	1,790	(1,483)	6		312	(1)	312
Other Activities	1,294	(1,189)	(39)	66	(121)	(55)	910	(1,336)	(51)	(100)	(577)	(79)	(656)
Total Group	43,411	(29,378)	(3,262)	10,771	439	11,210	42,938	(29,254)	(3,797)	(100)	9,787	592	10,379

<sup>(1)</sup> French Retail Banking, BNL banca commerciale, Belgian Retail Banking, Luxembourg Retail Banking, Europe-Mediterranean and BancWest after the reallocation within Wealth and Asset Management of one-third of the Wealth Management activities in France, Italy, Belgium, Luxembourg, Turkey and the United States.
(2) Costs related to the comprehensive settlement with US authorities.



## Assets and liabilities by business segment

	31 Decem	nber 2016	31 December 2015			
In millions of euros	Asset	Liability	Asset	Liability		
Retail Banking & Services						
Domestic Markets	428,209	450,921	409,243	409,515		
French Retail Banking	174,374	183,049	158,579	165,318		
BNL banca commerciale	75,694	67,122	73,850	55,169		
Belgian Retail Banking	129,417	152,880	126,383	144,818		
Other Domestic Markets activities	48,724	47,870	50,431	44,210		
International Financial Services	449,480	413,948	420,915	390,116		
Personal Finance	65,128	14,542	57,784	14,090		
International Retail Banking	145,026	133,420	133,956	122,659		
Europe-Mediterranean	52,166	47,172	51,674	45,735		
BancWest	92,860	86,248	82,282	76,924		
Insurance	222,742	216,029	211,172	205,092		
Wealth and Asset Management	16,584	49,957	18,003	48,275		
Corporate and Institutional Banking	1,121,096	1,068,811	1,084,212	1,027,433		
Other Activities	78,174	143,279	79,823	167,129		
Total Group	2,076,959	2,076,959	1,994,193	1,994,193		

Information by business segment relating to goodwill is presented in note 4.0 Goodwill.

## • Information by geographic area

The geographic split of segment results, assets and liabilities is based on the region in which they are recognised for accounting purposes, adjusted as per the managerial origin of the business activity. It does not necessarily reflect the counterparty's nationality or the location of operational businesses.

- Revenues by geographic area

In millions of euros	Year to 31 Dec. 2016	Year to 31 Dec. 2015
Europe	31,712	31,484
North America	5,167	5,067
Asia & Pacific	3,075	3,223
Others	3,457	3,164
Total Group	43,411	42,938

- Assets and liabilities, in contribution to the consolidated accounts, by geographic area

In millions of euros	31 December 2016	31 December 2015
Europe	1,676,686	1,565,574
North America	189,186	231,988
Asia & Pacific	155,342	143,390
Others	55,745	53,241
Total Group	2,076,959	1,994,193



## 4. NOTES TO THE BALANCE SHEET AT 31 DECEMBER 2016

## 4.a FINANCIAL ASSETS, FINANCIAL LIABILITIES AND DERIVATIVES AT FAIR VALUE THROUGH PROFIT OR LOSS

## FINANCIAL ASSETS AND LIABILITIES AT FAIR VALUE THROUGH PROFIT OR LOSS

Financial assets and financial liabilities at fair value through profit or loss consist of held-for-trading transactions - including derivatives - and certain assets and liabilities designated by the Group as at fair value through profit or loss at the time of acquisition or issuance.

	31 Decen	nber 2016	31 December 2015			
In millions of euros	Trading book	Instruments designated as at fair value through profit or loss	Trading book	Instruments designated as at fair value through profit or loss		
Securities portfolio	123,679	87,583	133,500	83,043		
Loans and repurchase agreements	152,242	61	131,783	33		
FINANCIAL ASSETS AT FAIR VALUE THROUGH PROFIT OR LOSS	275,921	87,644	265,283	83,076		
Securities portfolio	70,326		82,544			
Borrowings and repurchase agreements	183,206	3,017	156,771	2,384		
Debt securities (note 4.i)		47,710		46,330		
Subordinated debt (note 4.i)		1,012		1,382		
Debt representative of shares of consolidated funds held by third parties		2,337		3,022		
FINANCIAL LIABILITIES AT FAIR VALUE THROUGH PROFIT OR LOSS	253,532	54,076	239,315	53,118		

Detail of these assets and liabilities is provided in note 4.d.

FINANCIAL INSTRUMENTS DESIGNATED AS AT FAIR VALUE THROUGH PROFIT OR LOSS

## • Financial assets designated as at fair value through profit or loss

Assets designated by the Group as at fair value through profit or loss mainly include admissible investments related to unit-linked insurance policies and the insurance general fund, and to a lesser extent, assets with embedded derivatives that have not been separated from the host contract.

Admissible investments related to unit-linked insurance policies include securities issued by the Group's consolidated entities, which are not eliminated upon consolidation in order to keep the figures shown in respect of the assets invested under these contracts at the same level as the technical reserves set aside in respect of the corresponding policyholder liabilities. The fixed-income securities (certificates and Euro Medium Term Notes) not eliminated upon consolidation amounted to EUR 785 million at 31 December 2016 compared with EUR 588 million at 31 December 2015, and variable-income securities (shares mainly issued by BNP Paribas SA) amounted to EUR 62 million at 31 December 2016 compared with EUR 89 million at 31 December 2015. Eliminating these securities would not have a material impact on the financial statements for the period.



## Financial liabilities designated as at fair value through profit or loss

Financial liabilities at fair value through profit or loss mainly consist of debt securities in issue, originated and structured on behalf of customers, where the risk exposure is managed in combination with the hedging strategy. These types of debt securities in issue contain significant embedded derivatives, whose changes in value may be compensated by changes in the value of economic hedging derivatives.

The redemption value of debt issued and designated as at fair value through profit or loss at 31 December 2016 was EUR 52,358 million (EUR 51,325 million at 31 December 2015).

#### DERIVATIVE FINANCIAL INSTRUMENTS

The majority of derivative financial instruments held for trading are related to transactions initiated for trading purposes. They may result from market-making or arbitrage activities. BNP Paribas actively trades in derivatives. Transactions include trades in "ordinary" instruments such as credit default swaps, and structured transactions with complex risk profiles tailored to meet the needs of its customers. The net position is in all cases subject to limits.

Some derivative instruments are also contracted to hedge financial assets or financial liabilities for which the Group has not documented a hedging relationship, or which do not qualify for hedge accounting under IFRS. This applies in particular to credit derivative transactions which are primarily contracted to protect the Group's loan book.

	31 Decem	nber 2016	31 December 2015		
In millions of euros	Positive market value	Negative market value	Positive market value	Negative market value	
Interest rate derivatives	165,979	153,811	203,605	187,177	
Foreign exchange derivatives	112,761	109,490	79,844	78,135	
Credit derivatives	10,754	9,886	14,738	14,213	
Equity derivatives	33,146	40,702	31,077	40,242	
Other derivatives	5,522	4,851	7,360	6,061	
Derivative financial instruments	328,162	318,740	336,624	325,828	

The table below shows the total notional amount of trading derivatives. The notional amounts of derivative instruments are merely an indication of the volume of the Group's activities in financial instruments markets, and do not reflect the market risks associated with such instruments.

		31 Deceml	ber 2016			31 Decem	ber 2015	
In millions of euros	Exchange- traded	Over-the- counter, cleared through central clearing houses	Over-the- counter	Total	Exchange- traded	Over-the- counter, cleared through central clearing houses	Over-the- counter	Total
Interest rate derivatives	891,549	10,106,567	5,565,534	16,563,650	1,129,822	12,127,765	7,120,229	20,377,816
Foreign exchange derivatives	1,024	43,241	4,995,579	5,039,844	1,647	57,466	4,498,135	4,557,248
Credit derivatives		249,262	727,007	976,269		155,129	968,859	1,123,988
Equity derivatives	955,415	5,707	664,689	1,625,811	799,075	9,250	651,221	1,459,546
Other derivatives	95,365	33,769	57,128	186,262	100,915	12,336	30,268	143,519
<b>Derivative financial instruments</b>	1,943,353	10,438,546	12,009,937	24,391,836	2,031,459	12,361,946	13,268,712	27,662,117

Cross currency swaps, previously included in interest rate derivatives, are now included in foreign exchange derivatives.



## 4.b DERIVATIVES USED FOR HEDGING PURPOSES

The table below shows the fair value of derivatives used for hedging purposes.

	31 Decen	nber 2016	31 December 2015			
In millions of euros	Positive fair value	Negative fair value	Positive fair value	Negative fair value		
Fair value hedges	15,301	18,405	15,071	17,905		
Interest rate derivatives	14,819	18,192	14,949	17,874		
Foreign exchange derivatives	482	213	122	31		
Cash flow hedges	2,789	1,220	2,888	3,162		
Interest rate derivatives	2,402	729	2,756	1,229		
Foreign exchange derivatives	313	491	119	1,929		
Other derivatives	74		13	4		
Net foreign investment hedges	43	1	104	1		
Foreign exchange derivatives	43	1	104	1		
Derivatives used for hedging purposes	18,133	19,626	18,063	21,068		

The total notional amount of derivatives used for hedging purposes stood at EUR 949,767 million at 31 December 2016, compared with EUR 993,828 million at 31 December 2015.

## 4.c AVAILABLE-FOR-SALE FINANCIAL ASSETS

	3	1 December 20	16	31 December 2015				
In millions of euros	Net	of which impairment	of which changes in value taken directly to equity	Net	of which impairment	of which changes in value taken directly to equity		
Fixed-income securities	248,072	(78)	13,784	239,899	(75)	13,554		
Treasury bills and government bonds	138,298	(1)	8,561	131,269	(4)	8,559		
Other fixed-income securities	109,774	(77)	5,223	108,630	(71)	4,995		
Equities and other variable-income securities	19,487	(3,192)	4,216	19,034	(3,090)	) 4,238		
Listed securities	5,950	(823)	1,591	5,595	(836)	1,583		
Unlisted securities	13,537	(2,369)	2,625	13,439	(2,254)	2,655		
Total available-for-sale financial assets	267,559	(3,270)	18,000	258,933	(3,165)	17,792		

The gross amount of impaired fixed-income securities is EUR 99 million at 31 December 2016 (EUR 131 million at 31 December 2015).

The Visa Europe shares, included in the unlisted variable-income securities as at 31 December 2015 for EUR 430 million, were sold in accordance with the terms of the agreement with Visa Inc. A net disposal gain of EUR 597 million before tax was recognised in the profit and loss account in 2016.



Changes in value taken directly to equity are detailed as follows:

	31	December 2016		31	December 2015	
In millions of euros	Fixed- income securities	Equities and other variable-income securities	Total	Fixed- income securities	Equities and other variable-income securities	Total
Non-hedged changes in value of securities, recognised in "Available-for-sale financial assets"	13,784	4,216	18,000	13,554	4,238	17,792
Deferred tax linked to these changes in value	(4,504)	(948)	(5,452)	(4,548)	(856)	(5,404)
Insurance policyholders' surplus reserve from insurance entities, after deferred tax	(7,587)	(1,315)	(8,902)	(6,960)	(1,119)	(8,079)
Group share of changes in value of available-for-sale securities owned by equity-method entities, after deferred tax and insurance policyholders' surplus reserve	807	99	906	889	92	981
Unamortised changes in value of available-for-sale securities reclassified as loans and receivables	(16)		(16)	(39)		(39)
Other variations	(53)	(2)	(55)	(55)	(7)	(62)
Changes in value of assets taken directly to equity under the heading "Financial assets available for sale and reclassified as loans and receivables"	2,431	2,050	4,481	2,841	2,348	5,189
Attributable to equity shareholders	2,339	2,033	4,372	2,735	2,331	5,066
Attributable to minority interests	92	17	109	106	17	123

Maturity schedule of available-for-sale fixed-income securities by contractual maturity:

In millions of euros, at 31 December 2016	< 1 month	1 to 3 months	3 months to 1 year	1 to 5 years	More than 5 years	TOTAL
Fixed-income securities	6,936	8,020	19,056	77,884	136,176	248,072
In millions of euros, at 31 December 2015	< 1 month	1 to 3 months	3 months to 1 year	1 to 5 years	More than 5 years	TOTAL



#### **4.d** MEASUREMENT OF THE FAIR VALUE OF FINANCIAL INSTRUMENTS

## **VALUATION PROCESS**

BNP Paribas has retained the fundamental principle that it should have a unique and integrated processing chain for producing and controlling the valuations of financial instruments that are used for the purpose of daily risk management and financial reporting. All these processes are based on a common economic valuation which is a core component of business decisions and risk management strategies.

Economic value is composed of mid-market value, to which add valuation adjustments.

Mid-market value is derived from external data or valuation techniques that maximise the use of observable and market-based data. Mid-market value is a theoretical additive value which does not take account of i) the direction of the transaction or its impact on the existing risks in the portfolio, ii) the nature of the counterparties, and iii) the aversion of a market participant to particular risks inherent in the instrument, the market in which it is traded, or the risk management strategy.

Valuation adjustments take into account valuation uncertainty and include market and credit risk premiums to reflect costs that could be incurred in case of an exit transaction in the principal market. When valuation techniques are used for the purpose of deriving fair value, funding assumptions related to the future expected cash flows are an integral part of the mid-market valuation, notably through the use of appropriate discount rates. These assumptions reflect what the Bank anticipates as being the effective funding conditions of the instrument that a market participant would consider. This notably takes into account the existence and terms of any collateral agreement. In particular, for non- or imperfectly collateralized derivative instruments, they include an explicit adjustment to the interbank interest rate (Funding Valuation Adjustment - FVA).

Fair value generally equals the economic value, subject to limited adjustments, such as own credit adjustments, which are specifically required by IFRS standards.

The main valuation adjustments are presented in the section below.

### **VALUATION ADJUSTMENTS**

Valuation adjustments retained by BNP Paribas for determining fair values are as follows:

Bid/offer adjustments: the bid/offer range reflects the additional exit cost for a price taker and symmetrically the compensation sought by dealers to bear the risk of holding the position or closing it out by accepting another dealer's price.

BNP Paribas assumes that the best estimate of an exit price is the bid or offer price, unless there is evidence that another point in the bid/offer range would provide a more representative exit price.

Input uncertainty adjustments: when the observation of prices or data inputs required by valuation techniques is difficult or irregular, an uncertainty exists on the exit price. There are several ways to gauge the degree of uncertainty on the exit price such as measuring the dispersion of the available price indications or estimating the possible ranges of the inputs to a valuation technique.

**Model uncertainty adjustments**: these relate to situations where valuation uncertainty is due to the valuation technique used, even though observable inputs might be available. This situation arises when the risks inherent in the instruments are different from those available in the observable data, and therefore the valuation technique involves assumptions that cannot be easily corroborated.



**Credit valuation adjustment (CVA)**: the CVA adjustment applies to valuations and market quotations whereby the credit worthiness of the counterparty is not reflected. It aims to account for the possibility that the counterparty may default and that BNP Paribas may not receive the full fair value of the transactions.

In determining the cost of exiting or transferring counterparty risk exposures, the relevant market is deemed to be an inter-dealer market. However, the determination of CVA remains judgemental due to i) the possible absence or lack of price discovery in the inter-dealer market, ii) the influence of the regulatory landscape relating to counterparty risk on the market participants' pricing behaviour and iii) the absence of a dominant business model for managing counterparty risk.

The CVA model is grounded on the same exposures as those used for regulatory purposes. The model attempts to estimate the cost of an optimal risk management strategy based on i) implicit incentives and constraints inherent in the regulations in force and their evolutions, ii) market perception of the probability of default and iii) default parameters used for regulatory purposes.

Own-credit valuation adjustment for debts (OCA) and for derivatives (debit valuation adjustment - DVA): OCA and DVA are adjustments reflecting the effect of credit worthiness of BNP Paribas, on respectively the value of debt securities designated as at fair value through profit or loss and derivatives. Both adjustments are based on the expected future liability profiles of such instruments. The own credit worthiness is inferred from the market-based observation of the relevant bond issuance levels. The DVA adjustment is determined after taking into account the Funding Valuation Adjustment (FVA).

Thus, the carrying value of debt securities designated as at fair value though profit or loss is increased by EUR 391 million as at 31 December 2016, compared with an increase in value of EUR 416 million as at 31 December 2015, i.e. a EUR 25 million variation recognised in net gain on financial instruments at fair value through profit or loss (note 2.c).

## INSTRUMENT CLASSES AND CLASSIFICATION WITHIN THE FAIR VALUE HIERARCHY FOR ASSETS AND LIABILITIES MEASURED AT FAIR VALUE

As explained in the summary of significant accounting policies (note 1.c.10), financial instruments measured at fair value are categorised into a fair value hierarchy consisting of three levels.

The disaggregation of assets and liabilities into risk classes is meant to provide further insight into the nature of the instruments:

- Securitised exposures are further broken down by collateral type.
- For derivatives, fair values are broken down by dominant risk factor, namely interest rate, foreign exchange, credit and equity. Derivatives used for hedging purposes are mainly interest rate derivatives.



						31 De	cember 2016						
		Trading	book		Instruments d	esignated as or lo		rough profit		Available-for-sale financial assets			
In millions of euros	Level 1	Level 2	Level 3	Total	Level 1	Level 2	Level 3	Total	Level 1	Level 2	Level 3	Total	
Securities portfolio	101,261	21,251	1,167	123,679	69,800	13,849	3,934	87,583	214,489	44,790	8,280	267,559	
Treasury bills and government bonds	45,488	4,283		49,771	867			867	130,806	7,492		138,298	
Asset Backed Securities (1)	-	8,748	618	9,366	-	7	-	7	-	4,588	72	4,660	
CDOs / CLOs (2)		1,391	613	2,004		7		7		56		56	
Other Asset Backed Securities		7,357	5	7,362				-		4,532	72	4,604	
Other fixed-income securities	9,695	7,702	169	17,566	1,392	5,809	110	7,311	75,420	28,783	911	105,114	
Equities and other variable-income securities	46,078	518	380	46,976	67,541	8,033	3,824	79,398	8,263	3,927	7,297	19,487	
Loans and repurchase agreements	-	151,511	731	152,242		61	-	61					
Loans		525		525		61		61					
Repurchase agreements		150,986	731	151,717				-					
FINANCIAL ASSETS AT FAIR VALUE THROUGH PROFIT OR LOSS AND AVAILABLE-FOR-SALE FINANCIAL ASSETS	101,261	172,762	1,898	275,921	69,800	13,910	3,934	87,644	214,489	44,790	8,280	267,559	
Securities portfolio	67,167	2,862	297	70,326			-	-					
Treasury bills and government bonds	50,320	383		50,703				-					
Other fixed-income securities	6,752	2,457	297	9,506				-					
Equities and other variable-income securities	10,095	22		10,117				-					
Borrowings and repurchase agreements	-	181,808	1,398	183,206		2,557	460	3,017					
Borrowings		4,190		4,190		2,557	460	3,017					
Repurchase agreements		177,618	1,398	179,016				-					
Debt securities (note 4.i)		-		-		34,964	12,746	47,710					
Subordinated debt (note 4.i)	-	-				1,012	-	1,012					
Debt representative of shares of consolidated funds held by third parties	-	-	-		1,719	618	-	2,337					
FINANCIAL LIABILITIES AT FAIR VALUE THROUGH PROFIT OR LOSS	67,167	184,670	1,695	253,532	1,719	39,151	13,206	54,076					

						31 De	cember 2015					
		Trading	book		Instruments designated as at fair value through profit or loss			Available-for-sale financial assets				
In millions of euros	Level 1	Level 2	Level 3	Total	Level 1	Level 2	Level 3	Total	Level 1	Level 2	Level 3	Total
Securities portfolio	102,232	29,517	1,751	133,500	67,177	12,123	3,743	83,043	204,988	44,625	9,320	258,933
Treasury bills and government bonds	48,509	4,632		53,141	1,849			1,849	125,702	5,567		131,269
Asset Backed Securities (1)	-	12,059	1,329	13,388	-	-	-	-	-	3,312	7	3,319
CDOs / CLOs (2)		832	1,305	2,137				-		16		16
Other Asset Backed Securities		11,227	24	11,251				-		3,296	7	3,303
Other fixed-income securities	12,531	10,889	238	23,658	1,405	4,949	77	6,431	71,220	32,400	1,691	105,311
Equities and other variable-income securities	41,192	1,937	184	43,313	63,923	7,174	3,666	74,763	8,066	3,346	7,622	19,034
Loans and repurchase agreements	-	130,928	855	131,783	-	33		33				
Loans		433		433		33		33				
Repurchase agreements		130,495	855	131,350				-				
FINANCIAL ASSETS AT FAIR VALUE THROUGH PROFIT OR LOSS AND AVAILABLE-FOR-SALE FINANCIAL ASSETS	102,232	160,445	2,606	265,283	67,177	12,156	3,743	83,076	204,988	44,625	9,320	258,933
Securities portfolio	75,894	6,231	419	82,544			-	-				
Treasury bills and government bonds	55,724	1,383		57,107				-				
Other fixed-income securities	5,387	4,797	417	10,601				-				
Equities and other variable-income securities	14,783	51	2	14,836				-				
Borrowings and repurchase agreements	-	154,499	2,272	156,771	-	2,296	88	2,384				
Borrowings		3,893		3,893		2,296	88	2,384				
Repurchase agreements		150,606	2,272	152,878				-				
Debt securities (note 4.i)	-	-	-	-	-	35,137	11,193	46,330				
Subordinated debt (note 4.i)	-	-	-		-	1,382	-	1,382				
Debt representative of shares of consolidated funds held by third parties	-	-	-		2,415	607	-	3,022				
FINANCIAL LIABILITIES AT FAIR VALUE THROUGH PROFIT OR LOSS	75,894	160,730	2,691	239,315	2,415	39,422	11,281	53,118				

<sup>(1)</sup> These amounts do not represent the total amount of securitisation assets held by BNP Paribas, particularly those classified at inception as "Loans and Receivables", and those reclassified as presented in note 4.e. (2) Collateralised Debt Obligations / Collateralised Loan Obligations



	31 December 2016							
	Positive market value				Negative market value			
In millions of euros	Level 1	Level 2	Level 3	Total	Level 1	Level 2	Level 3	Total
Interest rate derivatives	482	162,034	3,463	165,979	613	150,733	2,465	153,811
Foreign exchange derivatives	13	112,129	619	112,761	12	108,957	521	109,490
Credit derivatives		10,079	675	10,754		8,693	1,193	9,886
Equity derivatives	8,597	22,811	1,738	33,146	6,584	28,193	5,925	40,702
Other derivatives	749	4,724	49	5,522	889	3,856	106	4,851
Derivative financial instruments not used for hedging purposes	9,841	311,777	6,544	328,162	8,098	300,432	10,210	318,740
Derivative financial instruments used for hedging purposes	-	18,133	-	18,133	-	19,626	-	19,626

	31 December 2015							
	Positive market value				Negative market value			
In millions of euros	Level 1	Level 2	Level 3	Total	Level 1	Level 2	Level 3	Total
Interest rate derivatives	626	197,263	5,716	203,605	704	184,008	2,465	187,177
Foreign exchange derivatives		79,822	22	79,844	1	78,059	75	78,135
Credit derivatives		13,677	1,061	14,738		13,022	1,191	14,213
Equity derivatives	5,646	23,845	1,586	31,077	5,824	29,547	4,871	40,242
Other derivatives	913	6,367	80	7,360	853	4,894	314	6,061
Derivative financial instruments not used for hedging purposes	7,185	320,974	8,465	336,624	7,382	309,530	8,916	325,828
Derivative financial instruments used for hedging purposes	-	18,063	-	18,063	-	21,068	-	21,068

Transfers between levels may occur when an instrument fulfils the criteria defined, which are generally market and product dependent. The main factors influencing transfers are changes in the observation capabilities, passage of time, and events during the transaction lifetime. The timing of recognising transfers is determined at the beginning of the reporting period.

During 2016, transfers between Level 1 and Level 2 were not significant.

## DESCRIPTION OF MAIN INSTRUMENTS IN EACH LEVEL

The following section provides a description of the instruments in each level in the hierarchy. It describes notably instruments classified in Level 3 and the associated valuation methodologies. For main trading book instruments and derivatives classified in Level 3, further quantitative information is provided about the inputs used to derive fair value.

## Level 1

This level encompasses all derivatives and securities that are listed on exchanges or quoted continuously in other active markets.

Level 1 includes notably equity securities and liquid bonds, shortselling of these instruments, derivative instruments traded on organised markets (futures, options, ...). It includes shares of funds and UCITS, for which the net asset value is calculated on a daily basis, as well as debt representative of shares of consolidated funds held by third parties.



### Level 2

The Level 2 stock of securities is composed of securities which are less liquid than the Level 1 bonds. They are predominantly government bonds, corporate debt securities, mortgage backed securities, fund shares and short-term securities such as certificates of deposit. They are classified in Level 2 notably when external prices for the same security can be regularly observed from a reasonable number of market makers that are active in this security, but these prices do not represent directly tradable prices. This comprises amongst other, consensus pricing services with a reasonable number of contributors that are active market makers as well as indicative runs from active brokers and/or dealers. Other sources such as primary issuance market, collateral valuation and counterparty collateral valuation matching may also be used where relevant.

**Repurchase agreements** are classified predominantly in Level 2. The classification is primarily based on the observability and liquidity of the repo market, depending on the underlying collateral.

**Debts issued** designated as at fair value through profit and loss, are classified in the same level as the one that would apply to the embedded derivative taken individually. The issuance spread is considered observable.

**Derivatives** classified in Level 2 comprise mainly the following instruments:

- Vanilla instruments such as interest rate swaps, caps, floors and swaptions, credit default swaps, equity/foreign exchange (FX)/commodities forwards and options;
- Structured derivatives such as exotic FX options, mono- and multi-underlying equity/funds derivatives, single curve exotic interest rate derivatives and derivatives based on structured rates.

The above derivatives are classified in Level 2 when there is a documented stream of evidence supporting one of the following:

- Fair value is predominantly derived from prices or quotations of other Level 1 and Level 2 instruments, through standard market interpolation or stripping techniques whose results are regularly corroborated by real transactions;
- Fair value is derived from other standard techniques such as replication or discounted cash flows that are calibrated to observable prices, that bear limited model risk and enable an effective offset of the risks of the instrument through trading Level 1 or Level 2 instruments;
- Fair value is derived from more sophisticated or proprietary valuation techniques but is directly evidenced through regular back-testing using external market-based data.

Determining of whether an over-the-counter (OTC) derivative is eligible for Level 2 classification involves judgement. Consideration is given to the origin, transparency and reliability of external data used, and the amount of uncertainty associated with the use of models. It follows that the Level 2 classification criteria involve multiple analysis axis within an "observability zone" whose limits are determined by i) a predetermined list of product categories and ii) the underlying and maturity bands. These criteria are regularly reviewed and updated, together with the applicable valuation adjustments, so that the classification by level remains consistent with the valuation adjustment policy.



#### Level 3

**Level 3 securities** of the trading book mainly comprise CLOs and CDOs of ABSs linked to legacy activity. Other Level 3 securities designated as at fair value through profit or loss or classified as available for sale comprise units of funds and unquoted equity shares.

CLOs represent the large majority of the Level 3 trading book stock. Fair value is determined using a methodology that takes into consideration both the available external indicative prices as well as discounted expected cash flows. Constant prepayment rates are amongst the main unobservable inputs required to model the underlying pool of cash flow payments. Other unobservable inputs are related to the cash/synthetic funding basis and the discounting margin.

CDOs of ABSs collateral pools comprise Commercial Real Estate Loans, Commercial Mortgage Backed Securities – CMBSs and Residential Mortgage Backed Securities – RMBSs. The fair value of CDOs is based on a "liquidation approach" and a "discounted expected cash flow" approach, depending on the distressed nature of the collateral.

For RMBSs, prices are obtained to a large extent from external sources, while for Commercial Real Estate Loans prices are independently valued by an external provider.

The Discounted Expected Cash flow approach for CDOs takes in consideration both an internal and an external independent set of hypotheses to derive expectations about the underlying cash flow payments. Such cash flow expectations are then passed through the CDO waterfall modelled in external platforms, allowing deriving cash flow expectations of the considered CDO tranche. Similarly to the above, fair value requires assumptions about the cash/synthetic funding basis and a discount margin.

Fund units relate to real estate funds for which the valuation of the underlying investments is not frequent, as well as hedge funds for which the observation of the net asset value is not frequent.

Unlisted private equities are systematically classified as Level 3, with the exception of UCITS with a daily net asset value, presented as unlisted securities in note 4.c, but which are classified in the Level 1 of the fair value hierarchy.

Shares and other unlisted variable income securities in level 3 are valued using one of the following methods: a share of reevaluated net book value, multiples of comparable companies, future cash flows method, multi-criteria approach.

Repurchase agreements: mainly long-term or structured repurchase agreements on corporate bonds and ABSs: The valuation of these transactions requires proprietary methodologies given the bespoke nature of the transactions and the lack of activity and price discovery in the long-term repo market. The curves used in the valuation are corroborated using available data such as the implied basis of the relevant benchmark bond pool, recent long-term repo trade data and price enquiry data. Valuation adjustments applicable to these exposures are commensurate with the degree of uncertainty inherent in the modelling choices and amount of data available.

**Debts issued** designated as at fair value through profit or loss, are classified in the same level as the one that would apply to the embedded derivative taken individually. The issuance spread is considered observable.

#### **Derivatives**

**Vanilla derivatives** are classified in Level 3 when the exposure is beyond the observation zone for rate curves or volatility surfaces, or relates to less liquid markets such as tranches on old credit index series or emerging markets interest rates markets. The main instruments are:



- **Interest rate derivatives**: exposures mainly comprise swap products in less liquid currencies. Classification is driven by the lower liquidity of some maturities, while observation capabilities through consensus may be available. The valuation technique is standard, and uses external market information and extrapolation techniques.
- **Credit derivatives (CDS)**: exposures mainly comprise CDSs beyond the maximum observable maturity and, to a much lesser extent, CDSs on illiquid or distressed names and CDSs on loan indices. Classification is driven by the lack of liquidity while observation capabilities may be available notably through consensus. Level 3 exposures also comprise CDS and Total Return Swaps (TRS) positions on securitised assets. These are priced along the same modelling techniques as the underlying bonds, taking into consideration the funding basis and specific risk premium.
- **Equity derivatives**: exposures essentially comprise long dated forward or volatility products or exposures where there is a limited market for optional products. The marking of the forward curves and volatility surfaces beyond the maximum observable maturity relies on extrapolation techniques. However, when there is no market for model input, volatility or forward is generally determined on the basis of proxy or historical analysis.

These vanilla derivatives are subject to valuation adjustments linked to uncertainty on liquidity, specialised by nature of underlying and liquidity bands.

**Structured derivatives** classified in Level 3 predominantly comprise structured derivatives of which hybrid products (FX/Interest Rates hybrids, Equity hybrids), credit correlation products, prepayment-sensitive products, some stock basket optional products and some interest rate optional instruments. The main exposures are described below, with insight into the related valuation techniques and on the source of uncertainty:

- Structured interest rate options are classified in Level 3 when they involve currencies where there is not sufficient observation or when they include a quanto feature where the pay-off is measured with a forex forward fixed rate (except for the main currencies). Long term structured derivatives are also classified in Level 3.
- **Hybrid FX/Interest rate products** essentially comprise a specific product family known as Power Reverse Dual Currency (PRDC). The valuation of PRDCs requires sophisticated modelling of joint behaviour of FX and interest rate, and is notably sensitive to the unobservable FX/ interest rate correlations. PRDCs valuations are corroborated with recent trade data and consensus data.
- Securitisation swaps mainly comprise fixed rate swaps, cross currency or basis swaps whose notional is indexed to the prepayment behaviour of some underlying portfolio. The estimation of the maturity profile of securitisation swaps is corroborated by statistical estimates using external historical data.
- **Forward volatility options** are generally products whose pay-off is indexed to the future variability of a rate index such as volatility swaps. These products involve material model risk as it is difficult to infer forward volatility information from the market-traded instruments. The valuation adjustment framework is calibrated to the uncertainty inherent in the product, and to the range of uncertainty from the existing external consensus data.
- **Inflation derivatives** classified in Level 3 mainly comprise swap products on inflation indices that are not associated with a liquid indexed bond market, optional products on inflation indices (such as caps and floors) and other forms of inflation indices involving optionality on the inflation indices or on the inflation annual rate. Valuation techniques used for inflation derivatives are predominantly standard market models. Proxy techniques are used for a few limited exposures. Although the valuations are corroborated through monthly consensus data,



these products are classified as Level 3 due to their lack of liquidity and some uncertainties inherent in the calibration.

- The valuation of **bespoke CDOs** requires correlation of default events. This information is inferred from the active index tranche market through a proprietary projection technique and involves proprietary extrapolation and interpolation techniques. Multi-geography CDOs further require an additional correlation assumption. Finally, the bespoke CDO model also involves proprietary assumptions and parameters related to the dynamic of the recovery factor. CDO modelling, is calibrated on the observable index tranche markets, and is regularly back-tested against consensus data on standardised pools. The uncertainty arises from the model risk associated with the projection and geography mixing technique, and the uncertainty of associated parameters, together with the recovery modelling.
- N to Default baskets are other forms of credit correlation products, modelled through standard copula techniques. The main inputs required are the pair-wise correlations between the basket components which can be observed in the consensus and the transactions. Linear baskets are considered observable.
- **Equity and equity-hybrid correlation products** are instruments whose pay-off is dependent on the joint behaviour of a basket of equities/indices leading to a sensitivity of the fair value measurement to the correlation amongst the basket components. Hybrid versions of these instruments involve baskets that mix equity and non-equity underlyings such as commodity indices. Only a subset of the Equity/index correlation matrix is regularly observable and traded, while most cross-asset correlations are not active. Therefore, classification in Level 3 depends on the composition of the basket, the maturity, and the hybrid nature of the product. The correlation input is derived from a proprietary model combining historical estimators, and other adjustment factors, that are corroborated by reference to recent trades or external data. The correlation matrix is essentially available from consensus services, and when a correlation between two underlying instruments is not available, it might be obtained from extrapolation or proxy techniques.

These structured derivatives are subject to specific valuation adjustments to cover uncertainties linked to liquidity, parameters and model risk.

## Valuation adjustments (CVA, DVA and FVA)

The valuation adjustment for counterparty credit risk (CVA), own-credit risk for derivatives (DVA) and the explicit funding valuation adjustment (FVA) are deemed to be unobservable components of the valuation framework and therefore classified in Level 3. This does not impact, in general cases, the classification of individual transactions into the fair value hierarchy. However, a specific process allows to identify individual deals for which the marginal contribution of these adjustments and related uncertainty is significant. Are particularly concerned some insufficiently collateralized vanilla interest rate instruments with very long residual maturity.

The below table provides the range of values of main unobservable inputs for the valuation of level 3 financial instruments. The ranges displayed correspond to a variety of different underlying instruments and are meaningful only in the context of the valuation technique implemented by BNP Paribas. The weighted averages, where relevant and available, are based on fair values, nominal amounts or sensitivities.

The main unobservable parameters used for the valuation of debt issued in level 3 are equivalent to these of their economic hedge derivative. Information on those derivatives, displayed in the following table, is also applicable to these debts.



Risk classes	valu	e Sheet ation s of euros)	Main product types composing the Level 3 stock within the risk class	Valuation technique used for the produc types considered	t Main unobservable inputs for the product types considered	Range of unobservable input across Level 3 population considered	Weighted average	
			Outleton lived Lang Obligations (OLO)		Discount margin	26 bp to 1,303 bp (1)	201 bp (a)	
Cash instruments	613		Collateralised Loan Obligations (CLO)  CDOs of ABSs (RMBSs, Commercial Real	Combination of liquidation approach and discounted future cash flow approach	Constant payment rate (CLOs)	0 to 10%	10% (b)	
			Estate Loans, CMBSs)		Cash / synthetic funding basis (€)	3 bp to 8 bp	not meaningful	
Repurchase agreements	731	1,398	Long-term repo and reverse-repo agreements	Proxy techniques, based amongst other on the funding basis of a benchmark bond pool that is actively traded and representative of the repo underlying		0 bp to 79 bp	42 bp (c)	
			Hybrid Forex / Interest rates derivatives	Hybrid Forex interest rate option pricing model	Correlation between FX rate and interest rates. Main currency pairs are EUR/JPY, USD/JPY, AUD/JPY	13% to 56%	42% (c)	
				Hybrid inflation rates / Interest rates derivatives	Hybrid Forex interest rate option pricing model	Correlation between interest rates and inflation rates mainly in Europe.	3% to 42%	32% (c)
	interest rate 3,463 2,465 derivatives 3,463	Floors and caps on inflation rate or on the cumulative inflation (such as redemption		Volatility of cumulative inflation	0.7% to 10.3%			
Interest rate derivatives		2.465 floors), predominantly on European and French inflation		Inflation pricing model	Volatility of the year on year inflation rate	0.3% to 2.0%	(d)	
				Forward Volatility products such as volatility swaps, mainly in euro	Interest rates option pricing model	Forward volatility of interest rates	0.3% to 0.7%	(d)
			Balance-guaranteed fixed rate, basis or cross currency swaps, predominantly on European collateral pools	Prepayment modelling Discounted cash flows	Constant prepayment rates	0.0 % to 40%	9% (c)	
		-			Base correlation curve for bespoke portfolios	20% to 99%	(d)	
			Collateralised Debt Obligations and index tranches for inactive index series	Base correlation projection technique and recovery modelling	Inter-regions default cross correlation	80 % to 90%	90%(a)	
Credit Derivatives	675	1,193			Recovery rate variance for single name underlyings	0 to 25%	(d)	
			N-to-default baskets	Credit default model	Default correlation	50% to 91%	85% (c)	
			Single name Credit Default Swaps (other	Objective system shall be a second of the se	Credit default spreads beyond observation limit (10 years)	55 bp to 312 bp (2)	253 bp (a)	
			than CDS on ABSs and loans indices)	Stripping, extrapolation and interpolation	Illiquid credit default spread curves (across main tenors)	8 bp to 2,581 bp (3)	139 bp (a)	
E-M-D-1-0	4.700	F 005	Simple and complex derivatives on multi-	V-i	Unobservable equity volatility	0% to 94% (4)	(d)	
Equity Derivatives	1,738	5,925	underlying baskets on stocks	Various volatility option models	Unobservable equity correlation	15% to 98%	60% (a)	
		-	-	-	-		-	

<sup>(1)</sup> The lower part of the range is relative to short-dated securities, while the upper relates to US CDOs of ABSs, which are not significant to the balance sheet since their prices are close to zero. Removing these outliers, the discount margin would range from 26bp to 771bp.

<sup>(2)</sup> The upper part of the range relates to non-material balance sheet and net risk position on a European corporate. The other part relates mainly to sovereign issuers.

<sup>(3)</sup> The upper bound of the range relates to a materials sector issuer that represents an insignificant portion of the balance sheet on CDSs with illiquid underlying. Removing this risk factor which has the highest spread, the upper bound of the range would be 750bp.

<sup>(4)</sup> The upper part of the range relates to 4 equity instruments representing a non-material portion of the balance sheet on options with equity underlying instruments. Removing this outlier, the upper bound of the range would be around 94 %.

<sup>(</sup>a) Weighting is not based on risks, but on an alternative methodology in relation with the Level 3 instruments (PV or notional)

<sup>(</sup>b) The upper bound of the range relates to CLOs which represent the large majority of the exposures

<sup>(</sup>c) Weights based on relevant risk axis at portfolio level

 $<sup>^{\</sup>mbox{\scriptsize (d)}}$  No weighting since no explicit sensitivity is attributed to these inputs



#### TABLE OF MOVEMENTS IN LEVEL 3 FINANCIAL INSTRUMENTS

For Level 3 financial instruments, the following movements occurred between 1 January 2015 and 31 December 2016:

	Financial Assets				Fir	nancial Liabilities	
In millions of euros	Financial instruments at fair value through profit or loss held for trading	Financial instruments designated as at fair value through profit or loss	Available-for- sale financial assets	TOTAL	Financial instruments at fair value through profit or loss held for trading	Financial instruments designated as at fair value through profit or loss	TOTAL
At 31 December 2014	19,955	2,803	9,233	31,991	(25,479)	(11,732)	(37,211)
Purchases	4,818	4,161	2,019	10,998	(23,113)	-	- (,)
Issues	1,010	1,101	2,010		(2,128)	(9,021)	(11,149)
Sales	(2,291)	(3,470)	(1,292)	(7,053)	(2,:20)	(0,02.)	(,,
Settlements (1)	(11,355)	(89)	(999)	(12,443)	15,159	8,519	23,678
Transfers to level 3	1,012	130	245	1,387	(463)	(1,607)	(2,070)
Transfers from level 3	(1,750)	(63)	(440)	(2,253)	1,440	2,464	3,904
Gains (or losses) recognised in profit or loss with respect to transactions expired or terminated during the period	(1,778)	122	(162)	(1,818)	1,339	250	1,589
Gains (or losses) recognised in profit or loss with respect to unexpired instruments at the end of the period	1,834	149	(58)	1,925	(716)	83	(633)
Changes in fair value of assets and liabilities recognised directly in equity							
- Items related to exchange rate movements	626		131	757	(759)	(237)	(996)
- Changes in fair value of assets and liabilities recognised in equity			643	643			-
At 31 December 2015	11,071	3,743	9,320	24,134	(11,607)	(11,281)	(22,888)
Purchases	2,061	1.308	1,133	4,502			
Issues		1,000			(2,266)	(5,720)	(7,986)
Sales	(1,429)	(1,210)	(2,098)	(4,737)	( ,,	(-, -,	
Settlements (1)	(1,706)	(1,210)	(123)	(1,944)	(1,486)	3,889	2,403
Transfers to level 3	427	7	654	1,088	(430)	(1,393)	(1,823)
Transfers from level 3	(4,283)	(218)	(653)	(5,154)	903	1,401	2,304
Gains (or losses) recognised in profit or loss with respect to transactions expired or terminated	(148)	376	(278)	(50)	3,071	6	3,077
during the period Gains (or losses) recognised in profit or loss with respect to unexpired instruments at the end of the period	2,612	43	(15)	2,640	148	(41)	107
Changes in fair value of assets and liabilities recognised directly in equity							
- Items related to exchange rate movements	(163)			(163)	(238)	(67)	(305)
- Changes in fair value of assets and liabilities recognised in equity			340	340			-
At 31 December 2016	8,442	3,934	8,280	20,656	(11,905)	(13,206)	(25,111)

<sup>(1)</sup> For the assets, includes redemptions of principal, interest payments as well as cash inflows relating to derivatives. For the liabilities, includes principal redemptions, interest payments as well as cash inflows and outflows relating to derivatives the fair value of which is negative.

Transfers out of Level 3 of derivatives at fair value include mainly the update of the observability tenor of certain yield curves, but also the effect of derivatives becoming only or mainly sensitive to observable inputs due to the shortening of their lifetime.

Transfers into Level 3 of instruments at fair value reflect the effect of the regular update of the observability zones.

Transfers have been reflected as if they had taken place at the beginning of the reporting period.

The Level 3 financial instruments may be hedged by other Level 1 and Level 2 instruments, the gains and losses of which are not shown in this table. Consequently, the gains and losses shown in this table are not representative of the gains and losses arising from management of the net risk on all these instruments.



#### SENSITIVITY OF FAIR VALUE TO REASONABLY POSSIBLE CHANGES IN LEVEL 3 ASSUMPTIONS

The following table summarises those financial assets and financial liabilities classified as Level 3 for which alternative assumptions in one or more of the unobservable inputs would change fair value significantly.

The amounts disclosed are intended to illustrate the range of possible uncertainty inherent to the judgement applied when estimating Level 3 parameters, or when selecting valuation techniques. These amounts reflect valuation uncertainties that prevail at the measurement date, and even though such uncertainties predominantly derive from the portfolio sensitivities that prevailed at that measurement date, they are not predictive or indicative of future movements in fair value, nor do they represent the effect of market stress on the portfolio value.

In estimating sensitivities, BNP Paribas either remeasured the financial instruments using reasonably possible inputs, or applied assumptions based on the valuation adjustment policy.

For the sake of simplicity, the sensitivity on cash instruments that are not relating to securitised instruments was based on a uniform 1% shift in the price. More specific shifts were however calibrated for each class of the Level 3 securitised exposures, based on the possible ranges of the unobservable inputs.

For derivative exposures, the sensitivity measurement is based on the credit valuation adjustment (CVA), the explicit funding valuation adjustment (FVA) and the parameter and model uncertainty adjustments related to Level 3.

Regarding the credit valuation adjustment (CVA) and the explicit funding valuation adjustment (FVA), the uncertainty was calibrated based on prudent valuation adjustments described in the technical standard "Prudent Valuation" published by the European Banking Authority. For other valuation adjustments, two scenarios were considered: a favourable scenario where all or portion of the valuation adjustment is not considered by market participants, and an unfavourable scenario where market participants would require twice the amount of valuation adjustments considered by BNP Paribas for entering into a transaction.

	31 Decem	ber 2016	31 December 2015		
In millions of euros	Potential impact on income	Potential impact on equity	Potential impact on income	Potential impact on equity	
Treasury bills and government bonds					
Asset Backed Securities (ABS)	+/-12	+/-1	+/-27		
CDOs / CLOs	+/-12		+/-26		
Other Asset Backed Securities		+/-1	+/-1		
Other fixed-income securities	+/-2	+/-9	+/-3	+/-17	
Equities and other variable-income securities	+/-42	+/-73	+/-39	+/-76	
Repurchase agreements	+/-7		+/-14		
Derivative financial instruments	+/-844		+/-856		
Interest rate and foreign exchange derivatives	+/-605		+/-623		
Credit derivatives	+/-59		+/-45		
Equity derivatives	+/-169		+/-179		
Other derivatives	+/-11		+/-9		
Sensitivity of Level 3 financial instruments	+/-907	+/-83	+/-939	+/-93	



## DEFERRED MARGIN ON FINANCIAL INSTRUMENTS MEASURED USING TECHNIQUES DEVELOPED INTERNALLY AND BASED ON INPUTS PARTLY UNOBSERVABLE IN ACTIVE MARKETS

Deferred margin on financial instruments ("Day One Profit") only concerns the scope of market activities eligible for Level 3.

The day one profit is calculated after setting aside valuation adjustments for uncertainties as described previously and released to profit or loss over the expected period for which the inputs will be unobservable. The unamortised amount is included under "Financial instruments at fair value through profit or loss" as a reduction in the fair value of the relevant transactions.

In millions of euros	Deferred margin at 31 December 2015	Deferred margin on transactions during the year	Margin taken to the profit and loss account during the year	Deferred margin at 31 December 2016
Interest rate and foreign exchange derivatives	316	107	(92)	331
Credit derivatives	119	47	(62)	104
Equity derivatives	313	192	(190)	315
Other derivatives	8		(2)	6
Derivative financial instruments	756	346	(346)	756

# 4.e RECLASSIFICATION OF FINANCIAL INSTRUMENTS INITIALLY RECOGNISED AS AT FAIR VALUE THROUGH PROFIT OR LOSS HELD FOR TRADING PURPOSES OR AS AVAILABLE-FOR-SALE ASSETS

The amendments to IAS 39 and IFRS 7 adopted by the European Union on 15 October 2008 permit the reclassification of instruments initially held for trading or available-for-sale within the customer loan portfolios or as available-for-sale securities.

	Dealessification	31 Decen	nber 2016	31 December 2015	
In millions of euros	Reclassification date	Carrying value	Market or model value	Carrying value	Market or model value
Structured transactions and other fixed-income securities from the available-for-sale portfolio		509	604	562	696
of which Portuguese sovereign securities	30 June 2011	274	301	333	388
of which Irish sovereign securities	30 June 2011	235	303	229	308
Structured transactions and other fixed-income securities from the trading portfolio	1 October 2008 / 30 June 2009	961	940	1,395	1,388

Without these reclassifications, the Group's net income would not have been significantly different for the year ended 31 December 2016, nor for the year ended 31 December 2015. Similarly, changes in value of assets and liabilities recognised directly in equity would not have been significantly different in 2016, nor in 2015.



## 4.f INTERBANK AND MONEY-MARKET ITEMS

## Loans and receivables due from credit institutions

In millions of euros	31 December 2016	31 December 2015
On demand accounts	6,513	9,346
Loans (1)	37,664	31,780
Repurchase agreements	3,422	2,542
Total loans and receivables due from credit institutions, before impairment	47,599	43,668
of which doubtful loans	274	355
Impairment of loans and receivables due from credit institutions (note 2.g)	(188)	(241)
specific impairment	(167)	(203)
collective provisions	(21)	(38)
Total loans and receivables due from credit institutions, net of impairment	47,411	43,427

<sup>(1)</sup> Loans and receivables due from credit institutions include term deposits made with central banks, which amounted to EUR 2,192 million as at 31 December 2016 (EUR 1,665 million as at 31 December 2015).

#### • Due to credit institutions

In millions of euros	31 December 2016	31 December 2015
On demand accounts	10,775	8,527
Borrowings	60,189	70,109
Repurchase agreements	4,696	5,510
Total due to credit institutions	75,660	84,146

## 4.g CUSTOMER ITEMS

### • Loans and receivables due from customers

In millions of euros	31 December 2016	31 December 2015
On demand accounts	45,672	46,790
Loans to customers	663,329	628,796
Repurchase agreements	1,723	5,448
Finance leases	28,554	27,657
Total loans and receivables due from customers, before impairment	739,278	708,691
of which doubtful loans	41,779	41,251
Impairment of loans and receivables due from customers (note 2.g)	(27,045)	(26,194)
specific impairment	(23,924)	(22,730)
collective provisions	(3,121)	(3,464)
Total loans and receivables due from customers, net of impairment	712,233	682,497

- 67 -



## • Breakdown of finance leases

In millions of euros	31 December 2016	31 December 2015
Gross investment	31,755	31,400
Receivable within 1 year	9,479	8,741
Receivable after 1 year but within 5 years	17,576	17,134
Receivable beyond 5 years	4,700	5,525
Unearned interest income	(3,201)	(3,743)
Net investment before impairment	28,554	27,657
Receivable within 1 year	8,562	7,728
Receivable after 1 year but within 5 years	15,731	14,994
Receivable beyond 5 years	4,261	4,935
Impairment provisions	(990)	(1,058)
Net investment after impairment	27,564	26,599

#### • Due to customers

In millions of euros	31 December 2016	31 December 2015
On demand deposits	443,379	399,364
Savings accounts	145,273	135,254
Term accounts and short-term notes	174,943	160,498
Repurchase agreements	2,358	5,193
Total due to customers	765,953	700,309

## 4.h PAST-DUE AND DOUBTFUL LOANS

The following tables present the carrying amounts of financial assets that are past due but not impaired and impaired assets and related collateral or other guarantees. The amounts shown are stated before any provision on a portfolio basis.

The amounts shown for collateral and other guarantees correspond to the lower of the value of the collateral or other guarantee and the value of the secured assets.



## Past-due but not impaired loans

	31 December 2016								
In millions of euros	< 90 days	> 90 days < 180 days	> 180 days < 1 year	> 1 year	Total	Collateral received			
Loans and receivables due from credit institutions	253	1		1	255	42			
Loans and receivables due from customers	11,271	296	166	333	12,066	5,809			
Total past-due but not impaired loans	11,524	297	166	334	12,321	5,851			

	31 December 2015							
In millions of euros	< 90 days > 90 days > 180 days		> 180 days < 1 year	> 1 year	Total	Collateral received		
Loans and receivables due from credit institutions  Loans and receivables due from customers	164 13.433	15 466	263	308	179 14.470	315 7.793		
Total past-due but not impaired loans	13,597	481	263	308	14,649	8,108		

## Doubtful loans

	31 December 2016								
			Callataval vasaivad						
In millions of euros	Gross value	Impairment	Net	Collateral received					
Available-for-sale financial assets (excl. variable-income securities) (note 4.c)	99	(78)	21						
Loans and receivables due from credit institutions (note 4.f)	274	(167)	107	351					
Loans and receivables due from customers (note 4.g)	41,779	(23,924)	17,855	11,981					
Doubtful assets	42,152	(24,169)	17,983	12,332					
Financing commitments given	1,055	(29)	1,026	1,058					
Guarantee commitments given	1,374	(349)	1,025	-					
Off-balance sheet doubtful commitments	2,429	(378)	2,051	1,058					
Total	44,581	(24,547)	20,034	13,390					

	31 December 2015								
			0.11.1						
In millions of euros	Gross value	Impairment	Net	Collateral received					
Available-for-sale financial assets (excl. variable-income securities) (note 4.c)	131	(75)	56						
Loans and receivables due from credit institutions (note 4.f)	355	(203)	152	303					
Loans and receivables due from customers (note 4.g)	41,251	(22,730)	18,521	11,814					
Doubtful assets	41,737	(23,008)	18,729	12,117					
Financing commitments given	619	(32)	587	515					
Guarantee commitments given	1,002	(285)	717						
Off-balance sheet doubtful commitments	1,621	(317)	1,304	515					
Total	43,358	(23,325)	20,033	12,632					



## 4.i DEBT SECURITIES AND SUBORDINATED DEBT

This note covers all debt securities in issue and subordinated debt measured at amortised cost and designated as at fair value through profit or loss.

#### DEBT SECURITIES AT FAIR VALUE THROUGH PROFIT OR LOSS (note 4.a)

Issuer / Issue date In millions of euros	Currency	Original amount in foreign currency (millions)	Date of call or interest step-up	Interest rate	Interest step-up	Conditions precedent for coupon payment <sup>(1)</sup>	Amount <sup>(2)</sup> eligible to Tier 1	Amount <sup>(2)</sup> eligible to Tier 2	31 December 2016	31 December 2015
Debt securities									47,710	46,330
Subordinated debt							162	166	1,012	1,382
- Redeemable subordinated	debt		(3)					166	424	473
- Perpetual subordinated de	bt						162	-	588	909
BNP Paribas Fortis Dec. 2007	EUR	3,000	Dec14	3-month Euribor +200 bp		Α	162		588	889
Others								-	-	20

<sup>(1)</sup> Conditions precedent for coupon payment:

The perpetual subordinated debt recognised at fair value through profit or loss mainly consists of Convertible And Subordinated Hybrid Equity-linked Securities (CASHES) issued by BNP Paribas Fortis (previously Fortis Banque) in December 2007.

The CASHES are perpetual securities but may be exchanged for Ageas (previously Fortis SA/NV) shares at the holder's sole discretion at a price of EUR 239.40. However, as of 19 December 2014, the CASHES will be automatically exchanged into Ageas shares if their price is equal to or higher than EUR 359.10 for twenty consecutive trading days. The principal amount will never be redeemed in cash. The rights of the CASHES holders are limited to the Ageas shares held by BNP Paribas Fortis and pledged to them.

Ageas and BNP Paribas Fortis have entered into a Relative Performance Note (RPN) contract, the value of which varies contractually so as to offset the impact on BNP Paribas Fortis of the relative difference between changes in the value of the CASHES and changes in the value of the Ageas shares.

On 7 May 2015, BNP Paribas and Ageas reached a new agreement which allows BNP Paribas to purchase outstanding CASHES under the condition that these are converted into Ageas shares, leading to a proportional settlement of the RPN. The agreement between Ageas and BNP Paribas expired on 31 December 2016.

On 24 July 2015, BNP Paribas obtained the prior agreement from the European Central Bank to proceed to purchase CASHES within a limit of EUR 200 million nominal amount. In 2016, this agreement was used for EUR 164 million, converted into Ageas shares.

A Coupon payments are halted should the issuer have insufficient capital or the underwriters become insolvent or when the dividend declared for Ageas shares falls below a certain threshold.

<sup>(2)</sup> Given the eligibility criteria and prudential adjustments, including the own credit risk and amortisation of instruments.

<sup>(9)</sup> After agreement from the banking supervisory authority and at the issuer's initiative, these debt issues may contain a call provision authorising the Group to redeem the securities prior to maturity by repurchasing them in the stock market, via public tender offers, or in the case of private placements over the counter. Debt issued by BNP Paribas SA or foreign subsidiaries of the Group via placements in the international markets may be subject to early redemption of the capital and early payment of interest due at maturity at the issuer's discretion on or after a date stipulated in the issue particulars (call option), or in the event that changes in the applicable tax rules oblige the BNP Paribas Group issuer to compensate debt-holders for the consequences of such changes. Redemption may be subject to a notice period of between 15 and 60 days, and is in all cases subject to approval by the banking supervisory authorities.



On 8 July 2016, BNP Paribas obtained a new agreement from the European Central Bank to proceed to purchase CASHES within a limit of EUR 200 million nominal amount. This agreement supersedes the previous one.

As at 31 December 2016, the subordinated liability is eligible to Tier 1 capital for EUR 162 million (considering both the transitional period and this agreement).

Maturity schedule of medium and long-term debt securities and redeemable subordinated debt designated as at fair value through profit or loss with a maturity at issuance of more than one year, by contractual maturity:

Maturity or call option date, in millions of euros	2017	2018	2019	2020	2021	2022 - 2026	After 2026	Total at 31 Dec. 2016
Medium- and long-term debt securities	11,658	6,443	6,051	6,476	4,877	8,375	3,830	47,710
Redeemable subordinated debt	262	43	-	67	10	20	22	424
Total	11,920	6,486	6,051	6,543	4,887	8,395	3,852	48,134

Maturity or call option date, in millions of euros	2016	2017	2018	2019	2020	2021 - 2025	After 2025	Total at 31 Dec. 2015
Medium- and long-term debt securities	11,894	6,255	5,141	4,367	5,944	8,487	4,242	46,330
Redeemable subordinated debt	19	271	45	-	67	30	41	473
Total	11,913	6,526	5,186	4,367	6,011	8,517	4,283	46,803



## DEBT SECURITIES MEASURED AT AMORTISED COST

Issuer / Issue date Currency In millions of euros		Date of call or nterest step-up	Interest rate	Interest step-up	Conditions precedent for coupon payment <sup>(1)</sup>	Amount <sup>(2)</sup> eligible to Tier 1	Amount <sup>(2)</sup> eligible to Tier 2	31 December 2016	31 December 2015
Debt securities							_	153,422	159,447
- Debt securities in issue with an initial ma	turity of less tha	n one year						78,726	80,488
Negotiable debt securities								78,726	80,488
- Debt securities in issue with an initial ma	turity of more th	an one year						74,696	78,959
Negotiable debt securities								70,379	70,918
Bonds								4,317	8,041
Subordinated debt	-	(3)		-		-	12,985		16,544
- Redeemable subordinated debt						-	12,152		14,700
- Undated subordinated notes		(3)				•	611	1,627	1,613
BNP Paribas SA Oct. 85 EUR	305	-	TMO - 0.25%	-	В		254	254	254
BNP Paribas SA Sept. 86 USD	500	-	6 month- Libor + 0.075%	-	С		260	260	252
BNP Paribas Cardif Nov. 14 EUR	1,000	Nov 25	4.032%	3-month Euribor + 393 bp	D			1,000	1,000
Others							97	113	107
- Participating notes						-	222	222	222
BNP Paribas SA July 84 (4) EUR	337	-	(5)	-	NA		215	215	215
Others							7	7	7
- Expenses and commission, related debt						-	-	14	9

<sup>(1)</sup> Conditions precedent for coupon payment

B Payment of the interest is mandatory, unless the Board of Directors decides to postpone these payments after the Shareholders' General Meeting has officially noted that there is no income available for distribution, where this occurs within the 12-month period preceding the due date for payment of the interest. Interest payments are cumulative and are payable in full once dividend payments resume.

C Payment of the interest is mandatory, unless the Board of Directors decides to postpone these payments after the Shareholders' General Meeting in ordinary session has validated the decision not to pay out a dividend, where this occurs within the 12-month period preceding the due date for payment of the interest. Interest payments are cumulative and are payable in full once dividend payments resume. The bank has the option of resuming payment of interest arrears, even where no dividend is paid out.

D Payment of the interest is mandatory, except for cases of regulatory deficiency, in agreement with the regulator, or of suspension of payments. Interest payments are cumulative and are payable in full, once coupon payments resume, or, if these events occur before, when the issuance is redeemed or when the issuer is liquidated.

<sup>(2)</sup> Given the eligibility criteria and prudential adjustments, including amortisation of instruments.

<sup>(3)</sup> See reference relating to "Debt securities at fair value through profit or loss".

<sup>(4)</sup> The participating notes issued by BNP Paribas SA may be repurchased as provided for in the law of 3 January 1983. The number of notes in the market is 1,434,092.

<sup>(5)</sup> Depending on net income subject to a minimum of 85% of the TMO rate and a maximum of 130% of the TMO rate.



Maturity schedule of medium and long-term debt securities and redeemable subordinated debt carried at amortised cost with a maturity at issuance of more than one year, by contractual maturity:

Maturity or call option date, in millions of euros	2017	2018	2019	2020	2021	2022 - 2026	After 2026	Total at 31 Dec. 2016
Medium- and long-term debt securities	16,490	7,580	7,699	9,596	10,561	20,622	2,148	74,696
Redeemable subordinated debt	4,170	548	216	27	8	9,170	2,372	16,511
Total	20,660	8,128	7,915	9,623	10,569	29,792	4,520	91,207

Maturity or call option date, in millions of euros	2016	2017	2018	2019	2020	2021 - 2025	After 2025	Total at 31 Dec. 2015
Medium- and long-term debt securities	13,835	15,636	6,957	7,760	9,371	23,806	1,594	78,959
Redeemable subordinated debt	2,705	3,385	484	177	147	4,743	3,059	14,700
Total	16,540	19,021	7,441	7,937	9,518	28,549	4,653	93,659

# 4.j HELD-TO-MATURITY FINANCIAL ASSETS

In millions of euros	31 December 2016	31 December 2015
Treasury bills and government bonds Other fixed-income securities	5,937 163	7,587 170
Total held-to-maturity financial assets	6,100	7,757

No held-to-maturity financial asset was impaired as at 31 December 2016, nor as at 31 December 2015.

Maturity schedule of held-to-maturity financial assets by contractual maturity:

In millions of euros, at 31 December 2016	< 1 month	1 to 3 months	3 months to 1 year	1 to 5 years	More than 5 years	TOTAL
Held-to-maturity financial assets	-	160	1,393	3,460	1,087	6,100
	,					
In millions of euros, at 31 December 2015	< 1 month	1 to 3 months	3 months to 1 year	1 to 5 years	More than 5 years	TOTAL
Held-to-maturity financial assets	141	187	1,460	4,456	1,513	7,757



# 4.k CURRENT AND DEFERRED TAXES

In millions of euros	31 December 2016	31 December 2015
Current taxes	1,869	1,487
Deferred taxes	6,097	6,378
Current and deferred tax assets	7,966	7,865
Current taxes	920	826
Deferred taxes	2,167	2,167
Current and deferred tax liabilities	3,087	2,993

# Change in deferred tax over the period:

In millions of euros	Year to 31 Dec. 2016	Year to 31 Dec. 2015
Net deferred taxes at start of period	4,211	5,032
Net losses arising from deferred taxes (note 2.i)	(729)	(907)
Changes in deferred taxes linked to changes in value and reversal through profit or loss of changes in value of available-for-sale financial assets, including those reclassified as loans and receivables	241	89
Changes in deferred taxes linked to changes in value and reversal through profit or loss of changes in value of cash flow hedge derivatives	208	14
Changes in deferred taxes linked to items recognised directly in equity that will not be reclassified to profit and loss	98	(199)
Effect of exchange rate, scope and other movements	(99)	182
Net deferred taxes at end of period	3,930	4,211

# Breakdown of deferred tax assets and liabilities by nature:

In millions of euros	31 December 2016	31 December 2015
Available-for-sale financial assets, including those reclassified as loans and receivables	(978)	(1,219)
Unrealised finance lease reserve	(613)	(629)
Provisions for employee benefit obligations	1,105	1,048
Provisions for credit risk	2,840	3,092
Other items	(375)	(166)
Tax loss carryforwards	1,951	2,085
Net deferred taxes	3,930	4,211
Deferred tax assets	6,097	6,378
Deferred tax liabilities	(2,167)	(2,167)

Unrecognised deferred tax assets totalled EUR 1,645 million at 31 December 2016 compared with EUR 2,177 million at 31 December 2015.



In order to determine the size of the tax loss carryforwards recognised as assets, the Group conducts every year a specific review for each relevant entity based on the applicable tax regime, notably incorporating any time limit rules, and a realistic projection of their future revenue and charges in line with their business plan.

Main entities with deferred tax assets recognised on tax loss carryforwards:

In millions of euros	31 December 2016	Statutory time limit on carryforwards	Expected recovery period
BNP Paribas Fortis BNP Paribas Securities Japan Ltd Others	1,507 60 384	unlimited 9 years	6 years 5 years
Total deferred tax assets relating to tax loss carryforwards	1,951		

#### **4.1** ACCRUED INCOME/EXPENSE AND OTHER ASSETS/LIABILITIES

In millions of euros	31 December 2016	31 December 2015
Guarantee deposits and bank guarantees paid	66,722	65,590
Settlement accounts related to securities transactions	14,584	11,798
Collection accounts	555	446
Reinsurers' share of technical reserves	2,866	2,909
Accrued income and prepaid expenses	5,618	5,062
Other debtors and miscellaneous assets	25,622	22,213
Total accrued income and other assets	115,967	108,018
Guarantee deposits received	54,249	50,284
Settlement accounts related to securities transactions	11,049	7,337
Collection accounts	695	1,085
Accrued expense and deferred income	7,674	7,697
Other creditors and miscellaneous liabilities	25,740	22,226
Total accrued expense and other liabilities	99,407	88,629

The movement in "Reinsurers' share of technical reserves" breaks down as follows:

In millions of euros	Year to 31 Dec. 2016	Year to 31 Dec. 2015
Reinsurers' share of technical reserves at start of period	2,909	2,782
Increase in technical reserves borne by reinsurers	295	484
Amounts received in respect of claims and benefits passed on to reinsurers	(378)	(358)
Effect of changes in exchange rates and scope of consolidation	40	1
Reinsurers' share of technical reserves at end of period	2,866	2,909



# **EQUITY-METHOD INVESTMENTS**

Cumulated financial information of associates and joint ventures is presented in the following table:

	Year to 31 Dec. 2016			31 December 2016	Ye	31 December 2015		
In millions of euros	Share of net income	Share of changes in assets and liabilities recognised directly in equity	Share of net income and changes in assets and liabilities recognised directly in equity	Equity-method investments	Share of net income	Share of changes in assets and liabilities recognised directly in equity	Share of net income and changes in assets and liabilities recognised directly in equity	Equity-method investments
Joint ventures	36	11	47	1,023	29	(38)	(9)	1,059
Associates (1)	597	(108)	489	5,887	560	158	718	5,837
Total equity-method entities	633	(97)	536	6,910	589	120	709	6,896

<sup>(1)</sup>Including controlled but non material entities consolidated under the equity method.

Financing and guarantee commitments given by the Group to joint ventures are listed in the note 7.h Other related parties.

The carrying amount of the Group's investment in the main joint ventures and associates is presented in the following table:

			31 December 2016		31 Dec	cember 2015
In millions of euros	Country of registration	Activity	Interest (%)	Equity-method investments	Interest (%)	Equity-method investments
Joint ventures						
Bpost banque	Belgium	Retail banking	50%	366	50%	366
Union de Creditos Inmobiliarios	Spain	Retail mortgage	50%	267	50%	273
Associates						
AG Insurance	Belgium	Insurance	25%	1,613	25%	1,695
Bank of Nanjing	China	Retail banking	19%	1,448	19%	1,308



# 4.n Property, plant, equipment and intangible assets used in operations, investment property

	;	31 December 2016		;	31 December 2015	
In millions of euros	Gross value	Accumulated depreciation, amortisation and impairment	Carrying amount	Gross value	Accumulated depreciation, amortisation and impairment	Carrying amount
Investment property	2,203	(292)	1,911	1,895	(256)	1,639
Land and buildings Equipment, furniture and fixtures Plant and equipment leased as lessor under operating leases Other property, plant and equipment	7,800 7,024 18,649 2,088	(1,994) (4,896) (5,063) (1,085)	5,806 2,128 13,586 1,003	7,676 7,061 17,486 2,406	( , ,	5,667 2,057 12,527 1,342
Property, plant and equipment	35,561	(13,038)	22,523	34,629	(13,036)	21,593
Purchased software Internally-developed software Other intangible assets	3,332 4,309 1,815	(2,483) (3,304) (430)	849 1,005 1,385	3,270 4,051 1,832	(3,158)	783 893 1,428
Intangible assets	9,456	(6,217)	3,239	9,153	(6,049)	3,104

### • Investment property

Land and buildings leased by the Group as lessor under operating leases, and land and buildings held as investments in connection with the life insurance business, are recorded in "Investment property".

The estimated fair value of investment property accounted for at amortised cost at 31 December 2016 is EUR 2,143 million, compared with EUR 1,846 million at 31 December 2015.

### Operating leases

Operating leases and investment property transactions are in certain cases subject to agreements providing for the following minimum future payments:

In millions of euros	31 December 2016	31 December 2015
Future minimum lease payments receivable under non-cancellable leases	5,676	5,650
Payments receivable within 1 year	2,503	2,539
Payments receivable after 1 year but within 5 years	3,121	3,053
Payments receivable beyond 5 years	52	58

Future minimum lease payments receivable under non-cancellable leases are payments that the lessee is required to make during the lease term.

### • Intangible assets

Other intangible assets include leasehold rights, goodwill and trademarks acquired by the Group.



### Depreciation, amortisation and impairment

Net depreciation and amortisation expense for the year ended 31 December 2016 was EUR 1,713 million, compared with EUR 1,661 million for the year ended 31 December 2015.

The net decrease in impairment on property, plant, equipment and intangible assets taken to the profit and loss account in the year ended 31 December 2016 amounted to EUR 16 million, compared with EUR 7 million for the year ended 31 December 2015.

#### **4.0** GOODWILL

In millions of euros	Year to 31 Dec. 2016	Year to 31 Dec. 2015
Carrying amount at start of period	10,316	10,577
Acquisitions	55	296
Divestments	(67)	(9)
Impairment recognised during the period	(182)	(993)
Exchange rate adjustments	91	440
Other movements	3	5
Carrying amount at end of period	10,216	10,316
Gross value	13,012	13,031
Accumulated impairment recognised at the end of period	(2,796)	(2,715)

Goodwill by cash-generating unit is as follows:

	Carrying	amount	Impairment recog		Acquisitions du	uring the period	
In millions of euros	31 December 2016	31 December 2015	Voor to 21 Dog	Year to 31 Dec. 2015	Year to 31 December 2016	Year to 31 December 2015	
Retail Banking & Services	9,070	9,141	(182)	(993)	55	268	
Domestic Markets	1,269	1,275	-	(917)	55	248	
Arval	509	581			(38)	245	
BNL banca commerciale				(917)			
Leasing Solutions	136	139					
Personal Investors	618	549			93	3	
Others	6	6					
International Financial Services	7,801	7,866	(182)	(76)	-	20	
Insurance	296	298				5	
BancWest	4,728	4,581					
Bank BGŻ BNP Paribas		131	(127)			29	
Investment Partners	177	177					
Personal Finance	1,342	1,291				(14)	
Personal Finance - partnership tested individually	384	438	(54)				
Real Estate	370	377	(1)				
Turk Ekonomi Bankasi A.S	191	223					
Wealth Management	276	319		(76)			
Others	37	31					
Corporate & Institutional Banking	1,143	1,172	-	-	-	28	
Corporate Banking	280	278					
Global Markets	438	433					
Securities Services	425	461				28	
Other Activities	3	3					
Total goodwill	10,216	10,316	(182)	(993)	55	296	
Change in value of goodwill recognised in the profit and loss account			(182)	(993)			



The homogeneous groups of businesses to which goodwill is allocated are:

**Arval**: Specialist in vehicle long-term leasing, Arval offers corporates (from multinational companies to small business clients) tailored solutions that optimise their employees' mobility and outsource the risks associated with fleet management. Recently, clientele was expanded to include individuals.

**BNL banca commerciale:** Italy's 6th largest bank in terms of total assets and loans to customers. BNL bc provides a comprehensive range of banking, financial and insurance products and services to meet the needs of its diversified client base. BNL bc has a strong position in lending, especially residential mortgages. BNL bc also has a long-stand tradition in supporting large companies and local authorities, with a reputation in cross-border payments, project financing and structured finance, as well as factoring through its specialised subsidiary Ifitalia.

**Leasing Solutions**: BNP Paribas Leasing Solutions uses a multi-channel partnership approach (sales *via* referrals, partnerships, direct sales and banking networks) to offer corporate and small business clients an array of leasing and rental solutions, ranging from equipment financing to fleet outsourcing.

**Personal Investors**: BNP Paribas Personal Investors is a digital specialist of banking and investment services. Mainly based in Germany, Austria, Spain and India, it provides a wide range of banking, savings and long and short term investment services to individual clients via the internet, on mobile applications, on the phone and face-to-face. In addition to its activities destined to private clients, Personal Investors offers its services and IT platform to independent financial consultants and asset managers.

**Insurance**: BNP Paribas Cardif, a world leader in personal insurance, has designed, developed and marketed savings and protection products and services to protect individuals, their projects and their assets.

BNP Paribas Cardif has developed new forms of insurance and extended its offer of protection to health insurance, budget insurance, revenue and means of payment insurance, warranty extensions, non-life insurance, unemployment insurance, return-to-work assistance, protection of private digital data, etc.

**BancWest**: In the United States, the Retail Banking business is conducted through Bank of the West and First Hawaiian Bank. Bank of the West markets a very broad range of retail banking products and services to individuals, small businesses and corporate clients, through branches and offices in 19 States in western and mid-western America. It also has strong positions across the USA in several specialized lending activities, such as marine, recreational vehicles, church lending and agribusiness, and develops its commercial set up particularly in Corporate Bankung, Wealth Management and Small and Medium Enterprise businesses. First Hawaiian Bank is Hawaii's leading bank, offering banking services to a local clientele of private individuals and local and international corporates. In August 2016, the Group launched an Initial Public Offer on First Hawaiian Inc and holds as at 31 December 2016 82.6 % of its capital.

**Bank BGŻ BNP Paribas**: Bank BGŻ is a universal commercial bank, one of the leading banks in Poland. Its merger in 2015 with BNP Paribas Bank Polska SA led to the creation of Bank BGŻ BNP Paribas. The integration of these two entities continued in 2016 and the number of agencies in Poland reached 498 at the end of 2016.

**Investment Partners**: BNP Paribas Investment Partners is the dedicated asset management business line of the BNP Paribas Group and offers services to both private and institutional investors (through internal distributors – BNP Paribas private and retail banking – and external distributors) worldwide. To reinforce its local roots and adjust its offer to the specific needs of each client, BNP Paribas Investment Partners adopts a client-focused approach throughout a broad range of expertise (notably equities and bonds of developed markets, sustainable investment, emerging markets, multi-asset solutions).



**Personal Finance**: BNP Paribas Personal Finance (PF) is the Group's consumer credit specialist. Through its brands such as Cetelem, Cofinoga, Findomestic or AlphaCredit, Personal Finance provides a full range of consumer loans at point of sale (retail stores and car dealerships) or through its customer relation centres and online. The consumer credit business also operates within the Group's retail banking network in some countries, through the « PF Inside » set-up. Personal Finance offers insurance products tailored to local needs and practices in each of the countries where it operates. In Germany, Bulgaria, France, Hungary and Italy, the lending and insurance offer of Personal Finance has been complemented by savings products.

A partnership of the BNP Paribas Personal Finance homogeneous group is tested individually for impairment.

**Real Estate**: BNP Paribas Real Estate serves the needs of its clients, whether institutional investors, corporates, public entities or individuals, at all stages of the life cycle of their property (from the conception of a construction project to its daily management).

**Turk Ekonomi Bankasi**: Present mostly in Turkey, Turk Ekonomi Bankasi offers its customers (Retail, Corporate and SME) a wide array of financial products and services, including retail and private banking, treasury and capital markets services, and financing.

**Wealth Management**: BNP Paribas Wealth Management encompasses the private banking activities of BNP Paribas and serves a clientele of wealthy individuals, shareholder families and entrepreneurs seeking a one-stop shop for all their wealth management and financial needs.

**Corporate Banking:** Corporate Banking combines financing solutions to corporates, all transaction banking products, corporate finance advisory services in mergers and acquisitions and primary equity activities.

**Global Markets**: Global Markets provides investment, hedging, financing and research services across asset classes, to corporate and institutional clients – as well as private and retail banking networks. The sustainable, long-term business model of Global Markets connects clients to capital markets throughout EMEA (Europe, Middle East & Africa), Asia Pacific and the Americas, with innovative solutions and digital platforms. Global Markets includes activities of Fixed Income, Currencies & Commodities and Equity & Prime Services.

**Securities Services**: BNP Paribas Securities Services is one of the major global players in securities services and provides integrated solutions for all actors involved in the investment cycle, sell side, buy side and issuers.

Goodwill impairment tests are based on three different methods: observation of transactions related to comparable businesses, share price data for listed companies with comparable businesses, and discounted future cash flows (DCF).

If one of the two comparables-based methods indicates the need for impairment, the DCF method is used to validate the results and determine the amount of impairment required.

The DCF method is based on a number of assumptions in terms of future revenues, expenses and cost of risk (cash flows) based on medium-term business plans over a period of five years. Cash flow projections beyond the 5-year forecast period are based on a growth rate to perpetuity and are normalised when the short-term environment does not reflect the normal conditions of the economic cycle.

The key parameters which are sensitive to the assumptions made are the cost of capital, the cost/income ratio, the cost of risk and the growth rate to perpetuity.



Cost of capital is determined on the basis of a risk-free rate, an observed market risk premium weighted by a risk factor based on comparables specific to each homogeneous group of businesses. The values of these parameters are obtained from external information sources.

Allocated capital is determined for each homogeneous group of businesses based on the "Common Equity Tier One" regulatory requirements for the legal entity to which the homogeneous group of businesses belongs, with a minimum of 7%.

The growth rate to perpetuity used is 2% for mature economies. For CGUs implemented in countries with high levels of inflation, a specific add-on is taken into account (calculated according to inflation rates disclosed by external sources).

The following table shows the sensitivity of cash generating unit valuations to changes in the value of parameters used in the DCF calculation: the cost of capital, the cost/income ratio in terminal value, the cost of risk in terminal value and the growth rate to perpetuity.

In consideration of the increased regulatory capital requirements for BNL banca commerciale, the goodwill allocated to the BNL bc homogeneous group (EUR 917 million) had been impaired in its entirety in 2015.

In consideration of additional banking levies in Poland and the increase in regulatory capital requirements for BGZ, the allocated goodwill has been impaired in its entirety in 2016 (EUR 127 million).

• Sensitivity of the main goodwill valuations to a 10-basis point change in the cost of capital, a 1% change in the cost/income ratio in terminal value, a 5 % change of the cost of risk in terminal value and a 50-basis point change in the growth rate to perpetuity

In millions of euros	BancWest	Personal Finance
Cost of capital	7.4%	9.3%
Adverse change (+10 basis points)	(172)	(197)
Positive change (- 10 basis points)	179	203
Cost/income ratio	60.6%	47.4%
Adverse change (+ 1 %)	(367)	(594)
Positive change (-1 %)	367	594
Cost of risk	(220)	(1,504)
Adverse change (+ 5 %)	(99)	(470)
Positive change (- 5 %)	99	470
Growth rate to perpetuity	2.0%	2.2%
Adverse change (-50 basis points)	(332)	(501)
Positive change (+50 basis points)	400	578

For the BancWest and Personal Finance homogeneous groups of businesses, there would be no grounds for goodwill impairment even if the four most adverse scenarios contained in the table were applied to the impairment test.



# TECHNICAL RESERVES OF INSURANCE COMPANIES

In millions of euros	31 December 2016	31 December 2015
Liabilities related to insurance contracts	141,368	135,664
Gross technical reserves		
Unit-linked contracts	52,314	50,082
Other insurance contracts	89,054	85,582
Liabilities related to financial contracts with discretionary participation feature	34,719	33,516
Policyholders' surplus reserve - liability	17,539	15,863
Total technical reserves of insurance companies	193,626	185,043
Liabilities related to unit-linked financial contracts (1)	3,624	2,259
Total liabilities related to contracts written by insurance companies	197,250	187,302

<sup>(1)</sup>Liabilities related to unit-linked financial contracts are included in "Due to customers" (note 4.g)

The policyholders' surplus reserve arises from the application of shadow accounting. It represents the interest of policyholders within French and Italian life insurance subsidiaries in unrealised gains and losses and impairment losses on assets where the benefit paid under the policy is linked to the return on those assets. It is obtained from stochastic calculations modelling the unrealised gains and losses attributable to policyholders based on economic scenarios and assumptions as regards rates paid to customers and new business inflows. For France, this resulted in an interest of 90% in 2016, unchanged from 2015.

The movement in liabilities related to insurance contracts breaks down as follows:

In millions of euros	Year to 31 Dec. 2016	Year to 31 Dec. 2015
Liabilities related to insurance contracts at start of period	187,302	177,648
Additions to insurance contract technical reserves and deposits taken on financial contracts related to life insurance	23,098	22,040
Claims and benefits paid	(14,694)	(14,874)
Effect of changes in value of admissible investments related to unit-linked business	979	2,143
Effect of movements in exchange rates	474	300
Effect of changes in the scope of consolidation	91	45
Liabilities related to insurance contracts at end of period	197,250	187,302

See note 4.1 for details of reinsurers' share of technical reserves.



# 4.q Provisions for contingencies and charges

# Provisions for contingencies and charges by type

In millions of euros	31 Dec. 2015	Net additions to provisions	Provisions used	Changes in value recognised directly in equity	Effect of movements in exchange rates and other movements	31 Dec. 2016
Provisions for employee benefits	6,681	995	(780)	323	(30)	7,189
of which post-employment benefits (note 6.b)	4,497	(13)	(192)	311	(13)	4,590
of which post-employment healthcare benefits (note 6.b)	150	(8)		12	1	155
of which provision for other long-term benefits (note 6.c)	1,182	317	(219)		(13)	1,267
of which provision for voluntary departure, early retirement plans, and headcount adaptation plan (note 6.d)	342	233	(75)		(5)	495
of which provision for share-based payments (note 6.e)	510	466	(294)			682
Provisions for home savings accounts and plans	169	5	-		-	174
Provisions for credit commitments (note 2.g)	975	56	(48)		15	998
Provisions for litigations	1,590	297	(227)		(25)	1,635
Other provisions for contingencies and charges	1,930	188	(315)		2	1,805
Total provisions for contingencies and charges	11,345	1,541	(1,370)	323	(38)	11,801

# • Provisions and discount for home savings accounts and plans

In millions of euros	31 December 2016	31 December 2015
Deposits collected under home savings accounts and plans	17,938	17,429
of which deposits collected under home savings plans	15,663	15,016
Aged more than 10 years	3,230	3,424
Aged between 4 and 10 years	5,645	4,503
Aged less than 4 years	6,788	7,089
Outstanding loans granted under home savings accounts and plans	112	164
of which loans granted under home savings plans	19	29
Provisions and discount recognised for home savings accounts and plans	176	172
provisions recognised for home savings plans	172	166
provisions recognised for home savings accounts	2	3
discount recognised for home savings accounts and plans	2	3



### 4.r OFFSETTING OF FINANCIAL ASSETS AND LIABILITIES

The following tables present the amounts of financial assets and liabilities before and after offsetting. This information, required by IFRS 7, aims to enable the comparability with the accounting treatment applicable in accordance with generally accepted accounting principles in the United States (US GAAP), which are less restrictive than IAS 32 as regards offsetting.

"Amounts set off on the balance sheet" have been determined according to IAS 32. Thus, a financial asset and a financial liability are offset and the net amount presented on the balance sheet when, and only when, the Group has a legally enforceable right to set off the recognised amounts and intends either to settle on a net basis, or to realise the asset and settle the liability simultaneously. Amounts set off derive mainly from repurchase agreements and derivative instruments traded with clearing houses.

The "impacts of master netting agreements and similar agreements" are relative to outstanding amounts of transactions within an enforceable agreement, which do not meet the offsetting criteria defined by IAS 32. This is the case of transactions for which offsetting can only be performed in case of default, insolvency or bankruptcy of one of the contracting parties.

"Financial instruments given or received as collateral" include guarantee deposits and securities collateral recognised at fair value. These guarantees can only be exercised in case of default, insolvency or bankruptcy of one of the contracting parties.

Regarding master netting agreements, the guarantee deposits received or given in compensation for the positive or negative fair values of financial instruments are recognised in the balance sheet in accrued income or expenses and other assets or liabilities.



In millions of euros, at 31 December 2016	Gross amounts of financial assets	Gross amounts set off on the balance sheet	Net amounts presented on the balance sheet	Impact of Master Netting Agreements (MNA) and similar agreements	Financial instruments received as collateral	Net amounts
Assets						
Financial instruments at fair value through profit or loss						
Trading securities	123,679		123,679			123,679
Loans	525		525			525
Repurchase agreements	274,012	(122,295)	151,717	(26,537)	(121,424)	3,756
Instruments designated as at fair value through profit or loss	87,734	(90)	87,644			87,644
Derivative financial instruments (including derivatives used for hedging purposes)	481,412	(135,117)	346,295	(267,679)	(35,163)	43,453
Loans and receivables due from customers and credit institutions	760,831	(1,187)	759,644	(900)	(4,118)	754,626
of which repurchase agreements	5,145		5,145	(900)	(4,118)	127
Accrued income and other assets	117,254	(1,287)	115,967		(33,090)	82,877
of which guarantee deposits paid	66,722		66,722		(33,090)	33,632
Other assets not subject to offsetting	491,488		491,488			491,488
TOTAL ASSETS	2,336,935	(259,976)	2,076,959	(295,116)	(193,795)	1,588,048

In millions of euros, at 31 December 2016	Gross amounts of financial liabilities	Gross amounts set off on the balance sheet	Net amounts presented on the balance sheet	Impact of Master Netting Agreements (MNA) and similar agreements	Financial instruments given as collateral	Net amounts
Liabilities						
Financial instruments at fair value through profit or loss						
Trading securities	70,326		70,326			70,326
Borrowings	4,190		4,190			4,190
Repurchase agreements	301,311	(122,295)	179,016	(26,397)	(150,329)	2,290
Instruments designated as at fair value through profit or loss	54,166	(90)	54,076			54,076
Derivative financial instruments (including derivatives used for hedging purposes)	473,483	(135,117)	338,366	(267,679)	(35,230)	35,457
Due to customers and to credit institutions	842,800	(1,187)	841,613	(1,040)	(5,924)	834,649
of which repurchase agreements	7,054		7,054	(1,040)	(5,924)	90
Accrued expense and other liabilities	100,694	(1,287)	99,407		(30,918)	68,489
of which guarantee deposits received	54,249		54,249		(30,918)	23,331
Other liabilities not subject to offsetting	384,745		384,745			384,745
TOTAL LIABILITIES	2,231,715	(259,976)	1,971,739	(295,116)	(222,401)	1,454,222



In millions of euros, at 31 December 2015	Gross amounts of financial assets	Gross amounts set off on the balance sheet	Net amounts presented on the balance sheet	Impact of Master Netting Agreements (MNA) and similar agreements	Financial instruments received as collateral	Net amounts
Assets						
Financial instruments at fair value through profit or loss						
Trading securities	133,500		133,500			133,500
Loans	433		433			433
Repurchase agreements	252,675	(121,325)	131,350	(19,161)	(111,526)	663
Instruments designated as at fair value through profit or loss	83,076		83,076			83,076
Derivative financial instruments (including derivatives used for hedging purposes)	486,881	(132,194)	354,687	(272,364)	(34,620)	47,703
Loans and receivables due from customers and credit institutions	727,212	(1,288)	725,924	(1,165)	(6,784)	717,975
of which repurchase agreements	7,990		7,990	(1,165)	(6,784)	41
Accrued income and other assets	108,703	(685)	108,018		(38,335)	69,683
of which guarantee deposits paid	65,590		65,590		(38,335)	27,255
Other assets not subject to offsetting	457,205		457,205			457,205
TOTAL ASSETS	2,249,685	(255,492)	1,994,193	(292,690)	(191,265)	1,510,238

In millions of euros, at 31 December 2015	Gross amounts of financial liabilities	Gross amounts set off on the balance sheet	Net amounts presented on the balance sheet	Impact of Master Netting Agreements (MNA) and similar agreements	Financial instruments given as collateral	Net amounts
Liabilities						
Financial instruments at fair value through profit or loss						
Trading securities	82,544		82,544			82,544
Borrowings	3,893		3,893			3,893
Repurchase agreements	274,203	(121,325)	152,878	(18,996)	(130,494)	3,388
Instruments designated as at fair value through profit or loss	53,118		53,118			53,118
Derivative financial instruments (including derivatives used for hedging purposes)	479,090	(132,194)	346,896	(272,364)	(38,496)	36,036
Due to customers and to credit institutions	785,743	(1,288)	784,455	(1,330)	(9,136)	773,989
of which repurchase agreements	10,703		10,703	(1,330)	(9,136)	237
Accrued expense and other liabilities	89,314	(685)	88,629		(34,730)	53,899
of which guarantee deposits received	50,284		50,284		(34,730)	15,554
Other liabilities not subject to offsetting	381,703		381,703			381,703
TOTAL LIABILITIES	2,149,608	(255,492)	1,894,116	(292,690)	(212,856)	1,388,570



# 4.s TRANSFERS OF FINANCIAL ASSETS

Financial assets that have been transferred but not derecognised by the Group are mainly composed of securities sold temporarily under repurchase agreements or securities lending transactions, as well as securitised assets. The liabilities associated to securities temporarily sold under repurchase agreements consist of debts recognised under the "repurchase agreements" heading. The liabilities associated to securitised assets consist of the securitisation notes purchased by third parties.

# Securities lending, repurchase agreements and other transactions:

	31 Decem	ber 2016	31 December 2015			
In millions of euros, at	Carrying amount of transferred assets	Carrying amount of associated liabilities	Carrying amount of transferred assets	Carrying amount of associated liabilities		
Securities lending operations						
Securities at fair value through profit or loss	2,800		3,870			
Securities classified as loans and receivables	-		12			
Available-for-sale financial assets	5,546		2,970			
Repurchase agreements						
Securities at fair value through profit or loss	39,642	38,121	39,631	38,602		
Securities classified as loans and receivables	356	314	1,093	1,090		
Available-for-sale financial assets	8,967	8,960	10,373	10,356		
Other transactions						
Securities at fair value through profit or loss	195	195	327	327		
Total	57,506	47,590	58,276	50,375		

# • Securitisation transactions partially refinanced by external investors, whose recourse is limited to the transferred assets:

In millions of euros, at 31 December 2016	Carrying amount of transferred assets	Carrying amount of associated liabilities	Fair value of transferred assets	Fair value of associated liabilities	Net position
Securitisation					
Loans and receivables	15,002	13,596	15,477	13,617	1,860
Available-for-sale financial assets	277	131	279	127	152
Total	15,279	13,727	15,756	13,744	2,012

In millions of euros, at 31 December 2015	Carrying amount of transferred assets	Carrying amount of associated liabilities	Fair value of transferred assets	Fair value of associated liabilities	Net position
Securitisation					
Loans and receivables	16,189	15,088	16,839	15,242	1,597
Available-for-sale financial assets	298	295	299	299	<u> </u>
Total	16,487	15,383	17,138	15,541	1,597

There have been no significant transfers leading to partial or full derecognition of the financial assets where the Bank has a continuing involvement in them.



# 5. FINANCING COMMITMENTS AND GUARANTEE COMMITMENTS

# 5.a FINANCING COMMITMENTS GIVEN OR RECEIVED

Contractual value of financing commitments given and received by the Group:

In millions of euros	31 December 2016	31 December 2015
Financing commitments given		
- to credit institutions	3,833	5,879
- to customers	283,326	269,937
Confirmed financing commitments	219,320	209,425
Other commitments given to customers	64,006	60,512
Total financing commitments given	287,159	275,816
Financing commitments received		
- from credit institutions	106,964	100,343
- from customers	2,145	1,601
Total financing commitments received	109,109	101,944

# 5.b GUARANTEE COMMITMENTS GIVEN BY SIGNATURE

In millions of euros	31 December 2016	31 December 2015
Guarantee commitments given		
- to credit institutions	11,696	11,995
- to customers	117,281	109,892
Property guarantees	1,392	1,206
Sureties provided to tax and other authorities, other sureties	46,661	45,813
Other guarantees	69,228	62,873
Total guarantee commitments given	128,977	121,887



# **5.c** OTHER GUARANTEE COMMITMENTS

# Financial instruments given as collateral:

In millions of euros	31 December 2016	31 December 2015
Financial instruments (negotiable securities and private receivables) lodged with central banks and eligible for use at any time as collateral for refinancing transactions after haircut	121,349	113,192
- Used as collateral with central banks - Available for refinancing transactions	22,529 98,820	20,153 93,039
Securities sold under repurchase agreements	322,308	275,497
Other financial assets pledged as collateral for transactions with credit institutions, financial customers or subscribers of covered bonds issued by the Group <sup>(1)</sup>	141,674	120,871

<sup>(1)</sup>Notably including "Société de Financement de l'Économie Française" and "Caisse de Refinancement de l'Habitat" financing.

Financial instruments given as collateral by the Group that the beneficiary is authorised to sell or reuse as collateral amounted to EUR 428,421 million at 31 December 2016 (EUR 357,722 million at 31 December 2015).

### • Financial instruments received as collateral:

In millions of euros	31 December 2016	31 December 2015
Financial instruments received as collateral (excluding repurchase agreements)	114,550	83,649
of which instruments that the Group is authorised to sell and reuse as collateral	90,959	59,817
Securities received under repurchase agreements	288,087	266,093

The financial instruments received as collateral or under repurchase agreements that the Group effectively sold or reused as collateral amounted to EUR 245,149 million at 31 December 2016 (compared with EUR 207,333 million at 31 December 2015).



# 6. SALARIES AND EMPLOYEE BENEFITS

### **6.a** SALARY AND EMPLOYEE BENEFIT EXPENSE

In millions of euros	Year to 31 Dec. 2016	Year to 31 Dec. 2015
Fixed and variable remuneration, incentive bonuses and profit-sharing	12,067	11,882
Employee benefit expense	3,787	3,660
Payroll taxes	548	519
Total salary and employee benefit expense	16,402	16,061

# **6.b** Post-employment benefits

IAS 19 distinguishes between two categories of plans, each handled differently depending on the risk incurred by the entity. When the entity is committed to paying a fixed amount, stated as a percentage of the beneficiary's annual salary, for example, to an external entity handling payment of the benefits based on the assets available for each plan member, it is described as a defined-contribution plan. Conversely, when the entity's obligation is to manage the financial assets funded through the collection of contributions from employees and to bear the cost of benefits itself or to guarantee the final amount subject to future events, it is described as a defined-benefit plan. The same applies, if the entity entrusts management of the collection of premiums and payment of benefits to a separate entity, but retains the risk arising from management of the assets and/or from future changes in the benefits.

### • Defined-contribution pension plans for Group entities

The BNP Paribas Group has implemented over the past few years a wide campaign of converting defined-benefit plans into defined-contribution plans.

Thus, in France, the BNP Paribas Group pays contributions to various nationwide basic and top-up pension schemes. BNP Paribas SA and certain subsidiaries have set up a funded pension plan under a company-wide agreement. Under this plan, employees will receive an annuity on retirement in addition to the pension paid by nationwide schemes.

Since defined-benefit plans have been closed to new employees in most countries outside France, they are offered the benefit of joining defined-contribution pension plans.

The amount paid into defined-contribution post-employment plans for the year to 31 December 2016 was EUR 604 million, compared with EUR 606 million for the year to 31 December 2015.



The breakdown by major contributors is determined as follows:

Contribution amount In millions of euros	Year to 31 Dec. 2016	Year to 31 Dec. 2015
France	306	299
Italy	62	60
UK	51	57
USA	43	38
Turkey	43	43
Others	99	109
TOTAL	604	606

In Italy, the plan introduced by BNL is funded by employer contributions (4% of salaries) and employee contributions (2% of salaries). Employees can also make additional voluntary contributions.

In the United Kingdom, the employer contributes 12% of salaries for the majority of employees; employees can make additional voluntary contributions.

In the US, the bank matches the voluntary contributions made by employees, within certain limits.

# • Main defined-benefit pension plans for Group entities, of which indemnities payable on retirement

### - Defined-benefit plans

In Belgium, BNP Paribas Fortis funds a defined-benefit plan, based on final salary and number of years of service, for its management and employees who joined the bank before its pension plans were harmonised on 1 January 2002. Actuarial liabilities under this scheme are pre-funded at 94 % at 31 December 2016 (compared with 97 % at 31 December 2015) through AG Insurance, in which the BNP Paribas Group owns a 25% equity interest.

BNP Paribas Fortis senior managers are covered by a top-up pension plan, paying a lump sum based on the number of years of service and final salary. This plan is pre-funded at 83 % as at 31 December 2016 (85 % at 31 December 2015) through AXA Belgium and AG Insurance. Since 1 January 2015, senior managers benefit from a defined-contribution scheme.

The other employees benefit as well from the defined-contribution scheme.

Since there is a legal obligation for the employer to guarantee a minimum return on financial assets invested under defined-benefit pension plans, a provision was recognised for these defined-contribution schemes, as this guarantee is not entirely covered by the insurance company.

In France, BNP Paribas pays a top-up banking industry pension arising from rights acquired to 31 December 1993 by retired employees and active employees in service at that date. At 31 December 2016, the Group's residual obligations for employees of BNP origin were recognised on the balance sheet in full.

The defined-benefit plans previously granted to Group executives formerly employed by BNP, Paribas or Compagnie Bancaire have all been closed to new employees and converted into top-up type schemes. The amounts allocated to residual beneficiaries, subject to their presence within the Group at retirement, were fixed when these schemes were closed. At 31 December 2016, 96 % of these pension plans were funded through insurance companies (93 % at 31 December 2015).



In the United Kingdom, defined-benefit pension plans (pension funds) still exist but are closed to new employees. Under these plans, the defined pension is generally based on final salary and number of years of service. Pension schemes are managed by independent management bodies (Trustees). At 31 December 2016, obligations for all UK entities were 107 % covered by financial assets, compared with 109 % at 31 December 2015.

In Switzerland, liabilities relate to top-up pension plans based on the principle of defined-contribution schemes with guaranteed returns, paying an annuity under pre-defined terms. These schemes are managed by a foundation. At the end of 2016, obligations were 85 % covered by financial assets, compared with 88 % at the end of 2015.

In the United States, defined-benefit pension plans are based on annual vesting rights to a lump sum comprising a pension expressed as a percentage of annual salary and paying interest at a pre-defined rate. These plans are closed to new entrants and have offered almost no new vesting rights since 2012. At 31 December 2016, the obligation was 66 % covered by financial assets, (70 % at 31 December 2015).

In Turkey, the pension plan replaces the national pension scheme (these obligations are measured based on the terms of the eventual transfer to the Turkish State) and offers guarantees exceeding the minimal legal requirements. At the end of 2016, obligations under this plan are fully funded by financial assets held with an external foundation; these financial assets exceed the related obligations, but this surplus is not recognised as an asset by the Group.

### - Other post-employment benefits

Group employees also receive various other contractual post-employment benefits, such as indemnities payable on retirement, determined according to minimal legal requirements (Labour Code, collective agreements) or according to specific company-level agreements.

In France, the obligations for these benefits are funded through a contract held with a third-party insurer. At 31 December 2016, this obligation was 92 % covered by financial assets, compared with 85 % at 31 December 2015.

In other countries, the gross obligations of the Group related to these benefits are mainly concentrated in Italy. They are representative of rights vested up to 31 December 2006, when pension reforms changed Italian termination indemnity schemes into defined-contribution plans.



# • Obligations under defined-benefit plans and other post-employment benefits

- Assets and liabilities recognised on the balance sheet

In millions of euros, at 31 December 2016	Defined-benefit obligation arising from wholly or partially funded plans	Defined- benefit obligation arising from unfunded plans	Present value of defined- benefit obligation	Fair value of plan assets	Fair value of reimburse- ment rights (1)	Effect of asset ceiling	Net obligation	benefit plans	of which net assets of defined- benefit plans	value of reimburse-	of which obligation recognised in the balance sheet for defined-benefit plans
Belgium	3,125	19	3,144	(52)	(2,877)		215	(2,877)		(2,877)	3,092
France	1,327	125	1,452	(1,227)			225				225
UK	1,678	1	1,679	(1,797)			(118)	(133)	(133)		15
Switzerland	1,143	12	1,155	(972)			183				183
USA	704	203	907	(589)			318	(4)	(4)		322
Italy		387	387				387				387
Turkey	270	35	305	(460)		190	35				35
Others	604	198	802	(475)	(49)		278	(53)	(4)	(49)	331
TOTAL	8,851	980	9,831	(5,572)	(2,926)	190	1,523	(3,067)	(141)	(2,926)	4,590

In millions of euros, at 31 December 2015	Defined-benefit obligation arising from wholly or partially funded plans	Defined- benefit obligation arising from unfunded plans	Present value of defined- benefit obligation	Fair value of plan assets	Fair value of reimburse- ment rights <sup>(1)</sup>	Effect of asset ceiling	Net obligation	of which asset recognised in the balance sheet for defined- benefit plans	of which net assets of defined- benefit plans	of which fair value of reimburse- ment rights	of which obligation recognised in the balance sheet for defined-benefit plans
Belgium	3,011	17	3,028	(38)	(2,912)		78	(2,912)		(2,912)	2,990
France	1,422	134	1,556	(1,224)			332				332
UK	1,460	1	1,461	(1,587)			(126)	(131)	(131)		5
Switzerland	1,080	14	1,094	(954)			140				140
USA	681	179	860	(604)			256	(2)	(2)		258
Italy		390	390				390				390
Turkey	281	32	313	(484)		203	32				32
Others	591	228	819	(474)	(27)		318	(32)	(5)	(27)	350
TOTAL	8,526	995	9,521	(5,365)	(2,939)	203	1,420	(3,077)	(138)	(2,939)	4,497

<sup>(1)</sup> The reimbursement rights are principally found on the balance sheet of the Group's insurance subsidiaries and associated companies - notably AG Insurance with respect to BNP Paribas Fortis' defined-benefit plan - to hedge their commitments to other Group entities that were transferred to them to cover the post-employment benefits of certain employee categories.



Change in the present value of the defined-benefit obligation

In millions of euros	Year to 31 Dec. 2016	Year to 31 Dec. 2015
Present value of defined-benefit obligation at start of period	9,521	9,604
Current service cost	270	293
Interest cost	201	181
Past service cost	(36)	(5)
Settlements	(65)	-
Actuarial (gains)/losses on change in demographic assumptions	7	22
Actuarial (gains)/losses on change in financial assumptions	734	(346)
Actuarial (gains)/losses on experience gaps	(86)	(1)
Actual employee contributions	24	24
Benefits paid directly by the employer	(112)	(123)
Benefits paid from assets/reimbursement rights	(441)	(477)
Exchange rate (gains)/losses on obligation	(229)	241
(Gains)/losses on obligation related to changes in the consolidation scope	43	108
Present value of defined-benefit obligation at end of period	9,831	9,521

Change in the fair value of plan assets and reimbursement rights

	Plan a	assets	Reimburse	ment rights
In millions of euros	Year to 31 Dec. 2016	Year to 31 Dec. 2015	Year to 31 Dec. 2016	Year to 31 Dec. 2015
Fair value of assets at start of period	5,365	5,094	2,939	2,802
Expected return on assets	137	126	55	40
Settlements	(57)			
Actuarial gains/(losses) on assets	392	99	18	184
Actual employee contributions	14	14	10	10
Employer contributions	206	112	94	114
Benefits paid from assets	(234)	(264)	(207)	(213)
Exchange rate gains/(losses) on assets Gains/(losses) on assets related to changes in the consolidation	(287)	179		
scope	37	4	17	3
Others	(1)	1		(1)
Fair value of assets at end of period	5,572	5,365	2,926	2,939



- Components of the cost of defined-benefit plans

In millions of euros	Year to 31 Dec. 2016	Year to 31 Dec. 2015
Service costs	226	288
Current service cost	270	293
Past service cost	(36)	(5)
Settlements	(8)	-
Net financial expense	27	34
Interest cost	201	181
Interest income on plan asset	(119)	(106)
Interest income on reimbursement rights	(55)	(41)
Total recognised in salary and employee benefit expense	253	322

- Other items recognised directly in equity

In millions of euros	Year to 31 Dec. 2016	Year to 31 Dec. 2015
Other items recognised directly in equity	(291)	639
Actuarial (losses)/gains on plan assets or reimbursement rights	410	283
Actuarial (losses)/gains of demographic assumptions on the present value of obligations	(7)	(22)
Actuarial (losses)/gains of financial assumptions on the present value of obligations	(734)	346
Experience (losses)/gains on obligations	86	1
Variation of the effect of assets limitation	(46)	31



Main actuarial assumptions used to calculate obligations

In the Eurozone, United Kingdom and United States, the Group discounts its obligations using the yields of high quality corporate bonds, with a term consistent with the duration of the obligations.

The ranges of rates used are as follows:

	31 Decen	nber 2016	31 December 2015		
In %	Discount rate	Compensation increase rate (1)	Discount rate	Compensation increase rate <sup>(1)</sup>	
Belgium	0.60%-1.40%	2.60%-3.20%	0.40%-2.00%	2.40%-3.30%	
France	0.10%-1.30%	2.00%	0.60%-2.00%	2.30%-3.30%	
UK	1.50%-2.80%	2.00%-4.70%	2.50%-3.70%	2.00%-4.70%	
Switzerland	0.00%-0.60%	1.40%	0.40%-0.80%	1.90%	
USA	1.95%-4.15%	4.00%	4.40%	4.00%	
Italy	0.80%-1.80%	1.40%-1.70%	0.80%-2.00%	1.80%-2.90%	
Turkey	10.00%-10.15%	6.00%	10.30%	6.00%	

<sup>(1)</sup> Including price increases (inflation)

Observed weighted average rates are as follows:

- In the Eurozone: 1.04 % at 31 December 2016 (1.48 % at 31 December 2015),
- In the United Kingdom: 2.61 % at 31 December 2016 (3.70 % at 31 December 2015),
- In Switzerland: 0.60 % at 31 December 2016 (0.80% at 31 December 2015).

The impact of a 100 bp change in discount rates on the present value of post-employment benefit obligations is as follows:

	31 Decemb	per 2016	31 December 2015			
Change in the present value of obligations In millions of euros	Discount rate -100bp	Discount rate +100bp	Discount rate -100bp	Discount rate +100bp		
Belgium	337	(288)	277	(236)		
France	167	(139)	156	(131)		
UK	409	(299)	389	(292)		
Switzerland	114	(155)	102	(140)		
USA	111	(95)	106	(91)		
Italy	35	(31)	30	(30)		
Turkey	16	(13)	17	(14)		



- Actual rate of return on plan assets and reimbursement rights over the period

	Year to 31	Dec. 2016	Year to 31	Dec. 2015
In %	Range of value (reflecting the existence of several plans in the same country)	Weighted average rates	Range of value (reflecting the existence of several plans in the same country)	Weighted average rates
Belgium	0.50%-5.00%	2.60%	1.10%-6.00%	3.72%
France	3.20%	3.20%	3.50%	3.50%
UK	3.10%-28.40%	23.30%	2.30%-6.90%	5.82%
Switzerland	1.80%-2.40%	1.82%	1.70%-5.10%	1.84%
USA	1.70%-6.00%	3.57%	1.11%-2.00%	1.48%
Turkey	10.00%	10.00%	10.80%	10.80%

### Breakdown of plan assets

	31 December 2016							31 Decen	nber 2015			
In %	Shares	Government al bonds	Non- Government al bonds	Real-estate	Deposit account	Others	Shares	Government al bonds	Non- Government al bonds	Real-estate	Deposit account	Others
Belgium	6%	51%	22%	2%	0%	19%	6%	56%	18%	2%	0%	18%
France <sup>(1)</sup>	6%	67%	19%	8%	0%	0%	7%	66%	18%	9%	0%	0%
UK	30%	39%	8%	0%	2%	21%	29%	54%	9%	0%	2%	6%
Switzerland	31%	37%	0%	17%	2%	13%	38%	32%	0%	14%	3%	13%
USA	24%	36%	13%	0%	2%	25%	47%	35%	13%	2%	1%	2%
Turkey	0%	0%	0%	5%	94%	1%	0%	0%	0%	5%	93%	2%
Others	6%	12%	9%	1%	16%	56%	7%	13%	8%	1%	19%	52%
GROUP	15%	43%	13%	4%	7%	18%	17%	47%	12%	4%	7%	13%

<sup>(</sup>I)In France, the breakdown of plan assets reflects the breakdown of the general fund of the insurance company through which the Group's obligations are funded.

The Group introduced an asset management governance for assets backing defined-benefit pension plan commitments, the main objectives of which are the management and control of the risks in term of investment.

It sets out investment principles, in particular, by defining an investment strategy for plan assets, based on financial objectives and financial risk management, to specify the way in which plan assets have to be managed, via financial management servicing contracts.

The investment strategy is based on an assets and liabilities management analysis that should be realised at least on an annual basis for plans with assets in excess of EUR 100 million and every three years for plans with assets of between EUR 20 and EUR 100 million.

# • Post-employment healthcare benefits

The Group offers some healthcare benefit plans for retired employees, mainly in the United States and Belgium. These plans are mainly closed to new entrants.

At the end of 2016, the healthcare benefit plan of Bank of the West in the United States was closed, rights have been frozen and conditions of eligibility have been modified for some employees.



The current value of post-employment healthcare benefit obligations stood at EUR 155 million at 31 December 2016, compared with EUR 150 million at 31 December 2015, i.e. an increase of EUR 5 million in 2016, of which EUR 12 million recognised directly in shareholders' equity.

### 6.c OTHER LONG-TERM BENEFITS

BNP Paribas offers its employees various long-term benefits, mainly long-service awards, the ability to save up paid annual leave in time savings accounts, and certain guarantees protecting them in the event they become incapacitated. The net provision amounted to EUR 533 million at 31 December 2016 (EUR 546 million at 31 December 2015).

As part of the Group's variable compensation policy, annual deferred compensation plans are set up for certain high-performing employees or pursuant to special regulatory frameworks. Under these plans, payment is deferred over time and is subject to the performance achieved by the business lines, divisions and Group.

Since 2013, BNP Paribas has introduced a Group loyalty scheme with a cash payment, at the end of a three-year vesting period, which fluctuates according to the Group's intrinsic performance. The aim of this loyalty scheme is to make different categories of managerial staff partners in the Group's development and profitability objectives. These personnel are representative of the Group's talent and the breadth of its managerial framework i.e. senior managers, managers in key positions, line managers and experts, high-potential managers, high-performing young executives with good career development prospects and key contributors to the Group's results.

The amounts allocated under this plan are linked to changes in the Group's operational performance over three years (for 80%) and to the achievement of the Group's Corporate Social Responsibility (CSR) targets (for 20%). These nine targets are in line with the four pillars on which the Group's CSR policy is based. In addition, the final payment is subject to continuous service within the Group between the grant date and the payment date, provided that the Group's operating income and pre-tax income for the year prior to payment are strictly positive. For employees subject to special regulatory frameworks, this loyalty scheme is adjusted in accordance with the CRD4 European Directive.

The net obligation related to deferred compensation plans and loyalty schemes amounts to EUR 635 million at 31 December 2016 (EUR 532 million at 31 December 2015).

In millions of euros	31 December 2016	31 December 2015
Net provisions for other long-term benefits	1,168	1,078
Asset recognised in the balance sheet under the other long-term benefits	(99)	(104)
Obligation recognised in the balance sheet under the other long-term benefits	1,267	1,182



### **6.d** TERMINATION BENEFITS

BNP Paribas has implemented a number of voluntary redundancy plans and headcount adaptation plans for employees who meet certain eligibility criteria. The obligations to eligible active employees under such plans are provided for as soon as a bilateral agreement or a bilateral agreement proposal for a particular plan is made.

In 2016, in France, CIB activities in BNP Paribas SA and BNP Paribas Arbitrage have set up in their respective scope a 3-year voluntary redundancy plan (from September 2015 to December 2018).

In millions of euros	31 December 2016	
Provision for voluntary departure, early retirement plans, and headcount adaptation plans	495	342

# 6.e SHARE-BASED PAYMENTS

SHARE-BASED LOYALTY, COMPENSATION AND INCENTIVE SCHEMES

Until 2012, BNP Paribas set up several share-based payment schemes for certain employees: performance shares plans and stock subscription or purchase plans.

After 2012, only some cash-settled long term compensation plans are still share price-linked, especially for employees whose activities are likely to have an impact on the Group's risk exposure.

### · Deferred share price-linked, cash-settled compensation plans

As part of the Group's variable remuneration policy, deferred annual compensation plans offered to certain high-performing employees or set up pursuant to special regulatory frameworks may entitle beneficiaries to variable compensation settled in cash but linked to the share price, payable over several years.

- Variable compensation for employees, subject to special regulatory frameworks

Since the publication of the Decree by the French ministry of finance on 13 December 2010, and following the provisions of the European Directive CRD4 of 26 July 2013 transposed into the French law in the Monetary and Financial Code by the Order of 20 February 2014 as well as the Decrees and Orders of 3 November 2014 and the delegated European regulation of 4 March 2014, the variable compensation plans apply to Group employees performing activities that may have a material impact on the Group's risk profile.

Under these plans, payment is deferred over time and is contingent on the performance achieved by the business lines, core businesses and Group.

Sums will mostly be paid in cash linked to the increase or decrease in the BNP Paribas share price.

Deferred variable compensation for other Group employees

Sums due under the annual deferred compensation plans for high-performing employees are partly paid in cash linked to the increase or decrease in the BNP Paribas share price.



### • Global Share-Based Incentive Plan (until 2012)

BNP Paribas set up a Global Share-Based Incentive Plan for some Group employees, including stock options and performance share awards.

The option exercise price under these plans is determined at the time of issuance and no discount is offered. The duration of the options granted is 8 years.

Performance shares awarded between 2009 and 2012 vest after a period of 3 or 4 years, depending on the case and provided that the employee is still a member of the Group. The compulsory holding period for performance shares is two years for France-based employees.

Since 2010, the conditional portion granted had been set at 100% of the total award for members of the BNP Paribas Group Executive Committee and senior managers and 20% for other beneficiaries.

Under stock option plans set up between 2003 and 2011, the performance condition was not fully met on seven out of thirty occasions and the adjustments described above were therefore implemented. Under performance share plans awarded between 2009 and 2012, the performance condition was not met on three out of ten occasions and the relevant contingent portion therefore lapsed.

All unexpired plans settle in a potential subscription of BNP Paribas shares.

### Expense of share-based payment

	,	Year to 31 Dec. 2016					
Expense / (revenue) in millions of euros	Performance share plans	Variable deferred compensation plans	Total expense	Total expense			
Prior deferred compensation plans		139	139	58			
Deferred compensation plans for the year		327	327	261			
Global Share-Based Incentive Plan	1		1	7			
Total	1	466	467	326			

### • Valuation of stock option plans and performance share plans

As required under IFRS 2, BNP Paribas attributes a value to stock options and performance shares granted to employees and recognises an expense, determined at the date of grant, calculated respectively on the basis of the fair value of the options and shares concerned. This initial fair value may not subsequently be adjusted for changes in the quoted market price of BNP Paribas shares. The only assumptions that may result in a revision of the fair value during the vesting period, and hence an adjustment in the expense, are those related to the population of beneficiaries (loss of rights) and internal performance conditions. The Group's share-based payment plans are valued by an independent specialist firm.



### • History of plans granted under the Global Share-Based Incentive Plan

The tables below give details of the characteristics and terms of all unexpired plans at 31 December 2016:

# Stock subscription option plan

Characteristics of the plan							Options outstanding at end of period	
Originating company	Date of grant	Number of grantees	Number of options granted (1)	Start date of exercise period	Option expiry date	Adjusted exercise price (in euros)	Number of options	Remaining period until expiry of options (years)
BNP Paribas SA (2)	06/04/2009	1,397	2,437,234	08/04/2013	05/04/2017	35.11	580,510	0.3
BNP Paribas SA (2)	05/03/2010	1,820	2,423,700	05/03/2014	02/03/2018	51.20	1,653,851	1.2
BNP Paribas SA (2)	04/03/2011	1,915	2,296,820	04/03/2015	04/03/2019	56.45	1,942,305	2.2
Total options outstanding at e	end of period						4,176,666	

<sup>(1)</sup> The number of options and the exercise price have been adjusted, where appropriate, for the detachment of pre-emptive subscription rights on 30 September 2009, in accordance with the regulations in force.

Based on this relative performance condition, the adjusted exercise price for these options has been set at EUR 67.74 instead of EUR 56.45 for 212,417 options under the 4 March 2011 plan, outstanding at the year-end.

### - Performance share plans

Characteristics of the plan							
Originating company	Date of grant  Number of grantees  Number of shares  Vesting date of holding period for shares granted (1)  Shares granted				shares outstanding at end of period		
BNP Paribas SA (2)	2009-2011					593	
BNP Paribas SA	06/03/2012	2,610	1,072,480	09/03/2015	09/03/2017	420	
BNP Paribas SA	06/03/2012	2,755	849,455	07/03/2016	07/03/2016	740	
Total shares outstanding at end of period							

<sup>(1)</sup> The vesting date for certain shares has been deferred due to the beneficiaries' absence on the date initially scheduled.

<sup>(2)</sup> The plan is subject to vesting conditions under which a proportion of the options granted to employees is conditional upon the performance of the BNP Paribas share relative to the Dow Jones EURO STOXX Banks index during the applicable holding period.

<sup>(2)</sup> The number of shares has been adjusted for the pre-emptive subscription rights allotted on 30 September 2009.



# • Movements over the past two years

- Stock subscription option plans

	Year to 31	Dec. 2016	Year to 31	Dec. 2015
	Number of options	Weighted average exercise price (in euros)	Number of options	Weighted average exercise price (in euros)
Options outstanding at 1 January	8,201,959	56.09	12,416,877	62.16
Options exercised during the period Options expired during the period	(682,500) (3,342,793)		(427,478) (3,787,440)	
Options outstanding at 31 December	4,176,666	51.98	8,201,959	56.09
Options exercisable at 31 December	4,176,666	51.98	8,201,959	56.09

The average quoted stock market price in 2016 is EUR 54.07 (EUR 56.61 in 2015).

- Performance share plans

	Year to 31 Dec. 2016	Year to 31 Dec. 2015	
	Number of shares	Number of shares	
Shares outstanding at 1 January	756,413	2,179,141	
Shares vested during the period Shares expired during the period	(731,055) (23,605)	(1,340,114) (82,614)	
Shares outstanding at 31 December	1,753	756,413	



# 7. ADDITIONAL INFORMATION

# 7.a CHANGES IN SHARE CAPITAL AND EARNINGS PER SHARE

At 31 December 2016, the share capital of BNP Paribas SA amounted to EUR 2,494,005,306, and was divided into 1,247,002,653 shares. The nominal value of each share is EUR 2. At 31 December 2015, the share capital amounted to EUR 2,492,770,306 and was divided into 1,246,385,153 shares.

### • Ordinary shares issued by BNP Paribas and held by the Group

	Proprietary transactions		Trading transactions <sup>(1)</sup>		Total	
	Number of shares	Carrying amount (in millions of euros)	Number of shares	Carrying amount (in millions of euros)	Number of shares	Carrying amount (in millions of euros)
Shares held at 31 December 2014	2,971,853	140	(3,243,468)	(160)	(271,615)	(20)
Acquisitions	895,726	47			895,726	47
Disposals	(903,592)	(47)			(903,592)	(47)
Shares delivered to employees	(1,340,114)	(59)			(1,340,114)	(59)
Other movements			3,081,539	151	3,081,539	151
Shares held at 31 December 2015	1,623,873	81	(161,929)	(9)	1,461,944	72
Acquisitions	1,365,397	61			1,365,397	61
Disposals	(1,407,897)	(63)			(1,407,897)	(63)
Shares delivered to employees	(731,055)	(35)			(731,055)	(35)
Capital decrease	(65,000)	(3)	-	-	(65,000)	(3)
Other movements			276,647	16	276,647	16
Shares held at 31 December 2016	785,318	41	114,718	7	900,036	48

<sup>(1)</sup> Transactions realised in the framework of an activity of trading and arbitrage transactions on equity indices.

At 31 December 2016, the BNP Paribas Group was a holder of 900,036 BNP Paribas shares representing an amount of EUR 48 million, which was recognised as a decrease in equity.

In 2016, BNP Paribas SA has decreased its capital by 65,000 shares, which were purchased on the market in 2015 (excluding the liquidity contract). These shares have been cancelled according to the decision made the Board of Directors on 16 December 2016.

Under the Bank's market-making agreement relating to the BNP Paribas share on the Italian market made with Exane BNP Paribas, and in line with the Code of Ethics recognised by the AMF, the Bank bought back 1,365,397 shares in 2016 at an average share price of EUR 44.56, and sold 1,407,897 shares at an average share price of EUR 44.89. At 31 December 2016, 57,500 shares worth EUR 3.2 million were held by BNP Paribas SA under this agreement.

From 1 January 2016 to 31 December 2016, 731,055 shares were delivered following the definitive award of performance shares to their beneficiaries.



### Preferred shares and Undated Super Subordinated Notes eligible as Tier 1 regulatory capital

- Preferred shares issued by the Group's foreign subsidiaries

BNP Paribas Personal Finance made in 2004 two issues of undated non-voting preferred shares through a structured entity governed by UK law and which is exclusively controlled. Since the first call date, these preferred shares are redeemable at par at the issuer's discretion at each quarterly coupon date.

Issuer	Date of issue	Currency	Amount (in millions of euros)	Rate and term befo	ore 1st call	Rate after 1st call date
Cofinoga Funding II LP	January and May 2004	EUR	80	TEC 10 <sup>(1)</sup> +1.35%	10 years	TEC 10 (1) + 1.35%
Total at 31 December 2016			73 <sup>(2)</sup>			

<sup>(1)</sup> TEC 10 is the daily long-term government bond index, corresponding to the yield-to-maturity of a fictitious 10-year Treasury note.

These issues and the related dividends are recorded under "Minority interests" in the balance sheet.

- Undated Super Subordinated Notes issued by BNP Paribas SA

BNP Paribas has issued Undated Super Subordinated Notes which pay a fixed, fixed adjustable or floating rate coupon and are redeemable at the end of a fixed period and thereafter at each coupon date or every five years. If the notes are not redeemed at the end of this period, some of these issues will pay a coupon indexed to Euribor, Libor or a swap rate if the notes are not redeemed at the end of this period.

On 17 June 2015, BNP Paribas SA has issued Undated Super Subordinated Notes for an amount of EUR 750 million, which pay a 6.125% fixed rate coupon. The notes could be redeemed at the end of a 7-year period. If the notes are not redeemed in 2022, a 5-year euro swap rate coupon will be paid half-yearly. This issue is eligible to Additional Tier 1 capital.

On 29 June 2015, BNP Paribas SA redeemed the June 2005 issue for a total amount of USD 1,070 million at the first call date. These notes paid a 5.186% fixed-rate coupon.

On 19 August 2015, BNP Paribas SA has issued Undated Super Subordinated Notes for an amount of USD 1,500 million which pay a 7.375% fixed-rate coupon. The notes could be redeemed at the end of a 10-year period. If the notes are not redeemed in 2025, a 5-year dollar swap rate coupon will be paid half-yearly. This issue is eligible to Additional Tier 1 capital.

On 30 March 2016, BNP Paribas SA has issued Undated Super Subordinated Notes for an amount of USD 1,500 million which pay a 7.625% fixed-rate coupon. The notes could be redeemed at the end of a 5-year period. If the notes are not redeemed in 2021, a 5-year dollar swap rate coupon will be paid half-yearly. This issue is eligible to Additional Tier 1 capital.

On 12 and 19 April 2016, BNP Paribas SA redeemed the April 2006 issues for a total amount of EUR 549 million and GBP 450 million at the first call date. These notes paid a 4.73% and 5.945% fixed-rate coupon.

<sup>(2)</sup> Value at the date of acquisition of control over the LaSer group.



On 13 July 2016, BNP Paribas SA redeemed the July 2006 issue for a total amount of GBP 163 million at the first call date. These notes paid a 5.954% fixed-rate coupon.

On 14 December 2016, BNP Paribas SA has issued Undated Super Subordinated Notes for an amount of USD 750 million which pay a 6.75% fixed-rate coupon. These notes could be redeemed at the end of a period of 5 years and 3 months. If the notes are note redeemed in 2022, a 5-year dollar swap rate coupon will be paid half-yearly. This issue is eligible to Additional Tier 1 capital.

The following table summarises the characteristics of these various issues:

Date of issue	Currency	Amount (in millions of currency units)	Coupon payment date	Rate and term before 1st call date		Rate after 1st call date
October 2005	EUR	1,000	annual	4.875%	6 years	4.875%
October 2005	USD	400	annual	6.25%	6 years	6.250%
July 2006	EUR	150	annual	5.45%	20 years	3-month Euribor + 1.920%
April 2007	EUR	638	annual	5.019%		3-month Euribor + 1.720%
June 2007	USD	600	quarterly	6.5%	5 years	6.5%
June 2007	USD	1,100	semi-annual	7.195%	30 years	USD 3-month Libor + 1.290%
October 2007	GBP	200	annual	7.436%	=	GBP 3-month Libor + 1.850%
June 2008	EUR	500	annual	7.781%	10 years	3-month Euribor + 3.750%
September 2008	EUR	100	annual	7.57%	10 years	3-month Euribor + 3.925%
December 2009	EUR	2	quarterly	3-month Euribor + 3.750%	=	3-month Euribor + 4.750%
December 2009	EUR	17	annual	7.028%	=	3-month Euribor + 4.750%
December 2009	USD	70	quarterly	USD 3-month Libor + 3.750%	=	USD 3-month Libor + 4.750%
December 2009	USD	0.5	annual	7.384%	10 years	USD 3-month Libor + 4.750%
June 2015	EUR	750	semi-annual	6.125%	7 years	EUR 5-year swap + 5.230%
August 2015	USD	1,500	semi-annual	7.375%	10 years	USD 5-year swap + 5.150%
March 2016	USD	1,500	semi-annual	7.625%	5 years	USD 5-year swap + 6.314%
December 2016	USD	750	semi-annual	6.750%	5.25 years	USD 5-year swap +4.916%
Total euro-equivalent historic December 2016	cal value at 31	8,430	1)			

<sup>(1)</sup> Net of shares held in treasury by Group entities

BNP Paribas has the option of not paying interest due on these Undated Super Subordinated Notes. Unpaid interest is not carried forward.

For the notes issued before 2015, the absence of coupon payment is conditional on the absence of dividend payment on BNP Paribas SA ordinary shares or on Undated Super Subordinated Note equivalents during the previous year. Interest due is payable once dividend payment on BNP Paribas SA ordinary shares resumes.

The contracts relating to these Undated Super Subordinated Notes contain a loss absorption clause. Under the terms of this clause, in the event of insufficient regulatory capital, the nominal value of the notes may be reduced in order to serve as a new basis for the calculation of the related coupons until the capital deficiency is made up and the nominal value of the notes is increased to its original amount.

The proceeds from these issues are recorded in equity under "Capital and retained earnings". In accordance with IAS 21, issues denominated in foreign currencies are recognised at their historical value based on their translation into euros at the issue date. Interest on the instruments is treated in the same way as dividends.

At 31 December 2016, the BNP Paribas Group held EUR 48 million of Undated Super Subordinated Notes which were deducted from shareholders' equity.



### • Earnings per share

Basic earnings per share are calculated by dividing the net income for the period attributable to holders of ordinary shares by the weighted average number of ordinary shares outstanding during the period. The net income attributable to ordinary shareholders is determined by deducting the net income attributable to holders of preferred shares.

Diluted earnings per share correspond to the net income for the period attributable to holders of ordinary shares, divided by the weighted average number of shares outstanding as adjusted for the maximum effect of the conversion of dilutive equity instruments into ordinary shares. In-the-money stock subscription options are taken into account in the diluted earnings per share calculation, as are performance shares granted under the Global Share-based Incentive Plan. Conversion of these instruments would have no effect on the net income figure used in this calculation.

	Year to 31 Dec. 2016	Year to 31 Dec. 2015
Net profit / (loss) used to calculate basic and diluted earnings per ordinary share (in millions of euros) (1)	7,470	6,385
Weighted average number of ordinary shares outstanding during the year	1,244,469,997	1,242,989,279
Effect of potentially dilutive ordinary shares	147,762	1,195,923
- Stock subscription option plan <sup>(2)</sup>	146,009	458,927
- Performance share attribution plan (2)	1,753	736,996
Weighted average number of ordinary shares used to calculate diluted earnings per share	1,244,617,759	1,244,185,202
Basic earnings per share (in euros)	6.00	5.14
Diluted earnings per share (in euros)	6.00	5.13

<sup>(1)</sup>The net profit used to calculate basic and diluted earnings per share is the net profit attributable to equity shareholders, adjusted for the remuneration on the Undated Super Subordinated Notes issued by BNP Paribas SA (treated as preferred share equivalents), which for accounting purposes is handled as dividends, as well as the related foreign exchange impact recognised directly in shareholders' equity.

The dividend per share paid in 2016 out of the 2015 net income amounted to EUR 2.31, compared with EUR 1.50 paid in 2015 out of the 2014 net income.

<sup>(2)</sup> See note 6.e Share-based payments for the description of share-based plans and performance share attribution plans.



# 7.b CONTINGENT LIABILITIES: LEGAL PROCEEDINGS AND ARBITRATION

The Bank and certain of its subsidiaries are defendants in several actions pending before the United States Bankruptcy Court Southern District of New York brought by the Trustee appointed for the liquidation of Bernard L. Madoff Investment Securities LLC ("BLMIS"). These actions, known generally as "clawback claims", are similar to those brought by the BLMIS Trustee against numerous institutions, and seek recovery of amounts allegedly received by the BNP Paribas entities from BLMIS or indirectly through BLMIS-related "feeder funds" in which BNP Paribas entities held interests. The BLMIS Trustee claims in these actions that the amounts which BNP Paribas entities received are avoidable and recoverable under the U.S. Bankruptcy Code and New York state law. In the aggregate, the amount sought to be recovered in these actions approximates USD 1.3 billion. BNP Paribas has substantial and credible defenses to these actions and is defending against them vigorously. On 22 November 2016, the Bankruptcy Court issued a decision on the ability of the BLMIS Trustee to recover foreign transfers from foreign defendants in these actions. The decision should result in the dismissals of the majority of the BLMIS Trustee's claims against BNP Paribas entities, which constitute most of the total amount sought to be recovered in these actions. These dismissals will be subject to appeal.

Various litigations and investigations are ongoing relating to the restructuring of the Fortis group, now Ageas, of which BNP Paribas Fortis is no longer part, and to events having occurred before BNP Paribas Fortis became part of the BNP Paribas Group. Among these are litigations brought by shareholder groups in The Netherlands and Belgium against Ageas and, among others, against BNP Paribas Fortis, in relation to its role as global coordinator of Fortis (now Ageas)'s capital increase in October 2007 to partly finance its acquisition of ABN Amro Bank N.V. These shareholder groups mainly allege that there has been a breach in the financial communication, as, inter alia, the disclosure regarding the exposure to subprime mortgages. On 14 March 2016, Ageas announced that it had entered into with representatives of certain shareholder groups a proposed settlement with respect to civil proceedings related to the former Fortis group for the events of 2007 and 2008. This settlement applies to all Fortis shareholders who held shares between 28 February 2007 and 14 October 2008, irrespective of whether they are members of a shareholder group that was represented in the negotiation of the settlement. The parties requested the Amsterdam Court of Appeals to declare the settlement to be binding on all Fortis shareholders who are eligible to participate in it, in accordance with the Dutch Act on Collective Settlement of Mass Claims ("Wet Collectieve Afwikkeling Massaschade" or "WCAM"). BNP Paribas Fortis will be able to invoke this settlement, if it becomes final and binding.

All ongoing civil litigations in Belgium and in the Netherlands involving BNP Paribas Fortis as per its aforementioned role are currently suspended.

Litigation was also brought in Belgium by minority shareholders of Fortis against the Société fédérale de Participations et d'Investissement, Ageas and BNP Paribas seeking (amongst other things) damages from BNP Paribas as restitution for part of the BNP Paribas Fortis shares that were contributed to BNP Paribas in 2009, on the ground that the transfer of these shares was null and void. On 29 April 2016 the Brussels Commercial court decided to stay the proceedings until the resolution of the pending Fortis criminal proceeding in Belgium. BNP Paribas does not have tangible elements to assess the duration of such suspension.

Regulatory and law enforcement authorities in multiple jurisdictions are conducting investigations or making inquiries of a number of financial institutions regarding trading on the foreign exchange markets, including, among other things, possible collusion among financial institutions to manipulate certain benchmark currency exchange rates. The Bank has to date received requests for information in this respect from regulatory and law enforcement authorities in the United Kingdom, the United States and several countries in the Asia-Pacific region as well as from the European Competition Commission. The Bank is cooperating with the investigations and inquiries and responding to the information requests. In November 2014 the Financial Conduct Authority in the United Kingdom, in December 2014 the Hong Kong Monetary Authority and in October 2015, the Financial Services Agency in Japan informed the Bank that they had discontinued their investigation as to BNP Paribas. Moreover the Bank is conducting its own internal review of foreign exchange trading. While this review is ongoing, the Bank is not in a position to foresee the outcome of these investigations and proceedings nor their potential impact.



### 7.c Business combinations

# Operations realised in 2016

Sharekhan group

BNP Paribas has purchased on 23 November 2016, 100% of Sharekhan group. This acquisition leads the BNP Paribas Group to consolidate Sharekhan by global integration.

Sharekhan is a retail brokerage firm in India offering broking solutions to more than 1 million private clients.

This acquisition resulted in a EUR 0.4 billion increase of the Group balance sheet at the purchase date. The goodwill on Sharekhan amounts to EUR 93 million.

#### Operations realised in 2015

General Electric European Fleet Services business

Arval, the BNP Paribas subsidiary specialised in corporate vehicle leasing, purchased on 2 November 2015 the European Fleet Services business of General Electric Capital.

This acquisition strengthens significantly the strategic positioning of Arval in Europe, and leads to a EUR 2.7 billion increase of the Group's balance sheet. In particular, "Property, plant, equipment and intangible assets" rose by EUR 2.3 billion and debts "due to the credit institutions" by EUR 1.4 billion.

The goodwill on this operation amounts to EUR 210 million.



### 7.d MINORITY INTERESTS

### • Main minority interests

The assessment of the material nature of minority interests is based on the contribution of the relevant subsidiaries to the Group balance sheet (before elimination of intra-group balances and transactions) and to the Group profit and loss account.

	31 December 2016			Ye	ar to 31 Dec. 20	16		
In millions of euros	Total assets before elimination of intra-group transactions	Revenues	Net income	Net income and changes in assets and liabilities recognised directly in equity	Minority shareholders' interest (%)	Net income attributable to minority interests	Net income and changes in assets and liabilities recognised directly in equity - attributable to minority interests	Dividends paid to minority shareholders
Contribution of the entities belonging to the BGL BNP Paribas group	69,985	1,504	554	532	34%	183	178	69
Other minority interests						230	207	45
TOTAL						413	385	114

	31 December 2015			Υє	ear to 31 Dec. 20	15		
In millions of euros	Total assets before elimination of intra-group transactions	Revenues	Net income	Net income and changes in assets and liabilities recognised directly in equity	Minority shareholders' interest (%)	Net income attributable to minority interests	Net income and changes in assets and liabilities recognised directly in equity - attributable to minority interests	Dividends paid to minority shareholders
Contribution of the entities belonging to the BGL BNP Paribas group	67,485	1,534	463	453	34%	164	158	69
Other minority interests						186	182	62
TOTAL						350	340	131

There are no particular contractual restrictions on the assets of the BGL BNP Paribas Group related to the presence of the minority shareholder.



• Internal restructuring that led to a change in minority shareholders' interest in the equity of subsidiaries

No significant internal restructuring operation occurred during the year ended 31 December 2016, nor during the year ended 31 December 2015.

 Acquisitions of additional interests and partial sales of interests leading to changes in minority interests in the equity of subsidiaries

	31 Decemb	per 2016	31 Decem	ber 2015
In millions of euros	Attributable to shareholders	Minority interests	Attributable to shareholders	Minority interests
UkrSibbank Public Joint Stock				
Sale of 40% of UkrSibbank's capital followed by a capital increase subscribed by all shareholders.	(102)	34		
<b>First Hawaiian Inc.</b> On 4 August 2016, Initial Public Offer on First Hawaiian Inc. for 17.39%				
of its capital at a 23-dollar price per share	87	460		
Others	(17)		(3)	(4)
Total	(32)	494	(3)	(4)

### • Commitments to repurchase minority shareholders' interests

In connection with the acquisition of certain entities, the Group granted minority shareholders put options on their holdings.

The total value of these commitments, which are recorded as a reduction in shareholders' equity, amounts to EUR 615 million at 31 December 2016, compared with EUR 707 million at 31 December 2015.



### 7.e SIGNIFICANT RESTRICTIONS IN SUBSIDIARIES, JOINT VENTURES AND ASSOCIATES

### Significant restrictions related to the ability of entities to transfer cash to the Group

The ability of entities to pay dividends or to repay loans and advances depends, *inter alia*, on local regulatory requirements for capitalisation and legal reserves, as well as the entities' financial and operating performance. During 2015 and 2016, no BNP Paribas Group entity was subject to significant restrictions other than those related to regulatory requirements.

## Significant restrictions relative to the Group's ability to use the assets lodged in consolidated structured entities

Access to the assets of consolidated structured entities in which third-party investors have invested is limited inasmuch as these entities' assets are reserved for the holders of units or securities. These assets total EUR 20 billion as at 31 December 2016 (EUR 23 billion as at 31 December 2015).

# Significant restrictions related to the Group's ability to use assets pledged as collateral or under repurchase agreements

The financial instruments pledged by the BNP Paribas Group as collateral or under repurchase agreements are presented in notes 4.s and 5.c.

### Significant restrictions related to liquidity reserves

Significant restrictions related to liquidity reserves correspond to the mandatory deposits placed with central banks presented in chapter 5 of the registration document under "Liquidity risk".

### Assets representative of unit-linked insurance contracts

Assets representative of unit-linked insurance contracts designated as at fair value through profit or loss, which amount to EUR 54,291 million as at 31 December 2016 (compared with EUR 50,859 million as at 31 December 2015), are held for the benefit of the holders of these contracts.



### 7.f STRUCTURED ENTITIES

The BNP Paribas Group is engaged in transactions with sponsored structured entities mainly through its activities of securitisation of financial assets - as either originator or sponsor -, fund management and specialised asset financing.

In addition, the BNP Paribas Group is also engaged in transactions with structured entities that it has not sponsored, notably in the form of investments in funds or securitisation vehicles.

The method for assessing control for structured entities is detailed in Note 1.b.2. "Consolidation methods".

### Consolidated structured entities

The main categories of consolidated structured entities are:

**ABCP** (Asset-Backed Commercial Paper) conduits: the ABCP securitisation conduits Starbird, Matchpoint and Scaldis fund securitisation transactions managed by the BNP Paribas Group on behalf of its customers. Details on how these are financed and the Group's risk exposure are presented in Chapter 5 of the Registration Document under "Securitisation as sponsor on behalf of clients / Short-term refinancing".

**Proprietary securitisation:** proprietary securitisation positions originated and held by the BNP Paribas Group are detailed in Chapter 5 of the Registration Document under "Proprietary securitisation activities (originator)".

**Funds managed by the Group:** the BNP Paribas Group structures different types of funds for which it may act as fund manager, investor, custodian or guarantor. These funds are consolidated when the Group is both the manager and a significant investor, and is therefore exposed to variable returns.

### Unconsolidated structured entities

The BNP Paribas Group has entered into relations with unconsolidated structured entities in the course of its business activities to meet the needs of its customers.

### Information relative to interests in sponsored structured entities

The main categories of unconsolidated sponsored structured entities are as follows:

**Securitisation:** the BNP Paribas Group structures securitisation vehicles for the purposes of offering customers financing solutions for their assets, either directly or through consolidated ABCP conduits. Each vehicle finances the purchase of customers' assets (receivables, bonds, etc.) primarily by issuing bonds backed by these assets and whose redemption is linked to their performance.

**Funds:** the Group structures and manages funds to offer investment opportunities to its customers. Dedicated or public funds are offered to institutional and individual customers, and are distributed and commercially monitored by the BNP Paribas Group. The entities of the BNP Paribas Group responsible for managing these funds may receive management fees and performance commission. The BNP Paribas Group may hold units in these funds, as well as units in funds dedicated to the insurance activity not managed by the BNP Paribas Group.

**Asset financing:** the BNP Paribas Group finances structured entities that acquire assets (aircraft, ships, etc.) intended for lease, and the lease payments received by the structured entity are used to repay the financing, which is guaranteed by the asset held by the structured entity.



**Other:** on behalf of its customers, the Group may also structure entities which invest in assets or are involved in debt restructuring.

An interest in an unconsolidated structured entity is a contractual or non-contractual link that exposes the BNP Paribas Group to variable returns from the performance of the entity.

The Group's assets and liabilities related to the interests held in sponsored structured entities are as follows:

In millions of euros, at 31 December 2016	Securitisation	Funds	Asset Financing	Others	Total
INTERESTS ON THE GROUP BALANCE SHEET	_				
ASSETS					
Trading book	320	536	151	1,959	2,966
Instruments designated as at fair value through profit or loss $\ensuremath{^{(1)}}$		24,118	10	73	24,201
Available-for-sale financial assets	11	3,540	188	549	4,288
Loans and receivables	11,702	305	14,403	97	26,507
Other assets	12	182	3	1	198
TOTAL ASSETS	12,045	28,681	14,755	2,679	58,160
LIABILITIES	-				
Trading book	117	447	37	2,359	2,960
Instruments designated as at fair value through profit or loss		16		31	47
Financial liabilities carried at amortised cost	1,035	20,445	1,130	1,889	24,499
Other liabilities		284	92	11	387
TOTAL LIABILITIES	1,152	21,192	1,259	4,290	27,893
MAXIMUM EXPOSURE TO LOSS	15,346	29,478	17,451	3,202	65,477
SIZE OF STRUCTURED ENTITIES (2)	66,826	292,783	45,764	6,140	411,513



In millions of euros, at 31 December 2015	Securitisation	Funds	Asset Financing	Others	Total
INTERESTS ON THE GROUP BALANCE SHEET					
ASSETS					
Trading book	447	681	190	1,843	3,161
Instruments designated as at fair value through profit or loss (1)		25,587	18	68	25,673
Available-for-sale financial assets		2,990	145	388	3,523
Loans and receivables	10,974	86	13,431	166	24,657
Other assets	9	441	8	3	461
TOTAL ASSETS	11,430	29,785	13,792	2,468	57,475
LIABILITIES					
Trading book	1,107	633	13	2,910	4,663
Instruments designated as at fair value through profit or loss		26		18	44
Financial liabilities carried at amortised cost	769	18,782	667	1,868	22,086
Other liabilities	24	327	36	20	407
TOTAL LIABILITIES	1,900	19,768	716	4,816	27,200
MAXIMUM EXPOSURE TO LOSS	15,427	30,157	16,016	2,899	64,499
SIZE OF STRUCTURED ENTITIES (2)	90,737	241,915	48,478	11,083	392,213

- (1) of which EUR 14,185 million representative of unit-linked insurance contracts as at 31 December 2016, invested in funds managed by the BNP Paribas Group (EUR 16,981 million as at 31 December 2015).
- (2) the size of sponsored structured entities equals the total assets of the structured entity for securitisation vehicles, the net asset value for funds (excluding management mandates) and the structured entity's total assets or the amount of the BNP Paribas Group's commitment for asset financing and other structures.

The BNP Paribas Group's maximum exposure to losses on sponsored structured entities is the carrying amount of the assets, excluding, for available-for-sale financial assets, changes in value taken directly to equity, as well as the nominal amount of the financing commitments and guarantee commitments given and the notional amount of credit default swaps (CDS) sold.

### Information relative to interests in non-sponsored structured entities

The main interests held by the BNP Paribas Group when it acts solely as an investor in non-sponsored structured entities are detailed below:

- Units in funds that are not managed by the Group, which are held by the Insurance business line: as part of the asset allocation strategy corresponding to investments related to the premiums for unit-linked contracts or for the general fund, the Insurance business line subscribes to units of structured entities. These short- or medium-term investments are held for their financial performance and meet the risk diversification criteria inherent to the business. They amounted to EUR 32 billion as at 31 December 2016 (EUR 30 billion as at 31 December 2015). Changes in value and the majority of the risks associated with these investments are borne by policyholders in the case of assets representative of unit-linked contracts, and by the insurer in the case of assets representative of the general fund;
- Other investments in funds not managed by the Group: as part of its trading business, the BNP Paribas Group invests in structured entities without any involvement in either managing or structuring these entities (investments in mutual funds, securities funds or alternative funds), particularly as economic hedge for structured products sold to customers. The Group also invests in minority holdings in support of companies as part of its venture capital business. These investments amounted to EUR 11 billion as at 31 December 2016 (unchanged from 31 December 2015).
- *Investments in securitisation vehicles:* the breakdown of the Group's exposure and the nature of the securities held are presented in Chapter 5 of the Registration Document in the section "Securitisation as investor".



### 7.g Compensation and benefits awarded to the Group's corporate officers

The remuneration and benefits policy relating to the Group's corporate officers, as well as the detailed information on an individual basis, are presented in chapter 2 Corporate Governance of the registration document.

### • Remuneration and benefits awarded to the Group's corporate officers

	Year to 31 Dec. 2016	Year to 31 Dec. 2015
Gross remuneration, including Directors' fees and benefits in kind		
- payable for the year	€6,350,378	€6,484,552
- paid during the year	€6,227,427	€4,761,620
Post-employment benefits		
Retirement bonuses: present value of the benefit obligation (payroll taxes excluded)	€243,574	€210,272
Defined contribution pension plan : contributions paid by BNP Paribas during the year	€1,274	€1,395
Welfare benefits: premiums paid by BNP Paribas during the year	€8,914	€10,284
Share-based payments		
Stock subscription options		
- value of stock options granted during the year	Nil	Nil
- number of options held at 31 December	107,854	321,193
Performance shares		
- value of shares granted during the year	Nil	Nil
- number of shares held at 31 December	Nil	Nil
Long-term compensation		
- fair value at grant date (*)	€1,272,417	€557,760

<sup>(\*)</sup> Valuation according to the method described in note 1.i.

As at 31 December 2016, no corporate officer is eligible to a contingent collective defined-benefit top-up pension plan.

### • Directors' fees paid to members of the board of directors

The directors' fees paid in 2016 to all members of the Board of Directors amount to EUR 1,300,000, compared with EUR 974,999 paid in 2015. The amount paid in 2016 to members other than corporate officers was EUR 1,183,190, compared with EUR 880,257 in 2015.

### Remuneration and benefits awarded to directors representing the employees

In euros	Year to 31 Dec. 2016	Year to 31 Dec. 2015
Gross remuneration paid during the year	77,471	76,660
Directors' fees (paid to the trade unions)	176,588	117,557
Premiums paid by BNP Paribas during the year into schemes related to Garantie Vie Professionnelle Accidents benefits and healthcare expense coverage	1,512	1,366
Contributions paid by BNP Paribas during the year into the defined-contribution plan	670	672

### Loans, advances and guarantees granted to the Group's corporate officers

At 31 December 2016, the total outstanding loans granted directly or indirectly to the Group's corporate officers and their spouses amounted to EUR 1,197,628 (EUR 1,045,637 at 31 December 2015). These loans representing normal transactions were carried out on an arm's length basis.



### 7.h OTHER RELATED PARTIES

Other related parties of the BNP Paribas Group comprise consolidated companies (including entities consolidated under the equity method) and entities managing post-employment benefit plans offered to Group employees (except for multi-employer and multi-industry schemes).

Transactions between the BNP Paribas Group and related parties are carried out on an arm's length basis.

### RELATIONS BETWEEN CONSOLIDATED COMPANIES

A list of companies consolidated by the BNP Paribas Group is provided in note 7.j "Scope of consolidation". Transactions and outstanding balances between fully-consolidated entities are eliminated. The tables below show transactions with entities accounted for under the equity method.

### • Outstanding balances of related-party transactions:

	31 Decem	ber 2016	31 Decem	nber 2015
In millions of euros	Joint ventures	Associates (1)	Joint ventures	Associates (1)
ASSETS				
Loans, advances and securities				
On demand accounts	1	51		101
Loans	4,302	3,098	4,156	3,585
Securities	991		1,102	2
Securities held in the non-trading portfolio	14	-	19	56
Other assets	3	235	10	258
Total	5,311	3,384	5,287	4,002
LIABILITIES				
Deposits				
On demand accounts	94	774	225	403
Other borrowings	195	2,431	45	2,575
Other liabilities	23	81	19	78
Total	312	3,286	289	3,056
FINANCING COMMITMENTS AND GUARANTEE COMMITMENTS				
Financing commitments given	3,607	1,153	2,781	2,162
Guarantee commitments given	1	39	2	77
Total	3,608	1,192	2,783	2,239

<sup>(1)</sup> Including controlled but non material entities consolidated under the equity method.

The Group also carries out trading transactions with related parties involving derivatives (swaps, options and forwards, etc.) and financial instruments purchased or underwritten and issued by them (equities, bonds, etc.).



### • Related-party profit and loss items:

	Year to 31	Dec. 2016	Year to 31	Dec. 2015
In millions of euros	Joint ventures	Associates <sup>(1)</sup>	Joint ventures	Associates <sup>(1)</sup>
Interest income Interest expense	28 (2)	43 (16)	38	74 (24)
Commission income Commission expense	4 (8)	459 (44)	4 (4)	509 (45)
Services provided Services received	1	9 (6)	1	22 (26)
Lease income		12		7
Total	23	457	39	517

<sup>(1)</sup> Including controlled but non material entities consolidated under the equity method.

GROUP ENTITIES MANAGING CERTAIN POST-EMPLOYMENT BENEFIT PLANS OFFERED TO GROUP EMPLOYEES

In Belgium, BNP Paribas Fortis funds a number of pension schemes managed by AG Insurance in which the BNP Paribas Group has a 25% equity interest.

In other countries, post-employment benefit plans are generally managed by independent fund managers or independent insurance companies, and occasionally by Group companies (in particular BNP Paribas Asset Management, BNP Paribas Cardif, Bank of the West and First Hawaiian Bank). In Switzerland, a dedicated foundation manages pension plans for BNP Paribas Switzerland's employees.

At 31 December 2016, the value of plan assets managed by Group companies or by companies over which the Group exercises significant influence was EUR 3,883 million (EUR 3,884 million as at 31 December 2015). Amounts received by Group companies in the year to 31 December 2016 totalled EUR 4.3 million, and were mainly composed of management and custody fees (unchanged compared with 2015).



### 7.i FAIR VALUE OF FINANCIAL INSTRUMENTS CARRIED AT AMORTISED COST

The information supplied in this note must be used and interpreted with the greatest caution for the following reasons:

- These fair values are an estimate of the value of the relevant instruments as at 31 December 2016. They are liable to fluctuate from day to day as a result of changes in various parameters, such as interest rates and credit quality of the counterparty. In particular, they may differ significantly from the amounts actually received or paid on maturity of the instrument. In most cases, the fair value is not intended to be realised immediately, and in practice might not be realised immediately. Consequently, this fair value does not reflect the actual value of the instrument to BNP Paribas as a going concern;
- Most of these fair values are not meaningful, and hence are not taken into account in the management of the commercial banking activities which use these instruments;
- Estimating a fair value for financial instruments carried at historical cost often requires the use of modelling techniques, hypotheses and assumptions that may vary from bank to bank. This means that comparisons between the fair values of financial instruments carried at historical cost as disclosed by different banks may not be meaningful;
- The fair values shown below do not include the fair values of finance lease transactions, non-financial instruments such as property, plant and equipment, goodwill and other intangible assets such as the value attributed to demand deposit portfolios or customer relationships. Consequently, these fair values should not be regarded as the actual contribution of the instruments concerned to the overall valuation of the BNP Paribas Group.

		Estimated	fair value		Comming value
In millions of euros 31 December 2016	Level 1	Level 2	Level 3	Total	Carrying value
FINANCIAL ASSETS					
Loans and receivables due from credit institutions (note 4.f)		47,401	7	47,408	47,41
Loans and receivables due from customers (note 4.g) (1)	605	45,873	653,971	700,449	684,669
Held-to-maturity financial assets (note 4.j)	7,029	39		7,068	6,10
FINANCIAL LIABILITIES	-				
Due to credit institutions (note 4.f)		75,541		75,541	75,66
Due to customers (note 4.g)		766,904		766,904	765,95
Debt securities (note 4.i)	52,420	102,317		154,737	153,422
Subordinated debt (note 4.i)	9,098	9,227		18,325	18,37

<sup>(1)</sup> Finance leases excluded



		Estimated	fair value		Carrying value
In millions of euros, at 31 December 2015	Level 1	Level 2	Level 3	Total	Carrying value
FINANCIAL ASSETS					
Loans and receivables due from credit institutions (note 4.f)		43,337	45	43,382	43,427
Loans and receivables due from customers (note 4.g) (1)	694	50,272	615,589	666,555	655,898
Held-to-maturity financial assets (note 4.j)	8,866	152		9,018	7,757
FINANCIAL LIABILITIES					
Due to credit institutions (note 4.f)		84,386		84,386	84,146
Due to customers (note 4.g)		701,207		701,207	700,309
Debt securities (note 4.i)	50,334	110,580		160,914	159,447
Subordinated debt (note 4.i)	8,281	8,061		16,342	16,544

<sup>(1)</sup> Finance leases excluded

The valuation techniques and assumptions used by BNP Paribas ensure that the fair value of financial assets and liabilities carried at amortised cost is measured on a consistent basis throughout the Group. Fair value is based on prices quoted in an active market when these are available. In other cases, fair value is determined using valuation techniques such as discounting of estimated future cash flows for loans, liabilities and held-to-maturity financial assets, or specific valuation models for other financial instruments as described in note 1, "Summary of significant accounting policies applied by the BNP Paribas Group". The description of the fair value hierarchy levels is also presented in the accounting principles (note 1.c.10). In the case of loans, liabilities and held-to-maturity financial assets that have an initial maturity of less than one year (including demand deposits) or of most regulated savings products, fair value equates to carrying amount. These instruments have been classified in Level 2, except for loans to customers, which are classified in Level 3.



### 7.j **SCOPE OF CONSOLIDATION**

				mber 2016				nber 2015	
	Country	Metho	d Voting (%)	Interest (%)	Ref.	Metho	d Voting (%)	Interest (%)	
BNP Paribas SA	France			I					
BNPP SA (Argentina branch)	Argentna	Full	100.0%	100.0%		Full	100.0%	100.0%	
BNPP SA (Australia branch)	Australia	Full	100.0%	100.0%		Full	100.0%	100.0%	
BNPP SA (Bahrain branch)	Bahrain	Full	100.0%	100.0%		Full	100.0%	100.0%	
BNPP SA (Belgium branch)	Belgium	Full	100.0%	100.0%		Full	100.0%	100.0%	
BNPP SA (Bulgaria branch)	Bulgaria	Full	100.0%	100.0%		Full	100.0%	100.0%	
BNPP SA (Canada branch)	Canada	Full	100.0%	100.0%		Full	100.0%	100.0%	
BNPP SA (Cayman Islands branch)	Cayman Islands	Full	100.0%	100.0%		Full	100.0%	100.0%	
BNPP SA (Germany branch)	Germany	Full	100.0%	100.0%		Full	100.0%	100.0%	
BNPP SA (Hong Kong branch)	Hong Kong	Full	100.0%	100.0%		Full	100.0%	100.0%	
BNPP SA (Hungary branch)	Hungary	Full	100.0%	100.0%		Full	100.0%	100.0%	
BNPP SA (India branch)	India	Full	100.0%	100.0%		Full	100.0%	100.0%	
	Ireland	Full		100.0%		Full		100.0%	
BNPP SA (Ireland branch)			100.0%				100.0%		
BNPP SA (Italy branch)	Italy	Full	100.0%	100.0%		Full	100.0%	100.0%	
BNPP SA (Japan branch)	Japan	Full	100.0%	100.0%		Full	100.0%	100.0%	
BNPP SA (Jersey branch)	Jersey	Full	100.0%	100.0%		Full	100.0%	100.0%	
BNPP SA (Kuwait branch)	Kuwait	Full	100.0%	100.0%		Full	100.0%	100.0%	
BNPP SA (Luxembourg branch)	Luxembourg	Full	100.0%	100.0%		Full	100.0%	100.0%	
BNPP SA (Malaysia branch)	Malaysia	Full	100.0%	100.0%		Full	100.0%	100.0%	
BNPP SA (Monaco branch)	Monaco	Full	100.0%	100.0%		Full	100.0%	100.0%	
BNPP SA (Netherlands branch)	Netherlands	Full	100.0%	100.0%		Full	100.0%	100.0%	
BNPP SA (Norway branch)	Norway								S1
BNPP SA (Panama branch)	Panama	Full	100.0%	100.0%		Full	100.0%	100.0%	
BNPP SA (Philippines branch)	Philippines	Full	100.0%	100.0%		Full	100.0%	100.0%	
BNPP SA (Poland branch)	Poland	Full	100.0%	100.0%		Full	100.0%	100.0%	
		Full	100.0%	100.0%		Full	100.0%	100.0%	
BNPP SA (Portugal branch)	Portugal	Full		100.0%		Full	100.0%	100.0%	
BNPP SA (Qatar branch)	Qatar Dan of Koron		100.0%						
BNPP SA (Republic of Korea branch)	Rep. of Korea	Full	100.0%	100.0%		Full	100.0%	100.0%	
BNPP SA (Saudi Arabia branch)	Saudi Arabia	Full	100.0%	100.0%		Full	100.0%	100.0%	
BNPP SA (Singapore branch)	Singapore	Full	100.0%	100.0%		Full	100.0%	100.0%	
BNPP SA (South Africa branch)	South Africa	Full	100.0%	100.0%		Full	100.0%	100.0%	
BNPP SA (Spain branch)	Spain	Full	100.0%	100.0%		Full	100.0%	100.0%	
BNPP SA (Taiwan branch)	Taiwan	Full	100.0%	100.0%		Full	100.0%	100.0%	
BNPP SA (Thailand branch)	Thailand	Full	100.0%	100.0%		Full	100.0%	100.0%	
BNPP SA (UK branch)	UK	Full	100.0%	100.0%		Full	100.0%	100.0%	
	United Arab		400.00	400.007			100.00		
BNPP SA (United Arab Emirates branch)	Emirates	Full	100.0%	100.0%		Full	100.0%	100.0%	
BNPP SA (USA branch)	USA	Full	100.0%	100.0%		Full	100.0%	100.0%	
BNPP SA (Viet Nam branch)	Viet Nam	Full	100.0%	100.0%		Full	100.0%	100.0%	
Domestic Markets									
Domestic Markets Retail Banking - France	Eranas	E.ul	(4) E4.0W	E4.00/		E.d	/4\ E4.00/	E4.00/	
Domestic Markets Retail Banking - France Banque de Wallis et Futuna	France	Full	(1) 51.0%	51.0%			(1) 51.0%	51.0%	
Oomestic Markets  Retail Banking - France  Banque de Wallis et Futuna  BNPP Antiles Guyane (Ex-BNPP Martinique)	France	Full	(1) 100.0%	100.0%		Full	(1) 100.0%	100.0%	
Domestic Markets  Retail Banking - France Banque de Wallis ef Fuuna BNPP Antles Guyane (Ex- BNPP Martinique) BNPP Developpement	France France	Full Full	(1) 100.0% 100.0%	100.0% 100.0%		Full	(1) 100.0% 100.0%	100.0% 100.0%	
Oomestic Markets  Retail Banking - France Banque de Wallis ef Fuuna BNPP Antilles Guyane (Ex- BNPP Martinique) BNPP Developement BNPP Factor	France France	Full Full	(1) 100.0% 100.0% (1) 100.0%	100.0% 100.0% 100.0%		Full Full	(1) 100.0% 100.0% (1) 100.0%	100.0% 100.0% 100.0%	
Somestic Markets  Xetail Banking - France Banque de Wellis et Futuna BMPP Antiles Guyane (Ex. BNPP Martinique) BMPP Developpement BMPP Factor BMPP Factor BMPP Factor	France France France Spain	Full Full Full Full	(1) 100.0% 100.0% (1) 100.0% (1) 100.0%	100.0% 100.0% 100.0% 100.0%		Full Full Full Full	(1) 100.0% 100.0% (1) 100.0% (1) 100.0%	100.0% 100.0% 100.0% 100.0%	
Domestic Markets  Retail Banking - France Banque de Willei et Funa BNPP Antels Guyane (Ex. BNPP Martrique) BNPP Developement BNPP Factor (Spain branch) BNPP Factor (Spain branch)	France France France Spain Denmark	Full Full Full Full Equity *	(1) 100.0% 100.0% (1) 100.0% (1) 100.0% 100.0%	100.0% 100.0% 100.0% 100.0% 99.9%		Full Full Full Full Equity *	(1) 100.0% 100.0% (1) 100.0% (1) 100.0% 100.0%	100.0% 100.0% 100.0% 100.0% 99.9%	E1
Domestic Markets  Retail Banking - France  Banque de Willeit et Fruna  BNPP Antiles Guyane (Ex-BNPP Martinique)  BNPP Developpement  BNPP Factor (Spain branch)  BNPP Factor AS  BNPP Factor Portugal	France France Spain Denmark Portugal	Full Full Full Full	(1) 100.0% 100.0% (1) 100.0% (1) 100.0%	100.0% 100.0% 100.0% 100.0%		Full Full Full Full Equity *	(1) 100.0% 100.0% (1) 100.0% (1) 100.0% 100.0%	100.0% 100.0% 100.0% 100.0% 99.9% 100.0%	E1
Domestic Markets  Retail Banking - France Banque de Wallis et Fubna BNPP Antelse Guyane (Ex. BNPP Martinique) BNPP Exper BNPP Development BNPP Factor BNPP Factor (Spain branch) BNPP Factor AS BNPP Factor Potugal BNPP Factor FOLIPA	France France France Spain Denmark Portugal France	Full Full Full Full Equity *	(1) 100.0% 100.0% (1) 100.0% (1) 100.0% 100.0%	100.0% 100.0% 100.0% 100.0% 99.9%	\$4	Full Full Full Full Equity * Full Full	(1) 100.0% 100.0% (1) 100.0% (1) 100.0% 100.0% 100.0% (1) 100.0%	100.0% 100.0% 100.0% 100.0% 99.9% 100.0%	E1
Domestic Markets  Retail Banking - France  Banque de Willeit et Fruna  BNPP Antiles Guyane (Ex-BNPP Martinique)  BNPP Developpement  BNPP Factor (Spain branch)  BNPP Factor AS  BNPP Factor Portugal	France France Spain Denmark Portugal	Full Full Full Full Equity *	(1) 100.0% 100.0% (1) 100.0% (1) 100.0% 100.0%	100.0% 100.0% 100.0% 100.0% 99.9% 100.0%	\$4 \$4	Full Full Full Full Equity * Full Full Full Full	(1) 100.0% 100.0% (1) 100.0% (1) 100.0% 100.0%	100.0% 100.0% 100.0% 100.0% 99.9% 100.0%	E1
Domestic Markets  Retail Banking - France Banque de Wallis et Fubna BNPP Antelse Guyane (Ex. BNPP Martinique) BNPP Exper BNPP Development BNPP Factor BNPP Factor (Spain branch) BNPP Factor AS BNPP Factor Potugal BNPP Factor FOLIPA	France France France Spain Denmark Portugal France	Full Full Full Full Equity *	(1) 100.0% 100.0% (1) 100.0% (1) 100.0% 100.0%	100.0% 100.0% 100.0% 100.0% 99.9%		Full Full Full Full Equity * Full Full Full Full Full	(1) 100.0% 100.0% (1) 100.0% (1) 100.0% 100.0% 100.0% (1) 100.0%	100.0% 100.0% 100.0% 100.0% 99.9% 100.0%	E1
Domestic Markets  Retail Banking - France Banque de Wildlie et Funa BMPP Antelse Guyane (Ex- BNPP Martinique) BMPP Developpement BMPP Factor BMPP Factor (Spain branch) BMPP Factor (Spain branch) BMPP Factor (Spain branch)	France France Spain Denmark Portugal France France France	Full Full Full Equity *	(1) 100.0% 100.0% (1) 100.0% (1) 100.0% 100.0%	100.0% 100.0% 100.0% 100.0% 99.9% 100.0%		Full Full Full Equity * Full Full Full Full Full Full Full	(1) 100.0% 100.0% (1) 100.0% (1) 100.0% 100.0% 100.0% (1) 100.0% (1) 100.0%	100.0% 100.0% 100.0% 100.0% 99.9% 100.0% 100.0%	E1
Domestic Markets  Retail Banking - France Banque de Wildis et Futna BNPP Antels Guyane (Ex. BNPP Marfrique) BNPP Developpement BNPP Factor BNPP Factor (Spain branch) BNPP Factor (Spain branch) BNPP Factor Portugal BNPP Guyane BNPP Guyane BNPP Guyane BNPP Guyane BNPP Round	France France France Spain Denmark Portugal France France France France	Ful Ful Ful Equity * Ful	(1) 100.0% 100.0% (1) 100.0% (1) 100.0% 100.0% 100.0% (1) 100.0% (1) 100.0%	100.0% 100.0% 100.0% 100.0% 99.9% 100.0%		Full Full Full Equity * Full Full Full Full Full Full Full Ful	(1) 100.0% 100.0% (1) 100.0% (1) 100.0% 100.0% 100.0% (1) 100.0% (1) 100.0% (1) 100.0% (1) 100.0% (1) 100.0%	100.0% 100.0% 100.0% 100.0% 99.9% 100.0% 100.0% 100.0%	E1
Domestic Markets  Retail Banking - France Banque de Wildie et Futuna BMPP Antiles Gayane (Ex- BNPP Martinique) BMPP Factor BMPP Factor (Spain branch) BMPP Factor (Spain branch) BMPP Factor Fortugal BMPP Guodeloupe BMPP Market (Spain BMPP Guodeloupe) BMPP Market (Spain BMPP Market (Market (Spain BMPP Market (Market (Mar	France France France Spain Denmark Portugal France France France France France France France France	Ful Ful Ful Equity * Ful Ful Ful	(1) 100.0% 100.0% (1) 100.0% (1) 100.0% 100.0% 100.0%	100.0% 100.0% 100.0% 100.0% 99.9% 100.0%	\$4	Full Full Equity * Full Full Full Full Full Full Full Ful	(1) 100.0% 100.0% (1) 100.0% (1) 100.0% 100.0% 100.0% (1) 100.0% (1) 100.0% (1) 100.0% (1) 100.0% (1) 100.0% (1) 100.0% (1) 51.0%	100.0% 100.0% 100.0% 100.0% 99.9% 100.0% 100.0% 100.0% 100.0% 100.0%	E1
Domestic Markets  Retail Banking - France Banque de Wildis et Futna BNPP Antels Guyane (Ex. BNPP Marfrique) BNPP Developpement BNPP Factor BNPP Factor (Spain branch) BNPP Factor (Spain branch) BNPP Factor Portugal BNPP Guyane BNPP Guyane BNPP Guyane BNPP Guyane BNPP Round	France France France Spain Denmark Portugal France France France France France	Ful Ful Ful Equity * Ful Ful Ful	(1) 100.0% 100.0% (1) 100.0% (1) 100.0% 100.0% 100.0% (1) 100.0% (1) 100.0%	100.0% 100.0% 100.0% 100.0% 99.9% 100.0%		Full Full Full Equity * Full Full Full Full Full Full Full Ful	(1) 100.0% 100.0% (1) 100.0% (1) 100.0% 100.0% 100.0% (1) 100.0% (1) 100.0% (1) 100.0% (1) 100.0% (1) 100.0%	100.0% 100.0% 100.0% 100.0% 99.9% 100.0% 100.0% 100.0% 100.0%	E1
Domestic Markets  Retail Banking - France Banque de Wallis et Fubna BNPP Antelse Guyane (Ex. BNPP Marfinique) BNPP Developpement BNPP Factor BNPP Factor (Spain branch) BNPP Factor Postugal BNPP Factor Postugal BNPP Guardeloupe BNPP Guyane BNPP Rouvele Caledonie BNPP Rotanion Portumprace Sociéé de Bourse Sociéé Assacienne de Développement et d'Expansion	France France France Spain Denmark Portugal France France France France France France France France	Ful Ful Ful Ful Equity * Ful Ful	(1) 100.0% 100.0% (1) 100.0% (1) 100.0% 100.0% 100.0% (1) 100.0% (1) 100.0%	100.0% 100.0% 100.0% 100.0% 99.9% 100.0%	\$4	Full Full Equity * Full Full Full Full Full Full Full Ful	(1) 100.0% 100.0% (1) 100.0% (1) 100.0% 100.0% 100.0% (1) 100.0% (1) 100.0% (1) 100.0% (1) 100.0% (1) 100.0% (1) 100.0% (1) 51.0%	100.0% 100.0% 100.0% 100.0% 99.9% 100.0% 100.0% 100.0% 100.0% 100.0%	E1
Domestic Markets  Retail Banking - France Banque de Wildie et Futuna BMPP Antelse Guyane (Ex: BNPP Martrique) BMPP Developperment BNPP Factor BNPP Factor (Spain branch) BNPP Guyane BNPP Guyane BNPP Guyane BNPP Guyane BNPP Ruyane Portzamparic Société de Bourse Société Alsaganene de Développerment et d'Expansion	France France France Spain Denmark Portugal France France France France France France France France France	Ful Ful Ful Equity * Ful Ful Ful Ful	(1) 100.0% 100.0% (1) 100.0% (1) 100.0% 100.0% 100.0% (1) 100.0% (1) 100.0% (1) 51.0%	100.0% 100.0% 100.0% 100.0% 99.9% 100.0% 100.0% 51.0%	\$4	Full Full Full Full Full Full Full Full	(1) 100.0% 100.0% (1) 100.0% (1) 100.0% 100.0% 100.0% (1) 100.0% (1) 100.0% (1) 100.0% (1) 100.0% (1) 100.0%	100.0% 100.0% 100.0% 100.0% 99.9% 100.0% 100.0% 100.0% 100.0% 51.0%	E1
Domestic Markets  Retail Banking - France Banque de Wildie et Funa BMPP Antiles Gayane (Er. BNPP Martinique) BMPP Factor BMPP Factor (Spain branch) BMPP Factor (Spain branch) BMPP Factor (Spain branch) BMPP Factor Portugal BMPP Guadeloupe BMPP Antiles (BMPP Guadeloupe BMPP Martinipum BMPP Guadeloupe BMPP Norvelle Caledonie BMPP Norvelle Caledonie BMPP Raccome (BMPP Recome) Société Mascianne de Développementet d'Expansion  Retail Banking - Belgium Alpha Card SCRL	France France France Spain Denmark Portugal France France France France France France France Belgium	Ful Ful Ful Ful Equity * Ful Ful	(1) 100.0% 100.0% (1) 100.0% (1) 100.0% 100.0% 100.0% (1) 100.0% (1) 100.0%	100.0% 100.0% 100.0% 100.0% 99.9% 100.0%	S4 S4	Full Full Full Equity* Full Full Full Full Full Full Full Ful	(1) 100.0% 100.0% (1) 100.0% (1) 100.0% 100.0% 100.0% (1) 100.0% (1) 100.0% (1) 100.0% (1) 100.0% (1) 100.0% (1) 100.0% (1) 51.0%	100.0% 100.0% 100.0% 100.0% 99.9% 100.0% 100.0% 100.0% 100.0% 51.0% 65.9%	
Domestic Markets  Retail Banking - France Banque de Wilsile et Funa BNPP Antles Guyane (Ex. BNPP Martinique) BNPP Antles Guyane (Ex. BNPP Martinique) BNPP Factor BNPP Factor (Spain branch) BNPP Factor (Spain branch) BNPP Factor Portugal BNPP Guddologe BNPP Guyane BNPP Guyane BNPP Guyane BNPP Reurion Portzampars Csociéé de Bourse Sociéé Alsaciane de Développement et d'Expansion  Retail Banking - Belgium Ajha Card SCRIL Banjam Mobie Walet	France France France Spain Denmark Portugal France	Full Full Equity* Full Full Full Full Full Full Full Ful	(1) 100.0% 100.0% (1) 100.0% (1) 100.0% 100.0% 100.0% (1) 100.0% (1) 100.0% (1) 51.0%	100.0% 100.0% 100.0% 100.0% 99.9% 100.0% 100.0% 51.0%	\$4	Full Full Full Equity* Full Full Full Full Full Full Full Ful	(1) 100.0% 100.0% (1) 100.0% (1) 100.0% 100.0% 100.0% (1) 100.0% (1) 100.0% (1) 100.0% (1) 100.0% (1) 51.0% 100.0%	100.0% 100.0% 100.0% 100.0% 99.9% 100.0% 100.0% 100.0% 51.0% 65.9%	E1 V3
Domestic Markets  Retail Banking - France Banque de Wildie et Funa BMPP Andreis Guyane (Ex- BNPP Marfnique) BMPP Pacher BMPP Factor BMPP Factor BMPP Factor BMPP Factor BMPP Factor BMPP Factor (Spain branch) BMPP Guyane BMPP Guyane BMPP Guyane BMPP Guyane BMPP Guyane BMPP Guyane BMPP Sedende BMP Reumon Portzamparc Sociéé de Bourse Sociée Racaienne de Développement et d'Expansion Alpha Card SCRL Belgiam Mobile Wallet	France France France France France Spain Denmark Portugal France France France France France France France France Brance France UK	Full Full Equity* Full Full Full Full Full Full Full Ful	(1) 100.0% 100.0% (1) 100.0% (1) 100.0% 100.0% (1) 100.0% (1) 100.0% (1) 100.0% (1) 51.0%	100.0% 100.0% 100.0% 100.0% 99.9% 100.0% 100.0% 51.0%	S4 S4	Full Full Full Equity* Full Full Full Full Full Full Full Ful	(1) 100.0% 100.0% (1) 100.0% (1) 100.0% 100.0% 100.0% (1) 100.0% (1) 100.0% (1) 100.0% (1) 100.0% (1) 100.0% (1) 51.0% 100.0%	100.0% 100.0% 100.0% 100.0% 99.9% 100.0% 100.0% 100.0% 100.0% 51.0% 65.9%	
Domestic Markets  Ideali Banking - France Banque de Vallis et Eruna BNPP Antels Guyane (Ex. BNPP Marfinique) BNPP Antels Guyane (Ex. BNPP Marfinique) BNPP Factor BNPP Factor (Spain branch) BNPP Factor (Spain branch) BNPP Factor Portugal BNPP Guddeloupe BNPP Guyane BNPP Guyane BNPP Guyane BNPP Guyane BNPP Mouvele Caledonie BNPP Ratunon Portzamparc Société de Bourse Société Alexandenne de Développement et d'Expansion  Ketall Banking - Belgium Alpha Card SCRL Belgian Mobile Vallet BNPP Commercial France Ltd BNPP Factor Deutschland BV	France France France Spain Denmark Portugal France France France France France France France France Belgium Belgium UK Netherlands	Full Full Equity* Full Full Full Full Full Full Full Ful	(1) 100.0% 100.0% (1) 100.0% (1) 100.0% 100.0% 100.0% (1) 100.0% (1) 100.0% (1) 51.0%	100.0% 100.0% 100.0% 100.0% 99.9% 100.0% 100.0% 51.0%	S4 S4	Full Full Full Equity* Full Full Full Full Full Full Full Ful	(1) 100.0% 100.0% (1) 100.0% (1) 100.0% 100.0% 100.0% (1) 100.0% (1) 100.0% (1) 100.0% (1) 100.0% 100.0% 100.0%	100.0% 100.0% 100.0% 99.9% 100.0% 100.0% 100.0% 100.0% 51.0% 55.0% 20.0% 99.9%	
Domestic Markets  Retail Banking - France Banque de Wildie et Futna BMPP Antelse Guyane (Ex: BNPP Marfrique) BMPP Developperment BNPP Factor BNPP Factor (Spain branch) BNPP Guyane BNPP Guyane BNPP Guyane BNPP Guyane BNPP Guyane BNPP Guyane BNPP Runnin Portzamparic Société de Bourse Société Asacianne de Développement et d'Expansion Retail Banking - Belgium Alpha Card SCRIL Bulgen Mobile Walet BNPP Commercial Finance Ltd BNPP Factor Centel BNPP Factor Centel BNPP Factor Grottel BNPP Factor Grottel BNPP Factor Grottel	France France France Spain Denmark France France France France France France France France Belgium Belgium Belgium Belgium Current Belgium Belgium Current Belgium Belgium Current Belgium Current Belgium Belgium Current Belgium Current Belgium Current Cur	Full Full Full Full Full Full Full Full	(1) 100.0% 100.0% (1) 100.0% (1) 100.0% 100.0% (1) 100.0% (1) 100.0% (1) 100.0% (1) 51.0%	100.0% 100.0% 100.0% 100.0% 99.9% 100.0% 100.0% 51.0%	S4 S4	Full Full Full Equity Full Full Full Full Full Full Full Ful	(1) 100.0% 100.0% (1) 100.0% (1) 100.0% (1) 100.0% 100.0% (1) 100.0% (1) 100.0% (1) 100.0% (1) 100.0% (1) 51.0% 100.0%	100.0% 100.0% 100.0% 99.9% 100.0% 100.0% 100.0% 100.0% 51.0% 65.9% 50.0% 99.9% 99.9%	
Domestic Markets  Attail Banking - France Banque de Wallis et Futuna BNPP Antelse Guyane (Ex. BNPP Marfinique) BNPP Antelse Guyane (Ex. BNPP Marfinique) BNPP Factor BNPP Factor (Spain branch) BNPP Factor Portugal BNPP Factor Portugal BNPP Guadeloupe BNPP Guyane BNPP Guyane BNPP Guyane BNPP Guyane BNPP Guyane BNPP Mouvale Caledonie BNPP Route Caledonie BNPP Routenin Porturampare Société de Bourse Société Alexacienne de Développement et d'Expension  Attail Banking - Belgium Alpha Card SORI. Belgian Mobile Wallet BNPP Factor Guestschiand BV BNPP Factor Grottel BNPP Factor Grottel BNPP Factor Grottel BNPP Factor Governige Europe Holding NV	France France France France Spain France Spain France France France France France France France France France Grance France	Ful Ful Equity * Ful	(1) 100.0% 100.0% (1) 100.0% (1) 100.0% 100.0% (1) 100.0% (1) 100.0% (1) 51.0% 50.0%	100.0% 100.0% 100.0% 100.0% 100.0% 100.0% 100.0% 51.0%	S4 S4	Full Full Full Full Full Full Full Full	(1) 100.0% 100.0% (1) 100.0% (1) 100.0% (1) 100.0% (1) 100.0% (1) 100.0% (1) 100.0% (1) 100.0% (1) 100.0% (1) 51.0% (1) 51.0% (1) 50.0% (1) 50.0%	100.0% 100.0% 100.0% 100.0% 100.0% 100.0% 100.0% 100.0% 51.0% 65.9% 50.0% 20.0% 99.9% 99.9%	
Domestic Markets  Retail Banking - France Banque de Wildis et Funa BMPP Antels Guyane (Ex: BNPP Marfnique) BMPP Developpement BMPP Factor (Spain branch) BMPP Factor (Spain branch) BMPP Factor (Spain branch) BMPP Guyane BMPP Round BMP Factor Groth BMP Fa	France France France Spain Denmark Perugal France Grance France France France France France France France France France Belgium Belgium UK Netherlands Germary Netherlands Belgium	Ful	(1) 100.0% (10) 100.0% (1) 100.0% (1) 100.0% 100.0% (1) 100.0% (1) 100.0% (1) 100.0% (1) 51.0% 50.0% 100.0% 100.0% 100.0% 99.9%	100.0% 100.0% 100.0% 100.0% 100.0% 100.0% 51.0% 50.0% 99.9% 99.9% 99.9% 99.9%	S4 S4	Full Full Full Full Full Full Full Full	(1) 100.0% 100.0% (1) 100.0% (1) 100.0% (1) 100.0% (1) 100.0% (1) 100.0% (1) 100.0% (1) 100.0% (1) 100.0% (1) 51.0% 20.0% 100.0% 100.0% 100.0% 100.0% 100.0% 99.9%	100.0% 100.0% 100.0% 99.9% 100.0% 100.0% 100.0% 100.0% 51.0% 65.9% 50.0% 99.9% 99.9% 99.9% 99.9%	
Domestic Markets  Attail Banking - France Banque de Wallis et Futuna BNPP Antelse Guyane (Ex. BNPP Marfinique) BNPP Antelse Guyane (Ex. BNPP Marfinique) BNPP Factor BNPP Factor (Spain branch) BNPP Factor Portugal BNPP Factor Portugal BNPP Guadeloupe BNPP Guyane BNPP Guyane BNPP Guyane BNPP Guyane BNPP Guyane BNPP Mouvale Caledonie BNPP Route Caledonie BNPP Routenin Porturampare Société de Bourse Société Alexacienne de Développement et d'Expension  Attail Banking - Belgium Alpha Card SORI. Belgian Mobile Wallet BNPP Factor Guestschiand BV BNPP Factor Grottel BNPP Factor Grottel BNPP Factor Grottel BNPP Factor Governige Europe Holding NV	France France France France Spain France Spain France France France France France France France France France Grance France	Ful Ful Equity * Ful	(1) 100.0% 100.0% (1) 100.0% (1) 100.0% 100.0% (1) 100.0% (1) 100.0% (1) 51.0% 50.0%	100.0% 100.0% 100.0% 100.0% 100.0% 100.0% 100.0% 51.0%	S4 S4	Full Full Full Full Full Full Full Full	(1) 100.0% 100.0% (1) 100.0% (1) 100.0% (1) 100.0% (1) 100.0% (1) 100.0% (1) 100.0% (1) 100.0% (1) 100.0% (1) 51.0% (1) 51.0% (1) 50.0% (1) 50.0%	100.0% 100.0% 100.0% 100.0% 100.0% 100.0% 100.0% 100.0% 51.0% 65.9% 50.0% 20.0% 99.9% 99.9%	
Domestic Markets  Retail Banking - France Banque de Willie et Funa BNPP Antles Guyane (Ex. BNPP Martinique) BNPP Antles Guyane (Ex. BNPP Martinique) BNPP Factor BNPP Factor (Spain branch) BNPP Factor (Spain branch) BNPP Factor Fortugal BNPP Guyane BNPP Guyane BNPP Guyane BNPP Guyane BNPP Guyane BNPP Guyane BNPP Réunion Portzampara: Société de Bourse Société Alsaciannes de Développement et d'Expansion Alpha Card SCRL Begian Mobile Walet BNPP Factor Gurane Ltd BNPP Factor Gurane Ltd BNPP Factor Growth BNPP Factor Guyanta BNPP Factor (Guyanta Bands Branch)	France France France Spain Denmark Perugal France Grance France France France France France France France France France Belgium Belgium UK Netherlands Germary Netherlands Belgium	Ful	(1) 100.0% 100.0% (1) 100.0% (1) 100.0% (1) 100.0% 100.0% (1) 100.0% (1) 100.0% (1) 100.0% (1) 51.0% 50.0% 100.0% 100.0% 100.0% 100.0% 100.0%	100.0% 100.0% 100.0% 100.0% 100.0% 100.0% 51.0% 50.0% 99.9% 99.9% 99.9% 99.9%	S4 S4	Full Full Full Full Full Full Full Full	(1) 100.0% 100.0% (1) 100.0% (1) 100.0% (1) 100.0% (1) 100.0% (1) 100.0% (1) 100.0% (1) 100.0% (1) 100.0% (1) 51.0% 20.0% 100.0% 100.0% 100.0% 100.0% 100.0% 99.9%	100.0% 100.0% 100.0% 99.9% 100.0% 100.0% 100.0% 100.0% 51.0% 65.9% 50.0% 99.9% 99.9% 99.9% 99.9%	
Domestic Markets  Retail Banking - France Banque de Wildlie et Funa BMPP Antels Guyane (Ex- BNPP Martinique) BMPP Factor BMPP Guyane BMPP Guyane BMPP Guyane BMPP Guyane BMPP Guyane BMPP Martinique BMPP Guyane BMPP Roune BMPP Roune BMPP Roune BMP Roune BMPP Roune BMPP Roune BMPP Roune BMPP Roune BMPP Roune BMP Roune BMP Roune BMP Roune BMP Roune BMP Roune BMP Factor BMP Roune BMP Factor BMP Roune BMP Factor BMP Factor BMP Factor BMP Factor BMPP Fa	France France France France Spain Denmark Portugal France France France France France France France Begium Begium Neherlands Belgium Neherlands Belgium Neherlands	Ful	(1) 100.0% (10) 100.0% (1) 100.0% (1) 100.0% 100.0% (1) 100.0% (1) 100.0% (1) 100.0% (1) 51.0% 50.0% 100.0% 100.0% 100.0% 99.9%	100.0% 100.0% 100.0% 100.0% 100.0% 100.0% 51.0% 50.0% 99.9% 99.9% 99.9% 99.9%	S4 S4	Full Full Full Full Full Full Full Full	(1) 100.0% 100.0% (1) 100.0% (1) 100.0% (1) 100.0% (1) 100.0% (1) 100.0% (1) 100.0% (1) 100.0% (1) 100.0% (1) 51.0% 20.0% 100.0% 100.0% 100.0% 100.0% 100.0% 99.9%	100.0% 100.0% 100.0% 99.9% 100.0% 100.0% 100.0% 100.0% 51.0% 65.9% 50.0% 99.9% 99.9% 99.9% 99.9%	V3
Domestic Markets  Retail Banking - France Banque de Willie et Funa BNPP Antles Guyane (Ex. BNPP Martinique) BNPP Antles Guyane (Ex. BNPP Martinique) BNPP Factor BNPP Factor (Spain branch) BNPP Factor (Spain branch) BNPP Factor Fortugal BNPP Guyane BNPP Guyane BNPP Guyane BNPP Guyane BNPP Guyane BNPP Guyane BNPP Réunion Portzampara: Société de Bourse Société Alsaciannes de Développement et d'Expansion Alpha Card SCRL Begian Mobile Walet BNPP Factor Gurane Ltd BNPP Factor Gurane Ltd BNPP Factor Growth BNPP Factor Guyanta BNPP Factor (Guyanta Bands Branch)	France France France France Spain Denmark Portugal France France France France France France France Belgium Belgium Belgium Belgium Austra Belgium Austra Austra Belgium Austra Belgium Austra Belgium Austra Belgium Austra	Ful Ful Equity * Ful	(1) 100.0% 100.0% (1) 100.0% (1) 100.0% (1) 100.0% 100.0% (1) 100.0% (1) 100.0% (1) 100.0% (1) 51.0% 50.0% 100.0% 100.0% 100.0% 100.0% 100.0%	100.0% 100.0% 100.0% 100.0% 100.0% 100.0% 100.0% 50.0% 50.0%	S4 S4	Full Full Full Equity * Full Full Full Full Full Full Full Ful	(1) 100.0% (1) 51.0% 100.0% 100.0%	100.0% 100.0% 100.0% 99.9% 100.0% 100.0% 100.0% 100.0% 100.0% 51.0% 65.9% 50.0% 20.0% 99.9% 99.9% 99.9%	V3
Domestic Markets  Retail Banking - France Banque de Wildis et Futura BMPP Antelse Guyane (Ex. BNPP Martinique) BMPP Developperment BNPP Factor (Spain branch) BNPP Factor (Spain branch) BNPP Factor (Spain branch) BNPP Factor (Spain branch) BNPP Guyante BNPP Rusinion Portizamparic Société de Bourse Société Assaignance de Développement et d'Expansion Retail Banking - Belgium Alpha Card SCRL Belgian Mobile Wallet BNPP Factor (Bruth Wallet BNPP Factor (Bruth) BNPP Factor (Bruth) BNPP Factor (Bruth) BNPP Factor (Greth) BNPP Factor (Greth) BNPP Factor (Card) BNPP Forts (Card) Republic branch) BNPP Forts (Card) Republic branch) BNPP Forts (Card) Republic branch)	France France France France Spain Denmark France France France France France France France France Grance France France France Grance France Fr	Ful Ful Equity * Ful	(1) 100.0% 100.0% (1) 100.0% (1) 100.0% 100.0% 100.0% (1) 100.0% (1) 100.0% (1) 100.0% 100.0% 100.0% 100.0% 100.0% 100.0% 100.0% 100.0% 100.0%	100.0% 100.0% 100.0% 99.9% 100.0% 50.0% 50.0% 50.0% 99.9% 99.9% 99.9% 99.9%	S4 S4	Ful Ful Equity * Ful Equity * Ful Equity * Ful Ful Ful Equity * Ful Ful Ful Ful Equity * Ful Equity Ful Equity Ful	(1) 100.0% 100.0% 100.0% (1) 100.0% (1) 100.0% (1) 100.0% (1) 100.0% (1) 100.0% (1) 100.0% (1) 100.0% (1) 100.0% (1) 100.0% (1) 100.0% (1) 100.0% (1) 51.0% (20.0% 100.0% 100.0% 100.0% 100.0% 100.0% 100.0% (1) 51.0% (	100.0% 100.0% 100.0% 99.9% 100.0% 100.0% 100.0% 100.0% 51.0% 65.9% 50.0% 20.0% 99.9% 99.9% 99.9%	V3
Domestic Markets  Retail Banking - France Banque de Wilsile et Futura BMPP Anteles Guyane (Ex. BNPP Marfnique) BMPP Developpement BMPP Factor (Spain branch) BMPP Factor (Spain branch) BMPP Factor (Spain branch) BMPP Guadelouse BMPP Guyane BMPP Guyane BMPP Guyane BMPP Guyane BMPP Guyane BMPP Roundelouse BMPP Guyane BMPP Guyane BMPP Guyane BMPP Factor (Austra branch) BMPP Facts (Quyane Islands branch) BMPP Facts (Quyane Islands branch) BMPP Facts (Campan Islands branch) BMPP Facts (Demmark Branch)	France France France Spain Denmark Portugal France France France France France France France Belgium Belgium Belgium Netherlands Germany Netherlands Germany Netherlands Casch Republic Denmark Friance	Ful	(1) 100.0% 100.0% (1) 100.0% (1) 100.0% 100.0% 100.0% (1) 100.0% (1) 100.0% (1) 100.0% (1) 51.0% 50.0% 100.0% 100.0% 100.0% 100.0% 100.0% 100.0% 100.0%	100.0% 100.0% 100.0% 99.9% 100.0% 50.0% 50.0% 50.0%	S4 S4	Ful Ful Ful Equity 'Ful Equity' Ful	(1) 100.0% (1) 100.0%	100.0% 100.0% 100.0% 99.9% 100.0% 100.0% 100.0% 100.0% 100.0% 100.0% 100.0% 50.0% 50.0% 99.9% 99.9% 99.9% 99.9% 99.9% 99.9%	V3
Domestic Markets  Retail Banking - France Banque de Wallis et Futuna BNPP Antelse Guyane (Ex. BNPP Marfinique) BNPP Antelse Guyane (Ex. BNPP Marfinique) BNPP Factor BNPP Factor (Spain branch) BNPP Factor (Spain branch) BNPP Factor (Spain branch) BNPP Factor AS BNPP Factor (Spain branch) BNPP Gudedioupe BNPP Guyane BNPP Guyane BNPP Guyane BNPP Guyane BNPP Rouvele Caledonie BNPP Raulion Porturampars Cooléd de Bourse Société Alexacienne de Développement et d'Expension Retail Banking - Belgium Alpha Card SCRIL Belgian Noble Wallet BNPP Factor Growth BNPP Factor (Swarish Coverage Europe Hodring NV BNPP Factor (Swarish branch) BNPP Forts (Gayman Islands branch) BNPP Forts (Freian dranch) BNPP Forts (Freian dranch) BNPP Forts (Freian dranch) BNPP Forts (Freian dranch)	France France Spain France Spain France Grance France Fran	Ful	(1) 100.0% (10.0% (1) 100.0% (1) 100.0% 100.0% (1) 100.0% (1) 100.0% (1) 100.0% (1) 51.0% 50.0% 50.0% 100.0% 100.0% 100.0%	100.0% 100.0% 100.0% 99.9% 100.0% 50.0% 50.0% 50.0%	\$4 \$4	Ful	(1) 100.0% 100.0% 100.0% (1) 100.	100.0% 100.0% 100.0% 100.0% 100.0% 100.0% 100.0% 100.0% 51.0% 65.9% 50.0% 20.0% 99.9% 99.9% 99.9% 99.9% 99.9%	V3
Domestic Markets  Retail Banking - France Banque de Viallie et Futura BNPP Antelse Guyane (Ex. BNPP Marfinique) BNPP Antelse Guyane (Ex. BNPP Marfinique) BNPP Factor BNPP Factor (Spain branch) BNPP Factor (Spain branch) BNPP Factor Fortugal BNPP Guyane BNPP Guyane BNPP Guyane BNPP Guyane BNPP Guyane BNPP Guyane BNPP Reunion Portzampara: Société de Bourse Société Alexacienne de Développement et d'Expansion Retail Banking - Belgium Alpha Card SCRL Belgiam Mobile Walet BNPP Forter (Smarria Brance Ltd BNPP Factor Growner (BNPP Factor Guyane BNPP Factor Growner (BNPP Factor Guyane BNPP Factor Growner (BNPP Factor (Suyani Branch)) BNPP Forts (Guyani Branch) BNPP Forts (Gryama Blands branch) BNPP Forts (Gryama Blands branch) BNPP Forts (Gryama Blands branch) BNPP Forts (Granch Growner) BNPP Forts (Granch Branch) BNPP Forts (Great Republic branch) BNPP Forts (Great Republic branch) BNPP Forts (Great Republic branch) BNPP Forts (Great Granch) BNPP Forts (Great Republic branch) BNPP Forts (BNPP Forts (Germany branch))	France France France Spain Denmark France France France France France France France France France Belgium Belgium Belgium Belgium Belgium Carmany Neherlands Belgium Austia Carmany Austia France France Germany Austia France France Germany Neherlands Belgium France Belgium Belgiu	Ful Ful Equity * Ful	(1) 100.0% (10) 100.0% (1) 100.0% (1) 100.0% (10) 100.0% (10) 100.0% (1) 100.0% (1) 100.0% (1) 51.0% 50.0% 100.0% 100.0% 100.0% 100.0% 100.0% 100.0%	100.0% 100.0% 100.0% 100.0% 100.0% 100.0% 100.0% 100.0% 50.0% 50.0% 99.9% 99.9% 99.9% 99.9% 99.9%	\$4 \$4	Full Full Full Full Full Full Full Full	(1) 100.0%	100.0% 100.0% 100.0% 99.9% 100.0% 100.0% 100.0% 100.0% 51.0% 65.9% 50.0% 99.9% 99.9% 99.9% 99.9% 99.9% 99.9%	V3
Domestic Markets  Retail Banking - France Banque de Wildis et Futuna BMPP Anteles Guyane (Ex: BNPP Martrique) BMPP Developperment BMPP Factor (Spain branch) BMPP Factor (Spain branch) BMPP Factor (Spain branch) BMPP Guyane BMPP Rousino Pottzamparic Société de Bourse Société Assainene de Développerment et d'Expansion  Retail Banking - Belgium Alpha Card SCRL BMPP Factor (Spain bleate de Buyane) BMPP Forts (German bland branch) BMPP Forts (German branch) BMPP Forts (German branch) BMPP Forts (German branch) BMPP Forts (Retherlands branch)	France France France Spain Denmark France France France France France France France France France Gregory Gregory Gregory UK Netherlands Germany Austria Cayman Islands Cayman Islands Germany Netherlands Helpum Austria Germany Netherlands Helpum Netherlands Helpum Helpum Austria Germany Netherlands Helpum Netherlands Helpum	Ful Ful Equity * Ful	(1) 100.0% 100.0% (1) 100.0% (1) 100.0% 100.0% (1) 100.0% (1) 100.0% (1) 100.0% (1) 51.0% (1) 51.0% (1) 51.0% (1) 51.0% (1) 50.0% (1) 50.0% (1) 50.0% (1) 50.0% (1) 50.0%	100.0% 100.0% 100.0% 100.0% 100.0% 100.0% 100.0% 100.0% 51.0% 51.0% 51.0% 99.9% 99.9% 99.9% 99.9% 99.9% 99.9% 99.9%	\$4 \$4	Ful	(1) 100.0% (1) 100.0% (1) 100.0% (1) 100.0% (1) 100.0% (1) 100.0% (1) 100.0% (1) 100.0% (1) 100.0% (1) 100.0% (1) 100.0% (1) 100.0% (1) 51.0% (1) 100.0% (1) 51.0% (1) 100.0% (1) 51.0% (1	100.0% 100.0% 100.0% 99.9% 100.0% 100.0% 100.0% 100.0% 51.0% 65.9% 50.0% 99.9% 99.9% 99.9% 99.9% 99.9% 99.9% 99.9%	V3
Domestic Markets  ketail Banking - France Banque de Viallie et Eruna BNPP Antelse Guyane (Ex. BNPP Marfinique) BNPP Antelse Guyane (Ex. BNPP Marfinique) BNPP Factor BNPP Factor (Spein branch) BNPP Factor BNPP Factor (Spein branch) BNPP Factor (Spein branch) BNPP Factor (Spein branch) BNPP Guyane BNPP Guyane BNPP Guyane BNPP Guyane BNPP Guyane BNPP Réunion Portrampera Société de Bourse Société Assacianne de Développementet d'Expension  Alpha Card SCR CE Belgiam Mobile Vallet BNPP Factor Growth BNPP Facts BNPP Factor (Growth Biands branch) BNPP Forts (Casch Republic branch) BNPP Forts (Friend branch) BNPP Forts (Friend branch) BNPP Forts (Friend branch) BNPP Forts (Newherlands branch)	France France France France Spain Denmark Portugal France France France France France France France Belgium Belgium Belgium Belgium Cayman Islands Belgium Austra Cayman Islands Carden France France France Belgium Reference	Ful Ful Equity * Ful	(1) 100.0% (10) 100.0% (1) 100.0% (1) 100.0% 100.0% (1) 100.0% (1) 100.0% (1) 100.0% (1) 100.0% (1) 51.0% 50.0% 100.0% 100.0% 100.0% 100.0% 100.0% 100.0% 100.0% 100.0% 100.0% 100.0%	100.0% 100.0% 100.0% 100.0% 100.0% 100.0% 100.0% 100.0% 50.0% 99.9% 99.9% 99.9% 99.9% 99.9% 99.9% 99.9% 99.9%	\$4 \$4	Ful	(1) 100.0% (1) 100.0% (1) 100.0% (1) 100.0% (1) 100.0% 100.0% (1) 100.0% (1) 100.0% (1) 100.0% (1) 100.0% (1) 100.0% (1) 100.0% 100.0% 100.0% 100.0% 100.0% 100.0% 100.0% 100.0% 100.0%	100.0% 100.0% 100.0% 99.9% 100.0% 100.0% 100.0% 100.0% 100.0% 100.0% 51.0% 65.9% 50.0% 99.9% 99.9% 99.9% 99.9% 99.9% 99.9% 99.9% 99.9% 99.9% 99.9% 99.9%	V3
Domestic Markets  Retail Banking - France Banque de Wilsile et Funa BMPP Antels Guyane (Ex. BMPP Marfnique) BMPP Developpement BMPP Factor (Spain branch) BMPP Factor (Spain branch) BMPP Factor (Spain branch) BMPP Guyane BMP Raunion Portrampara: Société de Bourse Société Alesariene de Développement et d'Expansion  Retail Banking - Belgium Ajpha Card SCRI. BMP Factor (Sommercial Finance Ltd BMPP Factor Gromercial Finance Ltd BMPP Factor Groth BMPP Factor (Sommercial Finance Ltd BMPP Factor (Sommercial Finance) BMPP Forts (Carden Republic branch) BMPP Forts (Sommercial Financh) BMPP Forts (Sommercial BMPP Forts (Morway branch) BMPP Forts (Norway branch) BMPP Forts (Norway branch) BMPP Forts (Romana branch) BMPP Forts (Romana branch)	France France France France Spain Denmark Portugal France France France France France France France France Grance France	Ful Ful Equity * Ful	(1) 100.0% 100.0% (1) 100.0% (1) 100.0% 100.0% 100.0% (1) 100.0% (1) 100.0% (1) 51.0% 50.0% 50.0% 100.0% 100.0% 100.0% 100.0% 100.0% 100.0% 100.0% 100.0% 100.0% 100.0% 100.0% 100.0%	100.0% 100.0% 100.0% 100.0% 100.0% 100.0% 100.0% 100.0% 50.0% 50.0% 99.9% 99.9% 99.9% 99.9% 99.9% 99.9% 99.9% 99.9%	\$4 \$4	Ful	(1) 100.0% (1) 100.0% (1) 100.0% (1) 100.0% (1) 100.0% (1) 100.0% (1) 100.0% (1) 100.0% (1) 100.0% (1) 100.0% (1) 100.0% (1) 100.0% (1) 51.0% (1) 100.0% (1) 51.0% (1) 100.0% (1) 51.0% (1) 100.0% (1) 51.0% (	100.0% 100.0% 100.0% 99.9% 100.0% 100.0% 100.0% 100.0% 100.0% 100.0% 51.0% 65.9% 100.0% 51.0% 65.9% 99.9% 99.9% 99.9% 99.9% 99.9% 99.9% 99.9% 99.9% 99.9% 99.9% 99.9%	V3
Domestic Markets  Atalia Banking - France Banque de Wallis et Futuna BMPP Antelse Guyane (Ex. BMPP Marfinique) BMPP Bereit (Spain branch) BMPP Factor BMPP Factor (Spain branch) BMPP Factor Portugal BMPP Factor (Spain branch) BMPP Factor Portugal BMPP Guyane BMPP Guyane BMPP Guyane BMPP Guyane BMPP Guyane BMPP Guyane SMPP Nouvele Caledonie BMPP Ratunion Portzamparc Société de Bourse Société Assaciament de Développement et d'Expansion  Alpha Card SCRL Bedjain Noble Wallet BMPP Factor Beuschiand BV BMPP Factor Guyane Burger Governge Europe Holding NV BMPP Factor Grottel BMPP Factor Grottel BMPP Facts (Sayman Islands branch) BMPP Forts (Sayman Islands branch) BMPP Forts (Friends branch) BMPP Forts (Sayman Islands branch) BMP Forts (Sayman Islands branch)	France France France France Spain Denmark Portugal France France France France France France France France France Grance France	Ful Ful Equity * Ful	(1) 100.0% (10) 100.0% (1) 100.0% (1) 100.0% 100.0% (1) 100.0% (1) 100.0% (1) 100.0% (1) 100.0% (1) 51.0% 50.0% 100.0% 100.0% 100.0% 100.0% 100.0% 100.0% 100.0% 100.0% 100.0% 100.0%	100.0% 100.0% 100.0% 100.0% 100.0% 100.0% 100.0% 100.0% 50.0% 99.9% 99.9% 99.9% 99.9% 99.9% 99.9% 99.9% 99.9%	\$4 \$4	Ful	(1) 100.0% (1) 100.0% (1) 100.0% (1) 100.0% (1) 100.0% 100.0% (1) 100.0% (1) 100.0% (1) 100.0% (1) 100.0% (1) 100.0% (1) 100.0% 100.0% 100.0% 100.0% 100.0% 100.0% 100.0% 100.0% 100.0%	100.0% 100.0% 100.0% 99.9% 100.0% 100.0% 100.0% 100.0% 100.0% 100.0% 51.0% 65.9% 50.0% 99.9% 99.9% 99.9% 99.9% 99.9% 99.9% 99.9% 99.9% 99.9% 99.9% 99.9%	V3
Domestic Markets  Retail Banking - France Banque de Villeils et Futura BMPP Antelse Guyane (Ex. BMPP Marfinique) BMPP Factor BMPP Factor (Spain branch) BMPP Factor (Spain branch) BMPP Factor (Spain branch) BMPP Guyane BMPP Guyane BMPP Guyane BMPP Guyane BMPP Guyane BMPP Returbio BMPP Returbio BMPP Returbio BMPP Returbio BMPP Returbio BMPP Returbio BMP Returbio BMP Factor (Spain branch) BMP BMP Guyane BMP Guyane BMP Guyane BMP Guyane BMPP Returbio BMPP Returbio BMPP Returbio BMPP Factor (Spain branch) BMP Factor (Spain branch) BMPP Factor (Spain branch) BMPP Factor (Grawfin Banch)) BMPP Factor (Grawfin Banch) BMPP Factor (Grawfin Ba	France France France Spain Denmark France Grance France Fr	Ful	(1) 100.0% (1) 100.0% (1) 100.0% (1) 100.0% 100.0% 100.0% (1) 100.0% (1) 100.0% (1) 100.0% (1) 51.0% 50.0% 50.0% 100.0% 100.0% 100.0% 100.0% 100.0% 100.0% 100.0%	100.0% 100.0% 100.0% 100.0% 100.0% 100.0% 100.0% 100.0% 50.0% 50.0% 50.0% 99.9% 99.9% 99.9% 99.9% 99.9% 99.9% 99.9% 99.9% 99.9% 99.9% 99.9% 99.9%	\$4 \$4	Ful	(1) 100.0% (1) 100.0% (1) 100.0% (1) 100.0% (1) 100.0% 100.0% (1) 100.0% (1) 100.0% (1) 100.0% (1) 100.0% (1) 100.0% (1) 100.0% (1) 100.0% 100.0% 100.0% 100.0% 100.0% 100.0% 100.0% 100.0% 100.0%	100.0% 100.0% 100.0% 100.0% 100.0% 100.0% 100.0% 100.0% 55.0% 65.9% 50.0% 99.9% 99.9% 99.9% 99.9% 99.9% 99.9% 99.9% 99.9%	V3
Domestic Markets  Retail Banking - France Banque de Wallis et Futuna BNPP Antelse Guyane (Ex. BNPP Marfinique) BNPP Antelse Guyane (Ex. BNPP Marfinique) BNPP Factor BNPP Factor BNPP Factor (Spain branch) BNPP Factor (Spain branch) BNPP Factor (Spain branch) BNPP Factor (Spain branch) BNPP Gudedioupe BNPP Guyane BNPP Guyane BNPP Guyane BNPP Guyane BNPP Rouvele Caledonie BNPP Ratel Caledonie BNPP Ratel (Spain branch) BNPP Factor (Spain branch) BNPP Forts (Palantis branch) BNPP Forts (Spain branch) BNPP Forts (Steden branch)	France France France France Spain Denmark France Gregory France F	Ful Ful Equity * Ful	(1) 100.0% 100.0% (1) 100.0% (1) 100.0% 100.0% (1) 100.0% (1) 100.0% (1) 100.0% (1) 51.0% 50.0% 50.0% 100.0% 100.0% 100.0% 100.0% 100.0% 100.0% 100.0% 100.0% 100.0% 100.0% 100.0% 100.0% 100.0% 100.0% 100.0%	100.0% 100.0% 100.0% 99.9% 100.0% 100.0% 100.0% 100.0% 51.0% 55.0% 99.9% 99.9% 99.9% 99.9% 99.9% 99.9% 99.9% 99.9% 99.9%	\$4 \$4	Ful	(1) 100.0% 100.0	100.0% 100.0% 100.0% 100.0% 100.0% 100.0% 100.0% 100.0% 100.0% 100.0% 50.0% 65.9% 50.0% 20.0% 99.9% 99.9% 99.9% 99.9% 99.9% 99.9% 99.9% 99.9% 99.9% 99.9% 99.9% 99.9% 99.9% 99.9%	V3 S1
Domestic Markets  Vetail Banking - France Banque de Viallie et Funa BNPP Antelse Guyane (Ex. BNPP Martinique) BNPP Antelse Guyane (Ex. BNPP Martinique) BNPP Factor BNPP Factor (Spain branch) BNPP Factor BNPP Guddologe BNPP Guyane BNPP Reburlon Portzamparc Société de Bourse Société Alexadinane de Développement et d'Expansion Alpha Card SCRL Beglium Mobile Walet BNPP Factor (Spain Finance Ltd BNPP Factor (Spain BNPP Guyane) BNPP Factor (Spain BNPP Factor (Spain BNPP Factor Guyane) BNPP Factor (Guyane) BNPP Factor (Germany branch) BNPP Factor (Germany branch) BNPP Factor (Germany branch) BNPP Factor (Germany branch) BNPP Factor (Spain branch) BNPP Fact	France France France Spain Denmark France Belgium Belgium Belgium Belgium Cayman Islands Carmany Netherlands Belgium Lik	Ful	(1) 100.0% 100.0% (1) 100.0% (1) 100.0% 100.0% 100.0% (1) 100.0% (1) 100.0% (1) 100.0% (1) 100.0% 100.0% 100.0% 100.0% 100.0% 100.0% 100.0% 100.0% 100.0% 100.0% 100.0% 100.0% 100.0% 100.0% 100.0% 100.0%	100.0% 100.0% 100.0% 100.0% 100.0% 100.0% 100.0% 50.0% 50.0% 50.0% 50.0% 99.9% 99.9% 99.9% 99.9% 99.9% 99.9% 99.9% 99.9% 99.9% 99.9% 99.9%	\$4 \$4	Full Full Full Full Full Full Full Full	(1) 100.0% (1) 100.0% (1) 100.0% (1) 100.0% (1) 100.0% 100.0% (1) 100.0% (1) 100.0% (1) 100.0% (1) 100.0% (1) 100.0% 100.0% 100.0% 100.0% 100.0% 100.0% 100.0% 100.0% 100.0% 100.0% 100.0% 100.0% 100.0% 100.0% 100.0%	100.0% 100.0% 100.0% 100.0% 100.0% 100.0% 100.0% 100.0% 100.0% 51.0% 65.9% 50.0% 20.0% 51.0% 65.9% 99.9% 99.9% 99.9% 99.9% 99.9% 99.9% 99.9% 99.9% 99.9% 99.9% 99.9% 99.9%	V3 S1
Interestic Markets  Interestic Markets  Interestic Markets  Interestic Service Enterest Service  Interestic Service Enterest Service  Interestic S	France France France France Spain Denmark France Grance France Fr	Full Full Full Full Full Full Full Full	(1) 100.0% (10) 100.0% (1) 100.0% (1) 100.0% 100.0% (1) 100.0% (1) 100.0% (1) 100.0% (1) 51.0% 50.0% 50.0% 100.0% 100.0% 100.0% 100.0% 100.0% 100.0% 100.0% 100.0% 100.0% 100.0% 100.0%	100.0% 100.0% 100.0% 99.9% 100.0% 100.0% 100.0% 100.0% 51.0% 55.0% 99.9% 99.9% 99.9% 99.9% 99.9% 99.9% 99.9% 99.9%	\$4 \$4	Full Full Full Full Full Full Full Full	(1) 100.0% (1) 100.0% (1) 100.0% (1) 100.0% (1) 100.0% (1) 100.0% (1) 100.0% (1) 100.0% (1) 100.0% (1) 100.0% (1) 100.0% (1) 100.0% (1) 51.0% (1) 100.0% (1) 51.0% (1) 100.0% (1) 51.0% (1) 100.0% (1) 51.0% (	100.0% 100.0% 100.0% 100.0% 100.0% 100.0% 100.0% 100.0% 100.0% 100.0% 100.0% 51.0% 65.9% 65.9% 99.9% 9	V3 S1
tetail Banking - France Banque de Wallis et Futura BMPP Anteles Guyane (Ex. BMPP Martinique) BMPP Anteles Guyane (Ex. BMPP Martinique) BMPP Factor BMPP Factor (Spain branch) BMPP Factor (Spain branch) BMPP Factor AS BMPP Factor AS BMPP Factor AS BMPP Factor AS BMPP Factor Caption BMPP Guyane BMPP Guyane BMPP Guyane BMPP Guyane BMPP Guyane BMPP Guyane BMPP Assert Caption BMPP Reunton Portrampare Société de Bourse Société Alsaceman de Développement et d'Expansion  Letail Banking - Belgium Alpha Card SCR L Belgiam Mobile Walet BMPP Factor General Finance Ltd BMPP Factor General BMPP Factor Greit BMPP Factor Greit BMPP Factor (Guyane Islands branch) BMPP Facts (Guyane Islands branch) BMPP Facts (Greman yeard) BMPP Facts (Greman yeard) BMPP Facts (German yeard) BMPP Facts (Finand branch) BMPP Facts (Rowneau branch) BMPP Facts (Seman branch) BMP Facts (Seman branch) BMPP Facts (Seman branch) BMPP Facts (Seman branch) BMPP Facts (Seman branch) BMPP Facts (Seman branch)	France France France Spain Denmark France Belgium Belgium Belgium Belgium Cayman Islands Carmany Netherlands Belgium Lik	Ful	(1) 100.0% 100.0% (1) 100.0% (1) 100.0% 100.0% 100.0% (1) 100.0% (1) 100.0% (1) 100.0% (1) 100.0% 100.0% 100.0% 100.0% 100.0% 100.0% 100.0% 100.0% 100.0% 100.0% 100.0% 100.0% 100.0% 100.0% 100.0% 100.0%	100.0% 100.0% 100.0% 100.0% 100.0% 100.0% 100.0% 50.0% 50.0% 50.0% 50.0% 99.9% 99.9% 99.9% 99.9% 99.9% 99.9% 99.9% 99.9% 99.9% 99.9% 99.9%	\$4 \$4	Full Full Full Full Full Full Full Full	(1) 100.0% (1) 100.0% (1) 100.0% (1) 100.0% (1) 100.0% 100.0% (1) 100.0% (1) 100.0% (1) 100.0% (1) 100.0% (1) 100.0% 100.0% 100.0% 100.0% 100.0% 100.0% 100.0% 100.0% 100.0% 100.0% 100.0% 100.0% 100.0% 100.0% 100.0%	100.0% 100.0% 100.0% 100.0% 100.0% 100.0% 100.0% 100.0% 100.0% 51.0% 65.9% 50.0% 20.0% 51.0% 65.9% 99.9% 99.9% 99.9% 99.9% 99.9% 99.9% 99.9% 99.9% 99.9% 99.9% 99.9% 99.9%	V3 S1
Domestic Markets  Retail Banking - France Bampa de Wilsile et Funa BMPP Antels Guyane (Ex: BNPP Marfnique) BMPP Developperment BMPP Factor (Spain branch) BMPP Factor (Spain branch) BMPP Factor (Spain branch) BMPP Guyane BMP Guyane BMPP Guyane BMPP Guyane BMPP Factor Guyane BMPP Factor Guyane BMPP Factor (Guyane Islands branch) BMPP Forts (Gayane Islands branch) BMPP Forts (Garnan Islands branch) BMP Forts (Garnan Islands branch	France France France France Spain Denmark France Grance France Fr	Full Full Full Full Full Full Full Full	(1) 100.0% (10) 100.0% (1) 100.0% (1) 100.0% 100.0% (1) 100.0% (1) 100.0% (1) 100.0% (1) 51.0% 50.0% 50.0% 100.0% 100.0% 100.0% 100.0% 100.0% 100.0% 100.0% 100.0% 100.0% 100.0% 100.0%	100.0% 100.0% 100.0% 99.9% 100.0% 100.0% 100.0% 100.0% 51.0% 55.0% 99.9% 99.9% 99.9% 99.9% 99.9% 99.9% 99.9% 99.9%	\$4 \$4	Full Full Full Full Full Full Full Full	(1) 100.0% (1) 100.0% (1) 100.0% (1) 100.0% (1) 100.0% (1) 100.0% (1) 100.0% (1) 100.0% (1) 100.0% (1) 100.0% (1) 100.0% (1) 100.0% (1) 51.0% (1) 100.0% (1) 51.0% (1) 100.0% (1) 51.0% (1) 100.0% (1) 51.0% (	100.0% 100.0% 100.0% 100.0% 100.0% 100.0% 100.0% 100.0% 100.0% 100.0% 100.0% 51.0% 65.9% 65.9% 99.9% 9	V3 S1
tetail Banking - France Banque de Wilsile et Futura BMPP Anteles Guyane (Ex. BMPP Marfinique) BMPP Factor BMPP Exercity (Spain branch) BMPP Factor (Spain branch) BMPP Guyane BMPP Guyane BMPP Guyane BMPP Guyane BMPP Réunion Portzampent Société de Bourse Société Alacademie BMPP Réunion Portzampent Société de Bourse Société Alacademie BMPP Réunion Portzampent Société de Bourse Société Alacademie BMPP Réunion Portzampent Société de Bourse Alpha Card SCAL Beigian Mobile Waltet BMPP Grommercial Finance Ltd BMPP Grommercial Finance Ltd BMPP Grommercial Finance Ltd BMPP Forts BMPP Facts BMPP Facts (Growth Bandes branch) BMPP Forts (Carden Republic branch) BMPP Forts (Financh branch) BMPP Forts (Financh branch) BMPP Forts (Spain branch) BMP	France France France France Spain Denmark Portugal France France France France France France France France Belgium Luxemburg Belgium B	Ful	(1) 100.0% 100.0% (1) 100.0% (1) 100.0% 100.0% (1) 100.0% (1) 100.0% (1) 100.0% (1) 100.0% (1) 100.0%	100.0% 100.0% 100.0% 100.0% 100.0% 100.0% 100.0% 51.0% 50.0% 50.0% 99.9% 99.9% 99.9% 99.9% 99.9% 99.9% 99.9% 99.9% 99.9% 99.9%	\$4 \$4	Full Full Full Full Full Full Full Full	(1) 100.0% (1) 100.0% (1) 100.0% (1) 100.0% (1) 100.0% 100.0% 100.0% (1) 100.0% (1) 100.0% (1) 100.0% (1) 100.0% (1) 100.0%	100.0% 100.0% 100.0% 100.0% 100.0% 100.0% 100.0% 100.0% 100.0% 51.0% 65.9% 99.	V3 S1
tental Banking - France Bangue de Wilais et Fuuna BNPP Anteis Gyane (Ex. BNPP Marfnique) BNPP Factor BNPP Gyane BNPP Router BNPP Router BNPP Router BNPP Router Gyane BNPP Router BNPP Fortamparc Sodéé de Bourse Sodéé Asacienne Grisperison BNPP Fortamparc Sodéé de Bourse BNPP Gyane BNPP Gyane BNPP Gyane BNPP Factor BNPP Fac	France France France France Spain Denmark France Grance France Fr	Ful	(1) 100.0% (10) 100.0% (1) 100.0% (1) 100.0% 100.0% (1) 100.0% (1) 100.0% (1) 100.0% (1) 51.0% 50.0% 100.0%	100.0% 100.0% 100.0% 100.0% 100.0% 100.0% 100.0% 100.0% 50.0	\$4 \$4	Full Full Full Full Full Full Full Full	(1) 100.0% (1) 100.0%	100.0% 10	V3 S1
Domestic Markets  Retail Banking - France Banpue de Wilsile et Futura BMPP Anteles Guyane (Ex. BMPP Martinique) BMPP Developpement BMPP Factor (Spain branch) BMPP Factor (Spain branch) BMPP Factor Portugal BMPP Guadelouse BMPP Guyane BMPP Retail BMPP Guyane  Retail Banking - Belgium Alpina Card SCRI. Belgium Mobile Walet BMPP Factor (Smain Banking - Belgium BMP Factor (Smain BmP Fa	France France France France Spain Denmark France Grance France Fr	Ful	(1) 100.0% (10) 100.0% (1) 100.0% (1) 100.0% 100.0% (1) 100.0% (1) 100.0% (1) 100.0% (1) 51.0% 50.0% 100.0%	100.0% 100.0% 100.0% 100.0% 100.0% 100.0% 100.0% 100.0% 50.0	\$4 \$4	Full Full Full Full Full Full Full Full	(1) 100.0% (1) 100.0%	100.0% 10	V3 S1
Domestic Markets  Vetail Banking - France Banque de Wilsil et Funa BNPP Antelse Guyane (Ex. BNPP Marfinique) BNPP Factor BNPP Factor (Spain branch) BNPP Factor (Spain branch) BNPP Factor AS BNPP Factor Fortugal BNPP Guyane BNPP Reunion Portzampara: Société de Bourse Société Alexadienie de Développement et d'Expansion Portzampara: Société de Bourse Société Alexadienie de Développement et d'Expansion Portzampara: Société de Bourse BNPP Reunion BNPP Factor Guyane BNPP Factor Guyane BNPP Factor Grown Blanch Branch BNPP Factor (Grown Blanch Branch) BNPP Forts (Careth Republic branch) BNPP Forts (Careth Republic branch) BNPP Forts (Grown Branch) BNPP Forts (Service Monthol) BNPP Forts (Service Monthol) BNPP Forts (Sieweden branch) BNPP Forts (USA	France France France Spain Denmark France Belgium	Full Full Full Full Full Full Full Full	(1) 100.0% (1) 100.0% (1) 100.0% (1) 100.0% 100.0% 100.0% (1) 100.0% (1) 100.0% (1) 100.0% (1) 100.0% (1) 51.0% 50.0% 100.0%	100.0% 100.0% 100.0% 100.0% 100.0% 100.0% 100.0% 100.0% 50.0% 50.0% 50.0% 50.0% 99.9%	\$4 \$4	Full Full Full Full Full Full Full Full	(1) 100.0% (1) 100.0%	100.0% 10	V3

			31 Decen	nber 2016			31 Decer	nber 2015	
	Country	Method	Voting (%)	Interest (%)	Ref.	Method	Voting (%)	Interest (%)	
Retail Banking - Luxembourg	<u> </u>								
BGL BNPP	Luxembourg	Full	66.0%	65.9%		Full	66.0%	65.9%	
BGL BNPP (Germany branch)	Germany	Full	100.0%	65.9%		Full	100.0%	65.9%	
BGL BNPP Factor SA	Luxembourg				S4	Full	100.0%	65.9%	
BNPP Lease Group Luxembourg SA	Luxembourg	Full	100.0%	65.9%		Full	100.0%	65.9%	
Cofhylux SA	Luxembourg	Full	100.0%	65.9%		Full	100.0%	65.9%	
Structured Entities									
Société Immobilière de Monterey SA	Luxembourg				S2	Ful	-	-	
Retail Banking - Italy (BNL Banca Commercial			WO 00/	WO 001			ma aas	WO 001	
Artigiancassa SPA	Italy	Full	73.9%	73.9%		Full	73.9%	73.9%	
Banca Nazionale del Lavoro SPA BNL Finance SPA	Italy	Full	100.0%	100.0%		Full	100.0%	100.0%	
	Italy	Full	100.0%	100.0%	V1	Full		100.0%	
BNL Positivity SRL	Italy	Full	100.0%	100.0%		Full	51.0%	51.0%	
Business Partners Italia SCPA	Italy	Full	99.9%	99.8%	V3	Ful		99.9%	V3
International Factors Italia SPA - Ifitalia	Italy	Full	99.7%	99.7%		Full	99.7%	99.7%	
Servizio Italia SPA	Italy	Equity *	100.0%	100.0%	E1		100.00	400.00/	
Sviluppo HQ Tiburtina SRL	Italy	Full	100.0%	100.0%		Ful	100.0%	100.0%	
Structured Entities									
EMF-IT 2008-1 SRL	Italy	Full	-	-		Full	-	-	
Tierre Securitisation SRL	Italy	Full	-	-	E2				
Vela ABS SRL	Italy	Full	-	-		Full	-	-	
Vela Consumer SRL	Italy	Full	-	-		Full	-	-	E2
Vela Home SRL	Italy	Full	-	-		Full	-	-	
Vela Mortgages SRL	Italy	Full	-	-		Full	-	-	
Vela OBG SRL	Italy	Full	-	-		Full	-	-	
Vela Public Sector SRL	Italy				S3	Full	-	-	
Vela RMBS SRL	Italy	Full	-	-		Full	-	-	
Arval									
Artel	France	Equity *	100.0%	99.9%	V3	Equity *	100.0%	100.0%	E1
Arval AB	Sweden	Equity *	100.0%	99.9%	V3	Equity *	100.0%	100.0%	E2
Arval AS	Denmark	Equity *	100.0%	99.9%	V3	Equity *	100.0%	100.0%	
Arval Austria GmbH	Austria	Equity *	100.0%	99.9%	V3	Equity *	100.0%	100.0%	
Arval Belgium SA	Belgium	Full	100.0%	99.9%	V3	Full	100.0%	100.0%	
Arval Benelux BV	Netherlands	Full	100.0%	99.9%	V3	Full	100.0%	100.0%	
Arval Brasil Ltda	Brazil	Full	100.0%	99.9%	V3	Full	100.0%	100.0%	
Arval BV	Netherlands	Full	100.0%	99.9%	V3	Full	100.0%	100.0%	
Arval CZ SRO			100.0%	99.9%	V3	Full	100.0%	100.0%	
	Czech Republic								
Arval Deutschland GmbH	Germany	Full	100.0%	99.9%	V3	Full	100.0%	100.0%	
Arval ECL	France								S4
Arval Fleet Services (Ex- GE Capital Fleet Services Fr)	France	Full	100.0%	99.9%	V3	Full	100.0%	100.0%	E3
Arval Fleet Services BV (Ex- GE Fleet Services B	NA Market and a series	Full	100.0%	99.9%	V3	Full	100.0%	100.0%	E3
Arval Hellas Car Rental SA			100.0%	99.9%	V3	Equity *	100.0%	100.0%	E3
	Greece	Equity *							
Arval India Private Ltd	India	Equity *	100.0%	99.9%	V3	Equity *	100.0%	100.0%	
Arval Italy Fleet Services SRL	Italy	Full	100.0%	99.9%	V3	Full	100.0%	100.0%	E3
Arval Jiutong (Ex- Arval China Co Ltd)	China	Equity	40.0%	40.0%	V3	Equity	40.0%	40.0%	V3
Arval Luxembourg SA	Luxembourg	Equity *	100.0%	99.9%	V3	Equity *	100.0%	100.0%	
Arval Magyarorszag KFT	Hungary	Equity *	100.0%	99.9%	V3	Equity *	100.0%	100.0%	
Arval Maroc SA	Morocco	Equity *	100.0%	89.0%	V3	Equity *	100.0%	88.9%	V3
Arval 000	Russia	Full	100.0%	99.9%	V3	Full	100.0%	100.0%	
Arval Oy	Finland	Equity *	100.0%	99.9%	V3	Equity *	100.0%	100.0%	
Arval Schweiz AG	Switzerland	Equity *	100.0%	99.9%	V3	Equity *	100.0%	100.0%	
Arval Service Lease	France	Full	100.0%	99.9%	V3	Full	100.0%	100.0%	
Arval Service Lease Aluger Operational Automoveis SA	Portugal	Equity *	100.0%	99.9%	V3	Equity *	100.0%	100.0%	
Arval Service Lease Italia SPA	Italy	Full	100.0%	99.9%	V3	Full	100.0%	100.0%	
Arval Service Lease Polska SP ZOO	Poland	Full	100.0%	99.9%	V3	Full	100.0%	100.0%	
Arval Service Lease Poiska SP 200  Arval Service Lease Romania SRL	Romania	Equity *	100.0%	99.9%	V3	Equity *	100.0%	100.0%	
Arval Service Lease SA	Spain	Full	100.0%	99.9%	V3	Full -	100.0%	100.0%	
Arval Slovakia	Slovakia	Equity *	100.0%	99.9%	V3	Equity *	100.0%	100.0%	
Arval Slovakia Arval Trading	France		100.0%	99.9%	V3		100.0%	100.0%	
Arval UK Group Ltd	UK UK	Equity *	100.0%	99.9%	V3	Equity *	100.0%	100.0%	
Arval UK Leasing Services Ltd (Ex- GE	UK	Full	100.0%	99.9%	V3	Ful	100.0%	100.0%	E3
Commercial Finance Fleet Services Ltd) Arval UK Ltd	UK	Full	100.0%	99.9%	V3	Full	100.0%	100.0%	EJ
Autovalley	France	FUI	100.076	33.3%	VJ	rui	100.0%	100.0%	S4
BNPP Fleet Holdings Ltd	UK	Full	100.0%	99.9%	V3	Full	100.0%	100.0%	
Cofeer	France	Full	100.0%	00.00	103	Eul	100.0%	100.0%	
CE Auto Service Leaving Could		rui	100.0%	33.3%	V3 S4	Full	100.0%	100.0%	E3
GE Auto Service Leasing GmbH GE Auto Service Leasing GmbH	Germany				S4 S4		100.0%	100.0%	E3
	Austria				S4 S4	Equity *	100.0%	100.0%	E3
GE Capital Largo Plazo SL	Spain	Eul (0)	100.00	100.007	54			100.0%	E3
Greenval Insurance Company Ltd	Ireland	Full (2)	100.0%	100.0%	0/	Full (2)	100.0%		=-
Itelcar - Automoveis de Aluguer Unipessoal Lda	Portugal		100	00.6	S4	Equity *	100.0%	100.0%	E3
Locadif	Belgium	Full	100.0%	99.9%	V3	Full	100.0%	100.0%	E3
Public Location Longue Durée	France	Equity *	100.0%	99.9%	V3	Equity *	100.0%	100.0%	
TEB Arval Arac Filo Kiralama AS	Turkey	Full	100.0%	75.0%	V3	Ful	100.0%	75.0%	
Leasing Solutions									
Ace Equipment Leasing	Belgium				S3	Full	100.0%	83.0%	
Albury Asset Rentals Ltd	UK	Full	100.0%	83.0%		Full	100.0%	83.0%	
All In One Vermietung GmbH	Austria				S3	Equity *	100.0%	83.0%	
All In One Vermietungsgesellschaft für Telekommunicationsanlagen mbH	Germany	Equity *	100.0%	83.0%		Equity *	100.0%	83.0%	
*	France	Full	51.0%	42.3%		Full	51.0%	42.3%	
Aprolis Finance (Remonis brossh)		FUII	51.0%	42.5%		FUII	51.0%	42.5%	S1
Aprolis Finance (Romania branch)  Arius	Romania France	Full	100.0%	83.0%		Full	100.0%	83.0%	- 51
	France	Full	100.0%	83.0%		Full	100.0%	83.0%	
Artegy	1 Tallud	Full	100.076	03.0%		Full	100.076	OJ.U%	

### Changes in the scope of consolidati

New entries (E) in the scope of consolidation

1 Passing qualifying thresholds as defined by the Group (see note 1.b)

1 Passing qualifying thresholds as defined by the Group (see note 1.b)

2 Incorporation

3 Purchase, gain of control or significant influence

Removals (S) from the scope of consolidation

5 Disposal, loss of control or loss of significant influence

5 Disposal, loss of control or loss of significant influence

5 Passing qualifying thresholds as defined by the Group (see note 1.b)

4 Merger, Universal transfer of assets and labilities

Variance (V) in voting or ownership interest

V1 Additional purchases

V2 Partial disposal

V3 Dilution

V4 Increase in %

Equity \* Controlled but non material entities consolidated under the equity method as associates

- French subsidiaries whose supervision of prudental requirements is complied with through the supervision on a consolidated basis of BNP Parbas SA, in with article 7.1 of Regulation n°375/2013 of the European Parliament and of the Council.
  Insurance entities consolidated under the equity method for prudental purposes.

  Jointy controlled entities under proportional consolidation for prudental purposes.



			31 Decen	ber 2016			31 Decen	nber 2015	
		Method	Voting (%)	Interest (%)	Ref.	Method	Voting (%)	Interest (%)	
							( ///		
BNPP Finansal Kiralama AS	Turkey	Full	100.0%	82.5%		Full	100.0%	82.5%	V4
BNPP Lease Group	France	Full (1)	100.0%	83.0%		Full (1)	100.0%	83.0%	
BNPP Lease Group (Germany branch)	Germany	Full (1)	100.0%	83.0%		Full (1)	100.0%	83.0%	
BNPP Lease Group (Italy branch)	Italy	Full (1)	100.0%	83.0%		Full (1)	100.0%	83.0%	
BNPP Lease Group (Portugal branch)	Portugal	Full (1)	100.0%	83.0%		Full (1)	100.0%	83.0%	
BNPP Lease Group (Rentals) Ltd	UK	Full	100.0%	83.0%		Full	100.0%	83.0%	
BNPP Lease Group (Spain branch)	Spain	Full (1)	100.0%	83.0%		Full (1)	100.0%	83.0%	
BNPP Lease Group IFN SA	Romania	Equity *	100.0%	83.0%		Equity *	100.0%	83.0%	
BNPP Lease Group KFT	Hungary	Equity *	100.0%	83.0%		Equity *	100.0%	83.0%	
BNPP Lease Group Leasing Solutions SPA	Italy	Full	100.0%	95.5%		Full	100.0%	95.5%	
BNPP Lease Group Lizing RT	Hungary	Equity *	100.0%	83.0%		Equity *	100.0%	83.0%	
BNPP Lease Group PLC	UK	Full	100.0%	83.0%		Full	100.0%	83.0%	
BNPP Lease Group Polska SP ZOO	Poland	Equity *	100.0%	83.0%		Equity *	100.0%	83.0%	
BNPP Lease Group SA Belgium	Belgium	Full	100.0%	83.0%		Full	100.0%	83.0%	
BNPP Leasing Solutions	Luxembourg	Full	100.0%	83.0%		Full	100.0%	83.0%	
BNPP Leasing Solutions Immobilier Suisse	Switzerland								S4
BNPP Leasing Solutions Ltd	UK	Full	100.0%	83.0%		Full	100.0%	83.0%	
BNPP Leasing Solutions NV	Netherlands	Full	100.0%	83.0%		Full	100.0%	83.0%	
BNPP Leasing Solutions Suisse SA	Switzerland	Equity *	100.0%	83.0%		Equity *	100.0%	83.0%	
BNPP Rental Solutions Ltd (Ex- Artegy Ltd)	UK	Equity *	100.0%	83.0%		Equity *	100.0%	83.0%	
Class Financial Services	France	Full (1)	60.1%	49.9%		Full (1)	60.1%	49.9%	
Class Financial Services (Germany branch)	Germany	Full (1)	100.0%	49.9%		Full (1)	100.0%	49.9%	
Claas Financial Services (Italy branch)	Italy	Full (1)	100.0%	49.9%		Full (1)	100.0%	49.9%	
Claas Financial Services (Poland branch)	Poland	Full (1)	100.0%	49.9%		Full (1)	100.0%	49.9%	
Claas Financial Services (Spain branch)	Spain	Full (1)	100.0%	49.9%		Full (1)	100.0%	49.9%	
Claas Financial Services Inc	USA				S2	Full	100.0%	49.9%	
Claas Financial Services Ltd	UK	Full	51.0%	42.3%		Full	51.0%	42.3%	
CNH Industrial Capital Europe	France	Full (1)	50.1%	41.6%		Full (1)	50.1%	41.6%	
CNH Industrial Capital Europe (Belgium branch)	Belgium	Full (1)	100.0%	41.6%		Full (1)	100.0%	41.6%	
CNH Industrial Capital Europe (Germany branch)	Germany	Full (1)	100.0%	41.6%		Full (1)	100.0%	41.6%	
CNH Industrial Capital Europe (Italy branch)	Italy	Full (1)	100.0%	41.6%		Full (1)	100.0%	41.6%	
CNH Industrial Capital Europe (Poland branch)	Poland	Full (1)	100.0%	41.6%		Full (1)	100.0%	41.6%	
CNH Industrial Capital Europe (Spain branch)	Spain	Full (1)	100.0%	41.6%		Full (1)	100.0%	41.6%	
CNH Industrial Capital Europe BV	Netherlands	Full	100.0%	41.6%		Full	100.0%	41.6%	
CNH Industrial Capital Europe GmbH	Austria	Full	100.0%	41.6%		Full	100.0%	41.6%	
CNH Industrial Capital Europe Ltd	UK	Full	100.0%	41.6%		Full	100.0%	41.6%	
	UK			83.0%		Full	100.0%	83.0%	
Commercial Vehicle Finance Ltd		Full	100.0%						
ES-Finance	Belgium	Full	100.0%	99.9%		Full	100.0%	99.9%	
Fortis Lease	France	Full (1)	100.0%	83.0%		Full (1)	100.0%	83.0%	
Fortis Lease Belgium	Belgium	Full	100.0%	83.0%		Full	100.0%	83.0%	
Fortis Lease Deutschland GmbH	Germany	Equity *	100.0%	83.0%		Equity *	100.0%	83.0%	
Fortis Lease Iberia SA	Spain	Equity *	100.0%	86.6%		Equity *	100.0%	86.6%	
Fortis Lease Operativ Lizing Zartkoruen Mukodo	Hungary				S1	Equity *	100.0%	83.0%	
Reszvenylarsasag	nuligaly				01	Equity	100.076	03.076	
Fortis Lease Portugal	Portugal	Equity *	100.0%	83.0%		Equity *	100.0%	83.0%	
Fortis Lease Romania IFN SA	Romania								S4
Fortis Lease UK Ltd	UK	Equity *	100.0%	83.0%		Equity *	100.0%	83.0%	
Fortis Lease UK Retail Ltd	UK	. ,			S3	Equity *	100.0%	83.0%	
Fortis Vastgoedlease BV	Netherlands	Equity *	100.0%	83.0%		Equity *	100.0%	83.0%	
HFGL Ltd	UK	Equity	100.070	00.070	S1	Full	100.0%	83.0%	
Humberclyde Commercial Investments Ltd	UK	Full	100.0%	83.0%	01	Full	100.0%	83.0%	
		FUI	100.0%	83.0%					
Humberclyde Commercial Investments N°1 Ltd	UK				S1	Full	100.0%	83.0%	
JCB Finance	France	Full (1)	100.0%	41.6%		Full (1)	100.0%	41.6%	
JCB Finance (Germany branch)	Germany	Full (1)	100.0%	41.6%		Full (1)	100.0%	41.6%	
JCB Finance (Italy branch)	Italy	Full (1)	100.0%	41.6%		Full (1)	100.0%	41.6%	
JCB Finance Holdings Ltd	UK	Full	50.1%	41.6%		Full	50.1%	41.6%	
Locatrice Italiana SPA	Italy	Equity *	100.0%	83.0%		Equity *	100.0%	83.0%	V3
	UK	Full	51.0%	42.3%		Full	51.0%	42.3%	
Manibu Finance Ltd						_	51.0%	42.3%	
	France	Full (1)	51.0%	42.3%		Full (1)			
Maniltou Finance Ltd	France France	Full (1)	51.0% 100.0%	42.3% 100.0%		Full (1)	100.0%	100.0%	
Manibu Finance Ltd MFF Natocrédibail	France	Full (1)	100.0%			Full (1)	100.0%	100.0%	
Manibu Finance Ltd MFF Nafocrédibail Nafocrédimurs	France France	Full (1)		100.0%	S3	Full (1)	100.0%		
Manibu Finance Lti MFF Natocrédibal Natocrédimurs Natoénergie 2	France France France	Full (1) Full (1)	100.0%	100.0%	S3	Full (1) Full (1) Equity *	100.0% 100.0%	100.0%	E2
Manibu Finance Lti MFF Natocrédibal Natocrédimurs Natoénergie 2 RD Portobiu SRL	France France France Romania	Full (1) Full (1) Equity *	100.0% 100.0% 100.0%	100.0% 100.0% 83.0%	\$3	Full (1) Full (1) Equity * Equity *	100.0% 100.0% 100.0%	100.0% 100.0% 83.0%	E2
Manibu Finance Lti MFF Nator-édibal Nator-édimurs Natorengie 2 RIO Portofolu SRL Same Doutz Fahr Finance	France France France Romania France	Full (1) Full (1) Equity * Full (1)	100.0% 100.0% 100.0% 100.0%	100.0% 100.0% 83.0% 83.0%	\$3	Full (1) Full (1) Equity * Equity * Full (1)	100.0% 100.0% 100.0% 100.0%	100.0% 100.0% 83.0% 83.0%	E2
Manibu Finance Ltd MFF  Natocrédbal  Natocrédmus  Natodenergie 2  RD Portoblu SRL  Same Deut E pâtr Finance Same Deutz Fahr Finance Ltd	France France France Romania France UK	Full (1) Full (1) Equity *	100.0% 100.0% 100.0%	100.0% 100.0% 83.0%		Full (1) Full (1) Equity * Equity * Full (1) Full	100.0% 100.0% 100.0% 100.0% 100.0%	100.0% 100.0% 83.0% 83.0% 83.0%	E2
Manibu Finance Lti MFF Natocrédibal Natocrédibal Natocrédimus Natodemus Natodemus 2 Rotorbotius SRL Same Deutz Fairr Finance Same Deutz Fairr Finance Lti SREI Equipment Finance Lti SREI Equipment Finance Lti	France France France Romania France	Full (1) Full (1) Equity * Full (1)	100.0% 100.0% 100.0% 100.0%	100.0% 100.0% 83.0% 83.0%	\$3 \$2	Full (1) Full (1) Equity * Equity * Full (1)	100.0% 100.0% 100.0% 100.0%	100.0% 100.0% 83.0% 83.0%	E2
Manibur Finance LH MFF Nation didbal Nation didmrs Nation didmrs Nationerigie 2 RD Portifoliu SRL Same Deutz Fally Finance Same Deutz Fally Finance SARE Equipment Finance LH SREE Equipment Finance LH Tructured Entitles	France France Romania France UK India	Ful (1) Ful (1) Equity * Ful (1) Ful	100.0% 100.0% 100.0% 100.0%	100.0% 100.0% 83.0% 83.0%		Ful (1) Ful (1) Equity * Equity * Ful (1) Ful Equity (3)	100.0% 100.0% 100.0% 100.0% 100.0%	100.0% 100.0% 83.0% 83.0% 83.0%	
Manibu Finance Lti MFF Natocrédibal Natocrédibal Natocrédimus Natodemus Natodemus 2 Rotorbotius SRL Same Deutz Fairr Finance Same Deutz Fairr Finance Lti SREI Equipment Finance Lti SREI Equipment Finance Lti	France France France Romania France UK	Full (1) Full (1) Equity * Full (1)	100.0% 100.0% 100.0% 100.0%	100.0% 100.0% 83.0% 83.0%		Full (1) Full (1) Equity * Equity * Full (1) Full	100.0% 100.0% 100.0% 100.0% 100.0%	100.0% 100.0% 83.0% 83.0% 83.0%	E2
Manibur Finance LH MFF Nation didbal Nation didmrs Nation didmrs Nationerigie 2 RD Portifoliu SRL Same Deutz Fally Finance Same Deutz Fally Finance SARE Equipment Finance LH SREE Equipment Finance LH Tructured Entitles	France France Romania France UK India	Ful (1) Ful (1) Equity * Ful (1) Ful	100.0% 100.0% 100.0% 100.0%	100.0% 100.0% 83.0% 83.0%		Ful (1) Ful (1) Equity * Equity * Ful (1) Ful Equity (3)	100.0% 100.0% 100.0% 100.0% 100.0%	100.0% 100.0% 83.0% 83.0% 83.0%	
Manibu Finance Lt MFF Natocridibal Natocridibal Natocridibal Natocridibal Natocridibal Natocridibal Natocridibal Same Deut Fair Finance Same Deut Fair Finance Lt SREE Equipment Finance Ltd SREE Equipment Finance Ltd Timetured Entitle E BNPP B Institutional III Short Term Valia Lesse SRL	France France Romania France UK India	Ful (1) Ful (1) Equity * Ful (1) Ful	100.0% 100.0% 100.0% 100.0%	100.0% 100.0% 83.0% 83.0%		Ful (1) Ful (1) Equity * Equity * Ful (1) Ful Equity (3)	100.0% 100.0% 100.0% 100.0% 100.0%	100.0% 100.0% 83.0% 83.0% 83.0%	
Manibu Finance Lti MFF Natocrédibal Natocrédibal Natocrédibal Natocrédibars Natocrédibars Natocherige 2 RD Portobiu SRL Same Deut Fair Finance Same Deut Fair Finance Same Deut Fair Finance Lti Tructured Entities BUPP B Installacional II Short Term Vela Lease SRL	France France France Romania France UK India Belgium Italy	Ful (1) Ful (1) Equity * Ful (1) Ful	100.0% 100.0% 100.0% 100.0%	100.0% 100.0% 83.0% 83.0%		Ful (1) Ful (1) Equity * Equity * Ful (1) Ful Equity (3)	100.0% 100.0% 100.0% 100.0% 100.0%	100.0% 100.0% 83.0% 83.0% 83.0%	E1 \$3
Manitus Franço Lti MFF Nationolobia National MFF Nationolobia National MFF Nationolobia National MFF National N	France France Romania France UK India	Ful (1) Ful (1) Equity * Ful (1) Ful	100.0% 100.0% 100.0% 100.0%	100.0% 100.0% 83.0% 83.0%		Ful (1) Ful (1) Equity * Equity * Ful (1) Ful Equity (3)	100.0% 100.0% 100.0% 100.0% 100.0%	100.0% 100.0% 83.0% 83.0% 83.0%	
Manitus Franço Lti MFF Nationolobia National MFF Nationolobia National MFF Nationolobia National MFF National N	France France France Romania France UK India Belgium Italy	Ful (1) Ful (1) Equity * Ful (1) Ful	100.0% 100.0% 100.0% 100.0%	100.0% 100.0% 83.0% 83.0%		Ful (1) Ful (1) Equity * Equity * Ful (1) Ful Equity (3)	100.0% 100.0% 100.0% 100.0% 100.0%	100.0% 100.0% 83.0% 83.0% 83.0%	E1 \$3
Manibu Finance Lt MFF Natocridibal Natocridibal Natocridibal Natocridibal Natocridibal Natocridibal Natocridibal Same Deut Fair Finance Same Deut Fair Finance Lt SREE Equipment Finance Ltd SREE Equipment Finance Ltd Timetured Entitle E BNPP B Institutional III Short Term Valia Lesse SRL	France France France Romania France UK India Belgium Italy Germany	Ful (1) Ful (1) Equity * Ful (1) Ful	100.0% 100.0% 100.0% 100.0%	100.0% 100.0% 83.0% 83.0%	\$2	Ful (1) Ful (1) Equity* Equity* Ful (1) Ful Equity (3)	100.0% 100.0% 100.0% 100.0% 100.0% 50.0%	100.0% 100.0% 83.0% 83.0% 83.0% 41.5%	E1 \$3
Manibur France Lt M MFF National MFF Nationa	France France France Romania France UK India Belgium Italy Germany India	Full (1) Full (1) Equity* Full (1) Full Full Equity	100.0% 100.0% 100.0% 100.0% 100.0%	100.0% 100.0% 83.0% 83.0% 83.0%	\$2	Ful (1) Ful (1) Equity * Equity * Ful (1) Full Equity (3) Full	100.0% 100.0% 100.0% 100.0% 100.0% 50.0%	100.0% 100.0% 83.0% 83.0% 83.0% 41.5%	E1 S3 S4
Manibur Franco Lti MFF Natorodobal Natorodobal Natorodobal Natorodobal Natorodobal Natorodobal Natorodoburs Natorodoburs Same Deux Farir Franco Same Deux Farir Franco Lti SREI Equipment Franco Lti Tructured Entitle BNPP B Institution Vale Lasses SRL  ersonal Investors DAB Barix AG Geojil RNPP Francial Sarvios Lti Geojil Technologies Privale Lti Geojil Technologies Privale Lti Hilliand Sarvios Lti Geojil Technologies Privale Lti Hilliand Sarvios Lti Geojil Technologies Privale Lti	France France France France Romania France UK India  Belgium Italy  Germany India India Austria	Full (1) Full (1) Full (1) Full (1) Full Full Full Full Equity Full	100.0% 100.0% 100.0% 100.0% 100.0%	100.0% 100.0% 83.0% 83.0% 83.0% 	\$2	Ful (1) Ful (1) Ful (1) Equity* Equity* Ful (1) Ful Equity (3) Ful  Equity Equity Equity	100.0% 100.0% 100.0% 100.0% 100.0% 50.0%	100.0% 100.0% 83.0% 83.0% 83.0% 41.5%	E1 S3 S4 D1
Manibu Finance Lti MFF National Miles National Nati	France France France France Romania France UK India Belgium Italy  Germany India India India India	Ful (1) Ful (1) Equity* Ful (1) Ful Ful Equity Ful Equity Ful Equity*	100.0% 100.0% 100.0% 100.0% 100.0% - - 35.0% 100.0%	100.0% 100.0% 83.0% 83.0% 83.0%	\$2 \$2 E3	Ful (1) Ful (1) Ful (1) Equity* Equity* Ful (1) Ful Equity (3) Ful  Equity Equity Equity	100.0% 100.0% 100.0% 100.0% 100.0% 50.0%	100.0% 100.0% 83.0% 83.0% 83.0% 41.5%	E1 S3 S4 D1
Manibus Franco Lti MFF MSTordofdbal MSTordofdbal MSTordofdbal MSTORDOFT MSTO	France France France France Romania France UK India  Belgium Italy  Germany India India Austria	Full (1) Full (1) Full (1) Full (1) Full Full Full Full Equity Full	100.0% 100.0% 100.0% 100.0% 100.0%	100.0% 100.0% 83.0% 83.0% 83.0% - - 35.0% 100.0%	\$2 \$2	Ful (1) Ful (1) Ful (1) Equity* Equity* Ful (1) Ful Equity (3) Ful  Equity Equity Equity	100.0% 100.0% 100.0% 100.0% 100.0% 50.0%	100.0% 100.0% 83.0% 83.0% 83.0% 41.5%	E1 S3 S4 D1
Manibu Finance Lti MFF  Natorodibal Natorodibal Natorodibal Natorodibal Natorodibal Natorodibarus Na	France France France France Romania France UK India India  Germany India India India India India India	Ful (1) Ful (1) Equity* Ful (1) Ful Ful Equity Ful Equity Ful Equity*	100.0% 100.0% 100.0% 100.0% 100.0% - - 35.0% 100.0%	100.0% 100.0% 83.0% 83.0% 83.0% - - 35.0% 100.0%	\$2 \$2 E3	Ful (1) Ful (1) Ful (1) Equity* Equity* Ful (1) Ful Equity (3) Ful  Equity Equity Equity	100.0% 100.0% 100.0% 100.0% 100.0% 50.0%	100.0% 100.0% 83.0% 83.0% 83.0% 41.5%	E1 S3 S4 D1 V4
Manibus Franco L U MFF National	France France France France Romania France UK India Belgium Italy Germany India India India India India India India	Full (1) Full (1) Equity* Full (1) Full Equity Full Equity Full Equity* Full Equity*	100.0% 100.0% 100.0% 100.0% 100.0% - - 35.0% 100.0%	100.0% 100.0% 83.0% 83.0% 83.0% - - 35.0% 100.0%	\$2 \$2 E3 E3	Ful (1) Ful (1) Ful (1) Equity* Equity* Ful (1) Ful Equity (3) Ful  Equity Equity Equity	100.0% 100.0% 100.0% 100.0% 100.0% 50.0%	100.0% 100.0% 83.0% 83.0% 83.0% 41.5%	E1 S3 S4 D1
Manibus Franco L U MFF National	France France France France Romania France UK India India  Germany India India India India India India	Ful (1) Ful (1) Equity* Ful (1) Ful Ful Equity Ful Equity Ful Equity*	100.0% 100.0% 100.0% 100.0% 100.0% - - 35.0% 100.0%	100.0% 100.0% 83.0% 83.0% 83.0% - - 35.0% 100.0%	\$2 \$2 E3	Ful (1) Ful (1) Ful (1) Equity* Equity* Ful (1) Ful Equity (3) Ful  Equity Equity Equity	100.0% 100.0% 100.0% 100.0% 100.0% 50.0%	100.0% 100.0% 83.0% 83.0% 83.0% 41.5%	E1 S3 S4 D1 V4
Manibus Finance Ltd MFF National MFF Nationa	France France France France Romania France UK India Belgium Italy Germany India India India India India India India	Full (1) Full (1) Equity* Full (1) Full Equity Full Equity Full Equity* Full Equity*	100.0% 100.0% 100.0% 100.0% 100.0% - - 35.0% 100.0%	100.0% 100.0% 83.0% 83.0% 83.0% - - 35.0% 100.0%	\$2 \$2 E3 E3	Ful (1) Ful (1) Ful (1) Equity* Equity* Ful (1) Ful Equity (3) Ful  Equity Equity Equity	100.0% 100.0% 100.0% 100.0% 100.0% 50.0%	100.0% 100.0% 83.0% 83.0% 83.0% 41.5%	E1 S3 S4 D1 V4
Manibur Franco Lti MFF National	France France France France Romania France UK India Belgium Italy Germany India India India India India India India	Full (1) Full (1) Equity* Full (1) Full Equity Full Equity Full Equity* Full Equity*	100.0% 100.0% 100.0% 100.0% 100.0% - - 35.0% 100.0%	100.0% 100.0% 83.0% 83.0% 83.0% - - 35.0% 100.0%	\$2 \$2 E3 E3	Ful (1) Ful (1) Ful (1) Equity* Equity* Ful (1) Ful Equity (3) Ful  Equity Equity Equity	100.0% 100.0% 100.0% 100.0% 100.0% 50.0%	100.0% 100.0% 83.0% 83.0% 83.0% 41.5%	E1 S3 S4 D1 V4
Manibus Finance Ltd MFF National MFF Nationa	France France France Romania France UK India Belgium Italy India	Ful (1) Ful (1) Equity* Ful (1) Ful Equity Ful Equity Ful Equity Ful Ful Ful	100.0% 100.0% 100.0% 100.0% 100.0% 35.0% 100.0%	100.0% 100.0% 83.0% 83.0% 83.0% 83.0% 100.0% 100.0%	\$2 \$2 E3 E3	Full (1) Full (1) Full (2) Equily * Equily * Full (3) Full Equily (3) Full Equily (3)	100.0% 100.0% 100.0% 100.0% 50.0%	100.0% 100.0% 83.0% 83.0% 41.5%	E1 S3 S4 D1 V4
Manibus Franco Lti MFF Nationoidbal Nationoi	France France France France Romania France UK India Belgium Italy Germany India India India India India India India	Full (1) Full (1) Equity* Full (1) Full Equity Full Equity Full Equity* Full Equity*	100.0% 100.0% 100.0% 100.0% 100.0% - - 35.0% 100.0%	100.0% 100.0% 83.0% 83.0% 83.0% - - 35.0% 100.0%	\$2 \$2 E3 E3	Ful (1) Ful (1) Ful (1) Equity* Equity* Ful (1) Ful Equity (3) Ful  Equity Equity Equity	100.0% 100.0% 100.0% 100.0% 100.0% 50.0%	100.0% 100.0% 83.0% 83.0% 83.0% 41.5%	E1 S3 S4 D1 V4
Menibur Franco Lti MFF Malordébal Malordébal Nalordébal Nalordébal Nalordébal Nalordébal Nalordébar	France France France Romania France UK India Belgium Italy India	Ful (1) Ful (1) Equity* Ful (1) Ful Equity Ful Equity Ful Equity Ful Ful Ful	100.0% 100.0% 100.0% 100.0% 100.0% 35.0% 100.0%	100.0% 100.0% 83.0% 83.0% 83.0% 83.0% 100.0% 100.0%	\$2 \$2 E3 E3	Full (1) Full (1) Full (2) Equily * Equily * Full (3) Full Equily (3) Full Equily (3)	100.0% 100.0% 100.0% 100.0% 50.0%	100.0% 100.0% 83.0% 83.0% 41.5%	E1 S3 S4 D1 V4
Manibus Franco Lti MFF National	France France France France France France Romania France UK India Belgium Italy Germany India Belgium India	Full (1) Full (1) Equity* Full (1) Full Equity Full Equity Full Full Full Full Full Full	100.0% 100.0% 100.0% 100.0% 100.0% 100.0% 35.0% 100.0%	100.0% 100.0% 83.0% 83.0% 83.0% 83.0% 100.0% 100.0%	\$2 \$2 E3 E3	Full (1) Full (1) Full (1) Equily * Full (1) Full Equily (3) Full Equily * Full Full Full Full Full Full Full Ful	100.0% 100.0% 100.0% 100.0% 100.0% 50.0% 	100.0% 100.0% 83.0% 83.0% 83.0% 41.5% 	E1 S3 S4 D1 V4
Manibur Finance Lti MFF Natocridibal Natocridibal Natocridibal Natocridibal Natocridibar Natocridibar Same Deut Fairt Finance Same Deut Fairt Finance Same Deut Fairt Finance Lti SREI Equipment Finance Lti SREI	France France France France France France France France Romania France UK India	Full (1) Full (1) Equity* Full (1) Full Equity Full	100.0% 100.0% 100.0% 100.0% 100.0% 100.0% 35.0% 100.0%	100.0% 100.0% 83.0% 83.0% 83.0% 35.0% 100.0% 100.0%	\$2 \$2 E3 E3	Ful (1) Ful (1) Ful (2) Equity* Ful (1) Equity (3) Ful  Equity	100.0% 100.0% 100.0% 100.0% 100.0% 50.0% - - 34.4% 57.4% 100.0%	100.0% 100.0% 83.0% 83.0% 83.0% 83.0% 41.5% - - - - - - - - - - - - - - - - - - -	E1 S3 S4 D1 V4

			-	01 50001	ber 2016				31 Decei	nber 2015	
	Country	Metho	od	Voting (%)	Interest (%)	Ref.	Meth		Voting (%)	Interest (%)	
Banco Cetelem SA	Brazil	Full		100.0%	100.0%		Full		100.0%	100.0%	
Banco de Servicios Financieros SA	Argentina	Equity		40.0%	40.0%		Equity		40.0%	40.0%	
Banque Solféa	France	Equity	(3)	45.0%	45.0%	V4	Equity	(3)	44.9%	44.9%	
BGN Mercantil E Servicos Ltda	Brazil		(0)	100.0%	100.0%		Equity *	(0)	100.0%	100.0%	
		Equity *									
BNPP Personal Finance	France	Full		100.0%	100.0%		Full		100.0%	100.0%	
BNPP Personal Finance (Austria branch)	Austria	Full		100.0%	100.0%	E2					
BNPP Personal Finance (Czech Republic branch)	Czech Republic	Full		100.0%	100.0%		Full		100.0%	100.0%	E2
BNPP Personal Finance (Slovakia branch)	Slovakia	Full		100.0%	100.0%	E2					
BNPP Personal Finance BV	Netherlands	Full		100.0%	100.0%		Full		100.0%	100.0%	
			_								
BNPP Personal Finance EAD	Bulgaria	Full		100.0%	100.0%		Full		100.0%	100.0%	
BNPP Personal Finance SA de CV	Mexico	Full		100.0%	100.0%		Full		100.0%	100.0%	
Cafineo	France	Full	(1)	51.0%	50.8%		Full	(1)	51.0%	50.8%	
Carrefour Banque	France	Equity	.,	40.0%	40.0%		Equity	. ,	40.0%	40.0%	V1
		Equity		40.070	40.070		Equity		40.070	10.070	S3
Cetelem Algérie	Algeria										53
Cetelem America Ltda	Brazil	Full		100.0%	100.0%		Full		100.0%	100.0%	
Cetelem Bank LLC	Russia	Equity		20.8%	20.8%		Equity		20.8%	20.8%	V3
Cetelem CR AS	Czech Republic										S4
Cetelem IFN	Romania	Full		100.0%	100.0%		Full		100.0%	100.0%	
Cetelem Serviços Ltda	Brazil	Equity *	_	100.0%	100.0%	D1	Full		100.0%	100.0%	
		Equity		100.076	100.076						
Cetelem Slovensko AS	Slovakia					S4	Full		100.0%	100.0%	
CMV Médiforce	France	Full	(1)	100.0%	100.0%		Full	(1)	100.0%	100.0%	
Cofica Bail	France	Full	(1)	100.0%	100.0%		Full	(1)	100.0%	100.0%	
Cofiplan	France	Full	(1)	100.0%	100.0%		Full	(1)	100.0%	100.0%	
Commerz Finanz	Germany	Full	(1)	50.1%	50.1%		Full	(1)	50.1%	50.1%	
	,	rull		30.1%	50.1%		rull		DU.1%	50.1%	
Communication Marketing Services	France										S4
Compagnie de Gestion et de Prêts	France										S4
Creation Consumer Finance Ltd	UK	Full		100.0%	100.0%		Full		100.0%	100.0%	
Creation Financial Services Ltd	UK	Full		100.0%	100.0%		Full		100.0%	100.0%	
Creation Marketing Services Ltd	UK			22.070							S1
			100	400.00	400 001			100	400.00	400.007	51
Crédit Moderne Antilles Guyane	France	Full	(1)	100.0%	100.0%		Full	(1)	100.0%	100.0%	
Crédit Moderne Océan Indien	France	Full	(1)	97.8%	97.8%		Full	(1)	97.8%	97.8%	
Direct Services	Bulgaria	Full		100.0%	100.0%		Full		100.0%	100.0%	
Domofinance	France	Full	(1)	55.0%	55.0%		Full	(1)	55.0%	55.0%	
Effico	France	Full	( ' '	100.0%	100.0%		Full	(.)	100.0%	100.0%	
Effico Iberia SA	Spain	Equity *		100.0%	100.0%		Equity *		100.0%	100.0%	
EkspresBank	Denmark	Full		100.0%	100.0%		Full		100.0%	100.0%	
EkspresBank (Norway branch)	Norway	Full		100.0%	100.0%		Full		100.0%	100.0%	
Eos Aremas Belgium SA NV	Belgium	Equity		50.0%	49.9%		Equity		50.0%	49.9%	
Eurocredito EFC SA	Spain	Lquig		00.070	40.070		Equity		00.070	10.070	S4
Facet	France										S4
Fidecom	France	Full		82.4%	82.4%		Full		82.4%	82.4%	
Fidem	France										S4
Firestic Expansion SA	Spain					S4	Full		100.0%	100.0%	
Findomestic Banca SPA	Italy	Full		100.0%	100.0%	- 04	Full		100.0%	100.0%	
	- /										
Findomestic Banka AD	Serbia	Equity *		100.0%	100.0%	D1	Full		100.0%	100.0%	
GCC Consumo Establecimiento Financiero de	O lv	From to 1		51.0%	51.0%	E1					
Credito SA	Spain	Equity *		51.076	51.0%	EI					
O			_								
Gesellschaft für Capital & Vermögensverwaltung GmbH	Germany	Equity *		100.0%	99.9%		Equity *		100.0%	99.9%	
	_										
Gestion et Services Groupe Cofinoga GIE	France										S4
Inkasso Kodat GmbH & Co KG	Germany	Equity *		100.0%	99.9%		Equity *		100.0%	99.9%	
LaSer Cofnoga	France										S4
LaSer Loyalty	France										S4
LaSer SA	France										S4
				100	100				100	100	54
Leval 20	France	Full		100.0%	100.0%		Full		100.0%	100.0%	
Loisirs Finance	France	Full	(1)	51.0%	51.0%		Full	(1)	51.0%	51.0%	
	Hungary	Full		100.0%	100.0%		Full		100.0%	100.0%	
Magyar Cetelem Bank ZRT	France	Full	(1)								
						V1		(1)	51 0%		
Magyar Cetelem Bank ZRT Norrsken Finance			. ,	100.0%	100.0%	V1	Full	(1)	51.0%	51.0%	
Norrsken Finance Oney Magyarorszag ZRT	Hungary	Equity	.,	100.0% 40.0%	100.0% 40.0%	V1	Full Equity		40.0%	51.0% 40.0%	
Norrsken Finance Oney Magyarorszag ZRT Prêts et Services SAS	France	Full	(1)	100.0% 40.0% 100.0%	100.0% 40.0% 100.0%	V1	Full Equity Full	(1)	40.0% 100.0%	51.0% 40.0% 100.0%	
Norrsken Finance Oney Magyarorszag ZRT			(1)	100.0% 40.0%	100.0% 40.0%	V1	Full Equity		40.0%	51.0% 40.0%	V1
Norrsken Finance Oney Magyarorszag ZRT Préls et Services SAS Projéo	France	Full		100.0% 40.0% 100.0%	100.0% 40.0% 100.0%	V1	Full Equity Full	(1)	40.0% 100.0%	51.0% 40.0% 100.0%	V1 S3
Norrsken Finance Oney Magyarorszag ZRT Prêts et Services SAS Projéo RCS Botswana Proprietary Ltd	France France Botswana	Full Full		100.0% 40.0% 100.0% 100.0%	100.0% 40.0% 100.0% 100.0%	V1	Ful Equity Ful Ful	(1)	40.0% 100.0% 100.0%	51.0% 40.0% 100.0% 100.0%	
Norrsken Finance Oney Magyarorszag ZRT Prêts et Services SAS Projéo RCS Botswana Proprietary Ltd RCS Cards Proprietary Ltd	France France Botswana South Africa	Full		100.0% 40.0% 100.0%	100.0% 40.0% 100.0%	V1	Full Equity Full	(1)	40.0% 100.0%	51.0% 40.0% 100.0%	S3
Norrsten Finance Oney Magyarorszag ZRT Prés et Services SAS Projéo RCS Botswane Proprietary Ltd RCS Cards Proprietary Ltd RCS Codedones Proprietary Ltd	France France Botswana South Africa South Africa	Full Full		100.0% 40.0% 100.0% 100.0%	100.0% 40.0% 100.0% 100.0%	V1	Ful Equity Ful Ful	(1)	40.0% 100.0% 100.0%	51.0% 40.0% 100.0% 100.0%	S3 S3
Norrsken Finance Oney Magyarorszag ZRT Préte et Servicus SAS Projée RCS Bottware Proprietary Ltd RCS Gards Proprietary Ltd RCS Collectons Proprietary Ltd RCS Collectons Proprietary Ltd RCS Home Loans Proprietary Ltd RCS Home Loans Proprietary Ltd	France France Botswana South Africa South Africa South Africa	Full Full		100.0% 40.0% 100.0% 100.0%	100.0% 40.0% 100.0% 100.0%	V1	Ful Equity Ful Ful	(1)	40.0% 100.0% 100.0% 100.0%	51.0% 40.0% 100.0% 100.0% 100.0%	S3
Norrsten Finance Oney Magyaronsag ZRT Prifet et Services SAS Projén RCS Botswana Proprietary Ltd RCS Cards Proprietary Ltd RCS Cards Proprietary Ltd RCS Collections Proprietary Ltd RCS Collections Proprietary Ltd RCS Home Loans Proprietary Ltd RCS Home Loans Proprietary Ltd	France France Botswana South Africa South Africa South Africa South Africa	Full Full		100.0% 40.0% 100.0% 100.0%	100.0% 40.0% 100.0% 100.0%	V1	Ful Equity Ful Ful	(1)	40.0% 100.0% 100.0%	51.0% 40.0% 100.0% 100.0%	S3 S3
Norrsten France Oney Magyarorsag ZRT Pribit et Services SAS Projón RCS Botwara Proprietry Ltl RCS Cards Proprietry Ltl RCS Cards Proprietry Ltl RCS Collection Proprietry Ltl RCS Collection Proprietry Ltl RCS Home Loans Proprietry Ltl RCS Home Loans Proprietry Ltl RCS Home Loans Proprietry Ltl	France France Botswana South Africa South Africa South Africa	Full Full		100.0% 40.0% 100.0% 100.0%	100.0% 40.0% 100.0% 100.0%	V1	Ful Equity Ful Ful	(1)	40.0% 100.0% 100.0% 100.0%	51.0% 40.0% 100.0% 100.0% 100.0%	S3 S3
Norsaken Finance Oney Magyaronsaga ZRT Prête al Services SAS Projo RCS Betwanna Proprietary Ltd RCS Carea Proprietary Ltd RCS Carea Proprietary Ltd RCS Home Loans Proprietary Ltd RCS Home Loans Proprietary Ltd RCS Home Loans Proprietary Ltd RCS RCS RCS Newsternet Holdings Lamba	France France Botswana South Africa South Africa South Africa South Africa Namibia	Full Full Full		100.0% 40.0% 100.0% 100.0% 100.0%	100.0% 40.0% 100.0% 100.0%	V1	Full Equity Full Full Full	(1)	40.0% 100.0% 100.0% 100.0%	51.0% 40.0% 100.0% 100.0% 100.0%	\$3 \$3 \$3 \$3
Norrsken Finance Oney Magyaronsag ZRT Prête di Services SAS Proje RCS Botteware Proprietary Ltf RCS Collections Proprietary Ltf RCS Investment Holdings Ltf RCS Investment Holdings Ltf Real Mobile Valled	France France Botswana South Africa South Africa South Africa South Africa Namibia France	Full Full Full Full Full		100.0% 40.0% 100.0% 100.0% 100.0%	100.0% 40.0% 100.0% 100.0% 100.0%	V1	Full Equity Full Full Full Full Full	(1)	40.0% 100.0% 100.0% 100.0% 100.0%	51.0% 40.0% 100.0% 100.0% 100.0%	S3 S3 S3 S3
Norsaker Finance Oney Magyaronszag ZRT Pritte et Services AGS Projos RCS Betwanna Proprietary Ltd RCS Cardar Proprietary Ltd RCS Cardar Proprietary Ltd RCS Cardar Proprietary Ltd RCS Howestern Holdings Ltd RCS Investment Holdings Ltd RCS Investment Holdings Ltd RCS Investment Holdings Ltd RCS Investment Holdings Nambils Proprietary Ltd	France France Botswana South Africa South Africa South Africa South Africa Namibia France Spain	Full Full Full Full Full Full Equity		100.0% 40.0% 100.0% 100.0% 100.0% 100.0%	100.0% 40.0% 100.0% 100.0% 100.0% 100.0%	V1	Full Equity Full Full Full Full Equity	(1)	40.0% 100.0% 100.0% 100.0% 100.0% 100.0%	51.0% 40.0% 100.0% 100.0% 100.0% 100.0% 100.0%	\$3 \$3 \$3 \$3
Norrsken Finance Oney Magyaronsag ZRT Prête at Services SAS Projo RCS Sobwana Proprietery Ltd RCS Cardes Proprietery Ltd RCS Cardes Proprietery Ltd RCS Home Loans Proprietery Ltd RCS Investment Holdings Ltd RCS Investment Holdings Nambile Proprietery Ltd Real Mobile Vibilet Services Financieros Carrelour EFC SA Sundaram RNPP Home Finance Ltd	France France Botswana South Africa South Africa South Africa South Africa Namibia France Spain India	Full Full Full Full Full		100.0% 40.0% 100.0% 100.0% 100.0% 100.0% 100.0% 49.9%	100.0% 40.0% 100.0% 100.0% 100.0% 100.0% 100.0% 40.0% 49.9%		Full Equity Full Full Full Full Full	(1)	40.0% 100.0% 100.0% 100.0% 100.0%	51.0% 40.0% 100.0% 100.0% 100.0%	S3 S3 S3 S3
Norrsken Finance Oney Magyaronsag ZRT Prête at Services SAS Projo RCS Sobwana Proprietery Ltd RCS Cardes Proprietery Ltd RCS Cardes Proprietery Ltd RCS Home Loans Proprietery Ltd RCS Investment Holdings Ltd RCS Investment Holdings Nambile Proprietery Ltd Real Mobile Vibilet Services Financieros Carrelour EFC SA Sundaram RNPP Home Finance Ltd	France France Botswana South Africa South Africa South Africa South Africa Namibia France Spain	Full Full Full Full Equity Equity		100.0% 40.0% 100.0% 100.0% 100.0% 100.0%	100.0% 40.0% 100.0% 100.0% 100.0% 100.0%	V1	Full Equity Full Full Full Full Equity	(1)	40.0% 100.0% 100.0% 100.0% 100.0% 100.0%	51.0% 40.0% 100.0% 100.0% 100.0% 100.0% 100.0%	S3 S3 S3 S3
Norsaen France Oney Magyaronsag ZRT Pröte di Services SAS Proje RCS Botwana Proprietary Ltf RCS Collections Proprietary Ltf RCS Collections Proprietary Ltf RCS Collections Proprietary Ltf RCS Collections Proprietary Ltf RCS Invent Lamb Proprietary Ltf RCS Invent Lamb Royal Ltf RCS Invent Lamb Royal Ltf RCS Invent Holdings Ltf RCS Invent Holdings Ltf Services Francisco Carrefort PEC SA Sundaram BNPP Home Finance Ltf Suning Consumer Finance Company Ltf Suning Consumer Finance Company Ltf	France France Botswana South Africa South Africa South Africa South Africa Namibia France Spain India	Full Full Full Full Full Full Equity		100.0% 40.0% 100.0% 100.0% 100.0% 100.0% 100.0% 49.9%	100.0% 40.0% 100.0% 100.0% 100.0% 100.0% 100.0% 40.0% 49.9%		Full Equity Full Full Full Full Equity	(1)	40.0% 100.0% 100.0% 100.0% 100.0% 100.0%	51.0% 40.0% 100.0% 100.0% 100.0% 100.0% 100.0%	S3 S3 S3 S3
Norsaker Finance Oney Magyaronsag ZRT Prête al Services SAS Projo RCS Botswana Proprietary Ltd RCS Cares Proprietary Ltd RCS Cares Proprietary Ltd RCS Home Loans Proprietary Ltd RCS Investment Holdings Nambia Proprietary Ltd Reals Mobile Walet Services Financiarc Carrefour EFC SA Sundaram BNPP Home Finance Ltd Suning Consumer Finance Ltd Suning Consumer Finance Company Ltd Sygme Banque	France France Bobwana South Africa South Africa South Africa South Africa Namibia France Spain India China France	Full Full Full Full Equity Equity		100.0% 40.0% 100.0% 100.0% 100.0% 100.0% 100.0% 49.9%	100.0% 40.0% 100.0% 100.0% 100.0% 100.0% 100.0% 40.0% 49.9%		Full Equity Full Full Full Full Equity	(1)	40.0% 100.0% 100.0% 100.0% 100.0% 100.0%	51.0% 40.0% 100.0% 100.0% 100.0% 100.0% 100.0%	\$3 \$3 \$3 \$3 \$3 D1 V4
Norsaker Finance  Oney Magyanorsag ZRT  Prête di Services SAS  Proje  RCS Botewana Proprietary Ltf  RCS Cards Proprietary Ltf  RCS Collections Proprietary Ltf  RCS Collections Proprietary Ltf  RCS Collections Proprietary Ltf  RCS Collections Proprietary Ltf  RCS Investment Holdings Ltf  RCS Investment Holdings Ltf  Real Mobile Visitate  Services Financieros Carrefour EFC SA  Sundaram RNPH Pome Finance Ltf  Suning Consumer Finance Ltf  Signer Banque  Sygme Banque (Poland branch)	France France Botswana South Africa South Africa South Africa South Africa South Africa Namibia France Spain India China France Poland	Full Full Full Full Equity Equity		100.0% 40.0% 100.0% 100.0% 100.0% 100.0% 100.0% 49.9%	100.0% 40.0% 100.0% 100.0% 100.0% 100.0% 100.0% 40.0% 49.9%		Full Equity Full Full Full Full Equity	(1)	40.0% 100.0% 100.0% 100.0% 100.0% 100.0%	51.0% 40.0% 100.0% 100.0% 100.0% 100.0% 100.0%	\$3 \$3 \$3 \$3 \$1 V4
Norsaker Finance Oney Magyaronsag ZRT Prête et Services SAS Projo RCS Edewane Proprietery Ltd RCS Carden Proprietery Ltd RCS Carden Proprietery Ltd RCS Carden Proprietery Ltd RCS Home Loans Proprietery Ltd RCS Home Loans Proprietery Ltd RCS Home Loans Proprietery Ltd RCS Investment Hodrings Lam RCS Investment Hodrings Nambia Proprietery Ltd Reals Mobile Walet Services Financiero Carrefour EFC SA Sundaram RNPP Home Finance Ltd Sundaram RNPP Home Finance Ltd Sygma Banque (Poland branch) Sygma Banque (Ukt Aranch)	France France Botswana South Africa South Africa South Africa South Africa Namibia France Spain India China France Poland UK	Full Full Full Full Equity Equity		100.0% 40.0% 100.0% 100.0% 100.0% 100.0% 100.0% 49.9% 15.0%	100.0% 40.0% 100.0% 100.0% 100.0% 100.0% 40.0% 49.9% 15.0%		Full Equity Full Full Full Full Equity Equity	(1)	40.0% 100.0% 100.0% 100.0% 100.0% 100.0% 37.3% 49.9%	51.0% 40.0% 100.0% 100.0% 100.0% 100.0% 100.0% 40.0% 49.9%	\$3 \$3 \$3 \$3 \$3 D1 V4
Norrsken Finance  Oney Magyaronsag ZRT  Prête et Services SAS  Projos  RCS Botewana Proprietary Ltf  RCS Collections Proprietary Ltf  RCS Collections Proprietary Ltf  RCS Collections Proprietary Ltf  RCS Collections Proprietary Ltf  RCS Investment Holdings Ltf  RCS Investment Holdings Ltf  Real Mobile Vallatel  Real Mobile Vallatel  Services Financieros Carrefor EFC SA  Sundaram RMPH Prom Finance Ltf  Suning Consumer Finance Ltf  Sugne Banque (Poband branch)	France France Botswana South Africa South Africa South Africa South Africa South Africa Namibia France Spain India China France Poland	Full Full Full Full Equity Equity		100.0% 40.0% 100.0% 100.0% 100.0% 100.0% 100.0% 49.9% 15.0%	100.0% 40.0% 100.0% 100.0% 100.0% 100.0% 100.0% 40.0% 49.9%		Full Equity Full Full Full Full Equity	(1)	40.0% 100.0% 100.0% 100.0% 100.0% 49.9%	51.0% 40.0% 100.0% 100.0% 100.0% 100.0% 100.0%	\$3 \$3 \$3 \$3 \$1 V4
Norrsken Finance  Oney Magyaronsag ZRT  Prête at Services SAS  Projo  RCS Sobwana Proprietery Ltd  RCS Cardes Proprietery Ltd  RCS Cardes Proprietery Ltd  RCS Home Loans Proprietery Ltd  RCS Investment Holdings Ltd  RCS Investment Holdings Nambile Proprietery Ltd  Reals Mobile Wallet  Services Financieros Carrefour EFC SA  Sundraam RNPP Home Finance Ltd  Suning Consumer Finance Company Ltd  Sygma Banque (Ltd Karanch)  Sygma Banque (Poland branch)  Sygma Funding Ymu Ltd	France France Botswana South Africa South Africa South Africa South Africa Namibia France Spain India China France Poland UK	Full Full Full Full Equity Equity		100.0% 40.0% 100.0% 100.0% 100.0% 100.0% 100.0% 49.9% 15.0%	100.0% 40.0% 100.0% 100.0% 100.0% 100.0% 40.0% 49.9% 15.0%		Full Equity Full Full Full Full Equity Equity	(1)	40.0% 100.0% 100.0% 100.0% 100.0% 100.0% 37.3% 49.9%	51.0% 40.0% 100.0% 100.0% 100.0% 100.0% 100.0% 40.0% 49.9%	\$3 \$3 \$3 \$3 \$1 V4
Norsaken Finance Chey Magyaronszag ZRT Prété et Services AGS Projos RGS Betwanna Proprietary Ltd RGS Gerda Proprietary Ltd RGS Gerda Proprietary Ltd RGS Gerda Proprietary Ltd RGS Incess Collections Proprietary Ltd RGS Incess Collections Proprietary Ltd RGS Investment Holdings Namibia Proprietary Ltd Sygma Banque (Poleand branch) Sygma Banque (Poleand branch) Sygma Banque (IV Karatoh) Sygma Banque (IV Karatoh)	France France Botswana South Africa South Africa South Africa South Africa Namibia France Spain India China France Poland UK UK France	Full Full Full Equity Equity Equity Full Full Full		100.0% 40.0% 100.0% 100.0% 100.0% 100.0% 100.0% 100.0% 100.0%	100.0% 40.0% 100.0% 100.0% 100.0% 100.0% 40.0% 49.9% 15.0%		Full Equity Full Full Full Equity Full Full Full Equity	(1)	40.0% 100.0% 100.0% 100.0% 100.0% 100.0% 49.9%	51.0% 40.0% 100.0% 100.0% 100.0% 100.0% 100.0% 40.0% 49.9%	\$3 \$3 \$3 \$3 \$1 V4
Norsaken Finance Oney Megyaronsaga ZRT Prête al Services SAS Projo RCS Botswana Proprietary Ltd RCS Cares Proprietary Ltd RCS Cares Proprietary Ltd RCS Cares Proprietary Ltd RCS Home Loans Proprietary Ltd RCS Investment Holdings Nambila Proprietary Ltd Reals Mobile Wallet Services Financiares Carrefour EFC SA Sundaram BNPP Home Finance Ltd Suning Consumer Finance Company Ltd Sygma Banque (Poland tranch) Sygma Bonque (UK branch) Sygma Bunque (UK branch) Sygma Funding Two Ltd Symaga File Tuteling Two Ltd Symaga File Tuteling Finance Company File Symaga File Tuteling Finance Company File Symaga File Tuteling Finance Company File Symaga File Tuteling File Ltd File Tuteling Finance Company File Symaga File Tuteling File Ltd	France France France Botswana South Africa South Africa South Africa South Africa Namibia France Spain India China France Poland UK UK France Turkey	Full Full Equity Equity Equity Full Full Full Full Full		100.0% 40.0% 100.0% 100.0% 100.0% 100.0% 100.0% 100.0% 100.0% 100.0%	100.0% 40.0% 100.0% 100.0% 100.0% 100.0% 40.0% 49.9% 15.0%		Ful Equity Ful	(1)	40.0% 100.0% 100.0% 100.0% 100.0% 100.0% 49.9%	51.0% 40.0% 100.0% 100.0% 100.0% 100.0% 100.0% 40.0% 49.9%	\$3 \$3 \$3 \$3 \$1 V4
Norrsken Finance Oney Magyaronsag ZRT Prête di Services SAS Projoe RCS Botswana Proprietary Ltd RCS Coledons Proprietary Ltd RCS Investment Holdings Ltd RCS Investment Holdings Nambile Proprietary Ltd Retail Mobile Wallet Services Financieros Carrefor EFC SA Sundaram RNIPP Home Finance Ltd Suning Consumer Finance Ltd Suning Consumer Finance Ltd Sygma Banque Sygma Banq	France France Botswana South Africa South Africa South Africa South Africa Namibia France Spain India China France UK UK UK France Turkey Hungary	Full Full Full Equity Equity Full Full Full Full Full Full Full	(1)	100.0% 40.0% 100.0% 100.0% 100.0% 100.0% 100.0% 100.0% 100.0% 15.0%	100.0% 40.0% 100.0% 100.0% 100.0% 100.0% 100.0% 40.0% 15.0%		Ful Equity Ful Ful Ful Ful Equity Equity Equity Ful Ful Equity Equity	(1)	40.0% 100.0% 100.0% 100.0% 100.0% 100.0% 49.9% 100.0% 100.0% 100.0%	51.0% 40.0% 100.0% 100.0% 100.0% 100.0% 100.0% 49.9%	\$3 \$3 \$3 \$3 \$1 V4
Norsaken Finance Oney Megyaronsaga ZRT Prête al Services SAS Projo RCS Botswana Proprietary Ltd RCS Cares Proprietary Ltd RCS Cares Proprietary Ltd RCS Cares Proprietary Ltd RCS Home Loans Proprietary Ltd RCS Investment Holdings Nambila Proprietary Ltd Reals Mobile Wallet Services Financiares Carrefour EFC SA Sundaram BNPP Home Finance Ltd Suning Consumer Finance Company Ltd Sygma Banque (Poland tranch) Sygma Bonque (UK branch) Sygma Bunque (UK branch) Sygma Funding Two Ltd Symaga File Tuteling Two Ltd Symaga File Tuteling Finance Company File Symaga File Tuteling Finance Company File Symaga File Tuteling Finance Company File Symaga File Tuteling File Ltd File Tuteling Finance Company File Symaga File Tuteling File Ltd	France France France Botswana South Africa South Africa South Africa South Africa Namibia France Spain India China France Poland UK UK France Turkey	Full Full Equity Equity Equity Full Full Full Full Full		100.0% 40.0% 100.0% 100.0% 100.0% 100.0% 100.0% 100.0% 100.0% 100.0%	100.0% 40.0% 100.0% 100.0% 100.0% 100.0% 40.0% 49.9% 15.0%		Ful Equity Ful	(1)	40.0% 100.0% 100.0% 100.0% 100.0% 100.0% 49.9%	51.0% 40.0% 100.0% 100.0% 100.0% 100.0% 100.0% 40.0% 49.9%	\$3 \$3 \$3 \$3 \$1 V4
Norsken Finance  Chey Magyaronsag ZRT  Pritle at Services SAS  Projo  RCS Botwana Proprietary Ltd  RCS Botwana Proprietary Ltd  RCS Calculane Proprietary Ltd  RCS Calculane Proprietary Ltd  RCS Home Loans Proprietary Ltd  RCS Home Loans Proprietary Ltd  RCS Home Loans Proprietary Ltd  RCS Index Services Indiang Nambia Proprietary Ltd  RCB Index Indiang Nambia Proprietary Ltd  Real Mobile Wallet  Services Financiers Carrefour EFC SA  Sundaram BNPP Home Finance Ltd  Suning Consumer Finance Company Ltd  Sygma Banque (Poland branch)  Sygma Banque (WK branch)  Sygma Banque (WK branch)  Sygma Banque (Poland branch)	France France France Bobswana South Africa South Africa South Africa South Africa South Africa France France Spain India China France Poland UK UK Hungary Spain	Full Full Full Equity Equity Full Full Full Full Full Full Full Ful	(1)	100.0% 40.0% 100.0% 100.0% 100.0% 100.0% 100.0% 100.0% 100.0% 100.0% 100.0% 100.0% 100.0% 100.0%	100.0% 40.0% 100.0% 100.0% 100.0% 100.0% 100.0% 40.0% 49.9% 15.0% 100.0% 92.8% 100.0% 50.0%		Ful Equity Ful Ful Ful Equity Equity Equity Ful Equity Equity Equity Ful Equity Ful Equity Ful Equity Ful Equity Ful Equity	(1)	40.0% 100.0% 100.0% 100.0% 100.0% 100.0% 100.0% 49.9% 100.0% 100.0% 100.0% 50.0%	51.0% 40.0% 100.0% 100.0% 100.0% 100.0% 100.0% 49.9% 100.0% 49.9%	\$3 \$3 \$3 \$3 \$1 V4
Norrsten Finance Oney Magyaronsag ZRT Prête et Services SAS Projo RCS Botewana Proprietary Ltd RCS Cards Proprietary Ltd RCS Cards Proprietary Ltd RCS Cards Proprietary Ltd RCS Home Loans Proprietary Ltd RCS Home Loans Proprietary Ltd RCS Home Loans Proprietary Ltd RCS Investment Holdings Ltd RCS Investment Holdings Nambia Proprietary Ltd Retail Mobile Vallet Searvices Financieros Carrefour EFC SA Sundaram RNMP Home Finance Ltd Suning Consumer Finance Company Ltd Sygma Banque Sygma Banque (Ir Karanch) Sygma Banque (Poland branch) Sygma Endre Ltd Symag TEB Turkeld Finansman AS LtCB Ingafanthall RT Union de Ceditos Inmobilarios Von Essen Bank (RTH ICR: Von Essen Bank)	France France Botswana South Africa South Africa South Africa South Africa Namibia France Spain India China France UK UK UK France Turkey Hungary	Full Full Full Equity Equity Full Full Full Full Full Full Full	(1)	100.0% 40.0% 100.0% 100.0% 100.0% 100.0% 100.0% 100.0% 100.0% 15.0%	100.0% 40.0% 100.0% 100.0% 100.0% 100.0% 100.0% 40.0% 15.0%		Ful Equity Ful Ful Ful Ful Equity Equity Equity Ful Ful Equity Equity	(1)	40.0% 100.0% 100.0% 100.0% 100.0% 100.0% 49.9% 100.0% 100.0% 100.0%	51.0% 40.0% 100.0% 100.0% 100.0% 100.0% 100.0% 49.9%	\$3 \$3 \$3 \$3 \$1 V4
Norstaer Finance  Chey Megyaronszag ZRT  Prête et Servises SAS  Projos  RCS Bobswana Proprietary Ltd  RCS Bobswana Proprietary Ltd  RCS Carles Proprietary Ltd  RCS Carles Proprietary Ltd  RCS Investment Holdings Ltd  Robin Vallet  Samulacam SAPP Home Finance Ltd  Sundacam SAPP Home Finance Ltd  Sundacam SAPP Home Finance Ltd  Sundacam SAPP Home Finance Ltd  Sygma Banque (UK branch)  Sygma Banque (UK b	France France France Bobswana South Africa South Africa South Africa South Africa South Africa France France Spain India China France Poland UK UK Hungary Spain	Full Full Full Equity Equity Full Full Full Full Full Full Full Ful	(1)	100.0% 40.0% 100.0% 100.0% 100.0% 100.0% 100.0% 100.0% 100.0% 100.0% 100.0% 100.0% 100.0% 100.0%	100.0% 40.0% 100.0% 100.0% 100.0% 100.0% 100.0% 40.0% 49.9% 15.0% 100.0% 92.8% 100.0% 50.0%		Ful Equity Ful Ful Ful Equity Equity Equity Ful Equity Equity Equity Ful Equity Ful Equity Ful Equity Ful Equity Ful Equity	(1)	40.0% 100.0% 100.0% 100.0% 100.0% 100.0% 100.0% 49.9% 100.0% 100.0% 100.0% 50.0%	51.0% 40.0% 100.0% 100.0% 100.0% 100.0% 100.0% 49.9% 100.0% 49.9%	\$3 \$3 \$3 \$3 \$1 V4
Norsaken Finance Oney Megyaronsaga ZRT Prête al Services SAS Projo RCS Botswans Proprietary Ltd RCS Cares Proprietary Ltd RCS Cares Proprietary Ltd RCS Cares Proprietary Ltd RCS Home Loans Proprietary Ltd RCS Investment Holdings Nambia Proprietary Ltd Rosi Investment Holdings Nambia Proprietary Ltd Rosia Mobile Walet Services Financiares Carretour EFC SA Sundaram BNPP Home Finance Ltd Suning Consumer Finance Company Ltd Sygma Banque (Poland trannch) Sygma Banque (Rotanch) Sygm	France France France Botswana South Africa South Africa South Africa South Africa France Spain India China France Poland UK UK France Turkey Hungary Spain Germany	Full Full Full Equity Equity Full Full Full Full Full Full Full Ful	(1)	100.0% 40.0% 100.0% 100.0% 100.0% 100.0% 100.0% 100.0% 100.0% 15.0% 100.0% 100.0% 100.0% 100.0%	100.0% 40.0% 100.0% 100.0% 100.0% 100.0% 100.0% 40.0% 49.9% 15.0%		Ful Equity Ful Ful Ful Equity Ful Equity Ful Equity Ful Equity Ful	(1)	40.0% 100.0% 100.0% 100.0% 100.0% 100.0% 100.0% 49.9% 100.0% 100.0% 100.0% 50.0%	51.0% 40.0% 100.0% 100.0% 100.0% 100.0% 100.0% 40.0% 49.9% 100.0% 100.0% 92.8% 100.0% 50.0%	\$3 \$3 \$3 \$3 \$1 V4
Norstaen Finance  Chey Megyaronszag ZRT  Prête di Servisse SAS  Projos  RCS Bobwana Proprietury Ltd  RCS Bobwana Proprietury Ltd  RCS Collections Proprietury Ltd  RCS Collections Proprietury Ltd  RCS Investment Holdings Ltd  RCS Investment Holdings Nambia Proprietury Ltd  RCS Investment Holdings Ltd  Read Investment Holdings Ltd  Read Investment Ltd  Suning Consumer Fanance Company Ltd  Sygma Banque  Sygma Banque (Poland branch)  Sygma Banque (Poland branch)  Sygma Banque (It Kranch)  Sygma Banque (Poland branch)  Sygma Banque (Poland branch)  Volm Essen Bank Centhel (Ex-Von Essen Bank  Centhal & Co Kill Banqueselbrutal)  Futuctured Entitties  Colloqua Funding Two LP	France France Botswana Botswana South Africa South Africa South Africa South Africa South Africa France Span Inida China France Poland UK	Full Full Full Full Full Full Equity Full Full Full Full Full Full Full Ful	(1)	100.0% 40.0% 100.0% 100.0% 100.0% 100.0% 100.0% 100.0% 100.0% 100.0% 100.0% 100.0% 100.0% 100.0%	100.0% 40.0% 100.0% 100.0% 100.0% 100.0% 100.0% 40.0% 49.9% 15.0% 100.0% 50.0%		Ful Equity Ful Ful Ful Equity Equity Equity Equity Equity Equity Ful Ful Equity Ful Ful Equity Ful	(1)	40.0% 100.0% 100.0% 100.0% 100.0% 100.0% 100.0% 49.9% 100.0% 100.0% 100.0% 50.0%	51.0% 40.0% 100.0% 100.0% 100.0% 100.0% 100.0% 40.0% 49.9% 100.0% 50.0% 99.9%	\$3 \$3 \$3 \$3 \$1 V4
Norsaken Finance  Chey Magyaronszag ZRT Prété et Services ASS Projos  RGS Botevana Proprietary Ltd  RGS Botevana Proprietary Ltd  RGS Carda Proprietary Ltd  RGS Carda Proprietary Ltd  RGS Investment Hoddings Ltd  RGS In	France France France Botswana South Africa South Africa South Africa South Africa France Spain India China France Poland UK UK France Turkey Hungary Spain Germany	Full Full Full Equity Equity Full Full Full Full Full Full Full Ful	(1)	100.0% 40.0% 100.0% 100.0% 100.0% 100.0% 100.0% 100.0% 100.0% 15.0% 100.0% 100.0% 100.0% 100.0%	100.0% 40.0% 100.0% 100.0% 100.0% 100.0% 100.0% 40.0% 49.9% 15.0%		Ful Equity Ful Ful Ful Equity Ful Equity Ful Equity Ful Equity Ful	(1)	40.0% 100.0% 100.0% 100.0% 100.0% 100.0% 100.0% 49.9% 100.0% 100.0% 100.0% 50.0%	51.0% 40.0% 100.0% 100.0% 100.0% 100.0% 100.0% 40.0% 49.9% 100.0% 100.0% 92.8% 100.0% 50.0%	\$3 \$3 \$3 \$3 \$1 V4
Norsaker Finance Oney Magyaronszag ZRT Pröte at Services SAS Projos RCS Sobwana Proprietary Ltd RCS Grant Proprietary Ltd RCS Home Loans Proprietary Ltd RCS Investment Holdings Nambila Proprietary Ltd Rost Investment Holdings Nambila Proprietary Ltd Real Mobile Vallet Services Financiares Carretour EFC SA Sundaram BNPP Home Finance Ltd Suning Consumer Finance Company Ltd Sygma Banque (Boland Strands) Sygma Banque (Rotands)	France France Botswana South Africa South Africa South Africa South Africa South Africa South Africa Nambia France Spain India China France Poland UK UK France Turkey Hungary Spain Germany  UK France	Full Full Full Full Full Full Equity Full Full Full Full Full Full Full Ful	(1)	100.0% 40.0% 100.0% 100.0% 100.0% 100.0% 100.0% 100.0% 100.0% 100.0% 100.0% 100.0% 100.0% 100.0%	100.0% 40.0% 100.0% 100.0% 100.0% 100.0% 100.0% 40.0% 49.9% 15.0% 100.0% 50.0%		Ful Equity Ful Ful Ful Equity Equity Equity Equity Equity Equity Ful Ful Equity Ful Ful Equity Ful	(1)	40.0% 100.0% 100.0% 100.0% 100.0% 100.0% 100.0% 49.9% 100.0% 100.0% 100.0% 50.0%	51.0% 40.0% 100.0% 100.0% 100.0% 100.0% 100.0% 40.0% 49.9% 100.0% 50.0% 99.9%	\$3 \$3 \$3 \$3 \$1 V4
Norsaken Finance Oney Magyaronsaga ZRT Prête at Services SAS Projo RCS Gobeanae Proprietary Ltd RCS Cares Proprietary Ltd RCS Hosenae Proprietary Ltd RCS Indicating Proprietary Ltd RCS Indicating Nambale Proprietary Ltd Real Mobile Wallet Services Financieros Carrelour EFC SA Sundaram BNPP Home Finance Ltd Suning Consumer Finance Company Ltd Syngme Banque (Branch) Sygme Banque (B	France France Botswana Botswana South Africa South Africa South Africa South Africa South Africa Hora South Africa South Africa South Africa South Africa Hora France Spain India India Unima France Poland UK UK France Turkey Hungary Spain Germany  UK UK Hungary Spain Argentina	Full Full Full Full Equity Equity Full Full Full Full Full Full Full Ful	(1)	100.0% 40.0% 100.0% 100.0% 100.0% 100.0% 100.0% 100.0% 100.0% 100.0% 100.0% 100.0% 100.0% 100.0%	100.0% 40.0% 100.0% 100.0% 100.0% 100.0% 100.0% 100.0% 100.0% 100.0% 100.0% 100.0% 100.0% 100.0% 100.0%		Ful Equity Ful Ful Equity Ful Equity Ful	(1)	40.0% 100.0% 100.0% 100.0% 100.0% 100.0% 100.0% 49.9% 100.0% 100.0% 100.0% 100.0%	51.0% 40.0% 100.0% 100.0% 100.0% 100.0% 100.0% 100.0% 40.0% 40.9% 100.0% 92.8% 99.9%	\$3 \$3 \$3 \$3 \$3 D1 V4 \$4 \$1 \$1
Norsaken Finance  Chey Magyaronsag ZRT Prête et Services SAS Projo  RCS Botewana Proprietery Ltd  RCS Carda Proprietery Ltd  RCS Carda Proprietery Ltd  RCS Carda Proprietery Ltd  RCS Home Loans Proprietery Ltd  RCS Home Loans Proprietery Ltd  RCS Home Loans Proprietery Ltd  RCS Investment Hoddings Lambaia Proprietery Ltd  RCB Investment Hoddings Nambaia Proprietery Ltd  Robbin Walet  Samidacam BNPP Home Finance Ltd  Sundacam BNPP Home Finance Ltd  Sundacam BNPP Home Finance Ltd  Sundacam BNPP Home Finance Ltd  Sygma Banque (Poland branch)  Sygma Banque (Roband branch)	France France France Botswana South Africa South Africa South Africa South Africa South Africa South Africa Namibia France Spath India China France Poland UK UK France Turkey Hungary Spath UK France Argentina UK France	Full Full Full Full Equity Equity Full Full Full Full Full Full Full Ful	(1)	100.0% 40.0% 100.0% 100.0% 100.0% 100.0% 100.0% 100.0% 100.0% 100.0% 100.0% 100.0% 100.0% 100.0% 100.0%	100.0% 40.0% 100.0% 100.0% 100.0% 100.0% 100.0% 100.0% 100.0% 40.0% 49.9% 15.0% 100.0% 92.8% 50.0%		Ful Equity Ful Ful Equity Ful	(1)	40.0% 100.0% 100.0% 100.0% 100.0% 100.0% 100.0% 100.0% 100.0% 100.0%	51.0% 40.0% 100.0% 100.0% 100.0% 100.0% 100.0% 40.0% 49.9% 100.0% 50.0% 99.9%	\$3 \$3 \$3 \$3 \$3 D1 V4 \$4 \$1 \$1
Norrsten Finance Oney Magyaronsaga ZRT Prête at Services SAS Projos RCS Gobenana Proprietary Ltd RCS Hosenana Proprietary Ltd RCS Catechor Proprietary Ltd RCS Hosenana Proprietary Ltd Rosi Mobile Wallet Reals Wallet Re	France France Botswana Botswana South Africa South Africa South Africa South Africa South Africa Namibia France Spain India China France Poland UK UK France Turkey Hungary Spain Germany  UK UK France Germany  UK UK France	Full Full Full Equity Equity Full Full Full Full Full Full Full Ful	(1)	100.0% 100.0% 100.0% 100.0% 100.0% 100.0% 100.0% 100.0% 100.0% 100.0% 100.0% 100.0% 100.0% 100.0% 100.0%	100.0% 40.0% 100.0% 100.0% 100.0% 100.0% 100.0% 100.0% 100.0% 100.0% 100.0% 100.0% 100.0% 100.0% 100.0% 100.0%		Ful Equity Ful Ful Ful Equity Ful Equity Ful Equity Ful Equity Ful	(1)	40.0% 100.0% 100.0% 100.0% 100.0% 100.0% 100.0% 100.0% 100.0% 100.0% 100.0%	51.0% 40.0% 100.0% 100.0% 100.0% 100.0% 100.0% 100.0% 100.0% 100.0% 99.9%	\$3 \$3 \$3 \$3 D1 V4 \$4 \$1 \$1
Norsaken Finance  Chey Magyaronsag ZRT  Pritle at Services SAS  Projoa  RCS Botewana Proprietary Ltd  RCS Sobrana Proprietary Ltd  RCS Calculane Proprietary Ltd  RCS Calculane Proprietary Ltd  RCS Home Loans Proprietary Ltd  RCS Home Loans Proprietary Ltd  RCS Home Loans Proprietary Ltd  RCS Index Sobrana Proprietary Ltd  RCS Index Borna Proprietary Ltd  RCS Index Borna Proprietary Ltd  RCS Index Borna Broprietary Ltd  Real Mobile Vallet  Services Financiers Carretour EFC SA  Sundaram BNPP Home Finance Ltd  Sundaram BNPP Home Finance Ltd  Suning Consumer Finance Company Ltd  Sygma Banque (Deland branch)  Sygma Banque (With Aranch)  Sygma Banque (With Rotanch)  Sygma Banque (With Rotanch)  Sygma Banque (Deland branch)  Sygma Banque (Deland branch)	France France France Botswana South Africa South Africa South Africa South Africa South Africa South Africa Namibia France Spath India China France Poland UK UK France Turkey Hungary Spath UK France Argentina UK France	Full Full Full Full Equity Equity Full Full Full Full Full Full Full Ful	(1)	100.0% 40.0% 100.0% 100.0% 100.0% 100.0% 100.0% 100.0% 100.0% 100.0% 100.0% 100.0% 100.0% 100.0% 100.0%	100.0% 40.0% 100.0% 100.0% 100.0% 100.0% 100.0% 100.0% 100.0% 40.0% 49.9% 15.0% 100.0% 92.8% 50.0%		Ful Equity Ful Ful Equity Ful	(1)	40.0% 100.0% 100.0% 100.0% 100.0% 100.0% 100.0% 100.0% 100.0% 100.0%	51.0% 40.0% 100.0% 100.0% 100.0% 100.0% 100.0% 100.0% 40.0% 40.9% 100.0% 92.8% 99.9%	\$3 \$3 \$3 \$3 \$3 \$1 \$4 \$1 \$1

New entries (E) in the scope of consolidation.

E1 Passing qualifying thresholds as defined by the Group (see note 1.b)

E2 Incorporation

E3 Purchase, gain of control or significant influence

S4 Merger, Universal transfer of assets and Variance (V) in voting or ownership interest V1 Addional purchase V2 Parfail disposal V3 Dilution V4 Increase in %

Equity \* Controlled but non material enfities consolidated under the equity method as associates

- French subsidiaries whose supervision of prudental requirements is compiled with through the supervision on a consolidated basis of BNP Paribas SA, in with artio 7.1 of Regulation n°575/2013 of the European Parliament and of the Council.

  Insurance nethics consolidated under the equity method for prudental purposes

  Jointy controlled entities under proportional consolidation for prudental purposes. (1)



				nber 2016			1000	nber 2015	
		Method	Voting (%)	Interest (%)	Ref.	Method	Voting (%)	Interest (%)	
Phedina Hypotheken 2011-I BV	Netherlands				S1	Full	-	-	
Phedina Hypotheken 2013-I BV	Netherlands	Full	-	-		Full	-	-	
Securitisation funds Autonoria (a)	France	Full	-	-		Full	-	-	
Securitisation funds Domos (b)	France	Full	-	-		Full	-	-	
Securitisation funds UCI (c)	Spain	Equity (3)	-	-		Equity (3)	-	-	
nternational Retail Banking									
tetail Banking in the United States of America 1897 Services Corporation	USA	Full	100,0%	100.0%		Full	100.0%	100.0%	
BancWest Corporation	USA	Full	100,0%	100,0%	F2	1 011	100,070	100,076	
	USA	Full	100,0%	100,0%	E2				
BancWest Holding Inc BancWest Investment Services Inc	USA	Full	100,0%	100,0%	EZ	Full	100.0%	100.0%	
Bank of the West	USA	Full	100,0%	100,0%		Full	100,0%	100,0%	
Bank of the West (Cayman Islands branch)	Cayman Islands	1 011	100,070	100,070	S1	Full	100,0%	100,0%	
Bishop Street Capital Management Corporation	USA	Full	100.0%	82,6%	V3	Full	100.0%	100,0%	
BW Insurance Agency Inc	USA	1 011	100,070	02,070		1 011	100,070	100,070	S2
Center Club Inc	USA	Full	100,0%	82.6%	V3	Full	100,0%	100,0%	
CFB Community Development Corporation	USA	Full	100,0%	100,0%		Full	100,0%	100.0%	
Claas Financial Services LLC	USA	Full	51,0%	51,0%	V2	Full	75,9%	63.4%	
Commercial Federal Affordable Housing Inc	USA	Full	100,0%	100,0%		Full	100,0%	100,0%	
Commercial Federal Community Development									
Commercial Federal Community Development Corporation	USA	Full	100,0%	100,0%		Full	100,0%	100,0%	
Commercial Federal Insurance Corporation	USA	Full	100,0%	100.0%		Full	100,0%	100.0%	
Commercial Federal Investment Service Inc	USA	Full	100,0%	100,0%		Full	100,0%	100,0%	
Community Service Inc	USA		,010				,0,0		S1
FHB Guam Trust Co	USA	Full	100,0%	82.6%	V3	Full	100,0%	100.0%	
FHL SPC One Inc	USA	Full	100,0%	82.6%	V3	Full	100,0%	100,0%	
First Bancorp	USA	Full	100,0%	100,0%		Full	100,0%	100,0%	
First Hawaian Bank (Cayman Islands branch)	Cayman Islands		,070	,0,0					S1
First Hawaian Bank	USA	Full	100,0%	82,6%	V3	Full	100,0%	100,0%	
First Hawaiian Capital 1	USA			22,370					S1
First Hawaiian Inc (Ex- BandWest Corporation)	USA	Full	82,6%	82,6%	V2	Full	100.0%	100,0%	
First Hawaiian Leasing Inc	USA	Full	100,0%	82,6%	V3	Full	100.0%	100,0%	
First National Bancorporation	USA	Full	100,0%	100,0%		Full	100.0%	100,0%	
First Santa Clara Corporation	USA	Full	100,0%	100.0%		Full	100.0%	100,0%	
Liberty Leasing Company	USA	Full	100,0%	100,0%		Full	100,0%	100,0%	
	USA	Full	100,0%	100,0%		Full	100,0%	100,0%	
Mountain Falls Acquisition Corporation	USA	Full	100,0%	82,6%	V3	Full	100,0%	100,0%	
Real Estate Delivery 2 Inc The Bankers Club Inc	USA	Full	100,0%	82,6%	V3	Full	100,0%	100,0%	
Ursus Real Estate Inc	USA	Full	100,0%	100.0%	٧J	Full	100,0%	100,0%	
itructured Entities	UGA	ruii	100,076	100,076		ruii	100,076	100,076	
Bank of the West Auto Trust 2014-1	USA	Full				Full			
Bank of the West Auto Trust 2015-1	USA	Full				Full			F2
Bank of the West Auto Trust 2016-1 (Ex- Bank of								-	
the West Auto Trust 2015-2)	USA	Full	-			Full	-	-	E2
Bank of the West Auto Trust 2016-2	USA	Full	-	-	E2				
BOW Auto Receivables LLC	USA	Full	-	-		Full	-	-	
Commercial Federal Realty Investors Corporation	USA								S1
									01
Commercial Federal Service Corporation	USA								S1
	USA				S2	Full	-	-	
Equipment Lot FH					S2 S3	Full	-	-	
Equipment Lot FH Equipment Lot Siemens 1998A-FH	USA	Full	-	-			-	-	
Equipment Lot FH Equipment Lot Siemens 1998A-FH Glendale Corporate Center Acquisition LLC	USA USA	Full Full	-			Full		- - -	
Equipment Lot FH Equipment Lot Siemens 1998A-FH Glendale Corporate Center Acquisition LLC LACMTA Rail Statutory Trust (FH1)	USA USA USA		-	-		Full Full			
Equipment Lot FH Equipment Lot Siemens 1998A-FH Glendale Corporate Center Acquisition LLC LACMTA Rail Statutory Trust (FH1) Lexington Blue LLC	USA USA USA USA		-		S3	Full Full		:	
EquipmentLot.FH EquipmentLot.Siemens 1998A-FH Glendale Corporate Center Acquisition LLC LACMTA Rail Statutory Trust (FH1) Lexington Blue LLC MNCRC Equipment Lot	USA USA USA USA USA				S3	Full Full			S1
Equipment Lot FH Equipment Lot Siemens 1998A-FH Gendale Corporate Center Arquisition LLC LACMTA Rail Statutry Trust (FH1) Lexington Blue LLC MNCRC Equipment Lot Riverwalk Village Three Holdings LLC	USA USA USA USA USA USA	Full	-	-	S3	Full Full Full Equity			S1
EquipmentLot.FH EquipmentLot.Siemens 1998A-FH Glendale Corporate Center Acquisition LLC LACMTA Rail Statutory Trust (FH1) Lexington Blue LLC MNCRC Equipment Lot	USA USA USA USA USA USA USA	Full	-	-	S3	Full Full Equity Full			S1
Equipment LG FH Equipment LG Siemens 1998A-FH Glindale Corporate Center Aquisition LLC LACMITA Rail Statutory Trust (FHI) Lexinghan Blue LLC MINKICK Equipment Lot Riversalk Village Three Holdings LLC Sauth Rail Townhomes Aquisition LLC Southwest Afrinces 1993 Trust NSSSW	USA USA USA USA USA USA USA USA	Full		-	S3	Full Full Equity Full			\$1 \$2
Equipment Lot FH Glendale Corporate Center Acquisition LLC LACMTA Real Statutory Trust (FH1) Lengings files LLC MMCRC Equipment Lot Riverwalk Village Three Holdings LLC Sante Rial Townhomes Acquision LLC	USA	Full Full	-		S3	Full Full Equity Full Full Full	-		S1 S2
Equipment LGFH Equipment LG Sixmens 1998.4-FH Gendale Corporate Center Acquisition LLC LACMIT ARal Statutory Trust (FHI) Lexingth Bille LLC MMCRG Equipment LG MMCRG Equipment LG MMCRG Equipment LG Southwest Artises 1993 Trust N3639W ST 2001 FHI-1 Statutory Trust	USA	Full Full	-		\$3 \$2	Full Full Equity Full Full Full Full			\$1 \$2
Equipment LGFH Equipment LGFH Equipment Siemens 1998A-FH Gendale Corporate Center Acquisition LLC LACMIT ARA I Sautubry Trust (FH1) Lencippen Bise LLC MNCRC Equipment Lot Riverwalk Wilage Three Holdings LLC Sands Rish Townshomes Acquisition LLC Southwest Airlines 1993 Trust N363SW ST 2001 FH-1 Stautbry Trust SNB 99-1	USA	Full Full Full		-	\$3 \$2	Full Full Equity Full Full Full Full			\$1 \$2
Equipment LGFH Equipment LGFH Equipment Siemens 1998A-FH Gendale Corporate Center Acquisition LLC LACMIT ARA I Sautubry Trust (FH1) Lencippen Bise LLC MNCRC Equipment Lot Riverwalk Wilage Three Holdings LLC Sands Rish Townshomes Acquisition LLC Southwest Airlines 1993 Trust N363SW ST 2001 FH-1 Stautbry Trust SNB 99-1	USA	Full Full Full		-	\$3 \$2	Full Full Equity Full Full Full Full			\$1 \$2
Equipment LGFH Equipment LG Siemens 1998A-FH Equipment LG Siemens 1998A-FH Equipment LG Siemens (Park Aquisilion LLC LACMITA Rail Statutory Trust(FHI) Lexinghan Bilba LLC MMCRC Equipment LG MMCRC Equipment LG MMCRC Equipment LG Santh Rill Townhomes Aquisilion LLC Santh Rill Townhomes Aquisilion LLC Southwest Arlines 1993 Trust N363SW ST 2001 FH-I Statutory Trust SWB 99-1 VTA 1998-FH	USA	Full Full Full		-	\$3 \$2	Full Full Equity Full Full Full Full			\$1 \$2
Equipment LG FH Equipment LG Siemens 1998A-FH Gendale Corporate Center Aquisition LLC LACMITA Rail Statutory Trust (FH1) Lengthar Bise LLC MMCRG Equipment Lot Richerals Wilage Three Holdings LLC Santa Riki Townbrone Aquisition LLC Southwest Airlines 1993 Trust N363SW ST 2001 FH-1 Statutory Trust VTA 1998-FH Lurope Mediterranean	USA	Full Full Full Full	- - - - - - 88,3%		\$3 \$2	Full Full Equity  Full Full Full Full Full Full Full	- - - - - - - - - 18,8%	- - - - - - - - - - - - - - - - - - -	\$1 \$2 \$2
Equipment LGFH  Equipment LG Simens 1998.4-FH  Gendale Corporate Center Acquisition LLC  LACMIT Assi Statutory Trust (FHI)  Lencipp 18 But LLC  MNCRG Equipment LCI  MNCRG Equipment LCI  MNCRG Equipment LCI  Santa Rist Towntowns Acquisition LLC  Southeast Aritimes 1993 Trust N363SW  ST 2001 FH-1 Statutory Trust  SWB 99-1  Lory 14 1996.FFH  Lurope Mediterramean  Bank BCZ ENPP SA  Bank o Naninging  Bance Internationale pour le Commerce et	USA	Full Full Full Full Full		88,3%	\$3 \$2 \$2	Full Full Equity  Full Full Full Full Full Full Full		,	\$1 \$2 \$2 V1&V3
Equipment LGFH  Equipment LG Simmens 1998A-FH  Glendale Corporate Center Acquisition LLC  LACMIT ARai Statubry Trust (FHI)  Lenging Ribs LLC  MNCRG Equipment Lot  MNCRG Equipment Lot  Simble	USA	Ful Ful Ful Equity Ful	18,9% 59,8%	- - - - - - - - - - - - - - - - - - -	\$3 \$2 \$2 V1	Full Full Equity Full Full Full Full Full Full Full Ful	18,8% 59,8%	18,8% 59,8%	\$1 \$2 \$2 V1&V3
Equipment LGFH Equipment LGF H Equipment LG Siemens 1998A-FH Glandiale Corporate Center Acquisition LLC LACMIT A Rail Statutory Trust (FHI) Lexinghin Biss LLC MMCRC Equipment Lot MMCRC Equipment Lot Santha Rits Townhomes Acquisition LLC Santha Rits Townhomes Acquisition LLC Santha Rits Townhomes Acquisition LLC Santha Rits 1993 Trust NSSSWI ST 2001 FH-I Statutory Trust SWB 99-1 VTA 1998-FH Laurope Mediterranean Bank RGZ BMPP SA Bank of Manigning Banque Internationale pour le Commerce et l'Industrie de la Cote d'Noire Banque Internationale pour le Commerce et l'Industrie de la Cote d'Noire	USA	Ful	18,9% 59,8% 55,6%	- - - - - - - - - - - - - - - - - - -	\$3 \$2 \$2	Full Full Equity Full Full Full Full Full Full Full Equity Full Equity Full Equity Full	18,8% 59,8% 55,6%	18,8% 59,8% 55,6%	\$1 \$2 \$2 V1&V3
Equipment LGFH Equipment LG Simens 1998.4-FH Gendale Corporate Center Acquisition LLC LACMIT A Rail Statutory Trust (FHI) Lencippe Rise LLC MNCRG Equipment LG MNCRG Equipment LG MNCRG Equipment LG Santa Rist Towntowns Acquisition LLC Southwest Ariter Hero Holdings LLC Santa Rist Towntowns Acquisition LLC Southwest Ariter Hero Holdings LLC Santa Rist Towntowns Acquisition LLC Southwest Ariter Hero Holdings LLC Santa Rist Towntowns Acquisition LLC Southwest Ariter Hero Holdings LLC Santa Rist Tuest Holdings LLC Santa Rist Tuest Holdings LLC Santa Rist Tuest Holdings LLC Santa Rist Rist Hero Holdings LLC Santa Rist Rist Rist Rist Rist Rist Rist Rist	USA	Ful Ful Ful Equity Ful	18,9% 59,8%	- - - - - - - - - - - - - - - - - - -	\$3 \$2 \$2 V1	Full Full Equity Full Full Full Full Full Full Full Ful	18,8% 59,8% 55,6% 51,0%	18,8% 59,8% 55,6% 51,0%	\$1 \$2 \$2 V1&V3
Equipment LGFH  Equipment LG Simmens 1998A-FH  Gendale Corporate Center Acquisition LLC  LACMIT ARai Sautury Trust (FHI)  Lencippen Blow LLC  MNCRC Equipment Lot  MNCRC Equipment Lot  MNCRC Equipment Lot  Santa Rift Townhome Acquisition LLC  Southwest Ariens 1993 Trust N383W  ST 2001 FH-1 Sautury Trust  SWB 99-1  Virt 1996-FH  Livrope Mediteranean  Bank RGZ SBMP SA  Banne of Nanjing  Banque Internationale pour le Commerce et l'Industrie de la Cuire de la Cuire  Findustrie de la Cuire Banque Internationale pour le Commerce et l'Industrie de la Cuire  Banque Internationale pour le Commerce et l'Industrie de la Cuire  Banque Internationale pour le Commerce et l'Industrie de la Burkins Faio  Banque Internationale pour le Commerce et l'Industrie de Gladen	USA	Ful	18,9% 59,8% 55,6%	- - - - - - - - - - - - - - - - - - -	\$3 \$2 \$2 V1	Full Full Equity Full Full Full Full Full Full Full Equity Full Equity Full Equity Full	18,8% 59,8% 55,6%	18,8% 59,8% 55,6%	\$1 \$2 \$2 V1&V3
Equipment LOFH Equipment LOFH Equipment LOFH Equipment LOF Siemens 1998A-FH Gendale Corporate Center Acquisition LLC LACMITA Rail Statutory Trust(FHI) Lexinghan Biss LLC MNCRC Equipment LOE Northwest Mitting Three Holdings LLC Santa Rita Townhomes Acquisition LLC Santa Rita Townhomes Acquisition LLC Southwest Arines 1993 Trust NOSSSW ST 2001 FH-I Statutory Trust SWB 99-1 VTA 1998-FH VTA 1998-FH Santy Modiferranean Bank RGZ EMPP SA Bank of Nanjing Bannya internationale pour le Commerce et l'Industrie de la Courie Banque Internationale pour le Commerce et l'Industrie de la Courie Banque Internationale pour le Commerce et l'Industrie de la Courie Banque Internationale pour le Commerce et l'Industrie de la Courie Banque Internationale pour le Commerce et l'Industrie de la Courie	USA	Ful Ful Ful Equity Ful	18,9% 59,8% 55,6% 51,0%	- - - - - - - - - - - - - - - - - - -	\$3 \$2 \$2 V1	Full Full Equity Full Full Full Full Full Full Full Ful	18,8% 59,8% 55,6% 51,0%	18,8% 59,8% 55,6% 51,0%	\$1 \$2 \$2 V1&V3
Equipment LOFH Equipment LOFH Equipment LOF Siemens 1998A-FH Equipment LOF Siemens 1998A-FH Equipment LOF Siemens 1998A-FH Equipment LOFT MINCRE Equipment LOFT MINCRE Equipment LOFT MINCRE Equipment LOFT MINCRE Equipment LOFT Siemen 1998 The Holdings LIC Santha Ribs Townhomes Aquisition LLC Southwest Arines 1993 Trust NOSSWY ST 2001 FH-1 Stabtbby Trust SWB 99-1 VTA 1998-FH VTA 1998-FH Siemen 1998 Siemen 1998 Siemen Siemen 199	USA	Full Full Full Full Full Full Equity Full Full Full Full Full Full Full Ful	18,9% 59,8% 55,6% 51,0% 47,0%	88,3% 18,9% 59,8% 55,6% 47,0%	\$3 \$2 \$2 V1	Full Full Equity  Full Equity  Full Full Full Full Equity  Full Equity Full Equity Full Equity Full Equity	18,8% 59,8% 55,6% 51,0% 47,0%	18,8% 59,8% 55,6% 51,0% 47,0%	\$1 \$2 \$2 V1&V3
Equipment LGFH  Gendale Corporate Center Acquisition LLC  LACMIT A Rail Statutory Trust (FH1)  Lendipp Rise LLC  MNCRC Equipment LOE  MNCRC Equipment LOE  MNCRC Equipment LOE  MNCRC Equipment LOE  Southwest Artines 1933 Trust NSSSW ST  27 2001 FH-1 Statutory Trust  SWB 99-1  Vary 1996-FH  Vary 1	USA	Full Full Full Full Full Full Full Equity Full Full Full Full Full Full Full Ful	18,9% 59,8% 55,6% 51,0% 47,0%	- - - - - - - - - - - - - - - - - - -	\$3 \$2 \$2 V1	Full Full Equity  Full Full Full Full Full Full Full Fu	18,8% 59,8% 55,6% 51,0% 47,0%	18,8% 59,8% 55,6% 51,0% 47,0%	\$1 \$2 \$2 V1&V3
Equipment LOFH Equipment LOFH Equipment LOFH Equipment LOF Siemens 1998A-FH Gendale Corporate Center Acquisition LLC LACMITA Rail Statutory Trust (FHI) Lexinghan Biss LLC MNCRC Equipment LOF Necrenals Village Three Holdings LLC Santa Rita Townhomes Acquisition LLC Santa Rita Townhomes Acquisition LLC Southwest Arines 1993 Trust NOSSSW ST 2001 FH-I Statutory Trust SWB 99-1 VTA 1998-FH VTA 1998-FH Aurit Signature S	USA	Full Full Full Full Full Full Full Equity Full Full Full Full Full Full Full Ful	18,9% 59,8% 55,6% 51,0% 47,0% 85,0%		\$3 \$2 \$2 V1	Full Full Equity  Full Equity  Full Full Full Full Full Full Equity  Full Equity  Full Equity  Full Equity  Full Equity  Full Equity	18,8% 59,8% 55,6% 51,0% 47,0% 85,0%	18,8% 59,8% 55,6% 51,0% 47,0% 85,0%	\$1 \$2 \$2 V1&V3
Equipment LOFH Equipment LOFH Equipment LOF Semens 1998A-FH Gendale Corporate Center Acquisition LLC LACMITA Rail Stututory Trust (FHI) Lexingina Dissu LLC MINCRE Cipujement LOF MINCRE Cipujement LOF MINCRE Cipujement LOF Semens Ribs Townhomes Acquisition LLC Santha Ribs Townhomes Acquisition LLC Santha Ribs Townhomes Acquisition LLC Southwest Airlines 1993 Trust NISSSWI ST 2001 FHI-Stabutory Trust SWB 99-1 VTA 1999-FH VTA 1999-FH Santha Charles Semens Ribs Carbon File Banque Internationale pour le Commerce et l'Industrie de la Cole d'Ivoire Banque Internationale pour le Commerce et l'Industrie de la Cole d'Ivoire Banque Internationale pour le Commerce et l'Industrie de la Cole d'Ivoire Banque Internationale pour le Commerce et l'Industrie de la Cole d'Ivoire Banque Internationale pour le Commerce et l'Industrie de Dismins Faio Banque Internationale pour le Commerce et l'Industrie de Los Calebon Banque Internationale pour le Commerce et l'Industrie de Los Mail Banque Internationale pour le Commerce et l'Industrie de Los Sendigal Banque Marcocaine pour le Commerce et l'Industrie de Li Sendigal Banque Marcocaine pour le Commerce et l'Industrie de Li Sendigal Banque Marcocaine pour le Commerce et l'Industrie de Li Sendigal	USA	Full Full Full Full Full Equily Full Full Full Full Full Full Full Fu	18,9% 59,8% 55,6% 51,0% 47,0% 85,0% 54,1% 67,0% 90,0%	88,3% 18,9% 59,8% 55,6% 47,0% 85,0%	\$3 \$2 \$2 V1	Full Full Equity Full Full Full Full Full Full Full Equity	18,8% 59,8% 55,6% 51,0% 47,0% 85,0% 54,1% 66,7% 90,0%	18,8% 59,8% 55,6% 51,0% 47,0% 85,0% 54,1% 66,7%	\$2 \$2 V18V3 V1
Equipment LOFH Equipment LOF Stamens 1998A-FH Gendale Corporate Center Acquisition LLC LACMIT A Rail Stautbry Trust (FHI) Leneriph Bilba LLC MINCRE Ciquipment Lot Richeral Stautbry Trust (FHI) Leneriph Bilba LLC MINCRE Ciquipment Lot Richeral Stautbry Trust NoSSW ST 2001 FH-1 Stautbry Trust Southwest Ariense 1993 Trust NoSSW ST 2001 FH-1 Stautbry Trust SWB 99-1 LYT 1996-FH LY	USA	Full Full Full Full Full Full Full Full	18,9% 59,8% 55,6% 51,0% 47,0% 85,0% 54,1% 67,0% 90,0%	88.3% 18.9% 59.8% 55,6% 51,0% 85,0% 85,0% 67,0%	\$3 \$2 \$2 V1 V1	Full Full Full Full Full Full Full Full	18,8% 59,8% 55,6% 51,0% 47,0% 85,0% 54,1% 66,7% 90,0% 100,0%	18,8% 59,8% 55,6% 51,0% 47,0% 85,0% 54,1% 66,7% 53,5%	\$1 \$2 \$2 \$2 \$1 \$1 \$1 \$1 \$1 \$1 \$1 \$1 \$1 \$1 \$1 \$1 \$1
Equipment LOFH Equipment LOF Stemens 1998A-FH Gendale Corporate Center Acquisition LLC LACMIT A Rail Statutory Trust (FH1) Lenging Bills LLC MINCRC Equipment LOE MINCRC Equipment LOE MINCRC Equipment LOE Southwest Affires 1993 Trust NSSSW/ ST 2001 FH-1 Statutory Trust SNB 99-1 ST 2001 FH-1 Statutory Trust SNB 99-1 Warth 1998-FH UTA 1998-FH	USA	Full Full Full Full Full Full Full Full	18,9% 59,8% 55,6% 51,0% 47,0% 85,0% 54,1% 67,0% 90,0% 100,0%	88,3% 18,9% 59,8% 55,6% 47,0% 85,0% 67,0% 67,0% 67,0%	\$3 \$2 \$2 \$2 \$2 \$4 \$4 \$4 \$4 \$4 \$4 \$4 \$4 \$4 \$4 \$4 \$4 \$4	Full Full Full Full Full Full Full Full	18,8% 59,8% 55,6% 51,0% 47,0% 85,0% 54,1% 66,7% 90,0% 100,0%	18,8% 59,8% 55,6% 51,0% 47,0% 85,0% 54,1% 66,7% 66,7% 66,7%	\$1 \$2 \$2 \$2 \$2 \$2 \$1 \$4 \$4 \$4 \$4 \$4 \$4 \$4 \$4 \$4 \$4 \$4 \$4 \$4
Equipment LGFH  Equipment LG Simmens 1998A-FH  Glendale Corporate Center Acquisition LLC  LACMIT A Rail Statutory Trust (FHI)  Lenging Ribs LLC  MNCRG Equipment Lot  MNCRG Equipment Lot  Richard Statutory Trust (FHI)  Santa Rift Townhome Acquisition LLC  Southwest Admines 1993 Trust N3SSW  ST 2001 FH-1 Statutory Trust  surope Mediterranean  Bank Right Statutory Trust  surope Mediterranean  Bank Richard Statutory Trust  surope Mediterranean  Bank Richard Richard  Bank Richard Richard  Bank Richard Richard  Bank Richard  Bangue Internationale pour le Commerce et l'Industrie du Burkins Faio  Banque Internationale pour le Commerce et l'Industrie du Burkins Faio  Banque Internationale pour le Commerce et l'Industrie du Gabton  Banque Internationale pour le Commerce et l'Industrie du Gabton  Banque Internationale pour le Commerce et l'Industrie du Gabton  Banque Internationale pour le Commerce et l'Industrie du Gabton  Banque Internationale pour le Commerce et l'Industrie du Señegal  Banque Marcaine pour le Commerce et l'Industrie du Señegal  Banque Marcaine pour le Commerce et l'Industrie du Señegal  Banque Marcaine pour le Commerce et l'Industrie du Señegal  Banque Marcaine pour le Commerce et l'Industrie du Señegal  Banque Marcaine pour le Commerce et l'Industrie du Señegal  Banque Marcaine pour le Commerce et l'Industrie du Señegal  Banque Marcaine pour le Commerce et l'Industrie du Señegal  Banque Marcaine pour le Commerce et l'Industrie du Señegal  Banque Marcaine pour le Commerce et l'Industrie du Señegal  Banque Marcaine pour le Commerce et l'Industrie du Señegal  Banque Marcaine pour le Commerce et l'Industrie du Señegal  Banque Marcaine pour le Commerce et l'Industrie du Señegal  Banque Marcaine pour le Commerce et l'Industrie du Señegal  Banque Marcaine pour le Commerce et l'Industrie du Señegal  Banque Marcaine pour le Commerce et l'Industrie du Señegal	USA	Full Full Full Full Equity Full Full Equity Full Full Equity Full Full Full Full Full Full Full Ful	18,9% 59,8% 55,6% 51,0% 47,0% 85,0% 54,1% 67,0% 90,0% 100,0% 100,0%	88.3% 18.9% 59.8% 55.6% 47.0% 85.0% 54.1% 67.0% 67.0% 67.0%	\$3 \$2 \$2 \$2 \$2 \$4 \$4 \$4 \$4 \$4 \$4 \$4 \$4 \$4 \$4 \$4 \$4 \$4	Full Full Full Full Full Full Full Full	18,8% 59,8% 55,6% 51,0% 47,0% 85,0% 54,1% 66,7% 90,0% 100,0% 100,0%	18,8% 59,8% 55,6% 51,0% 47,0% 85,0% 54,1% 66,7% 66,7% 66,7%	\$1 \$2 \$2 \$2 \$2 \$2 \$2 \$3 \$4 \$4 \$4 \$4 \$4 \$4 \$4 \$4 \$4 \$4 \$4 \$4 \$4
Equipment LOFH Equipment LOF Summers 1998A-FH Gendale Corporate Center Acquisition LLC LACMIT A Rail Statubry Trust (FH1) Lexingho Bilba LLC MINCRG Equipment LOE MINCRG Equipment LOE MINCRG Equipment LOE Southwest Aritimes 1993 Trust N363SW ST 2001 FH-1 Statubry Trust SWB 99-1 Trust N363SW ST 2001 FH-1 Statubry Trust SWB 99-1 Trust N363SW ST 2001 FH-1 Statubry Trust SWB 99-1 Trust N363SW ST 2001 FH-1 Statubry Trust SWB 99-1 SWB 99-	USA	Full Full Full Full Full Full Full Full	18,9% 59,8% 55,6% 51,0% 47,0% 85,0% 54,1% 67,0% 90,0% 100,0%	88,3% 18,9% 59,8% 55,6% 47,0% 85,0% 67,0% 67,0% 67,0%	\$3 \$2 \$2 \$2 \$2 \$4 \$4 \$4 \$4 \$4 \$4 \$4 \$4 \$4 \$4 \$4 \$4 \$4	Full Full Full Full Full Full Full Full	18,8% 59,8% 55,6% 51,0% 47,0% 85,0% 54,1% 66,7% 90,0% 100,0%	18,8% 59,8% 55,6% 51,0% 47,0% 85,0% 54,1% 66,7% 66,7% 66,7%	\$1 \$2 \$2 \$2 \$2 \$2 \$2 \$3 \$7 \$1 \$1 \$1 \$1 \$1 \$1 \$1 \$1 \$1 \$1 \$1 \$1 \$1
Equipment LGFH  Gendale Corporate Center Acquisition LLC  LACMIT A Rail Statutory Trust (FH1)  Lendipp Rise LLC  MNCRC Equipment LOE  MNCRC Equipment LOE  MNCRC Equipment LOE  MNCRC Equipment LOE  Southwest Artines 1933 Trust NSSSW ST  Z 2001 FH1 Statutory Trust  SWB 99-1  Z 2001 FH1 Statutory Trust  SWB 99-1  LOE  SWB 99-1  LOE  LOE  LOE  LOE  LOE  LOE  LOE  LO	USA	Full Full Full Full Equity Full Full Equity Full Full Equity Full Full Full Full Full Full Full Ful	18,9% 59,8% 55,6% 51,0% 47,0% 85,0% 54,1% 67,0% 90,0% 100,0% 100,0%	88.3% 18.9% 59.8% 55.6% 47.0% 85.0% 54.1% 67.0% 67.0% 67.0%	\$3 \$2 \$2 \$2 \$2 \$4 \$4 \$4 \$4 \$4 \$4 \$4 \$4 \$4 \$4 \$4 \$4 \$4	Full Full Full Full Full Full Full Full	18,8% 59,8% 55,6% 51,0% 47,0% 85,0% 54,1% 66,7% 90,0% 100,0% 100,0%	18,8% 59,8% 55,6% 51,0% 47,0% 85,0% 54,1% 66,7% 66,7% 66,7%	\$1 \$2 \$2 \$2 \$2 \$2 \$2 \$3 \$4 \$4 \$4 \$4 \$4 \$4 \$4 \$4 \$4 \$4 \$4 \$4 \$4

(a): As at 31 December 2016, the securifisation funds Authororia includes 1 silo (Authororia 2014), versus 2 silos as at 31 December 2015 (Authororia 2014 and Authororia 2012-2 (b): As at 31 December 2015 and 31 December 2015, the securifisation funds Domos include Domos 2008 and Domos 2011 (with 2 silos: Domos 2011-1A and Domos 2011-B) (c): As at 31 December 2016, the securifisation funds UCI include 14 funds (FCC UCI 7 to 12, 14 to 18 and RMBS Prado 1 to III), versus 12 funds as at 31 December 2015 (FCC UCI 7 to 12, 14 to 18 and RMBS Prado 1)

BNPP Forts Yateriser Holding AS	No.
ENPP Varietinar Holding AS	% Ful 100.0% 100.0%   % Ful 100.0% 100.0%   % V2 Equity 49.8% 49.8%   \$3   \$3   \$5   \$5   \$5   \$5   \$5   \$5   \$5   \$5
BMPP Ref Participations	% Ful 100.0% 100.0% S  % V2 Equby 49.8% 49.8% S  \$2  \$49.8% 49.8% \$3  \$52  \$54  \$64  \$64  \$65  \$64  \$65  \$65  \$65
BMP Yardmart Holding AS	% V2 Equby 49.8% 49.8% S3  \$ 49.8% 49.8% 49.8% \$ \$ \$ \$ \$ \$ \$ \$ \$ \$ \$ \$ \$ \$ \$ \$ \$ \$ \$
Caval Insurance SC	S
Nomehon   Nome	\$ \$3\$ \$ \$4\$
Section   Content co	\$2 \$2 \$3 \$3 \$3 \$3 \$4 \$4 \$5 \$4
Seldring Delike Delevide-relating   Network   Polar	S4
Sygma Bank Polada SA (Spolka Akcyjna)	S4   Ful   100.0%   88.3%   E2
TEB Flading AS	V4
TEB Floring AS	Full   50,0%
TEB Porting Vincetini AS	Full   100.0%   72.5%   V1   V1   V2   V3   V4   Full   100.0%   72.4%   V1   V3   V4   Full   100.0%   72.4%   V1   V3   V4   Full   100.0%   72.4%   V1   V5   V5   V5   V5   V5   V5   V5
TEB 94 A	Full   100.0%   50.0%
TEB Year Menteut Degenér AS	V4
The Excoron Banks AV	\$ 38 \$ 100.0% 72.4% V1 \$ 100.0% 72.4% V1 \$ 100.0% 85.0% 100.0% \$ 1
Turk Elscomn Bankas AS   Elsarian branch   Bahran   Full   0.00%   72.5%   V4   Full   0.00%   72.6%   V3   V3   V4   V4   V5   V5   V5   V5   V5   V5	V4   Ful   100.0%   72.4%   V1   S1
Turk Schemer Public SCC	S1   S1   S2   S2   S3   S4   S4   S4   S4   S4   S4   S4
Turk Eschemic Models	V2
Insurance	Full   50.1%   50.1%   50.1%
Insurance	Full   50,1%   50,1%   50,1%     50,1%     50,1%   50,1%   50,1%   50,1%   50,1%   50,1%   50,0%   5
Restrance	Equity
AG hisurance   Begigm   Equity   25,0%   25,0%   25,00%	% Ful (2) 100.0% 100.0% % Ful (2) 100.0% 100.0% % Ful (2) 100.0% 100.0% % D1 Equily 100.0% 100.0% % V4 Equily 100.0% 100.0% % Ful (2) 100.0% 100.0% % Equily 100.0% 100.0% % Equily 100.0% 100.0% % Equily 100.0% 100.0% % Equily 100.0% 100.0%
AG hisurance   Begigm   Equity   25,0%   25,0%   25,00%	% Ful (2) 100.0% 100.0% % Ful (2) 100.0% 100.0% % Ful (2) 100.0% 100.0% % D1 Equily 100.0% 100.0% % V4 Equily 100.0% 100.0% % Ful (2) 100.0% 100.0% % Equily 100.0% 100.0% % Equily 100.0% 100.0% % Equily 100.0% 100.0% % Equily 100.0% 100.0%
BMPP Cardel	% Ful (2) 100.0% 100.0% % Ful (2) 100.0% 100.0% % Ful (2) 100.0% 100.0% % D1 Equily 100.0% 100.0% % V4 Equily 100.0% 100.0% % Ful (2) 100.0% 100.0% % Equily 100.0% 100.0% % Equily 100.0% 100.0% % Equily 100.0% 100.0% % Equily 100.0% 100.0%
BHPP Card Emeditik Anomin Sriked	%         Ful         (2)         100.0%         100.0%           %         D1         Equity         77.5%         77.5%         V4           %         Ful         (2)         100.0%         100.0%         50.0%           %         Ful         (2)         100.0%         100.0%         50.0%
BIMPP Card General Insurance Co LLI	10
BIPP Card General Insurance CoLIS	\( \begin{array}{cccccccccccccccccccccccccccccccccccc
BIPP Card General Insurance Oc List	\$\frac{\text{V4}}{\text{Equily}}\times \frac{\text{77.5\text{\$\ksigma}}}{\text{77.5\text{\$\ksigma}}}\times \frac{\text{77.5\text{\$\ksigma}}}{\text{77.5\text{\$\ksigma}}}\times \frac{\text{V1}}{\text{200.00\text{\$\ksigma}}}\times \frac{\text{V1}}{\text{200.00\text{\$\ksigma}}}\times \frac{\text{100.00\text{\$\ksigma}}}{\text{100.00\text{\$\ksigma}}}\times \frac{\text{100.00\text{\$\ksigma}}}{\text{100.00\text{\$\ksigma}}}\times \frac{\text{100.00\text{\$\ksigma}}}{\text{100.00\text{\$\ksigma}}}\times \frac{\text{100.00\text{\$\ksigma}}}{\text{100.00\text{\$\ksigma}}}\times \frac{\text{100.00\text{\$\ksigma}}}{\text{100.00\text{\$\ksigma}}}\times \frac{\text{100.00\text{\$\ksigma}}}{\text{100.00\text{\$\ksigma}}}\times \frac{\text{100.00\text{\$\ksigma}}}{\text{100.00\text{\$\ksigma}}}\times \frac{\text{40.00\text{\$\ksigma}}}{\text{100.00\text{\$\ksigma}}}}\times \frac{\text{40.00\text{\$\ksigma}}}{\text{100.00\text{\$\ksigma}}}\times \frac{\text{40.00\text{\$\ksigma}}}{\text{100.00\text{\$\ksigma}}}}\times \frac{\text{40.00\text{\$\ksigma}}}}{\text{100.00\text{\$\ksigma}}}}\times \frac{\text{40.00\text{\$\ksigma}}}}{\
BIPP Card Florenser analysis of the Personal Section (1997)   Full (2) 1000%   Full (2) 1	% Ful (2) 100.0% 100.0% 100.0%  % Ful (2) 100.0% 100.0%  \$ \$ \$ \$ \$ \$ \$ \$ \$ \$ \$ \$ \$ \$ \$ \$ \$ \$ \$
BMPP Card Flogistoria AS	% Full (2) 100.0% 100.0% 100.0% \$3 Equily 100.0% 100.0% 100.0% % Full (2) 100.0% 100.0% % Full (2) 100.0% 100.0% % Full (2) 100.0% 100.0% % Equily 100.0% 100.0% % Equily 49.0% 49.0% Full (2) 100.0% 100.0% % Full (2) 100.0% 100.0%
BIMPP Card Sequence de Vicia S.A.   Nebertands   Full (2) 100.0%   100.0%   Full (2) 100.0%   100.0%	\$3 Equity 100.0% 100.0% 500.0% Full (2) 100.0% 100.0% 5% Full (2) 100.0% 100.0% 5% Full (2) 100.0% 100.0% 5% Equity 100.0% 100.0% 5% Equity 100.0% 40.0% 49.0% 49.0% 5Full (2) 100.0% 100.0% 5% Equity 49.0% 49.0% 5Full (2) 100.0% 100.0%
BMPP Cardf Schadeverzeieningen NV	% Ful (2) 100.0% 100.0% % Ful (2) 100.0% 100.0% % Ful (2) 100.0% 100.0% % Equby 100.0% 100.0% % Equby 100.0% 100.0% % Equby 49.0% 49.0% % Ful (2) 100.0% 100.0%
BIMPP Card Seguros de Vida SA	% Ful (2) 100,0% 100,0% % Ful (2) 100,0% 100,0% % Equily 100,0% 100,0% % Equily 49,0% 49,0% % Equily 49,0% 49,0%
BHPP Cardf Segrunos Generales SA	% Ful (2) 100.0% 100.0% % Equity 100.0% 100.0% % Equity 49.0% 49.0% % Full (2) 100.0% 100.0%
BIPP Cardif Servicos y Assistance Limiteds	% Equity 100,0% 100,0% % Equity 49,0% 49,0% Full (2) 100,0% 100,0%
BMPP Cardif Vio Compagnia d'Assourazione   E   laby   Full   (2)   1000%   1000%   Full   (2)   1000%   10000%   1000%   1000%   1000%   1000%   1000%   100	% Equity 49,0% 49,0% % Full (2) 100,0% 100,0%
BIPP Card Vis Corpogaria di Assicurazione E lasly Ful (2) 100,0% 100,0% Ful (2) 100,0% 100,0% Ful (2) 100,0% 100,0	% Full (2) 100,0% 100,0%
Resistanzance SPA  Obel Cardff Ide Insurance Company Ltd China Equity 50,00% 50	(2) 123,212 123,212
Resistanzance SPA  Obel Cardff Ide Insurance Company Ltd China Equity 50,00% 50	(2) 123,212 123,212
Cardif Assurance Ve (Austrie branch)	50.0% 50.0%
Cardif Assurance Ve (Austrie branch)	
Cardif Assurance Ve (Austria branch)	
Cardif Assurance Ve (Belgium Naroch)   Belgium   Full   (2) 100,0%   100,0%   Full   (2) 100,0%   10	
Cardif Assurance Ve (Bugaris branch)	
Cardif Assurance Ve (Ruby branch)	
Cardif Assurance Ve (Berby barech)   Belg   Full (2) 100,0%   100,0%   Full (2) 100,0%   10	
Cardif Assurance Ve (Agen branch)	
Cardif Assurances Ver (Portugal barredr)	
Cardif Assurance Ve (Romania branch)   Romania   Full   (2)   100,0%   100,0%   Full   (2)   100,0%	% Full (2) 100,0% 100,0%
Cardif Assurance Ve (Spain branch)   Spain   Full   (2) 100,0%   100,0%   Full   (2) 100,0%   100,0%	% Full (2) 100,0% 100,0%
Cardif Assurance Ve (Spain branch)	% Full (2) 100,0% 100,0%
Cardif Assurance Verification the Armsholl   Televier   Full   (2) 100,0%   100,0%   Full   (2) 100,0%   100,0%   100,0%   Full   (2) 100,0%   100,0%   100,0%   Full   (2) 100,0%   100,0%	% Full (2) 100,0% 100,0%
Cardif Assurance Ver   Taiwan tranch   Taiwan   Full   (2) 100,0%   100,0%   Full   (2) 100,0%   100	% Full (2) 100.0% 100.0%
Cardif Assurances Risques Divers (Belgium branch)         Fail         (2)         100.0%         Full         (2)         100.0%         Full         (2)         100.0%         50.00         50.00         100.0%         50.00         100.0%	
Cardif Assurances Risques Divers (Bulgaria Bulgaria Bul	
Cardif Assurances Risques Divers (Belgium   Belgium   Full   (2)   100,0%   100,0%   Full   (2)   100,0%   10	44
Full	76 Full (2) 100,0% 100,0%
End   Card   Assurances Risques Divers (Butgaria   Butgaria   Full   (2) 100,0%   100,0%   Full   (2) 100,0%   100,0%   Full   (2) 100,0%   100,0	% Full (2) 100,0% 100,0%
branch         Learner         Learner <th< td=""><td>No. 1</td></th<>	No. 1
Early	% Full (2) 100.0% 100.0%
branch         Full         (2)         100,0%         100,0%         Full         (2)         100,0%         100,0%         Full         (2)         100,0%         100,0%         Full         (2)         100,0% </td <td>(2) 123,212 123,212</td>	(2) 123,212 123,212
branch         Full         (2)         100,0%         100,0%         Full         (2)         100,0%         100,0%         Full         (2)         100,0%         100,0%         Full         (2)         100,0% </td <td>W Full (2) 100.09 100.09</td>	W Full (2) 100.09 100.09
Cardif Assurances Risques Divers (Japan branch)         Japan         Full         (2)         100.0%         100.0%         Full         (2)         100.0%           Cardif Assurances Risques Divers (Lavenbourg branch)         Luxembourg         Full         (2)         100.0%         100.0%         Full         (2)         100.0%           Cardif Assurances Risques Divers (Debraid)         Full         (2)         100.0%         100.0%         Full         (2)         100.0%           Cardif Assurances Risques Divers (Debraid)         Full         (2)         100.0%         100.0%         Full         (2)         100.0%	76 Full (2) 100,076 100,076
Cardif Assurances Reques Divers (Japan branch)         Japan         Full         (2)         100.0%         100.0%         Full         (2)         100.0%         00.0%	% Full (2) 100,0% 100,0%
Cardif Assurances Risques Divers (Luxembourg branch)         Full         (2)         100,0%         100,0%         Full         (2)         100,0%           Cardif Assurances Risques Divers (Poland)         Full         (2)         100,0%         100,0%         Full         (2)         100,0% <td< td=""><td>1,7</td></td<>	1,7
branch) Cardiff Assurances Risques Divers (Poland branch) Poland Full (2) 100,0% 100,0% Full (2) 100,0% 100,0% Full (2) 100,0% 100,0% Full (2) 100,0% 100,0%	
Cardif Assurance Risques Divers (Poland branch) Poland         Full         (2)         100,0%         100,0%         Full         (2)         100,0%           Cardif Assurance Risques Diverse Diver	% Full (2) 100,0% 100,0%
Cardif Accurance Discuse Discuss (Portugal	
	76 Full (2) 100,0% 100,0%
Cardif Assurances Risques Divers (Portugal Portugal Full (2) 100,0% 100,0% Full (2) 100,0% 100,0%	% Full (2) 100.0% 100.0%
branch)	. ()
Cardif Assurances Risques Divers (Romania   Romania   Full   (2)   100,0%   100,0%   Full   (2)   100,0%   100,0%   Full   (2)   100,0%   100,0%   Full   (3)   100,0%   100,0%   Full   (4)   100,0%   100,0%   Full   (5)   100,0%	% Full (2) 100.0% 100.0%
branch) Rollialia Puli (2) 100,0% 100,0%	(2) 100,070 100,070
Cardif Assurances Risques Divers (Spain branch) Spain Full (2) 100,0% 100,0% Full (2) 100,0% 100,0%	% Full (2) 100,0% 100,0%
Cardif Assurances Risques Divers (Switzerland	
branch) Switzerland Full (2) 100,0% 100,0% Full (2) 100,0% 100,0%	% Full (2) 100,0% 100,0%
Cardif Assurances Risques Divers (Taiwan branch) Taiwan Full (2) 100,0% 100,0% Full (2) 100,0% 100,0%	% Full (2) 100.0% 100.0%
Cardif Biztosito Magyarorszag ZRT Hungary S3 Equity * 100,0% 100,0%	. ()
Cardifdel Peru Sa Compania de Seguros Peru	S3
Cardifdo Brasil Seguros e Garantas SA         Brazil         Full         (2)         100,0%         100,0%         Full         (2)         100,0%	% Full (2) 100.0% 100.0%
Cardif El Djazair         Algeria         Equity * 100,0% 100,0%         Equity * 100,0% 100,0%	% Full (2) 100,0% 100,0%
Cardif Forsakring AB         Sweden         Equity *         100,0%         100,0%         Equity *         100,0%         100,0%	% Full (2) 100,0% 100,0% % Equity * 100,0% 100,0% E1
	% Full (2) 100,0% 100,0% % Equity * 100,0% 100,0% E1
	% Full (2) 100,0% 100,0% % Equity* 100,0% 100,0% E1 % Equity* 100,0% 100,0%
	% Full (2) 100,0% 100,0% % Equity * 100,0% 100,0% E1 % Equity * 100,0% 100,0% % Equity * 100,0% 100,0%
Cardif Forsakring AB (Norway branch)         Norway         Equity * 100,0%         100,0%         Equity * 100,0%         100,0%	% Full (2) 100,0% 100,0% 5% Equity 100,0% E1 100,0% 5% Equity 100,0% 100,0% 5% 5% Equity 100,0% 100,0% 5% 5% Equity 100,0% 100,0% 5% 5% 5% 5% 5% 5% 5% 5% 5% 5% 5% 5% 5%
Cardif Forsakring AB (Norway branch) Norway Equity * 100,0% 100,0% Equity * 100,0% 100,0% Cardif Hayat Sigorta Anonim Sirket Turkey	% Full (2) 100,0% 100,0% (% Equity * 100,0% 100,0% E1 % Equity * 100,0% 100,0% E1 % Equity * 100,0% 100,0% % Equity * 100,0% 100,0% % Equity * 100,0% 100,0% S3
Cardiff Fostaring AB (Norway branch)         Norway         Equity*         100,0%         100,0%         Equity*         100,0%         100,0%         100,0%         100,0%         100,0%         100,0%         100,0%         100,0%         100,0%         100,0%         100,0%         100,0%         100,0%         100,0%         Full         20         100,0%	% Full (2) 100.0% 100.0% 5   % Equity 100.0% 100.0% E1   % Equity 100.0% 100.0% 5   % Equity 100.0% 100.0% 5   % Equity 100.0% 100.0% 5   % Full (2) 100.0% 100.0% 5   % Full (2) 100.0% 100.0%
Cardifforsakring AB (Norway branch)         Norway         Equity*         100,0%         100,0%         Equity*         100,0%         100,0%           Cardiffugar Sopria Anorim Srivet         Turky         100,0%         100,0%         Full         (2)         100,0%         100,0%         100,0% </td <td>% Ful (2) 100.0% 100.0% E1 Equity * 100.0% E1 % Equity * 100.0% 100.0% E1 % Equity * 100.0% 100.0% 56 Equity * 100.0% 100.0% 56 Equity * 100.0% 100.0% 57 Equity * 100.0% 100.0%</td>	% Ful (2) 100.0% 100.0% E1 Equity * 100.0% E1 % Equity * 100.0% 100.0% E1 % Equity * 100.0% 100.0% 56 Equity * 100.0% 100.0% 56 Equity * 100.0% 100.0% 57 Equity * 100.0% 100.0%
Cardiff-Insparation (A) (Norway branch)         Equity         100.0%         100.0%         Equity         100.0%         100.0%           Cardiff-Hayard Sgorts Anomin Sketal         Turkey         Turkey         Full         (2)         100.0%         100.0%         Full         (2)         100.0%         100.0%         Full         (2)         100.0%	% Ful (2) 100.0% 100.0% 5 100.
Cardifforsakring AB (Norway branch)         Norway         Equity*         100,0%         100,0%         Equity*         100,0%         100,0%           Cardiffugar Sopria Anorim Srivet         Turky         100,0%         100,0%         Full         (2)         100,0%         100,0%         100,0% </td <td>% Ful (2) 100.0% 100.0% 5 100.0%</td>	% Ful (2) 100.0% 100.0% 5 100.0%
Cardiff-residency AB (Norway branch)         Norway         Equity*         100.0%         100.0%         Equity*         100.0%         100.0%           Cardiff-laysd Stoph Aconin Sketal         Turkey         Turkey         Turkey         Turkey         Turkey         Turkey         100.0%         Full (2) 100.0%         100.0%	% Ful (2) 100.0% 100.0% E1 % Equity 100.0% 100.0% E1 % Equity 100.0% 100.0% % Equity 100.0% 100.0% % Equity 100.0% 100.0% % Equity 100.0% 100.0% S3 % Ful (2) 100.0% 100.0% % Equity 100.0% 100.0% % Equity 100.0% 100.0% % Ful (2) 85.0% 85.0%
Cardiff-Forsakring AB (Norway branch)         Norway         Equity*         100,0%         100,0%         Equity*         100,0% <t< td=""><td>% Full (2) 100,0% 100,0% 500,0% 500,0% 500,0% 500,0% 500,0% 510,0% 500,0</td></t<>	% Full (2) 100,0% 100,0% 500,0% 500,0% 500,0% 500,0% 500,0% 510,0% 500,0
Cardiff-Invariance Company LLC         Rough (Norway branch)         Equity *         100,0%         100,0%         Equity *         100,0%	% Equit (2) 100.0% 100.0% 5 100.0% 5 100.0% 5 100.0% 5 100.0% 100.0% 5 100.
Cardiff-Invariancy AB (Norway parach)         Requity *         100,0%*         100,0%*         Equity *         100,0%*	% Ful (2) 100.0% 100.0% E1 % Equity * 100.0% 100.0% % Full (2) 100.0% 100.0% % Equity * 100.0% 100.0%
Cardiff-Lordskring AB (Norway branch)   Norway   Equity   100,0%   100,0%   100,0%   Equity   100,0%	% Ful (2) 100,0% 100,0% E1 % Equly 100,0% 100,0% E1 % Equly 100,0% 100,0% % Equly 100,0% 85,0% % Equly 100,0% 100,0%
Cardif Hayat Sigorta Anonim Sirket   Turkey	\$\frac{\text{Ful}}{\text{\$\sigma}} \text{\$\color{100.07\text{\$\sigma}\$}} \text{\$\color{100.07\text{\$\sigma}\$}} \text{\$\color{100.07\text{\$\sigma}\$}} \text{\$\color{100.07\text{\$\sigma}\$}} \$\color{100.07\text{\$\color{\color{100.07\text{\$\color{100.07\text{\$\color{100.07\text{\$\color{100.07\text{\$\color{100.07\text{\$\color{100.07\text{\$\color{100.07\text{\$\color{100.07\text{\$\color{100.07\text{\$\color{100.07\text{\$\color{100.07\text{\$\color{100.07\text{\$\color{100.07\text{\$\color{100.07\text{\$\color{100.07\text{\$\color{100.07\text{\$\color{1000.07\text{\$\color{1000.07\text{\$\color{100.07\text{\$\co
Cardiff-Loranting AB (Norway branch)   Norway   Equity   100.0%   100.0%   100.0%   Equity   100.0%	Full (2) 100.0% 100.0%

New entries (E) in the scope of consolidation

E1 Passing qualifying thresholds as defined by the Group (see note 1.b)

E2 Incorporation

E3 Purchase, gain of control or significant influence

Removals (S) from the scope of consolidation

S1 Cessation of activity (dissolition, liquidation...)

E2 Disposal, loss of control or loss of significant influence

S3 Passing qualifying thresholds as defined by the Group (see note 1.b)

E4 Moreger, Universal transfer of assets and labilities

Variance (V) in voting or ownership interest

V1 Additional purchases

V2 Partial disposal

V3 Dilution

V4 Increase in %

- French subsidiaries whose supervision of prudental requirements is compiled with through the supervision on a consolidated basis of BNP Paribas SA, in with artide 7.1 of Regulation n°575/2013 of the European Parliament and of the Council.

  Insurrance entities consolidated under the equity method for prudential purposes.

  Jointy controlled entities under proportional consolidation for prudential purposes. (1)



				***					***		
				31 Decer	nber 2016				31 Decen	1ber 2015	
		Meth	od	Voting (%)	Interest (%)	Ref.	Meth		Voting (%)	Interest (%)	
Cardif Pinnade Insurance Holdings PLC	UK	Full	(2)	100.0%	100.0%		Full	(2)	100.0%	100.0%	
Cardif Pinnade Insurance Management Services	UK										
PLC	UK	Full	(2)	100.0%	100.0%		Full	(2)	100.0%	100.0%	
Cardif Polska Towarzystwo Ubezpieczen na Zycie	Poland	Equity		100.0%	100.0%	D1	Full	(2)	100.0%	100.0%	
SA											
Cardif Seguros SA Cardif Services SAS	Argentna France	Full	(2)	100.0%	100.0%	S3	Full Equity '	(2)	100.0%	100.0%	E1
Cargeas Assicurazioni SPA	Italy	Equity		50.0%	50.0%	53	Equity		50.0%	50.0%	EI
CB (UK) Ltd	UK	Full	(2)	100.0%	100.0%		Full	(2)	100.0%	100.0%	
Darnell Ltd	Ireland	Full	(2)	100.0%	100.0%		Full	(2)	100.0%	100.0%	
F&B Insurance Holdings SA	Belgium										S1
GIE BNPP Cardif	France	Full	(2)	100.0%	99.0%		Full	(2)	100.0%	99.0%	
Icare	France	Full	(2)	100.0%	100.0%		Full	(2)	100.0%	100.0%	
Icare Assurance	France	Full	(2)	100.0%	100.0%		Full	(2)	100.0%	100.0%	
Luizaseg	Brazil	Equity	_	50.0%	50.0%		Equity		50.0%	50.0%	
Natio Assurance NCVP Participacoes Societarias SA	France	Equity	(0)	50.0% 100.0%	50.0%		Equity	(0)	50.0%	50.0%	
Pinnacle Insurance PLC	Brazil UK	Full	(2)	100.0%	100.0%		Full	(2)	100.0%	100.0%	
Pocztylion Arka Powszechne Towarzystwo		ruii	(2)	100.076	100.076			(2)			
Emerylaine SA	Poland					S3	Equity		33.3%	33.3%	
Poistovna Cardif Slovakia AS	Slovakia	Equity 1		100.0%	100.0%		Equity '		100.0%	100.0%	
Portes de Claye SCI	France	Equity		45.0%	45.0%		Equity		45.0%	45.0%	V3
Scoo SCI	France	Equity		46.4%	46.4%		Equity		46.4%	46.4%	V3
State Bank of India Life Insurance Company Ltd	India	Equity		26.0%	26.0%		Equity		26.0%	26.0%	
tructured Entities											
BNPP Actions Euroland	France	Full	(2)	-			Full	(2)	-	-	E1
BNPP Aqua	France	Full	(2)	-	-		Full	(2)	-	-	
BNPP Convictions	France	Full	(2)	-	-		Full	(2)	-	-	E1
BNPP Developpement Humain BNPP Global Senior Corporate Loans	France France	Full	(2)		-		Full	(2)	-	-	E1
BNPP Money 3M	France		(2)					(=)			S3
Cardimmo	France	Full	(2)				Full	(2)		-	
Natio Fonds Ampère 1	France	Full	(2)	-	-		Full	(2)	-	-	
Odyssée SCI	France	Full	(2)	-	-		Full	(2)	-	-	
Profilea Monde Equilibre	France										S4
Société Immobilière du Royal Building SA	Luxembourg	Full	(2)	-	-		Full	(2)	-	-	
Theam Quant Equity Europe Guru	France					S2	Full	(2)	-	-	E1
Vealth Management	France	Full	(4)	100.09/	100.0%		Full	(4)	100.0%	100.0%	
B*Capital  Bank Insinger de Beaufort NV	Netherlands	Full	(1)	100.0%	100.0%	S2	Full	(1)	63.0%	63.0%	
Bank Insinger de Beaufort NV (UK branch)	UK					S2	Full		100.0%	63.0%	
BNPP Esoana SA	Spain	Full		99.7%	99.7%	OL.	Full		99.7%	99.7%	
BNPP Wealth Management	France					S4	Full	(1)	100.0%	100.0%	
BNPP Wealth Management (Hong Kong branch)	Hong Kong					S4	Full	(1)	100.0%	100.0%	
BNPP Wealth Management (Singapore branch)	Singapore					S4	Full	(1)	100.0%	100.0%	
BNPP Wealth Management Monaco	Monaco	Full	(1)	100.0%	100.0%		Full	(1)	100.0%	100.0%	
Conseil Investissement SNC	France	Equity '		100.0%	100.0%		Equity '	*	100.0%	100.0%	
nvestment Partners							_				
Alfred Berg Asset Management AB	Sweden	Full		100.0%	98.3%		Full		100.0%	98.3%	
Alfred Berg Asset Management AB (Denmark		101		100.070	30.370						
branch)	Denmark					S1	Full		100.0%	98.3%	
Alfred Berg Asset Management AB (Finland											
branch)	Finland	Full		100.0%	98.3%		Full		100.0%	98.3%	
Alfred Berg Asset Management AB (Norway	Nonway	Full		100.0%	98.3%		Full		100.0%	98.3%	
branch)	Norway										
Alfred Berg Fonder AB	Sweden	Full		100.0%	98.3%		Full		100.0%	98.3%	
Alfred Berg Kapitalforvaltning AB	Sweden	Full		100.0%	98.3%		Full		100.0%	98.3%	
Alfred Berg Kapitalforvaltning AS	Norway	Full		100.0%	98.3%		Full		100.0%	98.3%	
Alfred Berg Kapitalforvaltning Finland AB	Finland	Full		100.0%	98.3%		Full		100.0%	98.3%	
Alfred Berg Rahastoyhtio Oy	Finland	Full		100.0%	98.3%		Full		100.0%	98.3%	
Bancoestado Administradora General de Fondos SA	Chile	Equity		50.0%	49.1%		Equity		50.0%	49.1%	
BNPP Asset Management Brasil Ltda	Brazil	Full		100.0%	99.6%		Full		100.0%	99.6%	
BNPP Asset Management Inc	USA				22.070						S4
BNPP Asset Management India Private Ltd	India	Equity 1		100.0%	98.3%		Equity '		100.0%	98.3%	
BNPP Asset Management SAS	France	Full		100.0%	98.3%		Full		100.0%	98.3%	
BNPP Asset Management SAS (Austria branch)	Austria	Full		100.0%	98.3%		Full		100.0%	98.3%	
BNPP Capital Partners	France	Equity 1	•	100.0%	100.0%		Equity '		100.0%	100.0%	
BNPP Investment Partners	France	Full		100.0%	98.3%		Full		100.0%	98.3%	
	Australia	Full		100.0%	98.3%		Full		100.0%	98.3%	
BNPP Investment Partners (Australia) Holdings										98.3%	
Pty Ltd	A atract		-	100.0%	98.3%		Equity '	-	100.0%		
Pty Ltd BNPP Investment Partners (Australia) Ltd	Australia	Equity 1			00 69/						
Pty Ltd  BNPP Investment Partners (Australia) Ltd  BNPP Investment Partners Argentina SA	Argentina	Equity '		100.0%	99.6%		Equity '		100.0%	99.6%	
Pty Ltd BNPP Investment Partners (Australia) Ltd BNPP Investment Partners Argentina SA BNPP Investment Partners Asia Ltd	Argentina Hong Kong	Equity 1		100.0% 100.0%	98.3%		Full	_	100.0%	98.3%	
Pty Ltd BNPP Investment Partners (Australia) Ltd BNPP Investment Partners Argentina SA BNPP Investment Partners Asia Ltd BNPP Investment Partners BE Holding	Argentina Hong Kong Belgium	Equity ' Full Full		100.0% 100.0% 100.0%	98.3% 98.3%		Full		100.0% 100.0%	98.3% 98.3%	
Pty Lti BNPP Investment Partners (Australia) Lti BNPP Investment Partners Argentina SA BNPP Investment Partners Asia Lti BNPP Investment Partners BE Holding BNPP Investment Partners Belgium	Argentina Hong Kong Belgium Belgium	Equity Full Full Full		100.0% 100.0% 100.0% 100.0%	98.3% 98.3% 98.3%		Full Full		100.0% 100.0% 100.0%	98.3% 98.3% 98.3%	
Pty Ltd BNPP Investment Partners (Australia) Ltd BNPP Investment Partners Argentina SA BNPP Investment Partners Asia Ltd BNPP Investment Partners BE Holding	Argentina Hong Kong Belgium	Equity ' Full Full		100.0% 100.0% 100.0%	98.3% 98.3%		Full		100.0% 100.0%	98.3% 98.3%	
Py Lt BNPP Investment Partners (Australia) Ltd BNPP Investment Partners Argentina SA BNPP Investment Partners Asia Ltd BNPP Investment Partners Asia Ltd BNPP Investment Partners Belgium BNPP Investment Partners Belgium BNPP Investment Partners Belgium BNPP Investment Partners Belgium	Argentina Hong Kong Belgium Belgium	Equity Full Full Full		100.0% 100.0% 100.0% 100.0%	98.3% 98.3% 98.3%		Full Full		100.0% 100.0% 100.0%	98.3% 98.3% 98.3%	
Ply Lt B BNPP Investment Partners (Australia) Lt BNPP Investment Partners Argentina SA BNPP Investment Partners Asia Ltd BNPP Investment Partners Asia Ltd BNPP Investment Partners Bet Holding BNPP Investment Partners Bet	Argentina Hong Kong Belgium Belgium Germany	Equity Full Full Full Full Full Full Full		100.0% 100.0% 100.0% 100.0% 100.0%	98.3% 98.3% 98.3% 98.3%		Full Full Full		100.0% 100.0% 100.0% 100.0% 100.0%	98.3% 98.3% 98.3% 98.3%	
Ply Ltd  BNPP investment Partners (Australia) Ltd  BNPP investment Partners Argentina SA  BNPP investment Partners Argentina SA  BNPP investment Partners SA  BNPP investment Partners SE Holding  BNPP investment Partners Belgium  BNPP investment Partners Belgium (Germany  branch)  BNPP investment Partners Funds Nederland NV  BNPP investment Partners Japan Ltd  BNPP investment Partners Japan Ltd  BNPP investment Partners Japan Ltd	Argentina Hong Kong Belgium Belgium Germany Netherlands Japan Mexico	Equity Ful Ful Ful Ful Ful Ful Equity		100.0% 100.0% 100.0% 100.0% 100.0% 100.0% 100.0% 99.1%	98.3% 98.3% 98.3% 98.3% 98.3% 98.3% 98.3%		Full Full Full Full		100.0% 100.0% 100.0% 100.0% 100.0% 100.0% 99.1%	98.3% 98.3% 98.3% 98.3% 98.3% 98.3% 98.3%	
Ply Lt II  BMPP Investment Partners (Australia) Lt II  BMPP Investment Partners Argentina SA  BMPP Investment Partners As Lt II  BMPP Investment Partners Bet Lidding  BMPP Investment Partners Betglum  BMPP Investment Partners Betglum  BMPP Investment Partners Betglum  BMPP Investment Partners Betglum  BMPP Investment Partners Lidding  BMPP Investment Partners Jamen LtI  BMPP Investment Partners Jamen LtI  BMPP Investment Partners Lidding  BMPP	Argentina Hong Kong Belgium Belgium Germany Netherlands Japan Mexico Luxembourg	Full Full Full Equity		100.0% 100.0% 100.0% 100.0% 100.0% 100.0% 100.0% 100.0% 99.1%	98.3% 98.3% 98.3% 98.3% 98.3% 98.3% 97.4% 98.0%		Full Full Full Full Full Full Full Full	•	100.0% 100.0% 100.0% 100.0% 100.0% 100.0% 99.1% 99.7%	98.3% 98.3% 98.3% 98.3% 98.3% 98.3% 97.4% 98.0%	
Ply Ltd  BMPP Investment Partners (Australia) Ltd  BMPP Investment Partners Argentina SA  BMPP Investment Partners As Ltd  BMPP Investment Partners As Ltd  BMPP Investment Partners Se Holding  BMPP Investment Partners Belgium  BMPP Investment Partners Belgium  BMPP Investment Partners Funds Nederland NV  BMPP Investment Partners Funds Nederland NV  BMPP Investment Partners Japan Ltd  BMPP Investment Partners Latiem SA  BMPP Investment Partners Latiem SN  BMPP Investment Partners Latiem SN  BMPP Investment Partners SNehrelizedus NV	Argentina Hong Kong Belgium Belgium Germany Netherlands Japan Mexico Luxembourg Netherlands	Full Full Equity Full Full Full Full Equity		100.0% 100.0% 100.0% 100.0% 100.0% 100.0% 100.0% 99.1% 99.7% 100.0%	98.3% 98.3% 98.3% 98.3% 98.3% 98.3% 97.4% 98.0% 98.3%		Full Full Full Full Full Equity Full Full Full	*	100.0% 100.0% 100.0% 100.0% 100.0% 100.0% 99.1% 99.7% 100.0%	98.3% 98.3% 98.3% 98.3% 98.3% 98.3% 97.4% 98.0% 98.3%	
Ply Ltd  BMPP Investment Partners (Australia) Ltd  BMPP Investment Partners Argentina SA  BMPP Investment Partners Agentina SA  BMPP Investment Partners Bet Lidd  BMPP Investment Partners Bet Lidd  BMPP Investment Partners Betgium  BMPP Investment Partners Supan Ltd  BMPP Investment Partners Lidd  BMPP Investment BMPP BMPP BMPP BMPP BMPP BMPP BMPP BMP	Argentina Hong Kong Belgium Belgium Germany Netherlands Japan Mexico Luxembourg	Full Full Full Equity		100.0% 100.0% 100.0% 100.0% 100.0% 100.0% 100.0% 100.0% 99.1%	98.3% 98.3% 98.3% 98.3% 98.3% 98.3% 97.4% 98.0%		Full Full Full Full Full Full Full Full	*	100.0% 100.0% 100.0% 100.0% 100.0% 100.0% 99.1% 99.7%	98.3% 98.3% 98.3% 98.3% 98.3% 98.3% 97.4% 98.0%	

			31 Decem	ber 2016			31 Decem	ber 2015	
	Country	Method	Voting (%)	Interest (%)	Ref.	Method	Voting (%)	Interest (%)	
BNPP Investment Partners Singapore Ltd	Singapore	Equity *	100.0%	98.3%		Equity *	100.0%	98.3%	
BNPP Investment Partners Società di Gestione del	Italy	Full	100.0%	100.0%		Full	100.0%	100.0%	V4
Risparmio SPA	·								V++
BNPP Investment Partners UK Ltd	UK	Full	100.0%	98.3%		Full	100.0%	98.3%	
BNPP Investment Partners USA Holdings Inc	USA	Full	100.0%	100.0%		Full	100.0%	100.0%	
CamGestion	France	Full	100.0%	98.3%		Full	100.0%	98.3%	
Fischer Francis Trees & Watts Inc	USA	Full	100.0%	100.0%		Full	100.0%	100.0%	
Fischer Francis Trees & Watts UK Ltd	UK	1 011	100.070	100.070	S3	Equity *	100.0%	98.3%	
Fund Channel	Luxembourg	Ench.	50.0%	49.1%	00		50.0%	49.1%	
		Equity				Equity			
FundQuest Advisor	France	Equity *	100.0%	98.3%		Equity *	100.0%	98.3%	
FundQuest Advisor (UK branch)	UK	Equity *	100.0%	98.3%		Equity *	100.0%	98.3%	
Haitong - Fortis Private Equity Fund Management	China	Equity	33.0%	32.4%		Equity	33.0%	32.4%	
Co Ltd	Cillia	Equity	33.0%	32.470		Equily	33.076	32.470	
HFT Investment Management Co Ltd	China	Equity	49.0%	48.2%		Equity	49.0%	48.2%	
Shinhan BNPP Asset Management Co Ltd	Rep. of Korea	Equity	35.0%	34.4%		Equity	35.0%	34.4%	
THEAM	France	Full	100.0%	98.3%		Full	100.0%	98.3%	
TKB BNPP Investment Partners Holding BV	Netherlands	1 dii	100.070	30.370		1 011	100.076	30.370	S2
TRB BNPP investment Partners Holding BV	Nemenands								52
eal Estate Services									
Atisreal Netherlands BV	Netherlands	Full	100.0%	100.0%		Full	100.0%	100.0%	
Auguste-Thouard Expertise	France	Full	100.0%	100.0%		Full	100.0%	100.0%	
BNPP Immobilier Promotion Immobilier d'Entreprise	France	Full	100.0%	100.0%		Full	100.0%	100.0%	
BNPP Immobilier Promotion Residential	France	Full	100.0%	100.0%		Full	100.0%	100.0%	
BNPP Immobilier Residences Services	France	Full	100.0%	100.0%		Full	100.0%	100.0%	
BNPP Immobilier Residentiel	France	Full	100.0%	100.0%		Full	100.0%	100.0%	
BNPP Immobilier Residentiel Service Clients	France	Full	100.0%	100.0%		Full	100.0%	100.0%	
BNPP Immobilier Residentiel Transaction & Consei		Full	100.0%	100.0%		Full	100.0%	100.0%	
BNPP Immobilier Residentiel V2i	France								S4
BNPP Real Estate	France	Full	100.0%	100.0%		Full	100.0%	100.0%	
	United Arab								
BNPP Real Estate (Dubaï branch)	Emirates	Full	100.0%	100.0%		Full	100.0%	100.0%	
DNIDD Deal False Adular A.D.									
BNPP Real Estate Advisory & Property Management Czech Republic SRO	Czech Republic	Full	100.0%	100.0%		Full	100.0%	100.0%	
BNPP Real Estate Advisory & Property	Hungary	Full	100.0%	100.0%		Full	100.0%	100.0%	
Management Hungary Ltd	riungur y	1 011	100.070	100.070			100.070	100.070	
BNPP Real Estate Advisory & Property	Ireland	Full	100.0%	100.0%		Full	100.0%	100.0%	
Management Ireland Ltd	ireiand	Full	100.0%	100.0%		Full	100.0%	100.0%	
BNPP Real Estate Advisory & Property									
Management LLC	United Arab Em	i							S3
BNPP Real Estate Advisory & Property	Luxembourg	Full	100.0%	100.0%		Full	100.0%	100.0%	
Management Luxembourg SA									
BNPP Real Estate Advisory & Property	UK	Full	100.0%	100.0%		Full	100.0%	100.0%	
Management UK Ltd	OK	i uii	100.070	100.070		1 01	100.070	100.070	
BNPP Real Estate Advisory Belgium SA	Belgium	Full	100.0%	100.0%		Full	100.0%	100.0%	
BNPP Real Estate Advisory Italy SPA	Italy	Full	100.0%	100.0%		Full	100.0%	100.0%	
BNPP Real Estate Advisory Netherlands BV	Netherlands	Full	100.0%	100.0%		Full	100.0%	100.0%	
BNPP Real Estate Advisory SA	Romania	Full	100.0%	100.0%		Ful	100.0%	100.0%	
BNPP Real Estate Advisory Spain SA	Spain	Full	100.0%	100.0%		Ful	100.0%	100.0%	
BNPP Real Estate Consult France	France	Full	100.0%	100.0%		Full	100.0%	100.0%	
BNPP Real Estate Consult GmbH	Germany	Full	100.0%	100.0%		Full	100.0%	100.0%	
BNPP Real Estate Facilities Management Ltd	UK	Full	100.0%	100.0%		Full	100.0%	100.0%	
BNPP Real Estate Financial Partner	France	Full	100.0%	100.0%		Full	100.0%	100.0%	
BNPP Real Estate GmbH	Germany	Full	100.0%	100.0%		Full	100.0%	100.0%	
		Full	100.0%	100.0%		Full	100.0%	100.0%	
BNPP Real Estate Holding Benelux SA	Belgium								
BNPP Real Estate Holding GmbH	Germany	Full	100.0%	100.0%		Full	100.0%	100.0%	
BNPP Real Estate Hotels France	France	Full	100.0%	96.3%	V4	Full	100.0%	96.0%	V3
BNPP Real Estate Investment Management	Doloium	Full	100.0%	100.0%		Full	100.0%	100.0%	
Belgium	Belgium	Full	100.076	100.0%		ruii	100.0%	100.0%	
BNPP Real Estate Investment Management France	France	Full	100.0%	100.0%	V1	Full	96.8%	96.8%	
BNPP Real Estate Investment Management Germany GmbH	Germany	Full	94.9%	94.9%		Full	94.9%	94.9%	
BNPP Real Estate Investment Management	Italy	Full	100.0%	94.9%		Full	100.0%	94.9%	
Germany GmbH (Italy branch)	•								
BNPP Real Estate Investment Management	Spain	Full	100.0%	94.9%		Full	100.0%	94.9%	
Germany GmbH (Spain branch)	opan	Full	100.076	34.376		ruii	100.0%	J4.J76	
BNPP Real Estate Investment Management Italy	Italy	Full	100.0%	100.0%		Full	100.0%	100.0%	
BNPP Real Estate Investment Management Ltd	UK	Full	100.0%	100.0%		Full	100.0%	100.0%	
BNPP Real Estate Investment Management Luxembourg SA	Luxembourg	Full	100.0%	100.0%		Full	100.0%	100.0%	
•									
BNPP Real Estate Investment Management Spain	Spain	Full	100.0%	100.0%		Full	100.0%	100.0%	
SA	**								
·			100.0%	100.0%		Full	100.0%	100.0%	
BNPP Real Estate Investment Management UK Ltd	UK	Full							
BNPP Real Estate Investment Management UK Ltd BNPP Real Estate Investment Services	UK France	Full	100.0%	100.0%		Full	100.0%	100.0%	
BNPP Real Estate Investment Management UK Ltd BNPP Real Estate Investment Services				100.0% 100.0%		Full Full	100.0%	100.0%	
BNPP Real Estate Investment Management UK Ltd BNPP Real Estate Investment Services BNPP Real Estate Italy SRL	France	Full	100.0%						
BNPP Real Estate Investment Management UK Ltd BNPP Real Estate Investment Services BNPP Real Estate Italy SRL BNPP Real Estate Jersey Ltd	France Italy Jersey	Full Full Full	100.0% 100.0%	100.0% 100.0%		Full Full	100.0% 100.0%	100.0%	
BNPP Real Estate Investment Management UK Ltd BNPP Real Estate Investment Services BNPP Real Estate Italy SRL BNPP Real Estate Jersey Ltd BNPP Real Estate Poland SP ZOO	France Italy Jersey Poland	Full Full Full	100.0% 100.0% 100.0% 100.0%	100.0% 100.0% 100.0%		Ful Ful Ful	100.0% 100.0% 100.0%	100.0% 100.0% 100.0%	
BNPP Real Estate Investment Management UK Ltd BNPP Real Estate Investment Services BNPP Real Estate Italy SRL BNPP Real Estate Jersey Ltd BNPP Real Estate Poland SP ZOO BNPP Real Estate Property Development UK Ltd	France Italy Jersey	Full Full Full	100.0% 100.0% 100.0%	100.0% 100.0%		Full Full	100.0% 100.0%	100.0%	
BNPP Real Estate Investment Management UK Ltd BNPP Real Estate Investment Services BNPP Real Estate Into SRL BNPP Real Estate Jersey Ltd BNPP Real Estate Poland SP ZOO BNPP Real Estate Property Development UK Ltd BNPP Real Estate Property Development liably	France Italy Jersey Poland	Full Full Full	100.0% 100.0% 100.0% 100.0%	100.0% 100.0% 100.0%		Ful Ful Ful	100.0% 100.0% 100.0%	100.0% 100.0% 100.0%	
BNPP Real Estate Investment Management UK Ltd BNPP Real Estate Investment Services BNPP Real Estate Into SRL BNPP Real Estate Jersey Ltd BNPP Real Estate Poland SP ZOO BNPP Real Estate Property Development UK Ltd BNPP Real Estate Property Development liably	France Italy Jersey Poland UK	Full Full Full Full	100.0% 100.0% 100.0% 100.0% 100.0% 100.0%	100.0% 100.0% 100.0% 100.0% 100.0%		Ful Ful Ful Ful	100.0% 100.0% 100.0% 100.0%	100.0% 100.0% 100.0% 100.0%	
BNPP Real Estate Investment Management UK Ltd BNPP Real Estate Investment Services BNPP Real Estate Italy SRL BNPP Real Estate Lersey Ltd BNPP Real Estate Poland SP ZOO BNPP Real Estate Property Development UK Ltd BNPP Real Estate Property Development Italy SPA	France Italy Jersey Poland UK Italy	Full Full Full Full	100.0% 100.0% 100.0% 100.0% 100.0%	100.0% 100.0% 100.0% 100.0%		Ful Ful Ful Ful	100.0% 100.0% 100.0% 100.0%	100.0% 100.0% 100.0% 100.0%	
BNPP Real Estate Investment Management UK Ltd BNPP Real Estate Westment Services BNPP Real Estate blus StR. BNPP Real Estate State State BNPP Real Estate State State BNPP Real Estate State Polario SP ZOO BNPP Real Estate Property Development UK Ltd BNPP Real Estate Property Development that SNPP Real Estate Property Development that BNPP Real Estate Property Management Belgium	France Italy Jersey Poland UK Italy Belgium	Full Full Full Full Full Full Full Full	100.0% 100.0% 100.0% 100.0% 100.0% 100.0% 100.0%	100.0% 100.0% 100.0% 100.0% 100.0%		Ful Ful Ful Ful Ful	100.0% 100.0% 100.0% 100.0% 100.0% 100.0%	100.0% 100.0% 100.0% 100.0% 100.0%	
BNPP Real Ealsh Investment Management UK Ltd  NRP Raal Ealsh Investment Services  NRP Raal Ealsh Investment Services  NRP Raal Ealsh Bush Sill.  NRP Raal Ealsh Brand SP ZOO  NRP Raal Ealsh Broperty Development UK Ltd  NRP Raal Ealsh Ealsh Property Development UK Ltd  NRP Raal Ealsh Property Development UK Ltd  NRP Raal Ealsh Property Development Balgium  NRP Raal Ealsh Property Management Belgium  NRP Raal Ealsh Property Management Falgium	France Italy Jersey Poland UK Italy	Full Full Full Full Full Full	100.0% 100.0% 100.0% 100.0% 100.0% 100.0%	100.0% 100.0% 100.0% 100.0% 100.0%		Ful Ful Ful Full	100.0% 100.0% 100.0% 100.0% 100.0%	100.0% 100.0% 100.0% 100.0% 100.0%	
BNPP Real Estate Investment Management UK Ltd BNPP Real Estate Investment Services BNPP Real Estate Investment Services BNPP Real Estate Mussy Ltd BNPP Real Estate Services BNPP Real Estate Polaria SP ZOO BNPP Real Estate Property Development UK Ltd BNPP Real Estate Property Development Italy SPA BNPP Real Estate Property Management Belgium BNPP Real Estate Property Management Fance SKS	France Italy Jersey Poland UK Italy Belgium France	Ful Ful Ful Ful Ful Ful Ful	100.0% 100.0% 100.0% 100.0% 100.0% 100.0% 100.0%	100.0% 100.0% 100.0% 100.0% 100.0% 100.0%		Ful Ful Ful Ful Ful Ful	100.0% 100.0% 100.0% 100.0% 100.0% 100.0%	100.0% 100.0% 100.0% 100.0% 100.0% 100.0%	
BNPP Real Estate Investment Management UK Ltd BNPP Real Estate Investment Services BNPP Real Estate Investment Services BNPP Real Estate Investment Services BNPP Real Estate Paland SP 200 BNPP Real Estate Paland SP 200 BNPP Real Estate Poland SP 200 BNPP Real Estate Property Development Uk Ltd BNPP Real Estate Property Development Italy SPA BNPP Real Estate Property Management Belgium BNPP Real Estate Property Management France SAS BNPP Real Estate Property Management GrabH	France Italy Jersey Poland UK Italy Belgium France Germany	Ful Ful Ful Ful Ful Ful Ful Ful	100.0% 100.0% 100.0% 100.0% 100.0% 100.0% 100.0% 100.0%	100.0% 100.0% 100.0% 100.0% 100.0% 100.0%		Ful Ful Ful Ful Ful Ful Ful	100.0% 100.0% 100.0% 100.0% 100.0% 100.0% 100.0%	100.0% 100.0% 100.0% 100.0% 100.0% 100.0% 100.0%	
BNPP Real Estate Investment Management UK Ltd BNPP Real Estate Investment Services BNPP Real Estate Investment Services BNPP Real Estate Inst Inst Inst Inst Inst Inst Inst Inst	France Italy Jersey Poland UK Italy Belgium France Germany Italy	Ful Ful Ful Ful Ful Ful Ful Ful Ful Ful	100.0% 100.0% 100.0% 100.0% 100.0% 100.0% 100.0% 100.0%	100.0% 100.0% 100.0% 100.0% 100.0% 100.0% 100.0% 100.0%		Ful Ful Ful Ful Ful Ful Ful Ful Ful	100.0% 100.0% 100.0% 100.0% 100.0% 100.0% 100.0% 100.0%	100.0% 100.0% 100.0% 100.0% 100.0% 100.0% 100.0% 100.0%	
BNPP Real Estate Investment Management UK Ltd BNPP Real Estate Investment Services BNPP Real Estate Investment Services BNPP Real Estate Institution Services BNPP Real Estate Services BNPP Real Estate Polard SP ZOO BNPP Real Estate Property Development UK Ltd BNPP Real Estate Property Development UK Ltd BNPP Real Estate Property Development Italy SPA BNPP Real Estate Property Management Religium BNPP Real Estate Property Management Criebt BNPP Real Estate Property Management Italy SPA BNPP Real Estate Property Management Italy BNPP Rea	France Italy Jersey Poland UK Italy Belgium France Germany Italy Spain	Full Full Full Full Full Full Full Full	100.0% 100.0% 100.0% 100.0% 100.0% 100.0% 100.0% 100.0% 100.0% 100.0%	100.0% 100.0% 100.0% 100.0% 100.0% 100.0% 100.0% 100.0% 100.0%		Ful Ful Ful Ful Ful Ful Ful Ful Ful Ful	100.0% 100.0% 100.0% 100.0% 100.0% 100.0% 100.0% 100.0% 100.0%	100.0% 100.0% 100.0% 100.0% 100.0% 100.0% 100.0% 100.0% 100.0%	
BNPP Real Esible Investment Management UK Ltd BNPP Real Esible Investment Services BNPP Real Esible Blue Stell BNPP Real Esible Blue Stell BNPP Real Esible Broard SP ZOO BNPP Real Esible Potent Development UK Ltd BNPP Real Esible Property Development UK Ltd BNPP Real Esible Property Development Italy SPA BNPP Real Esible Property Management Belgium BNPP Real Esible Property Management Terance SAS BNPP Real Esible Property Management Cricht BNPP Real Esible Property Management Italy SNPP Real Esible Property Management Italy BNPP Real E	France Italy Jersey Poland UK Italy Belgium France Germany Italy	Ful Ful Ful Ful Ful Ful Ful Ful Ful Ful	100.0% 100.0% 100.0% 100.0% 100.0% 100.0% 100.0% 100.0%	100.0% 100.0% 100.0% 100.0% 100.0% 100.0% 100.0% 100.0%	V1	Ful Ful Ful Ful Ful Ful Ful Ful Ful	100.0% 100.0% 100.0% 100.0% 100.0% 100.0% 100.0% 100.0%	100.0% 100.0% 100.0% 100.0% 100.0% 100.0% 100.0% 100.0%	V2
BNPP Real Estate Investment Management UK Ltd BNPP Real Estate Investment Services BNPP Real Estate Investment Services BNPP Real Estate Inst Inst Inst Inst Inst Inst Inst Inst	France Italy Jersey Poland UK Italy Belgium France Germany Italy Spain	Full Full Full Full Full Full Full Full	100.0% 100.0% 100.0% 100.0% 100.0% 100.0% 100.0% 100.0% 100.0% 100.0%	100.0% 100.0% 100.0% 100.0% 100.0% 100.0% 100.0% 100.0% 100.0%	V1	Ful Ful Ful Ful Ful Ful Ful Ful Ful Ful	100.0% 100.0% 100.0% 100.0% 100.0% 100.0% 100.0% 100.0% 100.0%	100.0% 100.0% 100.0% 100.0% 100.0% 100.0% 100.0% 100.0% 100.0%	V2
BNPP Real Estate Investment Management UK Ltd BNPP Real Estate Investment Services BNPP Real Estate Investment Services BNPP Real Estate My SEL BNPP Real Estate Services BNPP Real Estate Services BNPP Real Estate Property Development UK Ltd BNPP Real Estate Property Development UK Ltd BNPP Real Estate Property Development Italy BNPP Real Estate Property Management Belgium BNPP Real Estate Property Management France BNPP Real Estate Property Management fortibH BNPP Real Estate Property Management thay SR BNPP Real Estate Property Management Tapin St BNPP Real Estate Services My Management Spain St BNPP Real Estate Services My Management Spain St BNPP Real Estate Services My Management Spain St BNPP Real Estate Property Management Spain St BNPP Real Estate Tenzacion France BNPP Real Estate Valuation France	France Italy Jersey Poland UK Italy Belgium France Germany Italy Spain France France France	Full Full Full Full Full Full Full Full	100.0% 100.0% 100.0% 100.0% 100.0% 100.0% 100.0% 100.0% 100.0% 100.0% 100.0% 100.0%	100.0% 100.0% 100.0% 100.0% 100.0% 100.0% 100.0% 100.0% 100.0% 100.0% 100.0%	V1	Ful	100.0% 100.0% 100.0% 100.0% 100.0% 100.0% 100.0% 100.0% 100.0% 100.0% 100.0%	100.0% 100.0% 100.0% 100.0% 100.0% 100.0% 100.0% 100.0% 100.0%	V2
	France Italy Jersey Poland UK Italy Belgium France Germany Italy Spain France	Full Full Full Full Full Full Full Full	100.0% 100.0% 100.0% 100.0% 100.0% 100.0% 100.0% 100.0% 100.0% 100.0% 100.0% 100.0%	100.0% 100.0% 100.0% 100.0% 100.0% 100.0% 100.0% 100.0% 100.0% 100.0% 100.0%	V1	Ful Ful Ful Ful Ful Ful Ful Ful Ful Ful	100.0% 100.0% 100.0% 100.0% 100.0% 100.0% 100.0% 100.0% 100.0% 100.0% 100.0%	100.0% 100.0% 100.0% 100.0% 100.0% 100.0% 100.0% 100.0% 100.0%	V2

(d): As at 31 December 2016, 81 Construction-Sale Companies (Real Estate programs) (70 full and 11 equity) versus 90 as at 31 December 2015 (80 full and 10 equity)

New entries (E) in the scope of consolidation

E1 Passing qualifying firesholds as defined by the Group (see note 1.b)

E2 Incorporation

E3 Purchase, gain of control or significant influence

Removals (S) from the scope of consolidation

S1 Cessation of activity (dissolution, liquidation, ...)

S2 Disposal, loss of control or loss of significant influence

S3 Passing qualifying firesholds as defined by the Group (see note 1.b)

Variance IV(I in votting or ownership interest

V1 Additional purchase

V2 Parial discosal

Partial disposal Dilution Increase in %

- French subsidiaries whose supervision of prudental requirements is compiled with through the supervision on a consolidated basis of BNP Paribas SA, in with article 7.1 of Regulation n°575/2013 of the European Parliament and of the Council.

  Insurance entites consolidated under the equity method for prudential purposes.

  Jointy controlled entities under proportional consolidation for prudential purposes. (1)



				31 Decer					ember 2015	
		Metho	d	Voting (%)	Interest (%)	Ref.	Method	Voting (%)	Interest (%)	
Immobiliere des Bergues	France	Full		100.0%	100.0%		Full	100.0%	100.0%	
Locchi SRL	Italy	Full		100.0%	100.0%		Full	100.0%	100.0%	E1
Meunier Hispania	Spain					S1	Full	100.0%	100.0%	
Parker Tower Ltd	UK	Full		100.0%	100.0%		Full	100.0%	100.0%	E3
Partner's & Services	France	Full		100.0%	100.0%		Full	100.0%	100.0%	
Pyrotex GB 1 SA	Luxembourg	Full		100.0%	100.0%		Full	100.0%	100.0%	
Pyrotex SARL	Luxembourg	Full		100.0%	100.0%		Full	100.0%		
REPD Parker Ltd	UK	Full		100.0%	100.0%		Full	100.0%		F2
San Basilio 45 SRL	Italy	101		100.070	100.070	S2	Full	100.0%		
		E.al		100.09/	100.09/	UZ.				
Siège Issy	France	Full		100.0%	100.0%		Full	100.0%		
Sviluppo Residenziale Italia SRL	Italy	Full		100.0%	100.0%		Full	100.0%	100.0%	
Via Crespi 26 SRL	Italy									S2
Corporate & Institutional Banking										
ecurities services										
BNPP Dealing Services	France	Full	(1)	100.0%	100.0%		Full (	1) 100.0%	100.0%	
BNPP Dealing Services (UK branch)	UK	Full	(1)	100.0%	100.0%			1) 100.0%	100.070	
BNPP Dealing Services Asia Ltd	Hong Kong	Full	(1)	100.0%	100.0%		Full	100.0%	100.070	
BNPP Fund Administration Services Ireland Ltd	Ireland	Full		100.0%	100.0%		Full	100.0%		F3
										D1
BNPP Fund Services Australasia Pty Ltd BNPP Fund Services Australasia Pty Ltd (New	Australia New Zealand	Equity *	_	100.0%	100.0%		Equity *	100.0%		D1
Zealand branch) BNPP Fund Services Dublin Ltd	Ireland	Equity *		100.076	100.076		Equity	100.07	100.0%	S4
BNPP Fund Services France	France					S4	Full	100.0%	100.0%	-
BNPP Global Securities Operations Private Ltd (E: BNPP Sundaram Global Securities Operations Private Ltd)	x- India	Full		100.0%	100.0%		Full	100.0%	100.0%	V1
BNPP Securities Services	France	Full	(1)	100.0%	100.0%		Full (	1) 100.0%	100.0%	
BNPP Securities Services (Australia branch)	Australia	Full	(1)	100.0%	100.0%			1) 100.0%		
	Belgium	Full		100.0%	100.0%		- '		100.070	
BNPP Securities Services (Belgium branch)			(1)							
BNPP Securities Services (Germany branch)	Germany	Full	(1)	100.0%	100.0%		Full (			
BNPP Securities Services (Greece branch)	Greece	Full	(1)	100.0%	100.0%		Full (		100.070	
BNPP Securities Services (Guernsey branch)	Guernsey	Full	(1)	100.0%	100.0%		Full (			
BNPP Securities Services (Hong Kong branch)	Hong Kong	Full	(1)	100.0%	100.0%		Full (	1) 100.0%		
BNPP Securities Services (Hungary branch)	Hungary	Full	(1)	100.0%	100.0%		Full (	1) 100.0%		
BNPP Securities Services (Ireland branch)	Ireland	Full	(1)	100.0%	100.0%		Full (	1) 100.0%	100.0%	
BNPP Securities Services (Italy branch)	Italy	Full	(1)	100.0%	100.0%		Full (	1) 100.0%	100.0%	
BNPP Securities Services (Jersey branch)	Jersey	Full	(1)	100.0%	100.0%		Full (	1) 100.0%	100.0%	
BNPP Securities Services (Luxembourg branch)	Luxembourg	Full	(1)	100.0%	100.0%		Full (	1) 100.0%	100.0%	
BNPP Securities Services (Netherlands branch)	Netherlands	Full	(1)	100.0%	100.0%			1) 100.0%		
BNPP Securities Services (Poland branch)	Poland	Full	(1)	100.0%	100.0%			1) 100.0%		
BNPP Securities Services (Portugal branch)	Portugal	Full	(1)	100.0%	100.0%		Full (			
		Full		100.0%	100.0%					
BNPP Securities Services (Singapore branch)	Singapore Spain	Full	(1)	100.0%	100.0%					
BNPP Securities Services (Spain branch)	Switzerland		(1)					,		
BNPP Securities Services (Switzerland branch) BNPP Securities Services (UK branch)	UK	Full	(1)	100.0%	100.0%		Full (			
CIB EMEA (Europ, Middle East, Africa)										
rance										
France BNPP Arbitrage	France	Full	(1)	100 0%	100.0%		Full (	1) 100.0%	100.0%	
BNPP Arbitrage			(1)	100.0%				,		
BNPP Arbitrage BNPP Arbitrage (UK branch)	UK	Full	(1) (1)	100.0%	100.0%		Full (	1) 100.0%	100.0%	
BNPP Arbitrage BNPP Arbitrage (UK branch) Esomet	UK France	Full		100.0% 100.0%	100.0% 100.0%		Full (	1) 100.0%	100.0%	
BNPP Arbitrage BNPP Arbitrage (UK branch) Esomet Laffite Participation 22	UK France France	Full Full		100.0% 100.0% 100.0%	100.0% 100.0% 100.0%		Full (	1) 100.0% 100.0% 100.0%	100.0% 100.0% 100.0%	
BNPP Arbitrage BNPP Arbitrage (UK branch) Esomet Laffite Participation 22 Opéra Trading Capital	UK France France France	Ful Ful Ful Ful		100.0% 100.0% 100.0% 100.0%	100.0% 100.0% 100.0% 100.0%		Full (	100.0% 100.0% 100.0% 100.0%	100.0% 100.0% 100.0% 100.0%	E2
BNPP Arbitrage BNPP Arbitrage (UK branch) Esomet Laffite Participation 22 Opéra Trading Capital Opéra Trading Capital (Hong Kong branch)	UK France France France Hong Kong	Full Full Full Full		100.0% 100.0% 100.0% 100.0% 100.0%	100.0% 100.0% 100.0% 100.0% 100.0%		Full ( Full Full Full Full	100.0% 100.0% 100.0% 100.0% 100.0%	100.0% 100.0% 100.0% 100.0%	E2
BNPP Arbitrage BNPP Arbitrage (UK branch) Escornet Laffite Participation 22 Opéra Trading Capital Opéra Trading Capital (UK branch) Opéra Trading Capital (UK branch)	UK France France France Hong Kong UK	Full Full Full Full Full Full Full	(1)	100.0% 100.0% 100.0% 100.0% 100.0%	100.0% 100.0% 100.0% 100.0% 100.0%		Full ( Full Full Full Full Full Full Full	100.0% 100.0% 100.0% 100.0% 100.0% 100.0%	100.0% 100.0% 100.0% 100.0% 100.0%	
BNPP Arbitrage BNPP Arbitrage (UK branch) Esomet Laffits Parliopation 22 Opéra Trading Capital Opéra Trading Capital (Hong Kong branch) Opéra Trading Capital (UK branch) Parliease	UK France France France Hong Kong	Full Full Full Full		100.0% 100.0% 100.0% 100.0% 100.0% 100.0%	100.0% 100.0% 100.0% 100.0% 100.0% 100.0% 100.0%		Full ( Full Full Full Full Full Full Full	100.0% 100.0% 100.0% 100.0% 100.0% 100.0% 100.0%	100.0% 100.0% 100.0% 100.0% 100.0% 100.0%	E2
BNPP Arbitrage BNPP Arbitrage (UK branch) Escornet Laffite Participation 22 Opéra Trading Capital Opéra Trading Capital (UK branch) Opéra Trading Capital (UK branch)	UK France France France Hong Kong UK	Full Full Full Full Full Full Full	(1)	100.0% 100.0% 100.0% 100.0% 100.0%	100.0% 100.0% 100.0% 100.0% 100.0%		Full ( Full Full Full Full Full Full Full	100.0% 100.0% 100.0% 100.0% 100.0% 100.0%	100.0% 100.0% 100.0% 100.0% 100.0% 100.0%	E2
BNPP Arbitrage BNPP Arbitrage (UK branch) Esomet Laffits Parliopation 22 Opéra Trading Capital Opéra Trading Capital (Hong Kong branch) Opéra Trading Capital (UK branch) Parliease	UK France France France Hong Kong UK France	Full Full Full Full Full Full Full Full	(1)	100.0% 100.0% 100.0% 100.0% 100.0% 100.0%	100.0% 100.0% 100.0% 100.0% 100.0% 100.0% 100.0%		Full ( Full Full Full Full Full Full Full (	100.0% 100.0% 100.0% 100.0% 100.0% 100.0% 100.0%	100.0% 100.0% 100.0% 100.0% 100.0% 100.0%	E2
BNPP Arbitrage BNPP Arbitrage (UK branch) Esconet Laffer Parkjosten 22 Opéra Trading Capital Opéra Trading Capital Opéra Trading Capital (Hong Kong branch) Opéra Trading Capital (UK branch) Parliease Tatbout Participation 3 SNC	UK France France France Hong Kong UK France France France	Full Full Full Full Full Full Full Full	(1)	100.0% 100.0% 100.0% 100.0% 100.0% 100.0% 100.0% 100.0%	100.0% 100.0% 100.0% 100.0% 100.0% 100.0% 100.0%		Full ( Full Full Full Full Full ( Full Full Full ( Full Full (	100.0% 100.0% 100.0% 100.0% 100.0% 100.0% 100.0% 100.0%	100.0% 100.0% 100.0% 100.0% 100.0% 100.0% 100.0%	E2
BMPP Arbitrage BMPP Arbitrage (UK branch) Exomet Laffter Participation 22 Opéra Traiding Capital Opéra Traiding Capital (Hong Kong branch) Opéra Traiding Capital (Hong Kong branch) Particase Taribout Participation 3 SNC Verner Investissements	UK France France France Hong Kong UK France France France	Full Full Full Full Full Full Full Full	(1)	100.0% 100.0% 100.0% 100.0% 100.0% 100.0% 100.0% 100.0%	100.0% 100.0% 100.0% 100.0% 100.0% 100.0% 100.0%	S4	Full ( Full Full Full Full Full ( Full Full Full ( Full Full (	100.0% 100.0% 100.0% 100.0% 100.0% 100.0% 100.0% 100.0%	100.0% 100.0% 100.0% 100.0% 100.0% 100.0% 100.0%	E2
BNPP Arbitrage BNPP Arbitrage (UK branch) Esconet Laffer Participation 22 Copies Trading Capital Opéra Trading Capital (Hong Kong branch) Opéra Trading Capital (UK branch) Parliasse Tations (Participation 3 SNC) Verner Investissements Structured Entities	UK France France France Hong Kong UK France France France France France	Full Full Full Full Full Full Full Full	(1)	100.0% 100.0% 100.0% 100.0% 100.0% 100.0% 100.0% 100.0%	100.0% 100.0% 100.0% 100.0% 100.0% 100.0% 100.0%	\$4	Full ( Full Full Full Full ( Full Full ( Full Full ( Full Equity	100.0% 100.0% 100.0% 100.0% 100.0% 100.0% 100.0% 100.0%	100.0% 100.0% 100.0% 100.0% 100.0% 100.0% 100.0%	E2
BNPP Arbitrage BNPP Arbitrage (KK branch) Escentet Laffter Participation 22 Opéria Trading Capital Opéria Trading Capital (Hong Kong branch) Opéria Trading Capital (Hong Kong branch) Parilisase Talbout Participation 3 SNC Verner Investissements Structured Entities Antin Participation 8 Antin Participation 8 Antin Participation 8 Antin Participation 8	UK France France France Hong Kong UK France France France France France France	Full Full Full Full Full Full Full Full	(1)	100.0% 100.0% 100.0% 100.0% 100.0% 100.0% 100.0% 100.0%	100.0% 100.0% 100.0% 100.0% 100.0% 100.0% 100.0%	\$4	Full (Full Full Full Full Full Full Full	100.0% 100.0% 100.0% 100.0% 100.0% 100.0% 100.0% 100.0%	100.0% 100.0% 100.0% 100.0% 100.0% 100.0% 100.0%	E2
BNPP Arbitrage BNPP Arbitrage (UK branch) Esconet Laffer Participation 22 Opéra Trading Capital Opéra Trading Capital Opéra Trading Capital (Hong Kong branch) Opéra Trading Capital (UK branch) Parliases Taibout Participation 3 SNC Venner Investissements Instructured Entitles Antin Participation 8 Altargatis Altargatis Altargatis	UK France France France Hong Kong UK France	Full Full Full Full Full Full Full Full	(1)	100.0% 100.0% 100.0% 100.0% 100.0% 100.0% 100.0% 100.0%	100.0% 100.0% 100.0% 100.0% 100.0% 100.0% 100.0%	\$4	Full ( Full Full Full Full ( Full Full Full ( Ful	100.0% 100.0% 100.0% 100.0% 100.0% 100.0% 100.0% 100.0%	100.0% 100.0% 100.0% 100.0% 100.0% 100.0% 100.0%	E2 E2
BMPP Arbitrage  BMP Arbitrage (UK branch)  Exemet  Laffee Participation 22  Opéra Trading Capital  Opéra Trading Capital  Opéra Trading Capital (Hong Kong branch)  Opéra Trading Capital (Hong Kong branch)  Tarliboul Participation 3 SNC  Verser Investissements  Structured Entities  Anni Participation 8 A  Alargatis  Austin Finance  BMPP Fixel III Deposit Euro	UK France France Hong Kong UK France	Full Full Full Full Full Full Full Full	(1)	100.0% 100.0% 100.0% 100.0% 100.0% 100.0% 100.0% 100.0%	100.0% 100.0% 100.0% 100.0% 100.0% 100.0% 100.0%	\$4	Ful (Ful (Ful Ful Ful Ful Ful Ful Ful Ful Ful Ful	100.0% 100.0% 100.0% 100.0% 100.0% 100.0% 100.0% 100.0%	100.0% 100.0% 100.0% 100.0% 100.0% 100.0% 100.0%	E2
BNPP Arbitrage BNPP Arbitrage (UK branch) Escreet Laffer Participation 22 Opéra Trading Capital Opéra Trading Capital (UK branch) Parliasse Tailous Parliagese Antin Parliagese Antin Parliagese Aussin Finance BNPP Fiexi III Deposit Euro Compagine d'Investissement Italians	UK France France France Hong Kong UK France	Full Full Full Full Full Full Full Full	(1)	100.0% 100.0% 100.0% 100.0% 100.0% 100.0% 100.0% 100.0%	100.0% 100.0% 100.0% 100.0% 100.0% 100.0% 100.0%	\$4	Ful (Ful Ful Ful Ful Ful Ful Ful Ful Ful Ful	100.0% 100.0% 100.0% 100.0% 100.0% 100.0% 100.0% 100.0%	100.0% 100.0% 100.0% 100.0% 100.0% 100.0% 100.0%	E2 E2
BMPP Arbitrage BMPP Arbitrage (UK branch) Esomet Laffee Participation 22 (Opéra Trading Capabl (Hong Kong branch) Opéra Trading Capabl (Hong Kong branch) Opéra Trading Capabl (UK branch) Partiesae Tarbour Participation 3 SMC Verner Investesaemens Structure Gentities Anni Participation 8 Alargasis Austin France BMPP Flexi III Deposit Euro Compagner of Investesement (Balens Compagner of Investesement (Balens Compagner of Investesement (Balens	UK France France France France UK France	Full Full Full Full Full Full Full Full	(1)	100.0% 100.0% 100.0% 100.0% 100.0% 100.0% 100.0% 100.0%	100.0% 100.0% 100.0% 100.0% 100.0% 100.0% 100.0%	\$4	Full (Full Full Full Full Full Full Full	100.0% 100.0% 100.0% 100.0% 100.0% 100.0% 100.0% 100.0%	100.0% 100.0% 100.0% 100.0% 100.0% 100.0% 100.0%	E2 E2
BNPP Arbitrage BNPP Arbitrage (KK branch) Esconet Laffee Participation 22 Opéra Trading Capital Opéra Trading Capital (Hong Kong branch) Opéra Trading Capital (Hong Kong branch) Pariliasse Talbout Parkipation 3 SNC Verser Investissements Structured Entitles Antin Participation 8 Alargatis Austin France BNPP Faxil III Deposit Euro Compagnie of Investissement (before Compagnie of Investiss	UK France France Hong Kong UK France Hong Kong UK France	Full Full Full Full Full Full Full Full	(1)	100.0% 100.0% 100.0% 100.0% 100.0% 100.0% 100.0% 100.0%	100.0% 100.0% 100.0% 100.0% 100.0% 100.0% 100.0%	\$4	Full ( Full Full Full Full Full Full Full Full	100.0% 100.0% 100.0% 100.0% 100.0% 100.0% 100.0% 100.0%	100.0% 100.0% 100.0% 100.0% 100.0% 100.0% 100.0%	E2 E2
BNPP Arbitrage BNPP Arbitrage (UK branch) Escentel Laffer Participation 22 Opéra Trading Capital Opéra Trading Capital (Hong Kong branch) Opéra Trading Capital (Hong Kong branch) Opéra Trading Capital (UK branch) Parliasse Taibout Participation 3 SNC Venner Investsements Intructured Entities Antin Participation 3 Augusta Austin Finance BNPP Fizer III Deposit Euro Compagnier d'Investsement Italiens Compagnier d'Investsement Italiens Compagnier d'Investsement (Opéra Financhier Paris Haussmann	UK France France France Hong Kong UK France	Full Full Full Full Full Full Full Full	(1)	100.0% 100.0% 100.0% 100.0% 100.0% 100.0% 100.0% 100.0%	100.0% 100.0% 100.0% 100.0% 100.0% 100.0% 100.0%	\$4	Ful (Ful Ful Ful Ful Ful Ful Ful Ful Ful Ful	100.0% 100.0% 100.0% 100.0% 100.0% 100.0% 100.0% 100.0%	100.0% 100.0% 100.0% 100.0% 100.0% 100.0% 100.0%	E2 E2
BMPP Arbitrage (UK branch) Esmort Laffee Participation 22 Opéra Trading Capital Opéra Trading Capital Opéra Trading Capital (Hong Kong branch) Opéra Trading Capital (Hong Kong branch) Opéra Trading Capital (UK branch) Parlisase Tarboul Participation SNO Verser Investissaments Structured Entities Anth Participation SNO Auth Participation SNO Author Participation SNO Compagned (Theosephero) Compagned (Theosepheron) Financher Paris Haussmann Financher Paris Haussmann Financher Paris Haussmann Financher Paris Haussmann	UK France France France Hong Kong UK France	Full Full Full Full Full Full Full Full	(1)	100.0% 100.0% 100.0% 100.0% 100.0% 100.0% 100.0% 100.0%	100.0% 100.0% 100.0% 100.0% 100.0% 100.0% 100.0%	\$4	Full (Full Full Full Full Full Full Full	100.0% 100.0% 100.0% 100.0% 100.0% 100.0% 100.0% 100.0%	100.0% 100.0% 100.0% 100.0% 100.0% 100.0% 100.0%	E2 E2
BNPP Arbitrage BNPP Arbitrage (UK branch) Escentel Laffer Participation 22 Opéra Trading Capital Opéra Trading Capital (Hong Kong branch) Opéra Trading Capital (Hong Kong branch) Opéra Trading Capital (UK branch) Parliasse Taibout Participation 3 SNC Venner Investsements Intructured Entities Antin Participation 3 Augusta Austin Finance BNPP Fizer III Deposit Euro Compagnier d'Investsement Italiens Compagnier d'Investsement Italiens Compagnier d'Investsement (Opéra Financhier Paris Haussmann	UK France France France Hong Kong UK France	Full Full Full Full Full Full Full Full	(1)	100.0% 100.0% 100.0% 100.0% 100.0% 100.0% 100.0% 100.0%	100.0% 100.0% 100.0% 100.0% 100.0% 100.0% 100.0%	\$4	Ful (Ful Ful Ful Ful Ful Ful Ful Ful Ful Ful	100.0% 100.0% 100.0% 100.0% 100.0% 100.0% 100.0% 100.0%	100.0% 100.0% 100.0% 100.0% 100.0% 100.0% 100.0%	E2 E2
BMPP Arbitrage (UK branch) Esmort Laffee Participation 22 Opéra Trading Capital Opéra Trading Capital Opéra Trading Capital (Hong Kong branch) Opéra Trading Capital (Hong Kong branch) Opéra Trading Capital (UK branch) Parlisase Tarboul Participation SNO Verser Investissaments Structured Entities Anth Participation SNO Auth Participation SNO Author Participation SNO Compagned (Theosephero) Compagned (Theosepheron) Financher Paris Haussmann Financher Paris Haussmann Financher Paris Haussmann Financher Paris Haussmann	UK France France France Hong Kong UK France	Full Full Full Full Full Full Full Full	(1)	100.0% 100.0% 100.0% 100.0% 100.0% 100.0% 100.0% 100.0%	100.0% 100.0% 100.0% 100.0% 100.0% 100.0% 100.0%	S4	Full (Full Full Full Full Full Full Full	100.0% 100.0% 100.0% 100.0% 100.0% 100.0% 100.0% 100.0%	100.0% 100.0% 100.0% 100.0% 100.0% 100.0% 100.0%	E2 E2
BMPP Arbitrage BMPP Arbitrage (UK branch) Exomet Laffee Participation 22 Opéra Trading Capale (Jong Kong branch) Opéra Trading Capale (Hong Kong branch) Opéra Trading Capale (Hong Kong branch) Opéra Trading Capale (UK branch) Parilease Talboul Participation 3 SNC Verner Investissements Structure Entities Anni Participation 8 Aller Barry Aller Barry Bar	UK France France France France Hong Kong UK France	Full Full Full Full Full Full Full Full	(1)	100.0% 100.0% 100.0% 100.0% 100.0% 100.0% 100.0% 100.0%	100.0% 100.0% 100.0% 100.0% 100.0% 100.0% 100.0%	\$4	Full Full Full Full Full Full Full Full	100.0% 100.0% 100.0% 100.0% 100.0% 100.0% 100.0% 100.0%	100.0% 100.0% 100.0% 100.0% 100.0% 100.0% 100.0%	E2 E2
BNPP Arbitrage BNPP Arbitrage (KK branch) Esconet Laffter Participation 22 Opéra Trading Capital Opéra Trading Capital (Hong Kong branch) Opéra Trading Capital (Hong Kong branch) Opéra Trading Capital (Hong Kong branch) Parilisase Tabout Participation 3 SNC Verner Investissements Structured Entities Anni Participation 8 Alargasia Ausian France BNPP Fixed III Deposit Euro Compagnie of Investissement Utilisers Compagnie of Investissement Utilisers Financière des Italies Financière des Italies Financière des Italies Financière Participations Midderrande Opfichamps Participations Opéra	UK France France Hong Kong UK France	Full Full Full Full Full Full Full Full	(1)	100.0% 100.0% 100.0% 100.0% 100.0% 100.0% 100.0% 100.0%	100.0% 100.0% 100.0% 100.0% 100.0% 100.0% 100.0%	S4	Full (Full Full Full Full Full Full Full	100.0% 100.0% 100.0% 100.0% 100.0% 100.0% 100.0% 100.0%	100.0% 100.0% 100.0% 100.0% 100.0% 100.0% 100.0%	E2 E2
BMPP Arbitrage BMPP Arbitrage (UK branch) Esomet Laffee Participation 22 Cepter Trading Capabl (Hong Kong branch) Opéra Trading Capabl (Hong Kong branch) Opéra Trading Capabl (UK branch) Partiesas Tarbout Participation 3 SMC Vermer Investissaments Structure Entitises Anni Participation 8 Alargatis Austin Francine BMPP Flexi III Deposit Euro Compagine (Tinvestissement Defera	UK France France Hong Kong UK France	Full Full Full Full Full Full Full Full	(1)	100.0% 100.0% 100.0% 100.0% 100.0% 100.0% 100.0% 100.0% 	100.0% 100.0% 100.0% 100.0% 100.0% 100.0% 50.0%	S4	Full (Full Full Full Full Full Full Full	1) 100.0% 100.0% 100.0% 100.0% 100.0% 100.0% 100.0% 100.0% 40.0%	100.0% 100.0% 100.0% 100.0% 100.0% 100.0% 100.0% 50.0%	E2 E2
BNPP Arbitrage (KK branch) Esconet Laffee Participation 22 Opéra Trading Capital Opéra Trading Capital (Hong Kong branch) Opéra Trading Capital (Hong Kong branch) Opéra Trading Capital (Hong Kong branch) Parliesse Tablout Parliesses Tablout Parliesses Tablout Parliesses Tablout Parliesses Structured Entities Antin Parliepation 3 SNC Verenc Investissements Structured Entities Antin Parliepation 8 Alargists Ausin Finance Entities Compagine of Investissement Opéra Financière d'osit billiers Compagine of Investissement Opéra Financière d'osit billiers Financière Tablout Middiarranda Optichamps Parliepation Opéra Vibre European countrities Alpha Murcia Holding BV	UK France	Full Full Full Full Full Full Full Full	(1)	100.0% 100.0% 100.0% 100.0% 100.0% 100.0% 100.0% 100.0% 100.0% 100.0% 100.0% 100.0% 100.0% 100.0% 100.0%	100.0% 100.0% 100.0% 100.0% 100.0% 100.0% 100.0% 100.0% 	\$4	Full (Full Full Full Full Full Full Full	1) 100.0% 100.0% 100.0% 100.0% 100.0% 100.0% 100.0% 100.0% 40.0%	100.0% 100.0% 100.0% 100.0% 100.0% 100.0% 100.0% 50.0%	E2 E2
BNPP Arbitrage BNPP Arbitrage (UK branch) Escent Laffte Participation 22 Opries Trading Capital Opera Trading Capital (UK branch) Partiages Partiages Tabout Participation 3 SNC Verser Invasion 3 SNC Verser Invasion 5 SNC Verser Invasion 5 SNC Verser Invasionation 6 Allergate BNP Flack III III Deposit Luro Compagnie (Investissement Italiens Compagnie (Investissement Pariandere Modellerande Ophichamps Participations Opera Dither European countries Alpha Murcal Holding BV BNP PUK Holding III III	UK France France Hong Kong UK France	Full Full Full Full Full Full Full Full	(1)	100.0% 100.0% 100.0% 100.0% 100.0% 100.0% 100.0% 100.0% 100.0%	100.0% 100.0% 100.0% 100.0% 100.0% 100.0% 50.0%	\$4	Full Full Full Full Full Full Full Full	100.0% 10	100.0% 100.0% 100.0% 100.0% 100.0% 100.0% 100.0% 50.0%	E2 E2
BMPP Arbitrage (UK branch) Exmoet Laffee Participation 22 Copiera Trading Capital Opéra Trading Capital Opéra Trading Capital (Hong Kong branch) Opéra Trading Capital (UK branch) Partiesse Tablout Participation SNC verser Investissements Structured Entities Anni Participation SNC Verser Investissements Structured Entities Anni Participation 8 Altergatis Aussin Finance BMPP Fixel III Deposit Euro Compagnie of Investissement Opéra Financière Taibout Mediterranéa Opchamps Participations Opéra Derber European countries Alpha Murcia Holding BV BMP Put Holding III BMP III BMP III HOLDING III BMP IIII BMP I	UK France	Full Full Full Full Full Full Full Full	(1)	100.0% 100.0% 100.0% 100.0% 100.0% 100.0% 100.0% 40.0%	100.0% 100.0% 100.0% 100.0% 100.0% 100.0% 100.0% 50.0%	\$4	Full (Full Full Full Full Full Full Full	100.0% 100.0% 100.0% 100.0% 100.0% 100.0% 100.0% 100.0% 40.0%	100.0% 100.0% 100.0% 100.0% 100.0% 100.0% 100.0% 100.0% 50.0%	E2 E2
BNPP Arbitrage (KK branch) Escreet Lafter Participation 22 Opéra Trading Capital (Hong Kong branch) Pariliasse Tabout Parlicipation 3 SNC Verner Investissements Structured Entities Anni Parlicipation 8 Alargiafs Ausian France BNPP Faxial III Deposit Euro Compagnie d'Investissement (before Financhier des Italiassement Financhier General (Hong Bir Banchier G	UK France	Full Full Full Full Full Full Full Full	(1)	100.0% 100.0% 100.0% 100.0% 100.0% 100.0% 100.0% 100.0% 100.0% 100.0% 100.0% 100.0% 100.0% 100.0% 100.0%	100.0% 100.0% 100.0% 100.0% 100.0% 100.0% 50.0%	\$4	Full (Full Full Full Full Full Full Full	100.0% 100.0% 100.0% 100.0% 100.0% 100.0% 100.0% 100.0% 40.0% 100.0% 100.0% 100.0% 100.0% 100.0% 100.0%	100.0% 100.0% 100.0% 100.0% 100.0% 100.0% 100.0% 50.0%	E2 E2
BMPP Arbitrage  BMPP Arbitrage (UK branch)  Exomet  Laffee Participation 22  Opéra Traiding Capali (Hong Kong branch)  Opéra Traiding Capali (Hong Kong branch)  Opéra Traiding Capali (Hong Kong branch)  Opéra Traiding Capali (UK branch)  Particase  Talbout Participation 3 SNC  Verner Investseaments  Structured Entities  Anth Participation 8 Augusts  Augusts  Augusts  Augusts  Augusts  Augusts  Compagine (Tinvestseament) (Brien  Compagine (Tinvestseament) (Brien  Financher Partis Haussman  Financher Partis Haussman  Financher Partis Haussman  Financher Argusts  Opticharps  Participations Opéra  Thibre European countries  Alpha Murica Holding BV  BMP PUK Holding Ltd  BNPP Arbitrage Issuance BV	UK France	Full Full Full Full Full Full Full Full	(1)	100.0% 100.0% 100.0% 100.0% 100.0% 100.0% 100.0% 40.0%	100.0% 100.0% 100.0% 100.0% 100.0% 100.0% 100.0% 50.0%	S4	Full (Full Full Full Full Full Full Full	100.0% 100.0% 100.0% 100.0% 100.0% 100.0% 100.0% 100.0% 100.0% 100.0% 100.0% 100.0% 100.0% 100.0% 100.0% 100.0% 100.0% 100.0%	100.0% 100.0% 100.0% 100.0% 100.0% 100.0% 100.0% 50.0%	E2 E2
BNPP Arbitrage (KK branch) Escreet Lafter Participation 22 Opéra Trading Capital (Hong Kong branch) Pariliasse Tabout Parlicipation 3 SNC Verner Investissements Structured Entities Anni Parlicipation 8 Alargiafs Ausian France BNPP Faxial III Deposit Euro Compagnie d'Investissement (before Financhier des Italiassement Financhier General (Hong Bir Banchier G	UK France	Full Full Full Full Full Full Full Full	(1)	100.0% 100.0% 100.0% 100.0% 100.0% 100.0% 100.0% 100.0% 100.0% 100.0% 100.0% 100.0% 100.0% 100.0% 100.0%	100.0% 100.0% 100.0% 100.0% 100.0% 100.0% 50.0%	\$4	Full (Full Full Full Full Full Full Full	100.0% 100.0% 100.0% 100.0% 100.0% 100.0% 100.0% 100.0% 40.0% 100.0% 100.0% 100.0% 100.0% 100.0% 100.0%	100.0% 100.0% 100.0% 100.0% 100.0% 100.0% 100.0% 50.0%	E2 E2
BMPP Arbitrage  BMPP Arbitrage (UK branch)  Esomet  Laffee Participation 22  Opéra Trading Capale (Hong Kong branch)  Opéra Trading Capale (Hong Kong branch)  Opéra Trading Capale (UK branch)  Particeas  Tarbout Participation 3 SMC  Vermer Investissemens  Structure Entities  Anni Participation 3 AMP  Aurgasis  Ausgasis  Ausgasis  Ausgasis  Ausgasis  Ausgasis  Ausgasis  Aurgasis  Ausgasis  BMPP Flexi III Deposit Euro  Compagine (Trivestissement) Epidem  Financhier Partis Haussrann  Financhier Partis Haussrann  Financhier Tarbout  Midderranchia  Optichamps  Participations Opéra  There European countries  Apha Murcia Hoding BV  BMPP PUK Hoding LH  BMPP Berksisch and Handel Grober (ES)  BMPP Commodity Futures LH  BMPP Commodity Futures LH  BMPP Freinstein- und Handel Grober (Es)  BMPP Commodity Futures LH  BMPP Freinstein- und Handel Grobpet (Es)  BMPP Commodity Futures LH  BMPP Presission- und Handel Grobpet (Es)  BMPP Commodity Futures LH  BMPP Presisson- und Handel Groppet (Es)  BMPP Commodity Futures LH  BMPP Berksisch- und Handel Groppet (Es)  BMPP Commodity Futures LH  BMPP Berksisch- und Handel Groppet (Es)  BMPP Commodity Futures LH  BMPP Berksisch- und Handel Groppet (Es)  BMPP Erission- und Handel Groppet (Es)  BMPP Berksisch (Es)  BMPP Erission- und Handel Groppet (Es)  BMPP Berksisch (Es)  BMPP Erission- und Handel Groppet (Es)  BMPP Er	UK France	Full Full Full Full Full Full Full Full	(1)	100.0% 100.0% 100.0% 100.0% 100.0% 100.0% 100.0% 40.0%	100.0% 100.0% 100.0% 100.0% 100.0% 100.0% 100.0% 50.0%	\$4	Full (Full Full Full Full Full Full Full	100.0% 100.0% 100.0% 100.0% 100.0% 100.0% 100.0% 100.0% 100.0% 100.0% 100.0% 100.0% 100.0% 100.0% 100.0% 100.0% 100.0% 100.0%	100.0% 100.0% 100.0% 100.0% 100.0% 100.0% 100.0% 100.0% 100.0% 100.0% 100.0% 100.0% 100.0% 100.0% 100.0%	E2 E2
BMPP Arbitrage (UK branch) Escreet Lafflee Participation 22 Copylera Trading Capital Opera Trading Capital Tablouf Participation SNC Verner Investseaments Traticuter de Britishes Anth Participation SNC Verner Investseaments Tentuctured Entities Anth Participation SNC Ausin Finance BMPP Fiscil III Depose Euro Compagne of Investsement Opera Financibre des tituliens Compagne of Investsement Opera Financibre des tituliens Financibre des tituliens Financibre des tituliens Operations Operations Mediterrande Opchdamps Participations Operation Wither European countries Alpha Murcas Holding BV BMP BMP Holding LU BMPP PC Moding IV BMP PB Residend Unimited Company (Ex- BMPP Emission—und Handel GmbH BMPP Emission—und Handel GmbH BMPP Emission—und Handel GmbH BMPP Peristen)	UK France	Full Full Full Full Full Full Full Full	(1)	100.0% 100.0% 100.0% 100.0% 100.0% 100.0% 100.0% 100.0% 100.0% 100.0% 100.0% 100.0% 100.0% 100.0% 100.0% 100.0% 100.0% 100.0% 100.0%	100.0% 100.0% 100.0% 100.0% 100.0% 100.0% 100.0% 100.0% 100.0% 100.0% 100.0% 100.0% 100.0% 100.0%	\$4	Full (Full Full Full Full Full Full Full	100.0% 100.0%	100.0% 100.0% 100.0% 100.0% 100.0% 100.0% 100.0% 50.0%	E2 E2
BNPP Arbitrage BNPP Arbitrage (UK branch) Excent Laftler Participation 22 Laftler Participation 22 Copter Trading Capital (Hong Kong branch) Opéra Trading Capital (Hong Kong branch) Opéra Trading Capital (Hong Kong branch) Parliesase Tarbout Participation 3 SNC Vermer Investissements Structured Entitles Antin Participation 3 Allergatis BNPP Fattler (Branch Branch	UK France	Full Full Full Full Full Full Full Full	(1)	100.0% 100.0% 100.0% 100.0% 100.0% 100.0% 100.0% 100.0% 100.0% 100.0% 100.0% 100.0% 100.0% 100.0% 100.0% 100.0%	100.0% 100.0% 100.0% 100.0% 100.0% 100.0% 100.0% 100.0% 100.0% 100.0% 100.0% 100.0% 100.0% 100.0% 100.0% 100.0%	\$4	Full (Full Full Full Full Full Full Full	100.0% 100.0% 100.0% 100.0% 100.0% 100.0% 100.0% 100.0% 100.0% 100.0% 100.0% 100.0% 100.0% 100.0% 100.0% 100.0% 100.0%	100.0% 100.0% 100.0% 100.0% 100.0% 100.0% 100.0% 50.0%	E2 E2
BMPP Arbitrage (UK branch) Esmort Laffee Participation 22 Opéra Trading Capital Opéra Trading Capital Opéra Trading Capital (Morg Kong branch) Opéra Trading Capital (Morg Kong branch) Opéra Trading Capital (WK branch) Parlisase Taibout Parlipation 3 SNC Verser Investissements Structured Entities Arth Participation 5 SNC Verser Investissements Structured Entities Arth Participation 6 Alangais Ausin France BMPP Fissi III Deposit Euro Compagned (Investissement Opéra Financher Tabout Moditarrande Opchalmps Parlicipations Opéra Opération Moditarrande Opchalmps Parlicipations Opéra Differe European countries Alpha Murcai Holding BV BMP Bank JSC BMPP Cermison—out Hardel GmbH BMPP Cermison—out Hardel GmbH BMPP Cermison—out Hardel GmbH BMPP Erieston—out Hardel GmbH BMPP Irefand Ullimited Company (Ex. BMPP)	UK France	Full Full Full Full Full Full Full Full	(1)	100.0% 100.0% 100.0% 100.0% 100.0% 100.0% 100.0% 100.0% 100.0% 100.0% 100.0% 100.0% 100.0% 100.0% 100.0% 100.0% 100.0% 100.0% 100.0%	100.0% 100.0% 100.0% 100.0% 100.0% 100.0% 100.0% 100.0% 100.0% 100.0% 100.0% 100.0% 100.0% 100.0%	S4	Full (Full Full Full Full Full Full Full	100.0% 100.0%	100.0% 10	E2 E2

				nber 2016			31 Decen		
	Country	Method	Voting (%)	Interest (%)	Ref.	Method	Voting (%)	Interest (%)	
BNPP UK Ltd	UK	Full	100.0%	100.0%		Full	100.0%	100.0%	
BNPP Vartry Reinsurance Ltd	Ireland	Equity *	100.0%	100.0%		Equity *	100.0%	100.0%	
FScholen	Belgium	Equity	50.0%	50.0%		Equity	50.0%	50.0%	
GreenStars BNPP	Luxembourg	Equity *	100.0%	100.0%		Equity *	100.0%	100.0%	
Harewood Holdings Ltd	UK	Full	100.0%	100.0%		Full	100.0%	100.0%	
Hime Holding 1 SA	Luxembourg								
Hime Holding 2 SA	Luxembourg								
Hime Holding 3 SA	Luxembourg								
Landspire Ltd	UK	Full	100.0%	100.0%		Full	100.0%	100.0%	
SC Nueva Condo Murcia SL	Spain	Equity *	100.0%	99.9%		Equity *	100.0%	99.9%	
Utexam Logistics Ltd	Ireland	Full	100.0%	100.0%		Full	100.0%	100.0%	
Utexam Solutions Ltd	Ireland	Full	100.0%	100.0%		Full	100.0%	100.0%	
Structured Entities									
54 Lombard Street Investments Ltd	UK								
Alectra Finance PLC	Ireland	Full	-	-		Full	-	-	
Alleray SARL	Luxembourg				S1	Full	-	-	
Aquarius + Investments PLC	Ireland	Full	-	-		Full	-	-	
BNPP International Finance Dublin	Ireland	Full	-	-		Full	-	-	
BNPP Investments N°1 Ltd	UK	Full	-	-		Full	-	-	
BNPP Investments N°2 Ltd	UK	Full	-	-		Full	-	-	
BNPP IP Euro Clo 2015-1 BV	Netherlands								
Boug BV	Netherlands	Full	-	-		Full	-	-	١
Boug BV (UK branch)	UK	Full	-	-		Full	-	-	
Crossen SARL	Luxembourg				S3	Full	-	-	
European Index Assets BV	Netherlands								5
Harewood Financing Ltd	UK				S3	Full	-	-	
Madison Arbor Ltd	Ireland	Full	-	-		Full	-	-	
Matchpoint Finance Public Company Ltd	Ireland	Full	-	-		Full	-	-	
Omega Capital Funding Ltd	Ireland	Full	-	-		Full	-	-	
Omega Capital Investments PLC	Ireland	Full	-	-		Full	-	-	
Royale Neuve I SARL	Luxembourg				S1	Full	-	-	
Scaldis Capital (Ireland) Ltd	Ireland				S3	Full	-	-	
Scaldis Capital Ltd	Jersey	Full	-	-		Full	-	-	
Middle East									
BNPP Investment Company KSA	Saudi Arabia	Equity *	100.0%	100.0%		Equity *	100.0%	100.0%	_
Africa									
BNPP Securities South Africa Holdings PTY Ltd	South Africa	Equity *	60.0%	60.0%		Equity *	60.0%	60.0%	
BNPP Securities South Africa PTY Ltd	South Africa	Equity *	100.0%	60.0%		Equity *	100.0%	60.0%	,
Banco BNPP Brasil SA Banexi Holding Corporation	Brazil USA	Full	100.0%	100.0%		Full	100.0%	100.0%	_
BNPP (Canada) Valeurs Mobilières	Canada	Equity *	100.0%	100.0%		Equity *	100.0%	100.0%	_
BNPP Capital Services Inc	USA	Full	100.0%	100.0%		Full	100.0%	100.0%	
BNPP CC Inc	USA	Full	100.0%	100.0%		Full	100.0%	100.0%	
BNPP Colombia Corporation Financiera SA	Colombia	Equity *	100.0%	100.0%		Equity *	100.0%	100.0%	
BNPP Energy Trading Canada Corp	Canada				S3	Equity *	100.0%	100.0%	
BNPP Energy Trading GP	USA	Full	100.0%	100.0%		Full	100.0%	100.0%	
BNPP Energy Trading Holdings Inc	USA	Full	100.0%	100.0%		Full	100.0%	100.0%	_
BNPP Energy Trading LLC	USA	Full	100.0%	100.0%		Full	100.0%		
								100.0%	_
BNPP FS LLC	USA	Full	100.0%	100.0%		Full	100.0%	100.0%	
BNPP FS LLC BNPP IT Solutions Canada Inc	Canada	Equity *	100.0% 100.0%	100.0%		Equity *	100.0% 100.0%	100.0%	E
BNPP FS LLC BNPP IT Solutions Canada Inc BNPP Leasing Corporation	Canada USA		100.0%		D1	Equity *	100.0% 100.0% 100.0%	100.0% 100.0% 100.0%	- [
BNPP FS LLC BNPP IT Solutions Canada Inc BNPP Leasing Corporation BNPP Mortgage Corp	Canada USA USA	Equity * Equity *	100.0% 100.0% 100.0%	100.0%	D1 S4	Equity * Full Full	100.0% 100.0% 100.0% 100.0%	100.0% 100.0% 100.0% 100.0%	E
BNPP FS LLC BNPP IT Solutions Canada Inc BNPP Leasing Corporation BNPP Mortgage Corp BNPP Mortgage Inc	Canada USA USA USA	Equity * Equity *	100.0% 100.0% 100.0%	100.0% 100.0%		Equity * Ful Ful Ful	100.0% 100.0% 100.0% 100.0% 100.0%	100.0% 100.0% 100.0% 100.0% 100.0%	E
BNPP FS LLC BNPP IT Solutions Canada Inc BNPP Leasing Corporation BNPP Mortgage Corp BNPP Mortgage Corp BNPP North America Inc BNPP Prime Brokerage Inc	Canada USA USA USA USA	Equity * Equity * Full Full	100.0% 100.0% 100.0% 100.0%	100.0% 100.0% 100.0% 100.0%		Equity * Ful Full Full Full	100.0% 100.0% 100.0% 100.0% 100.0%	100.0% 100.0% 100.0% 100.0% 100.0%	E
BNPP FS LLC BNPP IT Solutions Canada Inc BNPP Leasing Corporation BNPP Mortgage Corp BNPP Mort America Inc BNPP Prime Brokerage Inc BNPP PRC Inc	Canada USA USA USA USA USA	Equity * Equity * Full Full Full	100.0% 100.0% 100.0% 100.0% 100.0%	100.0% 100.0% 100.0% 100.0% 100.0%		Equity * Ful Ful Ful Ful Full Full	100.0% 100.0% 100.0% 100.0% 100.0% 100.0%	100.0% 100.0% 100.0% 100.0% 100.0% 100.0%	E
BNPP FS.LLC BNPP Lessing Corporation BNPP Lessing Corporation BNPP Mortgage Corp BNPP Mortgage Corp BNPP Mort America Inc BNPP Prime Brokerage Inc BNPP RC Inc BNPP RC Inc	Canada USA USA USA USA USA USA USA	Equity * Equity * Full Full Full Full	100.0% 100.0% 100.0% 100.0% 100.0% 100.0% 100.0%	100.0% 100.0% 100.0% 100.0% 100.0% 100.0%		Equity * Ful Ful Ful Ful Ful Ful Full Full	100.0% 100.0% 100.0% 100.0% 100.0% 100.0% 100.0%	100.0% 100.0% 100.0% 100.0% 100.0% 100.0% 100.0%	E
BNPP FS LLC BNPP IT Solutions Canada Inc BNPP Leasing Corporation BNPP Mortgage Corp BNPP North America Inc BNPP North America Inc BNPP RCC Inc BNPP SCC Inc BNPP Scc Inc BNPP SCC Inc BNPP SCA Inc (Ex- Parabas North America Inc)	Canada USA USA USA USA USA USA USA	Equity * Equity * Full Full Full Full Full	100.0% 100.0% 100.0% 100.0% 100.0% 100.0% 100.0%	100.0% 100.0% 100.0% 100.0% 100.0% 100.0% 100.0%		Equity * Ful	100.0% 100.0% 100.0% 100.0% 100.0% 100.0% 100.0% 100.0%	100.0% 100.0% 100.0% 100.0% 100.0% 100.0% 100.0% 100.0% 100.0%	E
BINPP RS LLC BINPP I solutions Canada Inc BINPP Leasing Corporation BINPP Mortgage Corp BINPP Mort America Inc BINPP Brothering Inc BINPP BCC Inc BINPP SECURIES COrp BINPP LOSA Inc (Ex- Parabas North America Inc) Corporation BINPP Canada (Ex- BINPP Canada)	Canada USA	Equity * Equity * Full Full Full Full	100.0% 100.0% 100.0% 100.0% 100.0% 100.0% 100.0%	100.0% 100.0% 100.0% 100.0% 100.0% 100.0%		Equity * Ful Ful Ful Ful Ful Ful Full Full	100.0% 100.0% 100.0% 100.0% 100.0% 100.0% 100.0%	100.0% 100.0% 100.0% 100.0% 100.0% 100.0% 100.0%	
BNPP FS.LLC BNPP I Solutions Canada Inc BNPP Lessing Corporation BNPP Mortgage Corp BNPP Mortgage Corp BNPP North America Inc BNPP Prime Brokerage Inc BNPP PRC Inc BNPP Securities Corp BNPP Securities Corp BNPP Securities Corp BNPP Securities Corp BNPP Canada (Ex- BNPP Canada) Cronos Holding Company Ltd	Canada USA	Equity * Equity * Full Full Full Full Full	100.0% 100.0% 100.0% 100.0% 100.0% 100.0% 100.0%	100.0% 100.0% 100.0% 100.0% 100.0% 100.0% 100.0%	S4	Equity * Ful	100.0% 100.0% 100.0% 100.0% 100.0% 100.0% 100.0% 100.0%	100.0% 100.0% 100.0% 100.0% 100.0% 100.0% 100.0% 100.0% 100.0% 100.0%	
BINPP FS LLC BINPP I Ladions Canada Inc BINPP Leasing Corporation BINPP Mortgage Corp BINPP Mortgage Corp BINPP Mort America Inc BINPP Post America Inc BINPP Brown Freica Inc BINPP Brown Brown Brown BINPP BC Inc BINPP BC Inc BINPP BC Inc BINPP BC Inc BINPP LOS Inc (Ex- Pathas North America Inc) Corporation BINPP Canada (Ex- BINPP Canada) Corons Holding Company Ltd	Canada USA	Equity * Equity * Full Full Full Full Full	100.0% 100.0% 100.0% 100.0% 100.0% 100.0% 100.0%	100.0% 100.0% 100.0% 100.0% 100.0% 100.0% 100.0%	\$4 \$1	Equity * Ful	100.0% 100.0% 100.0% 100.0% 100.0% 100.0% 100.0% 100.0% 100.0%	100.0% 100.0% 100.0% 100.0% 100.0% 100.0% 100.0% 100.0% 100.0%	
BNPP FS LLC BNPP I Solutions Canada Inc BNPP Leasing Corporation BNPP Mortgage Corp BNPP Mortgage Corp BNPP Mort America Inc BNPP Prime Brokerage Inc BNPP PC Inc BNPP ECC Inc BNPP Securities Corp BNPP LSA Inc (Ex- Partibas North America Inc) Corporation BNPP Canada (Ex- BNPP Canada) Cronse Holding Company Ltd FB Transportation Capital LLC FOR Security LLC	Canada USA	Equity * Equity * Full Full Full Full Full Full Full	100.0% 100.0% 100.0% 100.0% 100.0% 100.0% 100.0% 100.0% 100.0%	100.0% 100.0% 100.0% 100.0% 100.0% 100.0% 100.0%	S4	Equity * Ful	100.0% 100.0% 100.0% 100.0% 100.0% 100.0% 100.0% 100.0% 100.0%	100.0% 100.0% 100.0% 100.0% 100.0% 100.0% 100.0% 100.0% 100.0% 100.0% 99.9%	
BINPP RS LLC BINPP I Solutions Canada Inc BINPP I Lessing Corporation BINPP Mortgage Corp BINPP North America Inc BINPP Prime Brokerage Inc BINPP PROC Inc BINPP BRCC Inc BINPP BCC Inc BINPP BCC Inc BINPP Securities Corp BINPP USA Inc (Ex- Paribas North America Inc) Corporation BINPP Canada (Ex- BINPP Canada) Cronos Holding Company Ltd FB Transportation Capital LLC Frorts Funding LLC French American Banking Corporation	Canada USA	Equity * Equity * Full Full Full Full Full Full Full Ful	100.0% 100.0% 100.0% 100.0% 100.0% 100.0% 100.0% 100.0%	100.0% 100.0% 100.0% 100.0% 100.0% 100.0% 100.0%	\$4 \$1	Equity * Full Full Full Full Full Full Full Ful	100.0% 100.0% 100.0% 100.0% 100.0% 100.0% 100.0% 100.0% 100.0% 100.0% 100.0%	100.0% 100.0% 100.0% 100.0% 100.0% 100.0% 100.0% 100.0% 100.0% 100.0% 99.9% 99.9%	
BINPP RS LLC BINPP Lessing Corporation BINPP Lessing Corporation BINPP Mortgage Corp BINPP Mortgage Corp BINPP Mort America Inc BINPP Securities Corp BINPP Lessing Corp BINPP Canada (Ex- BINPP Canada) Corporation BINPP Canada (Ex- BINPP Canada) Crons Hodding Lorg French American Banking Corporation FSH Hodings Inc	Canada USA	Equity * Equity * Full Full Full Full Full Full Full Ful	100.0% 100.0% 100.0% 100.0% 100.0% 100.0% 100.0% 100.0% 100.0%	100.0% 100.0% 100.0% 100.0% 100.0% 100.0% 100.0% 100.0%	\$4 \$1	Equity * Ful	100.0% 100.0% 100.0% 100.0% 100.0% 100.0% 100.0% 100.0% 100.0% 100.0% 100.0% 100.0%	100.0% 100.0% 100.0% 100.0% 100.0% 100.0% 100.0% 100.0% 100.0% 99.9% 99.9% 100.0%	
BINPP FS.LLC BINPP I Solutions Canada Inc BINPP Lessing Corporation BINPP Mortgage Corp BINPP Mortgage Corp BINPP North america Inc BINPP Prime Brokerage Inc BINPP RCC Inc BINPP Securities Corp BINPP Securities North America Inc Corporation BINPP Canada (Ex- BINPP Canada) Corporation BINPP Canada (Ex- BINPP Canada) FB Transportation Capital LLC French American Banking Corporation FSI Holdings Inc Via North America Inc	Canada USA	Equity * Equity * Full Full Full Full Full Full Full Ful	100.0% 100.0% 100.0% 100.0% 100.0% 100.0% 100.0% 100.0%	100.0% 100.0% 100.0% 100.0% 100.0% 100.0% 100.0%	\$4 \$1	Equity * Full Full Full Full Full Full Full Ful	100.0% 100.0% 100.0% 100.0% 100.0% 100.0% 100.0% 100.0% 100.0% 100.0% 100.0%	100.0% 100.0% 100.0% 100.0% 100.0% 100.0% 100.0% 100.0% 100.0% 100.0% 99.9% 99.9%	
BINPP FS LLC BINPP I Caudions Canada Inc BINPP Leasing Corporation BINPP Mortgage Corp BINPP Mortgage Corp BINPP Mort America Inc BINPP North America Inc BINPP PS HOR THE CORP BINPP RCD Inc BINPP BCD Inc BINPP BCD Inc BINPP BCD Inc BINPP BCD Inc Corporation BINPP Canada (Ex- BINPP Canada) Corons Holding Company Ltd FP Transportation Capible LLC Fords Funding LLC Fords Funding LLC Fords Holding Sine Vis North America Inc Structured Entities	Canada USA	Equity * Equity * Full Full Full Full Full Full Full Ful	100.0% 100.0% 100.0% 100.0% 100.0% 100.0% 100.0% 100.0% 100.0%	100.0% 100.0% 100.0% 100.0% 100.0% 100.0% 100.0% 100.0%	\$4 \$1	Equity * Ful	100.0% 100.0% 100.0% 100.0% 100.0% 100.0% 100.0% 100.0% 100.0% 100.0% 100.0% 100.0%	100.0% 100.0% 100.0% 100.0% 100.0% 100.0% 100.0% 100.0% 100.0% 99.9% 99.9% 100.0%	
BNPP FS LLC BNPP I Solutions Canada Inc BNPP I Solutions Canada Inc BNPP I Solutions Corporation BNPP Mortgage Corp BNPP Nort America Inc BNPP Post There is a solution of the	Canada USA	Equity * Equity * Full Full Full Full Full Full Full Ful	100.0% 100.0% 100.0% 100.0% 100.0% 100.0% 100.0% 100.0% 100.0%	100.0% 100.0% 100.0% 100.0% 100.0% 100.0% 100.0% 100.0% 100.0%	\$4 \$1	Equity * Ful	100.0% 100.0% 100.0% 100.0% 100.0% 100.0% 100.0% 100.0% 100.0% 100.0% 100.0% 100.0%	100.0% 100.0% 100.0% 100.0% 100.0% 100.0% 100.0% 100.0% 100.0% 100.0% 99.9% 99.9% 100.0%	
BINPP RS LLC BINPP Leasing Corporation BINPP Leasing Corporation BINPP Mortgage Corp BINPP Mortgage Corp BINPP Mortgage Corp BINPP Mortgage Corp BINPP Mortgage Inc BINPP Securities Corp BINPP LOSA Inc (Ex- Paribas North America Inc) Corporation BINPP Canada (Ex- BINPP Canada) Corporation BINPP Canada (Ex- BINPP Canada) Corporation BINPP Canada (Ex- BINPP Canada) Corporation BINP Canada (Ex- BINPP Canada) BINPP Finance Inc	Canada USA	Equity * Equity * Full Full Full Full Full Full Full Ful	100.0% 100.0% 100.0% 100.0% 100.0% 100.0% 100.0% 100.0% 100.0%	100.0% 100.0% 100.0% 100.0% 100.0% 100.0% 100.0% 100.0%	\$4 \$1	Equity * Ful	100.0% 100.0% 100.0% 100.0% 100.0% 100.0% 100.0% 100.0% 100.0% 100.0% 100.0% 100.0%	100.0% 100.0% 100.0% 100.0% 100.0% 100.0% 100.0% 100.0% 100.0% 99.9% 99.9% 100.0%	
BINPP FS LLC BINPP I Lacidions Canada Inc BINPP Leasing Corporation BINPP Mortgage Corp BINPP Mortgage Corp BINPP Mortgage Corp BINPP Mort America Inc BINPP Rort America Inc BINPP Rort Inc BINPP BCOL Inc BINPP BCOL Inc BINPP BCOL Inc BINPP BCOL Inc BINPP Canada (Ex- BINPP Canada) Cronos Holding Company Lid Forts Funding LLC BINPP FORD BCOL Inc BI	Canada USA	Equity * Equity * Full Full Full Full Full Full Full Ful	100.0% 100.0% 100.0% 100.0% 100.0% 100.0% 100.0% 100.0% 100.0%	100.0% 100.0% 100.0% 100.0% 100.0% 100.0% 100.0% 100.0% 100.0%	\$4 \$1 \$3	Equity * Ful	100.0% 100.0% 100.0% 100.0% 100.0% 100.0% 100.0% 100.0% 100.0% 100.0% 100.0% 100.0%	100.0% 100.0% 100.0% 100.0% 100.0% 100.0% 100.0% 100.0% 100.0% 100.0% 99.9% 99.9% 100.0%	
BINPP FS LLC BINPP I Solutions Canada Inc BINPP Rottagage Corp BINPP Not America Inc BINPP Prime Brokerage Inc BINPP RCC Inc BINPP Socuratives Corp BINPP LSA Inc (Ex- Parlbas North America Inc) Corporation BINPP Canada (Ex- BNPP Canada) Cronso Holding Company Ltd F9 Transportation Capital LLC Forth Funding LLC Forth Funding LLC French American Banking Corporation FS Holding Inc Vis North American Inc Structured Entities BINPP ECO Brazil Fund Fundo Invest Multimercade BINPP FROD Brazil Fund fundo Invest Multimercado BINPP Proprietario Fundo de Investmento Multimercado BINPP Proprietario Fundo de Investmento Multimercado	Canada USA	Equity * Equity * Full Full Full Full Full Full Full Ful	100.0% 100.0% 100.0% 100.0% 100.0% 100.0% 100.0% 100.0% 100.0%	100.0% 100.0% 100.0% 100.0% 100.0% 100.0% 100.0% 100.0%	\$4 \$1 \$3	Equity * Ful	100.0% 100.0% 100.0% 100.0% 100.0% 100.0% 100.0% 100.0% 100.0% 100.0% 100.0% 100.0%	100.0% 100.0% 100.0% 100.0% 100.0% 100.0% 100.0% 100.0% 100.0% 100.0% 100.0%	
BINPP FS LLC BINPP I Lacidions Canada Inc BINPP Leasing Corporation BINPP Mortgage Corp BINPP Mortgage Corp BINPP Mortgage Corp BINPP Mort America Inc BINPP Mort America Inc BINPP Scharies Corp BINPP USA Inc (Ex. Paribas North America Inc) Corporation BINPP Canada (Ex. BINPP Canada) Cronso Holding Company Ltd FP Transportation Capital LLC Fords Funding LLC Fords Funding LLC Fords Funding LLC French America Inc Via North America Inc BINPP COD Bast Fund Fundo Invest Multimercade BINPP Finance Inc BINPP FOR Design Fund Sundo Invest Multimercade BINPP Finance Inc BINPP PKG Adonis LLC BINPP WG Adonis LLC BINPP WG Roodnis LLC BINPP WG Booden LLC	Canada USA	Equity * Equity * Full Full Full Full Full Full Full Ful	100.0% 100.0% 100.0% 100.0% 100.0% 100.0% 100.0% 100.0% 100.0%	100.0% 100.0% 100.0% 100.0% 100.0% 100.0% 100.0% 100.0%	\$4 \$1 \$3	Equity * Full Full Full Full Full Full Full Ful	100.0% 100.0% 100.0% 100.0% 100.0% 100.0% 100.0% 100.0% 100.0% 100.0% 100.0% 100.0%	100.0% 100.0% 100.0% 100.0% 100.0% 100.0% 100.0% 100.0% 100.0% 100.0% 100.0%	
BINPP RS LLC BINPP Lessing Corporation BINPP Lessing Corporation BINPP Mortgage Corp BINPP Mortgage Corp BINPP Mortgage Corp BINPP Mortgage Corp BINPP Mortgage Inc BINPP RCI Inc BINPP Securities Corp BINPP LOSA Inc (Ex- Parabas North America Inc) Corporation BINPP Canada (Ex- BINPP Canada) For Francia Capibil LLC Forber Funding LLC French American Banking Corporation FSI Holdings Inc BINPP CD Brazil Fund Fundo Invest Multimercade BINPP Proprietario Fundo de Investmento Multimercado BINPP Proprietario Fundo de Investmento Multimercado BINPP VPG Broodin LLC BINPP VPG Broodin LLC BINPP VPG Broodin LLC BINPP VPG Broodin LCC	Canada USA	Equity * Equity * Full Full Full Full Full Full Full Ful	100.0% 100.0% 100.0% 100.0% 100.0% 100.0% 100.0% 100.0% 100.0%	100.0% 100.0% 100.0% 100.0% 100.0% 100.0% 100.0% 100.0%	\$4 \$1 \$3	Equity * Full Full Full Full Full Full Full Ful	100.0% 100.0% 100.0% 100.0% 100.0% 100.0% 100.0% 100.0% 100.0% 100.0% 100.0%	100.0% 100.0% 100.0% 100.0% 100.0% 100.0% 100.0% 100.0% 100.0% 100.0% 100.0% 100.0%	
BINPP FS LLC BINPP I Leadings Canada Inc BINPP Leasing Corporation BINPP Mortgage Corp BINPP Mortgage Corp BINPP Mortgage Corp BINPP Mortgage Corp BINPP Mortgage Inc BINPP Mortgage Inc BINPP Brownerica Inc BINPP Bearries Corp BINPP Bearries Corp BINPP Bearries Corp BINPP Los Inc Exp BinP LOS Inc Corporation BINPP Canada (Ex- BINPP Canada) Corons Hoding Company Ltd FP Transportion Capible LLC Forts Funding LLC Forts Funding LLC Forts Funding LLC Forts Funding LLC Firench American Banking Corporation FSI Hodings Inc Vis North America Inc Structured Entities Alamo Funding II linc BINPP EXP DIA Browner BINPP EXP DIA Browner BINPP EXP DIA Browner BINPP LOS BROWNER BINP LOS B	Canada USA	Equity * Equity * Full Full Full Full Full Full Full Full	100.0% 100.0% 100.0% 100.0% 100.0% 100.0% 100.0% 100.0% 100.0%	100.0% 100.0% 100.0% 100.0% 100.0% 100.0% 100.0% 100.0%	\$4 \$1 \$3	Equity * Full Full Full Full Full Full Full Ful	100.0% 100.0% 100.0% 100.0% 100.0% 100.0% 100.0% 100.0% 100.0% 100.0% 100.0% 100.0%	100.0% 100.0% 100.0% 100.0% 100.0% 100.0% 100.0% 100.0% 100.0% 100.0% 100.0% 100.0%	
BINPP RS LLC BINPP Lessing Corporation BINPP Lessing Corporation BINPP Mortgage Corp BINPP Mortgage Corp BINPP Mortgage Corp BINPP Mortgage Corp BINPP Mortgage Inc BINPP RCI Inc BINPP Securities Corp BINPP LOSA Inc (Ex- Parabas North America Inc) Corporation BINPP Canada (Ex- BINPP Canada) For Francia Capibil LLC Forber Funding LLC French American Banking Corporation FSI Holdings Inc BINPP CD Brazil Fund Fundo Invest Multimercade BINPP Proprietario Fundo de Investmento Multimercado BINPP Proprietario Fundo de Investmento Multimercado BINPP VPG Broodin LLC BINPP VPG Broodin LLC BINPP VPG Broodin LLC BINPP VPG Broodin LCC	Canada USA	Equity * Equity * Full Full Full Full Full Full Full Ful	100.0% 100.0% 100.0% 100.0% 100.0% 100.0% 100.0% 100.0%	100.0% 100.0% 100.0% 100.0% 100.0% 100.0% 100.0% 100.0%	\$4 \$1 \$3	Equity * Full Full Full Full Full Full Full Ful	100.0% 100.0% 100.0% 100.0% 100.0% 100.0% 100.0% 100.0% 100.0% 100.0%	100.0% 100.0% 100.0% 100.0% 100.0% 100.0% 100.0% 100.0% 100.0% 100.0% 100.0% 100.0%	
BINPP FS LLC BINPP Leasing Corporation BINPP Leasing Corporation BINPP Mortgage Corp BINPP Mortgage Corp BINPP Mortgage Corp BINPP Mortgage Corp BINPP Mortgage Inc BINPP Roch Americal Inc BINPP Broch Research (E.e. BINPP Canada) Cronss Holding Company Ltd For Farndand (E.e. BINPP Canada) Cronse Holding Company Ltd For Farndand Exp For Transportation Capital LLC For Farnding LLC For Farnding LLC For Farnding LLC For Farnding LLC For Farndand Exp For Mortgage Bind BINP EXP BINP BIND BINP EXP BIND BIND BINP BIND BIND BINP BIND BIND BIND BIND BIND BIND BIND BIND	Canada USA	Equity * Equity * Full Full Full Full Full Full Full Full	100.0% 100.0% 100.0% 100.0% 100.0% 100.0% 100.0% 100.0%	100.0% 100.0% 100.0% 100.0% 100.0% 100.0% 100.0% 100.0%	\$4 \$1 \$3	Equity * Fut	100.0% 100.0% 100.0% 100.0% 100.0% 100.0% 100.0% 100.0% 100.0% 100.0% 100.0%	100.0% 100.0% 100.0% 100.0% 100.0% 100.0% 100.0% 100.0% 100.0% 99.9% 99.9% 99.9%	
BINPP RS LLC BINPP Lessing Corporation BINPP Lessing Corporation BINPP Mortgage Corp BINPP Lessing Corporation BINPP Securities Corp BINPP List Inc (Ex- Parribas North America Inc) Corporation BINPP Canada (Ex- BINPP Canada) Fire Firansportation Capibil LLC Forts Funding II Inc BINPP EXPLORED Brazil Fund Fundo Invest Multimercado BINPP Proprietario Fundo de Investmento Multimercado BINPP WG Brookin LLC BINPP WG Brookin LCC BINPP WG CT Holdings LLC BINPP WG CT Holdings LLC BINPP VG Express LLC (Ex- BINPP VPG Modern Lux Meda LLC) BINPP VPG Express LLC (Ex- BINPP VPG Modern Lux Meda LLC) BINPP VPG Express LLC (Ex- BINPP VPG Modern Lux Meda LLC) BINPP VPG Express LLC (Ex- BINPP VPG Modern Lux Meda LLC)	Canada USA	Equity * Equity * Full Full Full Full Full Full Full Full	100.0% 100.0% 100.0% 100.0% 100.0% 100.0% 100.0% 100.0%	100.0% 100.0% 100.0% 100.0% 100.0% 100.0% 100.0% 100.0% 100.0%	\$4 \$1 \$3	Equity * Fut	100.0% 100.0% 100.0% 100.0% 100.0% 100.0% 100.0% 100.0% 100.0% 100.0% 100.0% 100.0%	100.0% 100.0% 100.0% 100.0% 100.0% 100.0% 100.0% 100.0% 100.0% 100.0% 100.0% 100.0%	\$
BINPP FS LLC BINPP Leasing Corporation BINPP Leasing Corporation BINPP Leasing Corporation BINPP Mortgage Corp BINPP Mortgage Corp BINPP Mortgage Corp BINPP Mortgage Corp BINPP Mortgage Inc BINPP Mortgage Inc BINPP Mortgage Inc BINPP Mortgage Inc BINPP Beautifies Corp BINPP Geautifies Corp BINPP Gearding (Ev. BINPP Canada) Cronos Holding Company Ltd For Is Funding LLC Forts Funding LLC Forts Funding LLC Forts Funding LLC Forts Funding LLC BINPP Mortgage Bind Fundo Invest Multimercade BINPP Finance Inc BINPP MORTGAGE BINPP MORTGA	Canada USA	Equity * Equity * Full Full Full Full Full Full Full Full	100.0% 100.0% 100.0% 100.0% 100.0% 100.0% 100.0% 100.0% 100.0%	100.0% 100.0% 100.0% 100.0% 100.0% 100.0% 100.0% 100.0%	\$4 \$1 \$3	Equity * Ful	100.0% 100.0% 100.0% 100.0% 100.0% 100.0% 100.0% 100.0% 100.0% 100.0%	100.0% 100.0% 100.0% 100.0% 100.0% 100.0% 100.0% 100.0% 100.0% 100.0% 100.0% 100.0%	\$
BINPP FS LLC BINPP Leasing Corporation BINPP Leasing Corporation BINPP Leasing Corporation BINPP Mortgage Corp BINPP Mortgage Corp BINPP Mortgage Corp BINPP Mortgage Corp BINPP Mortgage Inc BINPP Roch Americal Inc BINPP Securities Corp BINPP Los Inc (Ex- Paribas North Americal Inc) Corons Holding Company Lid For E Transportation Capital LLC Forts Funding LLC BINPP Mortgage Inc BINPP With Mort Americal Inc Structured Entities Alamn Funding Il linc BINPP Finance Inc BINPP Proprietario Fundo de Investimento Multimercado BINPP WG Adonis LLC BINPP WG Brookin LLC BINPP WG Brookin LLC BINPP WG CT Hobings LLC BINPP WG Express LLC (Ex- BINPP WG BINPP WG Express LLC BINPP WG Lake Buller LLC	Canada USA	Equity* Full Full Full Full Full Full Full Ful	100.0% 100.0% 100.0% 100.0% 100.0% 100.0% 100.0% 100.0% 100.0%	100.0% 100.0% 100.0% 100.0% 100.0% 100.0% 100.0% 100.0%	\$4 \$1 \$3	Equity* Full Full Full Full Full Full Full Ful	100.0% 100.0% 100.0% 100.0% 100.0% 100.0% 100.0% 100.0% 100.0% 100.0%	100.0% 100.0% 100.0% 100.0% 100.0% 100.0% 100.0% 100.0% 100.0% 100.0% 100.0% 100.0%	\$ \$
BINPP FS LLC BINPP Leasing Corporation BINPP Leasing Corporation BINPP Leasing Corporation BINPP Mortgage Corp BINPP Mortgage Corp BINPP Mortgage Corp BINPP Mortgage Corp BINPP Mortgage Inc BINPP Mortgage Inc BINPP Brownerica Inc BINPP Brownerica Inc BINPP Brownerica Inc Corporation BINPP Canada (Ex- BINPP Canada) Corons Hoding Company Ltd FP Transportation Capibil LC Fords Funding LLC Fords Funding LLC Fords Funding LLC Fords Funding LLC Structured Entities Alaimn Funding II linc BINPP EXP Brownerica Inc Structured Entities Alaimn Funding II linc BINPP EXP Brownerica Inc BINPP WORD Address LLC BINPP WG Browding LLC BINPP WG Browding LLC BINPP WG EDM Hodings LLC BINPP WG Legacy Cabiness LLC	Canada USA	Equity* Equity* Full Full Full Full Full Full Full Ful	100.0% 100.0% 100.0% 100.0% 100.0% 100.0% 100.0% 100.0%	100.0% 100.0% 100.0% 100.0% 100.0% 100.0% 100.0% 100.0% 100.0% 100.0%	\$4 \$1 \$3	Equity - Foll Foll Foll Foll Foll Foll Foll Fo	100.0% 100.0% 100.0% 100.0% 100.0% 100.0% 100.0% 100.0% 100.0% 100.0%	100.0% 100.0% 100.0% 100.0% 100.0% 100.0% 100.0% 100.0% 100.0% 100.0% 100.0% 100.0%	\$
BINPP FS LLC BINPP Leasing Corporation BINPP Leasing Corporation BINPP Leasing Corporation BINPP Mortgage Corp BINPP Mortgage Corp BINPP Mortgage Corp BINPP Mortgage Corp BINPP Mortgage Inc BINPP Roch Americal Inc BINPP Securities Corp BINPP Los Inc (Ex- Paribas North Americal Inc) Corons Holding Company Lid For E Transportation Capital LLC Forts Funding LLC BINPP Mortgage Inc BINPP With Mort Americal Inc Structured Entities Alamn Funding Il linc BINPP Finance Inc BINPP Proprietario Fundo de Investimento Multimercado BINPP WG Adonis LLC BINPP WG Brookin LLC BINPP WG Brookin LLC BINPP WG CT Hobings LLC BINPP WG Express LLC (Ex- BINPP WG BINPP WG Express LLC BINPP WG Lake Buller LLC	Canada USA	Equity* Full Full Full Full Full Full Full Ful	100.0% 100.0% 100.0% 100.0% 100.0% 100.0% 100.0% 100.0% 100.0% 100.0%	100.0% 100.0% 100.0% 100.0% 100.0% 100.0% 100.0% 100.0% 100.0%	\$4 \$1 \$3	Equity* Full Full Full Full Full Full Full Ful	100.0% 100.0% 100.0% 100.0% 100.0% 100.0% 100.0% 100.0% 100.0% 100.0%	100.0% 100.0% 100.0% 100.0% 100.0% 100.0% 100.0% 100.0% 100.0% 100.0% 100.0% 100.0% 100.0%	\$

New entries (E) in the scope of consolidation

E1 Passing qualifying thresholds as defined by the Group (see note 1.b)

E2 Incorporation

E3 Purchase, gain of control or significant influence

Removals (S) from the scope of consolidation

S1 Cessation of activity (dissolution, liquidation...)

E3 Disposal, loss of control or loss of significant influence

S2 Passing qualifying thresholds as defined by the Group (see note 1.b)

E4 Merger, Universal transfer of assets and liabilities

Variance (V) in volting or ownership interest

V1 Additional purchases

V2 Partial disposal

V3 Dilution

V4 Increase in %

Equity \* Controlled but non material enfties consolidated under the equity method as associates

- French subsidiaries whose supervision of prudental requirements is compiled with through the supervision on a consolidated basis of BNP Paribas SA, in with artio 7.1 of Regulation n°575/2013 of the European Parliament and of the Council.

  Insurance entities consolidated under the equity method for prudental purposes.

  Jointy controlled entities under proportional consolidation for prudental purposes.



BMPP VRO FOMC LLC BNPP VPG SBX Holdrings LLC BNPP VPG SBX Holdrings LLC BNPP VPG SBX Model holdings LLC BNPP VPG SBX Model holdings LLC BNPP VPG SBX Model holdings LLC BNPP VPG Titan Outdoor LLC Machine France LLC Scalad Say Bull LLC Scalad Say Bull LLC Sawbrie Flanding Corporation TCG Fund 1 LP Tender Cydon Bond Municipal program VPG SDI Media LLC Blank BNPP Indonesia PT BNPP padic (Austrial) Ltd BNPP Challe (Austrial) Ltd BNPP Challe (Austrial) Ltd BNPP Challe (Base Padic) Ltd BNPP Commodities Trading (Shangha) Co Ltd BNPP Fannaco (Hong Kong) Ltd BNPP Fannaco (Hong Shudons Privab Ltd BNPP Malaysias Berhard BNPP Securities (Fanayoco) Pts Ltd BNPP Securities (Fanayoco) Pts Ltd BNPP Securities (Telayon) C ttd	USA	Equity * Full Equity *	od	Voting (%)	Interest (%)	Ref. S1 E1	Method  Full Full Full Full Full Full	Voting (%)	(%)	S1 S3 S1
BMPP VFG SBX Holdings LLC BMPP VPG SBX Holdings LLC BMPP VPG SBX Model Holdings LLC BMPP VFG Tain Outboot LLC Marc Finance Ltd Cozant Mult Strategies LLC Souther Funding Corporation TCG Fund LLC Starbird Funding Corporation TCG Fund LLP Transfer Option Bond Municipal program VPG SDI Media LLC  118 Pacific Asia Bank BMPP Indonesia PT BMP Pack (Australia) Ltd BMPP Commolise Ltd BMPP Commolise Transing (Shangha) Cut Ltd BMPP Ltd BMPP Mass Subdons Private Ltd BMPP Massings Bernate BMPP Massings Bernate BMPP Secontries (Saia) Ltd	USA	Ful Ful Ful Equity *			-		Full Full Full		-	S3
BMPP VPG SIX Holdings LLC BMPP VPG SIX Holdings LLC BMPP VPG SIX Media Holdings LLC BMPP VPG Tam Outdoor LLC Mare Finance Ltd Stability St	USA USA USA Cayman Islands USA	Full Equity * Full Equity *		-	-		Full Full		-	S3
BMPP VRS SDI Media Holdings LLC BMPP VRS Tan Outdoor LLC Marc Finance Ltd Marc Finance Ltd Marc Finance Ltd Marc Finance Ltd Marc January March Variety County Version Ltd Search Ltd Sank BNPP Indonesia PT BNP Pack (Australia) Ltd BNPP Changa Ltd BNPP March Variety Ltd BNPP March Ltd BNPP March Eval Ltd BNPP March Eval Ltd BNPP Securities Changa County Pa Ltd BNPP Securities Changa County Ltd	USA	Full Equity * Full Equity *		-	-		Full			S3
BMPP VFO Tian Outdoor LLC Mare Finance Ltd Starbird Finance Starbird Finance Starbird Finance Tender Option Bond Municipal program VFO SDI Media LLC  IB Pacific Asia  Bank BNPP Indonesia PT BNP Posic (Custrala) Ltd BNPP Chang Ltd BNPP Finance (Hong Kong) Ltd BNPP Securities (Finance) Pina Ltd BNPP Securities (Finance) Pina Ltd BNPP Securities (Finance) C Ltd	USA Caymen Islands USA USA USA USA USA USA USA USA USA LUSA USA USA USA USA USA USA USA USA USA	Equity * Full Equity *			-		Full	-	-	S3
Marc Franca Lti Mathrpoint Mater Trust Ozara Mult-Shretgies LLC Sondis Capit LLC Truder Copton Bond Municipal program VPG SDI Media LLC  118 Pacific Asia  Bank BNPP Indonesia PT BNP Pack (Australa) Lti BNPP Capit LLI BNPP Capit LLI BNPP Capit (Australa) Lti BNPP Mathra (Australa) Lti BNPP Sonarines (Australa) Lti BNPP Sonarines (Aus) Lti	Cayman Islands USA	Equity * Full Equity *			-			•	-	S3
Mathrporit Master Trust Orcar Mult-Strategies LLC Scadis Capital LLC Sambria Funding Corporation TOS Fund 1LP Tender Option Bond Municipal program VPG SDI Media LLC  IIB Pacific Asia  Bank BNPP Indonesia PT BNPP pack (Justisel) L19 BNPP Arthropy (Hong Kong) LL1 BNPP Commodies Trading (Slangha) Co Lt1 BNPP Funding Holies Banke) LL1 BNPP Malaysia Berhard BNPP Malaysia Berhard BNPP Securities (Snig) LL1	USA USA USA USA USA Cayman Islands USA USA USA Indonesia Australia China Hong Kong Hong Kong	Equity * Full Equity *		-	-			-	-	
Occar Multi-Strategies LLC Scadia Capital LLC Tode Fund LLP Tender Option Bond Municipal program VPG SDI Media LLC  ISB Pacific Asia  Bank BNPP Indonesia PT BNP Pacific Asia Bank BNPP Indonesia PT BNP Pacific Asia Scadia Ltd BNPP Comparison Strategies Ltd BNPP Comparison Strategies (Hong Kong) Ltd BNPP Commodia Strategies (Hong Kong) Ltd BNPP Commodia Strategies (Hong Kong) Ltd BNPP Commodia Strategies (Hong Kong) Ltd BNPP Mallysia Berhad SNPP Securities (Snaparou) Pie Ltd BNPP Securities (Snaparou) Pie Ltd	USA USA USA USA USA Cayman Islands USA USA USA Indonesia Australia China Hong Kong Hong Kong	Equity * Full Equity *		-				-		
Occar Multi-Strategies LLC Scadia Capital LLC Tode Fund LLP Tender Option Bond Municipal program VPG SDI Media LLC  ISB Pacific Asia  Bank BNPP Indonesia PT BNP Pacific Asia Bank BNPP Indonesia PT BNP Pacific Asia Scadia Ltd BNPP Comparison Strategies Ltd BNPP Comparison Strategies (Hong Kong) Ltd BNPP Commodia Strategies (Hong Kong) Ltd BNPP Commodia Strategies (Hong Kong) Ltd BNPP Commodia Strategies (Hong Kong) Ltd BNPP Mallysia Berhad SNPP Securities (Snaparou) Pie Ltd BNPP Securities (Snaparou) Pie Ltd	USA USA USA Cayman Islands USA USA USA Indonesia Australia China Hong Kong Hong Kong	Full Equity * Full Full								S1
Scatis Capits LLC Starber Funding Corporation TCG Fund LLP Tender Cybon Bond Municipal program VPG SD I Media LLC  IIB Pacific Asia Bank BNPP Indonesia PT BBNP Pacific Australia BNPP Active (Australia) Ltd BNPP (China) Ltd BNPP (China) Ltd BNPP Active (Australia) Ltd BNPP Formodise Trading (Shanghai) Co Ltd BNPP Inda Holding Private Ltd BNPP Inda Holding Private Ltd BNPP Inda Holding Private Ltd BNPP Malaysia Berhard BNPP Securities (Asia) Ltd	USA USA Cayman Islands USA USA Indonesia Australia China Hong Kong Hong Kong	Full Equity * Full Full		-	-		Full	-		S1
Surbird Fouring Corporation TGG Fund ILP Tander Cybin Boad Municipal program VPG SDI Media LLC  IBP Pacific Asia  Bank BNPP Indonesia PT BNP Pacific (Australia) Ltd BNPP Collect (Australia) Ltd BNPP Massaysia Bnata Ltd BNPP Massaysia Berhard BNPP Securities (Singapore) Ple Ltd BNPP Securities (Singapore) Ple Ltd BNPP Securities (Singapore) Ple Ltd	USA Cayman Islands USA USA Indonesia Australia China Hong Kong Hong Kong	Equity * Full		-			Full	-	-	- 51
TGG Fund LIP Tunder Option Bond Municipal program VPG SD1 Media LLC  IB Pacific Asia  Bank BNPP Indonesia PT BNP Pacid Chastella LLS BNPP (China) LLS BNPP (China) LLS BNPP (China) LLS BNPP Change (Hong Kong) LLS BNPP Chaptel (Asia Pacific) LLS BNPP India Solutions Private LLS BNPP Malaysia Berhad BNPP Socialities (Asia) LLS BNPP Socialities	Cayman Islands USA USA Indonesia Australia China Hong Kong Hong Kong	Equity * Full		-	-		Full		-	
Tender Cyton Bord Municipal program VPG SDI Nedia LLC  IIB Pacific Asia  Bank RNP Prodonesia PT  RNP Pacific (Australa) Ltil  RNPP (China) Ltil  RNPP Famore (Hong Kong) Ltil  RNPP Famore (Hong Kong) Ltil  RNPP India Holding Private Ltil  RNPP Malaysia Berhard  RNPP Securities (Fadia) Ltil  RNPP Securities (Radia) Ltil  RNPP Securities (Radia) Ltil	USA USA Indonesia Australia China Hong Kong Hong Kong	Full Full		-	-					
VPG SDI Media LLC  IB Pacific Asia  Bank BNPP Indonesia PT  BNP Pacid C-Austrial Ltd  BNPP Charle Ltd  BNPP Arbitrage (Hong Kong) Ltd  BNPP Charle Trading (Shangha) Co Ltd  BNPP Inda Holding Private Ltd  BNPP Inda Solutions Private Ltd  BNPP Malaysia Berhad  BNPP Socratifies (Hagle Ldd)	Indonesia Australia China Hong Kong Hong Kong	Full Full		-	-					S1
Bank BNPP Indonesia PT Bank BNPP Indonesia PT BNP Padric Australia) Ltd BNPP Athrage (Hong Kong) Ltd BNPP Athrage (Hong Kong) Ltd BNPP China) Ltd BNPP Chains (Lnd Sanghai) Co Ltd BNPP Capalia (Kasa Padalo) Ltd BNPP Inda Holding Primate Ltd BNPP Inda Holding Primate Ltd BNPP Inda Solutions Primate Ltd BNPP Malaysia Berhard BNPP Securities (Asia) Ltd BNPP Securities (Fasia) Ltd BNPP Securities (Fasia) Ltd BNPP Securities (Markan) Co Ltd	Indonesia Australia China Hong Kong Hong Kong	Full Full		-	-					S3
Bank BNPP Indonesia PT BNP Padec (Australia) Ltd BNPP (Ching) Ltd BNPP (Ching) Ltd BNPP (Ching) Ltd BNPP Captal (Ras Pacelo) Ltd BNPP Captal (Ras Pacelo) Ltd BNPP Captal (Ras Pacelo) Ltd BNPP Finance (Next (Ros)) Ltd BNPP Inda Hodding Privata Ltd BNPP Inda Solutions Privata Ltd BNPP Inda Solutions Privata Ltd BNPP Malaysia Berhard BNPP Securities (Asia) Ltd BNPP Securities (Singaporo) Pta Ltd BNPP Securities (Talward) Co Ltd BNPP Securities (Talward) Co Ltd	Australia China Hong Kong Hong Kong	Full					Equity *	-	-	V1
Bank BNPP Indonesia PT BNP Padet (Australia) Ltd BNPP Chrish Ltd BNPP Chrish Ltd BNPP Chapla Ltd BNPP Chapla (San Padet) Ltd BNPP Captal (San Padet) Ltd BNPP Captal (San Padet) Ltd BNPP Finance (Hong Kong) Ltd BNPP Inda Hodding Private Ltd BNPP Inda Solutions Private Ltd BNPP Inda Solutions Private Ltd BNPP Malaysia Berhard BNPP Securities (Asia) Ltd BNPP Securities (Singapore) Pta Ltd BNPP Securities (Tawan) Co Ltd BNPP Securities (Tawan) Co Ltd	Australia China Hong Kong Hong Kong	Full								
BNP Pacici (Australa) Ltd BNPP (Chna) Ltd BNPP (Chna) Ltd BNPP Acthrage (Hong Kong) Ltd BNPP Captel (Asia Pacic) Ltd BNPP Captel (Asia Pacic) Ltd BNPP Captel (Asia Pacic) Ltd BNPP Finance (Hong Kong) Ltd BNPP Inde Holding Private Ltd BNPP Inde Solutions Private Ltd BNPP Inde Solutions Private Ltd BNPP Securities (Asia) Ltd BNPP Securities (Asia) Ltd BNPP Securities (Singapore) Pis Ltd BNPP Securities (Tawan) Co Ltd	Australia China Hong Kong Hong Kong	Full								
BNP Pacific (Australia). Ltd BNPP (Chring). Ltd BNPP (Chring). Ltd BNPP Cathgal (Priory Kong). Ltd BNPP Cathgal (Asia Pacific). Ltd BNPP Cathgal (Asia Pacific). Ltd BNPP Grammolites Trading (Shangha). Co. Ltd BNPP Index (Shangha). Ltd BNPP Index Solutions. Private Ltd BNPP Index Solutions. Private Ltd BNPP Malaysia Berhard BNPP Securities (Asia). Ltd BNPP Securities (Singapore). Pla. Ltd BNPP Securities (Talward). Co. Ltd	Australia China Hong Kong Hong Kong	Full		100.0%	100.0%		Full	100.0%	100.0%	
BNPP (China) Lti BNPP Arbitage (Hong Kong) Lti BNPP Arbitage (Hong Kong) Lti BNPP Capial (Rais Pacific) Lti BNPP Capial (Rais Pacific) Lti BNPP Inda (Hong Kong) Lti BNPP Inda (Hong Kong) Lti BNPP Inda Solutions Private Lti BNPP Indays Bernard BNPP Securities (Asia) Lti	China Hong Kong Hong Kong			100.0%	100.0%		Full	100.0%	100.0%	_
BMPP Activage (Hong Kong) Ltd BMPP Cammolic (Asia Pacific) Ltd BMPP Commodises Trading (Shanghai) Co Ltd BMPP Fannac (Hong Kong) Ltd BMPP Fannac (Hong Kong) Ltd BMPP India Holding Private Ltd BMPP India Solutions Private Ltd BMPP Massaysia Bendrad BMPP Securities (Saia) Ltd BMPP Securities (Snapacova) Pie Ltd BMPP Securities (Snapacova) Pie Ltd BMPP Securities (Snapacova) Pie Ltd	Hong Kong Hong Kong			100.0%	100.0%		Full	100.0%	100.0%	
BNPP Capital (Asia Padic) Ltd BNPP Commodites Trading (Shangha) Co Ltd BNPP Finance (Not Knot) Ltd BNPP Inda Hodding Private Ltd BNPP Inda Hodding Private Ltd BNPP Malaysia Berhard BNPP Securities (Asia) Ltd BNPP Securities (Singapore) Pia Ltd BNPP Securities (Tawan) Co Ltd	Hong Kong	Full								
BMPP Commodities Trading (Shanghai) Co Lti BMPP India Holding Private Lti BMPP India Holding Private Lti BMPP India Solutions Private Lti BMPP India Solutions Private Lti BMPP Malaysia Berhand BMPP Securities (Asia) Lti		Full		100.0%	100.0%		Full	100.0%	100.0%	
BNPP Finance (Hong Kong) Ltd BNPP India Holding Private Ltd BNPP India Subins Private Ltd BNPP Malaysia Berhad BNPP Securities (Asia) Ltd BNPP Securities (Talwan) Co Ltd BNPP Securities (Talwan) Co Ltd	China									S3
BNPP India Solutions Private Ltd BNPP India Solutions Private Ltd BNPP Malaysia Berhad BNPP Securities (Asia) Ltd BNPP Securities (Singapore) Pte Ltd BNPP Securities (Taiwan) Co Ltd	Olima	Full		100.0%	100.0%		Full	100.0%	100.0%	
BNPP India Solutions Private Ltd BNPP India Solutions Private Ltd BNPP Malaysia Berhad BNPP Securities (Asia) Ltd BNPP Securities (Singapore) Pte Ltd BNPP Securities (Taiwan) Co Ltd	Hong Kong	Full		100.0%	100.0%		Full	100.0%	100.0%	
BNPP India Solutions Private Ltd BNPP Malaysia Berhad BNPP Securifes (Asia) Ltd BNPP Securifes (Singapore) Pie Ltd BNPP Securifes (Taiwan) Co Ltd	India	Full		100.0%	100.0%		Full	100.0%	100.0%	
BNPP Malaysia Berhad BNPP Securifies (Asia) Ltd BNPP Securifies (Singapore) Ple Ltd BNPP Securifies (Taiwan) Co Ltd	India	Full		100.0%	100.0%		Full	100.0%	100.0%	
BNPP Securities (Asia) Ltd BNPP Securities (Singapore) Ple Ltd BNPP Securities (Taiwan) Co Ltd	Malaysia	Full		100.0%	100.0%		Full	100.0%	100.0%	
BNPP Securities (Singapore) Ple Ltd BNPP Securities (Taiwan) Co Ltd		Full		100.0%	100.0%		Full	100.0%	100.0%	
BNPP Securities (Taiwan) Co Ltd	Hong Kong									
	Singapore	Full		100.0%	100.0%		Full	100.0%	100.0%	
	Taiwan	Full		100.0%	100.0%		Full	100.0%	100.0%	
	India	Full		100.0%	100.0%		Full	100.0%	100.0%	
BNPP Securities Indonesia PT	Indonesia	Full		99.0%	99.0%		Full	99.0%	99.0%	
BNPP Securities Japan Ltd	Japan	Full		100.0%	100.0%		Full	100.0%	100.0%	
BNPP Securities Korea Company Ltd	Rep. of Korea	Full		100.0%	100.0%		Full	100.0%	100.0%	
	Hong Kong	Equity *		100.0%	100.0%		Equity *	100.0%	100.0%	
	Japan	Equity *		100.0%	100.0%		Equity *	100.0%	100.0%	
					100.0%					
Structured Entities	Singapore	Full		100.0%	100.0%		Full	100.0%	100.0%	
Other Business Units										
BNPP Suisse SA	Switzerland	Full		100.0%	100.0%		Full	100.0%	100.0%	
BNPP Suisse SA (Guernsey branch)	Guernsey	Full		100.0%	100.0%		Full	100.0%	100.0%	
	Jersey					S1	Full	100.0%	100.0%	
Private Equity (BNP Paribas Capital)										
BNPP Forts Private Equity Belgium	Belgium	Full		100.0%	99.9%		Full	100.0%	99.9%	
	Belgium	Full		100.0%	99.9%		Full	100.0%	99.9%	
	Belgium	Equity *		100.0%	99.9%		Equity *	100.0%	99.9%	
	Belgium	Full		100.0%	100.0%		Full	100.0%	100.0%	
		Full		97.2%	97.2%	V1	Full	97.1%	97.0%	V1
Compagnie Financere Otomane SA	Luxembourg	Full		91.2%	91.2%	VI	FUII	97.1%	97.0%	VI
Property companies (property used in operation										
	France	Full		100.0%	100.0%		Full	100.0%	100.0%	
Société Immobilière du Marché Saint-Honoré	France	Full		99.9%	99.9%		Full	99.9%	99.9%	
nvestment companies and other subsidiaries										
	France	Full	(1)	100.0%	100.0%		Full	100.0%	100.0%	
BNPP Mediterranée Innovation et Technologies	Morocco									S2
BNPP Partners for Innovation	France	Equity		50.0%	50.0%		Equity	50.0%	50.0%	
BNPP Public Sector SCF	France	Full	(1)	100.0%	100.0%		Full (1)	100.0%	100.0%	
	Luxembourg	Full	(2)	100.0%	100.0%		Full (2)		100.0%	
	France		. ,				(-)			S4
	France									S4
	France	Full		100.0%	100.0%		Full	100.0%	100.0%	34
				100.0%						
	France	Full	(0)		100.0%		Full	100.0%	100.0%	
	Luxembourg	Full	(2)	100.0%	100.0%	D1	Equity *	100.0%	100.0%	
Lion International Investments SA (Ex- BNL International Investments SA)	Luxembourg	Full		100.0%	100.0%		Full	100.0%	100.0%	
<u> </u>	Luxembourg	Full		100.0%	65.9%		Full	100.0%	65.9%	
	Belgium	Full		100.0%	100.0%		Full	100.0%	100.0%	
	France	Full		100.0%	100.0%		Full	100.0%	100.0%	
	France	Full		100.0%	100.0%		Full	100.0%	100.0%	
	France	Full		100.0%	100.0%		Full	100.0%	100.0%	
Structured Entities										
BNPP B Institutional II Court Terme	Belgium	Full		-	-		Full	-	-	E1
	USA					S3	Full	-	-	
	France	Full			-		Full	-		
· · · · · · · · · · · · · · · · · · ·	France	Full		-		E2				
	France	Full		-		LZ	Full			
ECT Opéra	1 I di IUU	rull		-	-		rui	-	-	
FCT Opéra										

New entries (E) in the scope of consolidation.

E1 Passing qualifying hresholds as defined by the Group (see note 1.b) 
E2 Incorporation.

E3 Purchase, gain of control or significant influence 
Removals (S) from the scope of consolidation.

E4 Consolidation of activity (dissolution, liquidation...)

E5 Disposal, loss of control or loss of significant influence.

E4 See Control or loss of significant influence.

E4 Merger (Universal transfer of assets and labilities.)

S4 Merger, Universal transfer of assets and Variance (V) in voting or ownership interest V1 Addional purchase V2 Parfail disposal V3 Dilution V4 Increase in %

Equity \* Controlled but non material enfties consolidated under the equity method as associates

- French subsidiaries whose supervision of prudental requirements is compiled with through the supervision on a consolidated basis of BNP Paribas SA, in with artio 7.1 of Regulation n°575/2013 of the European Parliament and of the Council.

  Insurance nethics consolidated under the equity method for prudental purposes

  Jointy controlled entities under proportional consolidation for prudental purposes. (1)



### 7.k FEES PAID TO THE STATUTORY AUDITORS

In 2016	Deloitte		PricewaterhouseC Audit	coopers	Mazars		TOTAL	,
Excluding tax, in thousands of euros	Total	%	Total	%	Total	%	Total	%
Audit								
Statutory audits and contractual audits, including								
- Issuer	3,233	16%	5,185	23%	1,969	18%	10,387	19%
- Consolidated subsidiaries	10,375	49%	11,033	49%	8,382	77%	29,790	55%
Other reviews and services directly related to the statutory aud	lit engagement,	including	J <sup>(1)</sup>					
- Issuer	3,131	15%	1,311	6%	16	0%	4,458	8%
- Consolidated subsidiaries	1,900	9%	4,199	18%	574	5%	6,673	12%
Sub-total	18,639	89%	21,728	96%	10,941	100%	51,308	94%
Other services provided by the networks to fully-consolidate	ated subsidiarie	es						
Legal, tax, social		0%	70	0%		0%	70	0%
Others	2,379	11%	873	4%	3	0%	3,255	6%
Sub-total Sub-total	2,379	11%	943	4%	3	0%	3,325	6%
TOTAL	21,018	100%	22,671	100%	10,944	100%	54,633	100%
In 2015	Deloitte		PricewaterhouseC Audit	coopers	Mazars		TOTAL	
Excluding tax, in thousands of euros	Total	%	Total	%	Total	%	Total	%
Audit								
Statutory audits and contractual audits, including								
- Issuer	3,254	16%	5,000	22%	1,957	19%	10,211	19%
- Consolidated subsidiaries	10,727	54%	10,036	44%	7,785	76%	28,548	53%
	10,727	J <del>4</del> /0	10,030	44 /0	1,100	1070	20,040	0070
Other reviews and services directly related to the statutory aud				44 /0	7,765	1070	20,040	0070
Other reviews and services directly related to the statutory aud - Issuer				9%	246	2%	4,689	9%
	lit engagement,	including	2,119					
- Issuer	lit engagement, 2,324	including	2,119 4,882	9%	246	2%	4,689	9%
- Issuer - Consolidated subsidiaries	2,324 2,211 18,516	12% 11% 93%	2,119 4,882	9% 21%	246 214	2% 2% 99%	4,689 7,307	9% 14%
- Issuer - Consolidated subsidiaries Sub-total	2,324 2,211 18,516	12% 11% 93%	2,119 4,882	9% 21%	246 214	2% 2%	4,689 7,307	9% 14%
- Issuer - Consolidated subsidiaries  Sub-total  Other services provided by the networks to fully-consolidated	2,324 2,211 18,516 ated subsidiarie	12% 11% 93%	2,119 4,882 22,037	9% 21% <b>96</b> %	246 214 10,202	2% 2% 99%	4,689 7,307 <b>50,755</b>	9% 14% <b>95%</b>
- Issuer - Consolidated subsidiaries  Sub-total  Other services provided by the networks to fully-consolidated Legal, tax, social	2,324 2,211 18,516 ated subsidiarie 29	12% 11% 93% es	2,119 4,882 22,037 96 1,006	9% 21% <b>96%</b>	246 214 10,202	2% 2% 99%	4,689 7,307 <b>50,755</b>	9% 14% <b>95%</b>

<sup>(1)</sup> In order to maintain comparability between the two exercises, this table displays the fees according to the typology existing before the implementation of the new audit standard of 17 June 2016. The new standard renders obsolete the distinction between «Other reviews and services directly related to the statutory audit engagement» and «Other services provided by the networks».

The audit fees paid to auditors which are not members of the network of one of the auditors certifying the consolidated financial statements and the non-consolidated financial statements of BNP Paribas SA, mentioned in the table above, amount to EUR 687 thousand for the year 2016 (EUR 934 thousand in 2015).

Other work and services related directly to audit work, are mainly composed this year of reviews of the entity's compliance with regulatory provisions, which were increased due to regulatory changes, and reviews of internal control quality by comparison with international standards (such as ISAE 3402) as part of services provided to customers, particularly in the Securities and Asset Management businesses. To a lesser extent, they also include works related to reviews of risks and internal control and due diligences on financial transactions.

### **BNP PARIBAS SA**

# STATUTORY AUDITORS' REPORT ON THE CONSOLIDATED FINANCIAL STATEMENTS

For the year ended 31 December 2016

### **Deloitte & Associés**

185, avenue Charles-de-Gaulle 92524 Neuilly-sur-Seine Cedex

### **PricewaterhouseCoopers Audit**

63, rue de Villiers 92208 Neuilly-sur-Seine Cedex

### Mazars

61, rue Henri-Regnault 92400 Courbevoie

### STATUTORY AUDITORS' REPORT ON THE CONSOLIDATED FINANCIAL STATEMENTS

This is a free translation into English of the Statutory Auditors' report on the consolidated financial statements issued in French and is provided solely for the convenience of English speaking users.

The Statutory Auditors' report includes information specifically required by French law in such reports, whether modified or not. This information is presented below the audit opinion on the consolidated financial statements and includes an explanatory paragraph discussing the Auditors' assessments of certain significant accounting and auditing matters. These assessments were considered for the purpose of issuing an audit opinion on the consolidated financial statements taken as a whole and not to provide separate assurance on individual account balances, transactions or disclosures.

This report also includes information relating to the specific verification of information given in the Group's management report.

This report should be read in conjunction with, and construed in accordance with, French law and professional auditing standards applicable in France.

### For the year ended 31 December 2016

### **BNP Paribas SA**

16, boulevard des Italiens 75009 Paris

To the Shareholders,

In compliance with the assignment entrusted to us by your General Shareholders' Meeting, we hereby report to you, for the year ended 31 December 2016, on:

- the audit of the accompanying consolidated financial statements of BNP Paribas SA;
- the justification of our assessments;
- the specific verification required by law.

BNP Paribas SA Page 2

Statutory Auditors' report on the consolidated financial statements

For the year ended 31 December 2016

These consolidated financial statements have been approved by the Board of Directors. Our role is to express an opinion on these consolidated financial statements based on our audit.

### I - Opinion on the consolidated financial statements

We conducted our audit in accordance with professional standards applicable in France; those standards require that we plan and perform the audit to obtain reasonable assurance about whether the consolidated financial statements are free of material misstatement. An audit involves performing procedures, using sampling techniques or other methods of selection, to obtain audit evidence about the amounts and disclosures in the consolidated financial statements. An audit also includes evaluating the appropriateness of accounting policies used and the reasonableness of accounting estimates made, as well as the overall presentation of the consolidated financial statements. We believe that the audit evidence we have obtained is sufficient appropriate to provide a basis for our audit opinion.

In our opinion, the consolidated financial statements give a true and fair view of the assets and liabilities and of the financial position of the Group as at 31 December 2016 and of the results of its operations for the year then ended in accordance with International Financial Reporting Standards as adopted by the European Union.

### II - Justification of our assessments

In accordance with the requirements of article L.823-9 of the French Commercial Code (Code de commerce) relating to the justification of our assessments, we bring to your attention the following matters:

### Impairment provisions for credit and counterparty risk

BNP Paribas SA records impairment provisions to cover the credit and counterparty risk inherent to its business as described in Notes 1.c.5, 2.g, 4.f, 4.g, 4.h and 4.q to the consolidated financial statements. We examined the control procedures applicable to identifying risk exposure, monitoring credit and counterparty risk, defining impairment testing methods and determining individual and portfolio-based impairment losses.

BNP Paribas SA Page 3

Statutory Auditors' report on the consolidated financial statements

For the year ended 31 December 2016

### Measurement of financial instruments

BNP Paribas SA uses internal models and methodologies to value its positions on financial instruments which are not traded on active markets, as well as to determine certain provisions and assess whether hedging designations are appropriate. We examined the control procedures applicable to identifying inactive markets, verifying these models and determining the inputs used.

### Impairment of available-for-sale assets

BNP Paribas SA recognizes impairment losses on available-for-sale assets where there is objective evidence of a prolonged or significant decline in value, as described in Notes 1.c.5, 2.d and 4.c to the consolidated financial statements. We examined the control procedures relating to the identification of such evidence, the valuations of the most significant captions, and the estimates used, where applicable, to record impairment losses.

### Technical reserves of insurance companies

BNP Paribas SA recognizes technical reserves to hedge risks related to insurance contracts, as described in Notes 1.d.2, 2.e and 4.p to the consolidated financial statements. We examined the method adopted to measure these liabilities, as well as the main assumptions and inputs used.

### Impairment related to goodwill

BNP Paribas SA carried out impairment tests on goodwill which led to the recording of impairment losses in 2016, as described in Notes 1.b.4 and 4.o to the consolidated financial statements. We examined the methods used to implement these tests as well as the main assumptions, inputs and estimates used, where applicable, to record impairment losses.

### Deferred tax assets

BNP Paribas SA recognizes deferred tax assets during the year, notably in respect of tax loss carryforwards, as described in Notes 1.k, 2.i and 4.k to the consolidated financial statements. We examined the main estimates and assumptions used to record the deferred tax assets.

### Provisions for employee benefits

BNP Paribas SA raises provisions to cover its employee benefit obligations, as described in Notes 1.h, 4.q and 6.b to the consolidated financial statements. We examined the method adopted to measure these obligations, as well as the main assumptions and inputs used.

BNP Paribas SA Page 4

Statutory Auditors' report on the consolidated financial statements

For the year ended 31 December 2016

These assessments were made as part of our audit of the consolidated financial statements taken as a whole, and therefore contributed to the opinion we formed which is expressed in the first part of this report.

### **III - Specific verification**

As required by law and in accordance with professional standards applicable in France, we have also verified the information presented in the Group's management report. We have no matters to report as to its fair presentation and its consistency with the consolidated financial statements.

Neuilly-sur-Seine and Courbevoie, 7 March 2017

The Statutory Auditors

Deloitte & Associés PricewaterhouseCoopers Audit Mazars

Damien Leurent Etienne Boris Hervé Hélias

### AMENDMENTS TO THE SUMMARY IN RELATION TO THE BASE PROSPECTUS

The section "SUMMARY IN RELATION TO THIS BASE PROSPECTUS" on pages 8 to 53 of the Base Prospectus is amended as follows:

(a) In Element B.12, the table under the heading "*In relation to BNPP*:" and immediately above the heading entitled "Comparative Interim Financial Data for the six-month period ended 30 June 2016 – In millions of EUR" is deleted and replaced with the following:

Comparative Annual Financial Data	a - In millions of EUR	
	31/12/2016 (audited)	31/12/2015 (audited)
Revenues	43,411	42,938
Cost of risk	(3,262)	(3,797)
Net income, Group share	7,702	6,694
	31/12/2016	31/12/2015
Common equity Tier 1 ratio (Basel 3 fully loaded, CRD4)	11.5%	10.9%
	31/12/2016 (audited)	31/12/2015 (audited)
Total consolidated balance sheet	2,076,959	1,994,193
Consolidated loans and receivables due from customers	712,233	682,497
Consolidated items due to customers	765,953	700,309
Shareholders' equity (Group share)	100,665	96,269

- (b) In Element B.12, the two tables under the heading "In relation to BNPP:" and immediately above the heading "Statements of no significant or material adverse change" entitled "Comparative Interim Financial Data for the six-month period ended 30 June 2016 In millions of EUR" and "Comparative Interim Financial Data for the nine-month period ended 30 September 2016 In millions of EUR" are deleted.
- (c) In Element B.12, under the heading "Statements of no significant or material adverse change" the paragraph below the sub-heading "In relation to BNPP:" is deleted in its entirety and replaced with the following:

"There has been no significant change in the financial or trading position of the BNPP Group since 31 December 2016 (being the end of the last financial period for which audited financial statements have been published). There has been no material adverse change in the prospects of BNPP or the BNPP Group since 31 December 2016 (being the end of the last financial period for which audited financial statements have been published)."

(d) Element B.13 is deleted in its entirety and replaced with the following:

B.13	Events impacting the Issuer's solvency	Not applicable, as at 7 October 2016 (in the case of BNPP B.V.) and as at 14 March 2017 (in the case of BNPP) and to the best of the relevant Issuers' knowledge, there have not been any recent events which are to a material extent relevant to the evaluation of the relevant Issuer's solvency since 30 June 2016 (in the case of BNPP B.V.) or 31 December 2016 (in the case of BNPP).
		Issue Specific Summary
		[Not applicable, as at [insert in the case of BNPP B.V.: 7 October 2016]/[insert in the case of BNPP: 14 March 2017] and to the best of the Issuer's knowledge there have not been any recent events which are to a material extent relevant to the evaluation of the Issuer's solvency since [insert in the case of BNPP B.V.: 30 June 2016]/[insert in the case of BNPP: 31 December 2016].[specify any recent events which are to a material extent relevant to the evaluation of the Issuer's solvency].

(e) In Element B.19/B.12, the table under the words "Selected historical key financial information in relation to the Guarantor:" and immediately above the table entitled "Comparative Interim Financial Data for the six-month period ended 30 June 2016 – In millions of EUR" is deleted and replaced with the following:

Comparative Annual Financial Data - In millions of EUR				
	31/12/2016 (audited)	31/12/2015 (audited)		
Revenues	43,411	42,938		
Cost of risk	(3,262)	(3,797)		
Net income, Group share	7,702	6,694		
	31/12/2016	31/12/2015		
Common equity Tier 1 ratio				
(Basel 3 fully loaded, CRD4)	11.5%	10.9%		
	31/12/2016 (audited)	31/12/2015 (audited)		
Total consolidated balance sheet	2,076,959	1,994,193		
Consolidated loans and receivables due from customers	712,233	682,497		
Consolidated items due to customers	765,953	700,309		
Shareholders' equity (Group	100,665	96,269		

share)	
Siluic)	

- (f) In Element B.19/B.12, the two tables under the words "Selected historical key financial information in relation to the Guarantor:" and immediately above the heading "Statements of no significant or material adverse change" entitled "Comparative Interim Financial Data for the six-month period ended 30 June 2016 In millions of EUR" and "Comparative Interim Financial Data for the ninemonth period ended 30 September 2016 In millions of EUR" are deleted.
- (g) In Element B.19/B.12, the paragraphs under the heading "Statements of no significant or material adverse change" are deleted in their entirety and replaced with the following:

"There has been no significant change in the financial or trading position of the BNPP Group since 31 December 2016 (being the end of the last financial period for which audited financial statements have been published). There has been no material adverse change in the prospects of BNPP or the BNPP Group since 31 December 2016 (being the end of the last financial period for which audited financial statements have been published).

### Issue Specific Summary

There has been no significant change in the financial or trading position of the BNPP Group since [31 December 2016 (being the end of the last financial period for which audited financial statements have been published)]. There has been no material adverse change in the prospects of BNPP or the BNPP Group since [31 December 2016 (being the end of the last financial period for which audited financial statements have been published)]."

(h) Element B19/B.13 is deleted in its entirety and replaced with the following:

B.19/B.13	Events impacting Guarantor's solvency	the	Not applicable, as at 14 March 2017 and to the best of the Guarantor's knowledge, there have not been any recent events which are to a material extent relevant to the evaluation of the Guarantor's solvency since 31 December 2016.
			Issue Specific Summary
			[Not applicable, as at 14 March 2017 and to the best of the Guarantor's knowledge there have not been any recent events which are to a material extent relevant to the evaluation of the Guarantor's solvency since [31 December 2016]].
			[specify any recent events which are to a material extent relevant to the evaluation of the Guarantor's solvency.]

(i) In Element D.2, the paragraphs below the sub-heading "*In respect of BNPP*:" and immediately above the heading "*Issue Specific Summary*" are deleted and replaced with the following:

"There are certain factors that may affect BNPP's ability to fulfil its obligations under the Securities issued under this Base Prospectus and, if applicable, the Guarantor's obligations under the Guarantees.

As defined in BNPP's 2015 Registration Document and Annual Financial Report, eleven main categories of risk are inherent in BNPP's activities:

(1) Credit Risk - Credit risk is the potential that a bank borrower or counterparty will fail to meet its obligations in accordance with agreed terms. The probability of default and the expected recovery on the loan or receivable in the event of default are key components of the credit

quality assessment;

- (2) Counterparty Credit Risk Counterparty credit risk is the credit risk embedded in payment or transactions between counterparties. Those transactions include bilateral contracts such as over-the-counter (OTC) derivatives contracts which potentially expose the Bank to the risk of counterparty default, as well as contracts settled through clearing houses. The amount of this risk may vary over time in line with changing market parameters which then impacts the replacement value of the relevant transactions or portfolio;
- (3) Securitisation Securitisation means a transaction or scheme, whereby the credit risk associated with an exposure or pool of exposures is tranched, having the following characteristics:
  - payments made in the transaction or scheme are dependent upon the performance of the exposure or pool of exposures;
  - the subordination of tranches determines the distribution of losses during the life of the risk transfer.

Any commitment (including derivatives and liquidity lines) granted to a securitisation operation must be treated as a securitisation exposure. Most of these commitments are held in the prudential banking book;

(4) *Market Risk* - Market risk is the risk of incurring a loss of value due to adverse trends in market prices or parameters, whether directly observable or not.

Observable market parameters include, but are not limited to, exchange rates, prices of securities and commodities (whether listed or obtained by reference to a similar asset), prices of derivatives, and other parameters that can be directly inferred from them, such as interest rates, credit spreads, volatilities and implied correlations or other similar parameters.

Non-observable factors are those based on working assumptions such as parameters contained in models or based on statistical or economic analyses, non-ascertainable in the market.

In fixed income trading books, credit instruments are valued on the basis of bond yields and credit spreads, which represent market parameters in the same way as interest rates or foreign exchange rates. The credit risk arising on the issuer of the debt instrument is therefore a component of market risk known as issuer risk.

Liquidity is an important component of market risk. In times of limited or no liquidity, instruments or goods may not be tradable or may not be tradable at their estimated value. This may arise, for example, due to low transaction volumes, legal restrictions or a strong imbalance between demand and supply for certain assets.

The market risk related to banking activities encompasses the risk of loss on equity holdings on the one hand, and the interest rate and foreign exchange risks stemming from banking intermediation activities on the other hand;

(5) Operational Risk - Operational risk is the risk of incurring a loss due to inadequate or failed internal processes, or due to external events, whether deliberate, accidental or natural occurrences. Management of operational risk is based on an analysis of the "cause – event – effect" chain.

Internal processes giving rise to operational risk may involve employees and/or IT systems.

External events include, but are not limited to floods, fire, earthquakes and terrorist attacks. Credit or market events such as default or fluctuations in value do not fall within the scope of operational risk.

Operational risk encompasses fraud, human resources risks, legal risks, non-compliance risks, tax risks, information system risks, conduct risks (risks related to the provision of inappropriate financial services), risk related to failures in operating processes, including loan procedures or model risks, as well as any potential financial implications resulting from the management of reputation risks;

(6) Compliance and Reputation Risk - Compliance risk as defined in French regulations as the risk of legal, administrative or disciplinary sanctions, of significant financial loss or reputational damage that a bank may suffer as a result of failure to comply with national or European laws and regulations, codes of conduct and standards of good practice applicable to banking and financial activities, or instructions given by an executive body, particularly in application of guidelines issued by a supervisory body.

By definition, this risk is a sub-category of operational risk. However, as certain implications of compliance risk involve more than a purely financial loss and may actually damage the institution's reputation, the Bank treats compliance risk separately.

Reputation risk is the risk of damaging the trust placed in a corporation by its customers, counterparties, suppliers, employees, shareholders, supervisors and any other stakeholder whose trust is an essential condition for the corporation to carry out its day-to-day operations.

Reputation risk is primarily contingent on all the other risks borne by the Bank;

(7) Concentration Risk - Concentration risk and its corollary, diversification effects, are embedded within each risk, especially for credit, market and operational risks using the correlation parameters taken into account by the corresponding risk models.

It is assessed at consolidated Group level and at financial conglomerate level;

- (8) Banking Book Interest Rate Risk Banking book interest rate risk is the risk of incurring losses as a result of mismatches in interest rates, maturities and nature between assets and liabilities. For banking activities, this risk arises in non-trading portfolios and primarily relates to global interest rate risk;
- (9) Strategic and Business Risks Strategic risk is the risk that the Bank's share price may fall because of its strategic decisions.

Business risk is the risk of incurring an operating loss due to a change in the economic environment leading to a decline in revenue coupled with insufficient cost-elasticity.

These two types of risk are monitored by the Board of directors;

- (10) Liquidity Risk In accordance with regulations, the liquidity risk is defined as the risk that a bank will be unable to honour its commitments or unwind or settle a position due to the situation on the market or idiosyncratic factors, within a given time frame and at a reasonable price or cost; and
- (11) *Insurance Subscription Risk* Insurance subscription risk corresponds to the risk of a financial loss caused by an adverse trend in insurance claims. Depending on the type of insurance business (life, personal risk or annuities), this risk may be statistical, macroeconomic or

- behavioural, or may be related to public health issues or natural disasters. It is not the main risk factor arising in the life insurance business, where financial risks are predominant.
- (a) Difficult market and economic conditions have had and may continue to have a material adverse effect on the operating environment for financial institutions and hence on BNPP's financial condition, results of operations and cost of risk.
- (b) The United Kingdom's referendum to leave the European Union may lead to significant uncertainty, volatility and disruption in European and broader financial and economic markets and hence may adversely affect BNPP's operating environment.
- (c) Due to the geographic scope of its activities, BNPP may be vulnerable to country or regional-specific political, macroeconomic and financial environments or circumstances.
- (d) BNPP's access to and cost of funding could be adversely affected by a resurgence of financial crises, worsening economic conditions, rating downgrades, increases in credit spreads or other factors.
- (e) Significant interest rate changes could adversely affect BNPP's revenues or profitability.
- (f) The prolonged low interest rate environment carries inherent systemic risks, and an exit from such environment also carries risks.
- (g) The soundness and conduct of other financial institutions and market participants could adversely affect BNPP.
- (h) BNPP may incur significant losses on its trading and investment activities due to market fluctuations and volatility.
- (i) BNPP may generate lower revenues from brokerage and other commission and fee-based businesses during market downturns.
- (j) Protracted market declines can reduce liquidity in the markets, making it harder to sell assets and possibly leading to material losses.
- (k) Laws and regulations adopted in recent years, particularly in response to the global financial crisis may materially impact BNPP and the financial and economic environment in which it operates.
- (l) BNPP is subject to extensive and evolving regulatory regimes in the jurisdictions in which it operates.
- (m) BNPP may incur substantial fines and other administrative and criminal penalties for non-compliance with applicable laws and regulations, and may also incur losses in related (or unrelated) litigation with private parties.
- (n) There are risks related to the implementation of BNPP's strategic plans.
- (o) BNPP may experience difficulties integrating acquired companies and may be unable to realize the benefits expected from its acquisitions.
- (p) Intense competition by banking and non-banking operators could adversely affect BNPP's revenues and profitability.
- (q) A substantial increase in new provisions or a shortfall in the level of previously recorded

- provisions could adversely affect BNPP's results of operations and financial condition.
- (r) BNPP's risk management policies, procedures and methods may leave it exposed to unidentified or unanticipated risks, which could lead to material losses.
- (s) BNPP's hedging strategies may not prevent losses.
- (t) Adjustments to the carrying value of BNPP's securities and derivatives portfolios and BNPP's own debt could have an impact on its net income and shareholders' equity.
- (u) The expected changes in accounting principles relating to financial instruments may have an impact on BNPP's balance sheet and regulatory capital ratios and result in additional costs.
- (v) BNPP's competitive position could be harmed if its reputation is damaged.
- (w) An interruption in or a breach of BNPP's information systems may result in material losses of client or customer information, damage to BNPP's reputation and lead to financial losses.
- (x) Unforeseen external events may disrupt BNPP's operations and cause substantial losses and additional costs."

### AMENDMENTS TO THE RISK FACTORS

The risk factor entitled "Risks Relating to BNPP and its Industry" on page 54 of the Base Prospectus is deleted in its entirety and replaced with the following:

### "Risks Relating to BNPP and its Industry

This section summarises the principal risks that BNPP currently considers itself to face. They are presented in the following categories: risks related to the macroeconomic and market environment, regulatory risks and risks related to BNPP, its strategy, management and operations.

### Risks Related To The Macroeconomic And Market Environment

Difficult market and economic conditions have had and may continue to have a material adverse effect on the operating environment for financial institutions and hence on BNPP's financial condition, results of operations and cost of risk.

BNPP's businesses are highly sensitive to changes in financial markets and economic conditions globally and especially in Europe. In recent years, BNPP has been, and may again in the future be, confronted with a significant deterioration of market and economic conditions resulting, among other things, from crises affecting sovereign debt, capital markets, the availability of credit or liquidity, regional or global recessions, sharp fluctuations in commodity prices, currency exchange rates or interest rates, volatility in prices of financial derivatives, inflation or deflation, counterparty restructurings or defaults, corporate or sovereign debt rating downgrades or adverse political and geopolitical events (such as natural disasters, pandemics, societal unrest, geopolitical tensions, acts of terrorism and military conflicts). Such disruptions, which may develop quickly and hence not be fully hedged, could affect the operating environment for financial institutions for short or extended periods and have a material adverse effect on BNPP's financial condition, results of operations or cost of risk. In 2017, the macroeconomic environment could be subject to various specific risks, including geopolitical tensions, political transitions and elections in certain countries creating uncertainties and potentially sharp changes, financial market volatility, slowdowns in certain emerging markets, weak growth in the euro zone, fluctuations in commodity prices and changes in monetary policies.

Moreover, a resurgence of a sovereign debt crisis cannot be ruled out, particularly in a rising interest rate environment with increasing funding costs. In particular, European markets experienced significant disruptions in recent years as a result of concerns regarding the ability of certain countries or institutions in the euro zone to refinance their debt obligations. These disruptions have in certain periods caused tightened credit markets, increased volatility in the exchange rate of the euro against other major currencies, affected the levels of stock market indices and created uncertainty regarding the economic prospects of certain countries in the European Union as well as the quality of bank loans to sovereign debtors in the European Union. BNPP holds and in the future may hold substantial portfolios of sovereign debt and has and may in the future have substantial amounts of loans outstanding to sovereign borrowers; a new sovereign debt crisis could cause it to incur impairment charges or losses on sales. BNPP also participates in the interbank financial market and as a result, is indirectly exposed to risks relating to financial institutions with which it does business. More generally, the sovereign debt crisis had, and could again in the future have, an indirect impact on financial markets and, increasingly, economies, in Europe and worldwide, and more generally on the environment in which BNPP operates.

If economic conditions generally or in Europe in particular were to deteriorate due among other things to concerns over the European economy (in turn triggered by the heightened risk of or even the occurrence of a sovereign default, the failure of a significant financial institution or the exit of a country from the euro zone or the European Union), unforeseeable variations in oil and commodity prices and interest rates, rising inflation or significant fluctuations in foreign exchange rates (in particular rising interest rates or any strengthening of the euro), a continued or increased slowdown of economic growth in emerging countries and China in particular, terrorist attacks or political instability, the resulting market disruptions could have a significant adverse impact on the credit quality of BNPP's customers and financial institution counterparties, on market

parameters such as interest rates, foreign exchange rates and stock market indices, and on BNPP's results of operations, liquidity, ability to raise financing on acceptable terms and financial condition.

The United Kingdom's referendum to leave the European Union may lead to significant uncertainty, volatility and disruption in European and broader financial and economic markets and hence may adversely affect BNPP's operating environment.

On 23 June 2016, the United Kingdom held a referendum in which a majority of its voters opted to leave the European Union ("Brexit"). The referendum is non-binding, but the British Government has indicated that the United Kingdom will invoke the appropriate procedures to implement Brexit. Once it does so, it will begin negotiations to determine its relationship with the European Union going forward, including regarding trade, financial and legal arrangements. The nature, timing and economic and political effects of Brexit remain highly uncertain and will depend upon the results of future negotiations between the United Kingdom and the European Union, and hence may adversely affect BNPP's operating environment and therefore its results and financial condition.

Due to the geographic scope of its activities, BNPP may be vulnerable to country or regional-specific political, macroeconomic and financial environments or circumstances.

BNPP is exposed to country risk, meaning the risk that economic, financial, political or social conditions of a foreign country, especially a country in which it operates, will affect its financial interests. Recent examples of such country risk include security concerns and political changes in Turkey following the attempted coup in July 2016, and political uncertainty in Italy following the rejection in December 2016 of the referendum on constitutional reform and the resulting change in government. Upcoming elections in France, Germany and The Netherlands in 2017 may also contribute to an environment of political uncertainty. BNPP monitors country risk and takes it into account in the fair value adjustments and cost of risk recorded in its financial statements. However, a significant change in political or macroeconomic environments may require it to record additional charges or to incur losses beyond the amounts previously written down in its financial statements. Moreover, factors specific to a particular country or region in which BNPP operates could create difficult operating conditions, leading to operating losses or asset impairments.

BNPP's access to and cost of funding could be adversely affected by a resurgence of financial crises, worsening economic conditions, rating downgrades, increases in credit spreads or other factors.

The financial crisis, the euro zone sovereign debt crisis as well as the general macroeconomic environment have at times adversely affected the availability and cost of funding for European banks in recent years. This was due to several factors, including a sharp increase in the perception of bank credit risk due to their exposure to sovereign debt in particular, credit rating downgrades of sovereigns and of banks, and debt market speculation. Many European banks, including BNPP, at various points experienced restricted access to wholesale debt markets and to the interbank market, as well as a general increase in their cost of funding. Accordingly, reliance on direct borrowing from the ECB at times increased substantially. If such adverse credit market conditions were to reappear in the event of prolonged stagnation of growth, deflation, resurgence of the financial crisis, the sovereign debt crisis or new forms of financial crises, factors relating to the financial industry in general or to BNPP in particular, the effect on the liquidity of the European financial sector in general and BNPP in particular could be materially adverse and have a negative impact on BNPP's results of operations and financial condition.

Downgrades in the credit ratings of France or of BNPP may increase BNPP's borrowing cost.

BNPP's cost of obtaining long-term unsecured funding from market investors is also directly related to its credit spreads, which in turn depend to a certain extent on its credit ratings. Increases in credit spreads can significantly increase BNPP's cost of funding. Changes in credit spreads are continuous, market-driven, and subject at times to unpredictable and highly volatile movements. Credit spreads are also influenced by market perceptions of creditworthiness of BNPP.

Significant interest rate changes could adversely affect BNPP's revenues or profitability.

The amount of net interest income earned by BNPP during any given period significantly affects its overall revenues and profitability for that period. Interest rates are affected by many factors beyond BNPP's control, such as the level of inflation and the monetary policies of states, and government decisions relating to regulated savings rates. Changes in market interest rates could affect the interest rates charged on interest-earning assets differently than the interest rates paid on interest-bearing liabilities. Any adverse change in the yield curve could cause a decline in BNPP's net interest income from its lending activities. In addition, maturity mismatches and interest rates rises relating to BNPP's short-term financing may adversely affect BNPP's profitability.

The prolonged low interest rate environment carries inherent systemic risks, and an exit from such environment also carries risks.

Since the 2008-2009 financial crisis, global markets have been characterized by periods of prolonged low interest rates. During such periods, interest rate spreads tend to tighten, and BNPP may be unable to lower interest rates on deposits sufficiently to offset reduced income from lending at lower interest rates. In addition, BNPP is facing an increase in early repayment and refinancing of mortgages and other fixed-rate consumer and corporate loans as clients take advantage of lower borrowing costs. This, along with the issuance of new loans at the low prevailing market interest rates, could result in an overall decrease in the average interest rate of BNPP's portfolio of loans thereby causing a decline in BNPP's net interest income from its lending activities. Moreover, an environment of persistently low interest rates can also have the effect of flattening the yield curve in the market more generally, which could reduce the premium generated by BNPP from its funding activities. Additionally, the prolonged period of low interest rates may have contributed to, and may continue to contribute to, excessive risk-taking by financial market participants such as lengthening maturities of financings and assets held, more lenient lending standards and increased leveraged lending. Certain of the market participants that may have taken or may take additional or excessive risk are of systemic importance, and any unwinding of their positions during periods of market turbulence or stress (and hence reduced liquidity) could have a destabilizing effect on markets and could lead BNPP to record operating losses or asset impairments.

Furthermore, to the extent that central banks, particularly in the United States and the United Kingdom, are expected to increase interest rates in 2017, any sharper than expected change could cause stress in loan portfolios and BNPP's underwriting activity, particularly in relation to non-investment grade lending, possibly leading to an increase in BNPP's cost of risk. In a rising interest rate environment, should BNPP's hedging strategies prove ineffective or provide only a partial hedge, BNPP could incur losses due to higher refinancing costs. More generally, increasing interest rates weigh on consumer debt affordability and corporate profitability and hence potentially on economic growth and our revenues.

The soundness and conduct of other financial institutions and market participants could adversely affect BNPP.

BNPP's ability to engage in financing, investment and derivative transactions could be adversely affected by the soundness of other financial institutions or market participants. Financial institutions are interrelated as a result of trading, clearing, counterparty, funding or other relationships. As a result, defaults, or even rumours or questions about, one or more financial services institutions, or the financial services industry generally, may lead to market-wide liquidity problems and could lead to further losses or defaults. BNPP has exposure to many counterparties in the financial industry, directly and indirectly, including clearing houses, brokers and dealers, commercial banks, investment banks, mutual and alternative investment funds, and other institutional clients with which it regularly executes transactions. BNPP can also be exposed to the risks related to the increasing involvement in the financial sector of players subject to little or no regulations (unregulated funds, trading venues or crowdfunding platforms). BNPP is exposed to credit and counterparty risk in the event of default or financial distress of BNPP's counterparties or clients. This risk could be exacerbated if the collateral held by BNPP cannot be realised upon or is liquidated at prices not sufficient to recover the full amount of the loan or derivative exposure due to BNPP or in case of a failure of a significant financial market participant

such as a central counterparty. It is worth noting in this respect that regulatory changes requiring mandatory clearing of standardized over-the-counter ("OTC") derivatives through central counterparties have resulted in an increase of the exposure of financial market participants to such central counterparties.

In addition, fraud or misconduct by financial market participants can have a material adverse effect on financial institutions due in particular to the interrelated nature of the financial markets. An example is the fraud perpetrated by Bernard Madoff that came to light in 2008, as a result of which numerous financial institutions globally, including BNPP, announced losses or exposure to losses in substantial amounts. Potentially significant additional potential exposure is also possible in the form of litigation and claims in the context of the bankruptcy proceedings of Bernard L. Madoff Investment Services ("BLMIS") (a number of which are pending against BNPP), and other potential claims relating to counterparty or client investments made, directly or indirectly, in BLMIS or other entities controlled by Bernard Madoff, or to the receipt of investment proceeds from BLMIS.

There can be no assurance that any losses resulting from the risks summarised above will not materially and adversely affect BNPP's results of operations.

BNPP may incur significant losses on its trading and investment activities due to market fluctuations and volatility.

BNPP maintains trading and investment positions in the debt, currency, commodity and equity markets, and in unlisted securities, real estate and other asset classes, including through derivative contracts. These positions could be adversely affected by extreme volatility in these markets, i.e., the degree to which prices fluctuate over a particular period in a particular market, regardless of market levels. Moreover, volatility trends that prove substantially different from BNPP's expectations may lead to losses relating to a broad range of other products that BNPP uses, including swaps, forward and future contracts, options and structured products.

To the extent that BNPP owns assets, or has net long positions, in any of those markets, a market downturn could result in losses from a decline in the value of its positions. Conversely, to the extent that BNPP has sold assets that it does not own, or has net short positions in any of those markets, a market upturn could, in spite of the existing limitation of risks and control systems, expose it to potentially substantial losses as it attempts to cover its net short positions by acquiring assets in a rising market. BNPP may from time to time hold a long position in one asset and a short position in another, in order to hedge transactions with clients and/or from which it expects to gain based on changes in the relative value of the two assets. If, however, the relative value of the two assets changes in a direction or manner that BNPP did not anticipate or against which it is not hedged, BNPP might realise a loss on those paired positions. Such losses, if significant, could adversely affect BNPP's results and financial condition.

BNPP may generate lower revenues from brokerage and other commission and fee-based businesses during market downturns.

Financial and economic conditions affect the number and size of transactions for which BNPP provides securities underwriting, financial advisory and other investment banking services. BNPP's revenues, which include fees from these services, are directly related to the number and size of the transactions in which it participates and can thus be significantly affected by economic or financial changes that are unfavourable to its Investment Banking business and clients. In addition, because the fees that BNPP charges for managing its clients' portfolios are in many cases based on the value or performance of those portfolios, a market downturn that reduces the value of its clients' portfolios or increases the amount of withdrawals would reduce the revenues BNPP receives from its asset management, equity derivatives and private banking businesses. Independently of market changes, below-market performance by BNPP's mutual funds may result in increased withdrawals and reduced inflows, which would reduce the revenues BNPP receives from its asset management business. BNPP experienced some or all of these effects during the sharp market downturns of recent years and could experience them again in future market downturns, which may occur periodically and unexpectedly.

Protracted market declines can reduce liquidity in the markets, making it harder to sell assets and possibly leading to material losses.

In some of BNPP's businesses, protracted market movements, particularly asset price declines, can reduce the level of activity in the market or reduce market liquidity. These developments can lead to material losses if BNPP cannot close out deteriorating positions in a timely way. This is particularly true for assets that are intrinsically illiquid. Assets that are not traded on stock exchanges or other public trading markets, such as certain derivative contracts between financial institutions, may have values that BNPP calculates using models rather than publicly-quoted prices. Monitoring the deterioration of prices of assets like these is difficult and could lead to significant losses that BNPP did not anticipate.

### **Regulatory Risks**

Laws and regulations adopted in recent years, particularly in response to the global financial crisis, may materially impact BNPP and the financial and economic environment in which it operates.

Laws and regulations have been enacted in the past few years or could be adopted, in particular in France, Europe and the United States, with a view to introducing a number of changes, some permanent, in the financial environment. The impact of the new measures has changed substantially the environment in which BNPP and other financial institutions operate. The new measures that have been or may be proposed and adopted include more stringent capital and liquidity requirements (particularly for large global banking groups such as BNPP), taxes on financial transactions, restrictions and increased taxes on employee compensation over specified levels, restrictions on certain types of activities considered as speculative undertaken by commercial banks that will be prohibited or need to be ring-fenced in subsidiaries (particularly proprietary trading), restrictions or prohibitions on certain types of financial products or activities, enhanced recovery and resolution regimes, changes to risk-weighting methodologies and the methods of using internal models that could lead to increased capital requirements, increased internal control and reporting requirements with respect to certain activities, more stringent governance and conduct of business rules, more extensive market abuse regulations, measures to improve the transparency and efficiency of financial markets and in particular to regulate high frequency trading, increased regulation of certain types of financial products including mandatory reporting of derivative and securities financing transactions, requirements either to mandatorily clear, or otherwise mitigate risks in relation to, over-the-counter derivative transactions (including through posting of collateral in respect of non-centrally cleared derivatives), and the creation of new and strengthened supervisory bodies. Most of these measures have been adopted and are already applicable to BNPP; the principal such measures are summarized below. Other similar or new measures may be proposed and adopted.

### French and European Laws and regulations

In 2013 and 2014, France made significant changes to its legal and regulatory framework applicable to banking institutions. The French banking law of 26 July 2013 on the separation and regulation of banking activities (Loi de séparation et de régulation des activités bancaires) and the related implementing decrees and orders specified the required separation between financing operations activities and so-called "speculative" operations that have been, since 1 July 2015, conducted by ring-fenced subsidiaries subject to specific capital and liquidity requirements on a stand-alone basis. This banking law also introduced a mechanism for preventing and resolving banking crises, which is supervised by the French banking regulator ("Autorité de Contrôle Prudentiel et de Résolution", "ACPR") with expanded powers. In the event of a failure, the law provides for mechanisms such as the power to require banks to adopt structural changes, issue new securities, cancel outstanding equity or subordinated debt securities and convert subordinated debt into equity, and to require the intervention of the French Deposit Guarantee and Resolution Fund ("Fonds de Garantie des Dépôts et de Résolution"). The Ordinance of 20 February 2014 provided in particular for the strengthening of the governance rules within banking institutions, a reinforced and harmonised at the EU level sanctions regime, an extended scope of prudential surveillance with in particular additional prudential requirements, a harmonisation of the rules relating to the approval of credit institutions within the European Union, and an update of the rules relating to the consolidated surveillance and the exchange of information.

At the European level, many of the provisions of the EU Directive and Regulation on prudential requirements "CRD 4/CRR" dated 26 June 2013, implementing the Basel III capital requirements, took effect as of 1 January 2014 and many delegated and implementing acts provided for in the Directive and Regulation CRD 4/CRR were adopted in 2014. The prudential ratio requirements and the designation of BNPP as a systemically important financial institution increased BNPP's prudential requirements and may limit its ability to extend credit or to hold certain assets, particularly those with longer maturities. In 2011-2012, BNPP implemented an adaptation plan in anticipation of these requirements, including reducing its balance sheet and bolstering its capital. In addition, the Financial Stability Board published on 9 November 2015 the final principles and term sheet regarding total loss absorbing capacity ("TLAC"), which will require "G-SIBs" or "Global Systemically Important Banks" (including BNPP) to maintain a significant amount of liabilities and instruments readily available for bail-in, in addition to the Basel III capital requirements, in order to enable authorities to implement an orderly resolution that minimises impacts on financial stability, maintains the continuity of critical functions, and avoids exposing public funds to loss. Given the timing and manner of their adoption, the full impact of TLAC requirements on BNPP cannot be accurately predicted and could cause its financing costs to increase.

Regarding the European "Banking Union", the European Union adopted, in October 2013, a Single Supervisory Mechanism ("SSM") under the supervision of the ECB; as a consequence, since November 2014, BNPP, along with all institutions qualified as important in the euro zone, are now under the direct supervision of the ECB, with respect to prudential regulation matters entrusted to the ECB by Council Regulation dated 15 October 2013. Within the SSM, the ECB is, in particular, tasked with carrying out an annual supervisory review and evaluation process ("SREP") and stress tests, in connection with which it has powers to require banks to hold capital in excess of minimum capital requirements in order to address specific risks (so-called "Pillar 2" requirements), and more generally to impose additional liquidity requirements and possibly other regulatory measures. Such measures could have an adverse impact on BNPP's results of operations and financial condition.

In addition to the SSM, the EU Bank Recovery and Resolution Directive of 15 May 2014 ("BRRD"), implemented in France by the Ordinance of 20 August 2015 strengthens the tools to prevent and resolve banking crises, in particular, in order to ensure that any losses are borne in priority by banks' creditors and shareholders and to minimize taxpayers' exposure to losses and provides for the implementation of resolution funds at the national levels.

Under the BRRD and the Ordinance of 20 August 2015, the ACPR or the Single Resolution Board (the "SRB"), which was established by Regulation of the European Parliament and of the Council of 15 July 2014 establishing uniform rules and a uniform procedure for the resolution of credit institutions and certain investment firms in the framework of a Single Resolution Mechanism ("SRM") and a Single Resolution Fund ("SRF"), may commence resolution proceedings in respect of a banking institution, such as BNPP, with a view to ensure the continuity of critical functions, to avoid the risks of contagion and to recapitalize or restore the viability of the institution.

Resolution powers are to be implemented so that, subject to certain exceptions, losses are borne first by shareholders, then by holders of additional capital instruments qualifying as tier 1 and tier 2 (such as subordinated bonds), then by the holders of senior non preferred debt and finally by the holders of senior preferred debt in accordance with the order of their claims in normal insolvency proceedings.

Resolution authorities have broad powers to implement resolution measures with respect to institutions and groups subject to resolution proceedings, which may include (without limitation): the total or partial sale of the institution's business to a third party or a bridge institution, the separation of assets, the replacement or substitution of the institution as obligor in respect of debt instruments, the full or partial write-down of capital instruments, the dilution of capital instruments through the issuance of new equity, the full or partial write-down or conversion into equity of debt instruments, modifications to the terms of debt instruments (including altering the maturity and/or the amount of interest payable and/or imposing a temporary suspension on payments), discontinuing the listing and admission to trading of financial instruments, the dismissal of managers or the appointment of a special manager (administrateur spécial).

Certain powers, including the full or partial write-down of capital instruments, the dilution of capital instruments through the issuance of new equity, the full or partial write-down or conversion into equity of additional capital instruments qualifying as tier 1 and tier 2 (such as subordinated bonds), can also be exercised as a precautionary measure, outside of resolution proceedings and/or pursuant to the European Commission's State Aid framework if the institution requires exceptional public financial support.

The implementation of these tools and powers may result in significant structural changes to the relevant financial institutions and their groups (including as a result of asset or business sales or the creation of bridge institutions) and in a partial or total write-down, modification or variation of claims of shareholders and creditors.

Pursuant to the SRM, on 19 December 2014, the Council adopted the proposal for a Council implementing act to calculate the contributions of banks to the SRF, which replaces national resolution funds as from 1 January 2016 and provides for annual contributions to the SRF to be made by banks calculated on the basis of their liabilities, excluding own funds and covered deposits and adjusted for risks. Moreover, the Regulation of the European Commission dated 21 October 2014, adopted pursuant to the BRRD provides for an obligation for banks to have adequate financial resources to ensure the effective application of the resolution tools and powers by the relevant resolution authority. In this context, the resolution authorities, such as the ACPR or the SRB, determined the annual contributions that must be paid to resolution financing arrangements by each banking institution in proportion to its risk profile. As a consequence, contributions to the SRF and to resolution financing arrangements are significant for BNPP and hence weigh on its results of operations.

Moreover, the Directive of 16 April 2014 on deposit guarantee schemes, transposed into French law by the Ordinance of 20 August 2015 created national deposit guarantee schemes. Other proposals for legislative and regulatory reforms could also have an impact if they were enacted into law. Thus, a draft European Parliament Regulation dated 24 November 2015 completed such Directive of 16 April 2014 through a step plan to create a European deposit insurance scheme that will progressively cover all or part of participating national deposit guarantee schemes.

On 23 November 2016, the European Commission issued several legislative proposals proposing to amend a number of key EU banking directives and regulations, including CRD 4/CRR, BRRD and the SRM, the purpose of which is inter alia to reflect more accurately long-term funding risk and excessive leverage, increase the loss-absorption capacity of globally significant institutions, improve the treatment of market risks by increasing the risk sensitivity of the existing rules and increase convergence within the European Union in the area of insolvency law and restructuring proceedings, particularly through the introduction of a moratorium tool. These proposals remain subject to amendments by the Parliament and the Council and are scheduled to be adopted in 2019. It is not yet possible to assess the full impact of these proposals.

Furthermore, a proposal for a Regulation of the European Parliament and of the Council of 29 January 2014 on structural measures improving the resilience of EU credit institutions, as amended on 19 June 2015, would prohibit certain proprietary trading activities by European credit institutions that meet certain criteria (particularly as to size) and require them to conduct certain high-risk trading activities only through subsidiaries.

Finally, new regulations designed to enhance the transparency and soundness of financial markets, such as the so-called "EMIR" Regulation of 4 July 2012 on OTC derivatives, central counterparties and trade repositories and the measures adopted or to be adopted thereunder (including in relation to the Commission delegated Regulation of 4 October 2016 that specifies how margin should be calculated and exchanged in respect of noncleared OTC derivative contracts), Regulation of 25 November 2015 on transparency of securities financing transactions and Directive and Regulation of 15 May 2014 on markets in financial instruments ("MiFID 2") may be a source of additional uncertainty and compliance risk and, more generally, the costs incurred due to the implementation of such regulations may have a negative impact on the profitability of certain activities currently conducted by BNPP and weigh on BNPP's results of operations and financial condition.

### U.S Laws and Regulations

Bank regulation in the United States has been substantially changed and expanded in the wake of the financial crisis, including as follows. A final rule issued by the Board of Governors of the U.S. Federal Reserve System (the "Federal Reserve Board") imposing enhanced prudential standards on the U.S. operations of large foreign banks required BNPP to designate or create an intermediate holding company ("IHC") for its U.S. subsidiaries by 1 July 2016. BNPP's IHC, BNP Paribas USA, Inc., must comply with risk-based and leverage capital requirements, liquidity requirements, long-term debt requirements, supervisory stress testing and capital planning requirements as well as other prudential requirements on a stand-alone basis. In addition, on 4 March 2016, the Federal Reserve Board re-proposed single counterparty credit limits that would apply to both the U.S. IHCs and the combined U.S. operations (including U.S. branch operations) of systemically important foreign banking organizations (such as BNPP). Under proposals that remain under consideration, the IHC and the combined U.S. operations of BNPP may become subject to limits on credit exposures to any single counterparty, and the combined U.S. operations of BNPP may also become subject to an early remediation regime which could be triggered by risk-based capital, leverage, stress tests, liquidity, risk management and market indicators. The Federal Reserve Board has also indicated that it is considering future rulemakings that could apply the U.S. rules implementing the Basel III liquidity coverage ratio and net stable funding ratio to the combined U.S. operations (including U.S. branch operations) of certain large foreign banking organizations. The scope and timing for the implementation of these liquidity requirements as well as additional expected changes to the capital and stress testing requirements and their impact on BNPP is difficult to predict at this point. On 15 December 2016, the Federal Reserve Board issued final rules that implement in the United States the Financial Stability Board's standards for a TLAC framework. The final rules require, among other things, BNPP's U.S. IHC to maintain minimum levels of TLAC, consisting of the IHC's Tier 1 capital plus a minimum amount of long-term debt satisfying certain eligibility criteria, and a related TLAC buffer. BNPP will be subject to these requirements commencing 1 January 2019. BNPP's U.S. IHC will be required to issue this long-term debt internally to any foreign affiliate that is wholly owned, directly or indirectly, by BNPP, for so long as BNPP maintains a single-point-of-entry resolution strategy. The rules also impose limitations on the types and amount of other financial transactions that BNPP's U.S. IHC may engage in. On 23 September 2016, the Federal Reserve Board proposed additional prudential requirements with respect to the physical commodity activities of financial holding companies ("FHCs") (such as BNPP), including significantly elevated capital requirements for physical commodity activities (and for investments in merchant banking companies that engage in physical commodity activities) that, according to the Federal Reserve Board, have the potential to expose an FHC to environmental liability. Finally, the "Volcker Rule", adopted by the U.S. regulatory authorities in December 2013, places certain restrictions on the ability of U.S. and non-U.S. banking entities, including BNPP and its affiliates, to engage in proprietary trading and to sponsor or invest in private equity and hedge funds. BNPP was generally required to come into compliance with the Volcker Rule by July 2015, although the Federal Reserve Board has extended the conformance deadline for pre-2014 "legacy" investments in and relationships with private equity funds and hedge funds until 21 July 2017. The Volcker Rule's implementing regulations are highly complex and may be subject to further regulatory interpretation and guidance, and its full impact will not be known with certainty for some time. U.S. regulators have also recently adopted or proposed new rules regulating OTC derivatives activities under Title VII of the Dodd-Frank Wall Street Reform and Consumer Protection Act. In late 2015, the Federal Reserve Board and other U.S. banking regulators finalized margin requirements applicable to uncleared swaps and security-based swaps entered into by swap dealers, major swap participants, security-based swap dealers and major security-based swap participants that are regulated by one of the U.S. banking regulators, including BNPP. These margin requirements, which began a progressive entry into effect in September 2016, will require BNPP to post and collect additional, high-quality collateral for certain transactions, which will increase the costs of uncleared swaps and security-based swaps offered by BNPP to its customers who are "U.S. persons" as defined under the rules which apply globally. The U.S. Commodity Futures Trading Commission also finalized rules in 2016 that will require additional interest rate swaps to be cleared, which are expected to come into effect in phases based on the implementation of parallel clearing requirements in non-U.S. jurisdictions and in any event by October 2018, and has also proposed rules that would apply position limits to certain physical commodity swaps. The U.S. Securities and Exchange Commission also finalized rules in 2015 and 2016 regarding the registration of security-based swap dealers and major security-based swap

participants, business conduct and trade acknowledgment and verification requirements for such entities, and obligations relating to transparency and mandatory reporting of security-based swap transactions. Further rules and regulations are expected in 2017 to complete this regulatory framework. The scope and timing for the implementation of these requirements, and therefore their impact on BNPP's swap business, is difficult to predict at this stage.

In sum, extensive legislative and regulatory reform in respect of financial institutions has been enacted in recent years and some remains in progress. It is impossible to accurately predict which additional measures will be adopted or to determine the exact content of such measures and, given the complexity and uncertainty of a number of these measures, their ultimate impact on BNPP. The overall effect of these measures, whether already adopted or in the process of being adopted, has been and may further be to restrict BNPP's ability to allocate and apply capital and funding resources, limit its ability to diversify risk, reduce the availability of certain funding and liquidity resources, increase its funding costs, increase the cost for or reduce the demand for the products and services it offers, result in the obligation to carry out internal reorganizations, structural changes or divestitures, affect its ability to conduct (or impose limitations on) certain types of business as currently conducted, limit its ability to attract and retain talent, and, more generally, affect its competitiveness and profitability, which would in turn have an adverse effect on its business, financial condition, and results of operations.

BNPP is subject to extensive and evolving regulatory regimes in the jurisdictions in which it operates.

BNPP faces the risk of changes in legislation or regulation in all of the countries in which it operates, including, but not limited to, the following:

- monetary, liquidity, interest rate and other policies of central banks and regulatory authorities;
- changes in government or regulatory policy that may significantly influence investor decisions, in particular in the markets in which the Group operates;
- changes in regulatory requirements applicable to the financial industry, such as rules relating to
  applicable governance, remunerations, capital adequacy and liquidity frameworks, restrictions on
  activities considered as speculative and recovery and resolution frameworks;
- changes in securities regulations as well as in financial reporting, disclosure and market abuse regulations;
- changes in the regulation of certain types of transactions and investments, such as derivatives and securities financing transactions and money market funds;
- changes in the regulation of market infrastructures, such as trading venues, central counterparties, central securities depositories, and payment and settlement systems;
- changes in tax legislation or the application thereof;
- changes in accounting norms;
- changes in rules and procedures relating to internal controls, risk management and compliance;
- expropriation, nationalisation, price controls, exchange controls, confiscation of assets and changes in legislation relating to foreign ownership;

These changes, the scope and implications of which are highly unpredictable, could substantially affect BNPP and have an adverse effect on its business, financial condition and results of operations. Some reforms not aimed specifically at financial institutions, such as measures relating to the funds industry or promoting technological innovation (such as open data projects), could facilitate the entry of new players in the financial

services sector or otherwise affect BNPP's business model, competitiveness and profitability, which could in turn affect its financial condition and results of operations.

BNPP may incur substantial fines and other administrative and criminal penalties for non-compliance with applicable laws and regulations, and may also incur losses in related (or unrelated) litigation with private parties.

BNPP is exposed to regulatory compliance risk, i.e. the failure to comply fully with the laws, regulations, codes of conduct, professional norms or recommendations applicable to the financial services industry. This risk is exacerbated by the adoption by different countries of multiple and occasionally diverging and even conflicting legal or regulatory requirements. Besides damage to BNPP's reputation and private rights of action (including class actions introduced into French law in 2014), non-compliance could lead to material legal proceedings, fines and expenses (including fines and expenses in excess of recorded provisions), public reprimand, enforced suspension of operations or, in extreme cases, withdrawal by the authorities of operating licenses. This risk is further exacerbated by continuously increasing regulatory scrutiny of financial institutions. Moreover, litigation by private parties against financial institutions has substantially increased in recent years. Accordingly, BNPP faces significant legal risk in its business, and the volume and amount of damages claimed in litigation, regulatory proceedings and other adversarial proceedings against financial services firms have substantially increased in recent years and may increase further.

In this respect, on 30 June 2014 BNPP entered into a series of agreements with, and was the subject of several orders issued by, U.S. federal and New York state government agencies and regulatory authorities including the U.S. Department of Justice, the New York County District Attorney's Office, the U.S. Attorney's Office for the Southern District of New York, the Board of Governors of the Federal Reserve System, the Office of Foreign Assets Control of the U.S. Department of the Treasury and the New York State Department of Financial Services, in settlement of investigations into violations of U.S. laws and regulations regarding economic sanctions. The fines and penalties imposed on BNPP as part of this settlement included, among other things, the payment of monetary penalties amounting in the aggregate to \$8.97 billion (€6.6 billion), guilty pleas by BNP Paribas S.A., the parent company of the BNP Paribas group, to charges of having violated U.S. federal criminal law (conspiracy to violate the Trading with the Enemy Act and the International Emergency Economic Powers Act) and New York State criminal law (conspiracy and falsifying business records), and the suspension of the New York branch of BNP Paribas for (a) a one-year period (2015) of USD direct clearing focused mainly on the Oil & Gas Energy and Commodity Finance business line in certain locations and (b) a two-year period of U.S. dollar clearing as a correspondent bank for unaffiliated third party banks in New York and London. Following this settlement, BNPP remains subject to increased scrutiny by regulatory authorities (including via the presence within BNPP of an independent consultant) who are monitoring its compliance with a remediation plan agreed with them.

BNPP is currently involved in various litigations and investigations as summarized in Note 7.b "Contingent liabilities: legal proceedings and arbitration" to its 2016 consolidated financial statements. It may become involved in further such matters at any point. No assurance can be given that an adverse outcome in one or more of such matters would not have a material adverse effect on BNPP's operating results for any particular period.

# Risks Related to BNPP, its Strategy, Management and Operations

Risks related to the implementation of BNPP's strategic plans.

BNPP has announced a certain number of strategic objectives, in particular in a transformation plan for CIB for the 2016-2019 period presented in February 2016 and a strategic plan for the 2017-2020 period presented on 7 February 2017. These plans contemplate a number of initiatives, including the implementation of new customer pathways, the digital transformation of BNPP, continuing to improve operating efficiency and various business development initiatives.

The plans include a number of financial targets and objectives relating to net banking income, operating costs, net income, capital adequacy ratios and return on equity, among other things. These financial targets and objectives were established primarily for purposes of internal planning and allocation of resources, and are based on a number of assumptions with regard to business and economic conditions.

BNPP's actual results could vary significantly from these targets and objectives for a number of reasons, including the occurrence of one or more of the risk factors described elsewhere in this section.

BNPP may experience difficulties integrating acquired companies and may be unable to realise the benefits expected from its acquisitions.

BNPP makes acquisitions on a regular basis. Integrating acquired businesses is a long and complex process. Successful integration and the realisation of synergies require, among other things, proper coordination of business development and marketing efforts, retention of key members of management, policies for effective recruitment and training as well as the ability to adapt information and computer systems. Any difficulties encountered in combining operations could result in higher integration costs and lower savings or revenues than expected. There will accordingly be uncertainty as to the extent to which anticipated synergies will be achieved and the timing of their realisation. Moreover, the integration of BNPP's existing operations with those of the acquired operations could interfere with the respective businesses and divert management's attention from other aspects of BNPP's business, which could have a negative impact on the business and results of BNPP. In some cases, moreover, disputes relating to acquisitions may have an adverse impact on the integration process or have other adverse consequences, including financial ones.

Although BNPP undertakes an in-depth analysis of the companies it plans to acquire, such analyses often cannot be complete or exhaustive. As a result, BNPP may increase its exposure to doubtful or troubled assets and incur greater risks as a result of its acquisitions, particularly in cases in which it was unable to conduct comprehensive due diligence prior to the acquisition.

Intense competition by banking and non-banking operators could adversely affect BNPP's revenues and profitability.

Competition is intense in all of BNPP's primary business areas in France and the other countries in which it conducts a substantial portion of its business, including other European countries and the United States. Competition in the banking industry could intensify as a result of consolidation in the financial services area or as a result of the presence of new players in the payment and the financing services area or the development of crowdfunding. In particular, competitors subject to less extensive regulatory requirements or to less strict capital requirements (e.g., debt funds, shadow banks), or benefiting from economies of scale, data synergies or technological innovation (e.g., internet and mobile operators, fintechs), could be more competitive. If BNPP is unable to respond to the competitive environment in France or in its other major markets by offering attractive and profitable product and service solutions, it may lose market share in key areas of its business or incur losses on some or all of its activities. In addition, downturns in the economies of its principal markets could add to the competitive pressure, through, for example, increased price pressure and lower business volumes for BNPP and its competitors. It is also possible that the presence in the global marketplace of Stateowned financial institutions, or financial institutions benefiting from State guarantees or other similar advantages, or the imposition of more stringent requirements (particularly capital requirements and business restrictions) on large or systemically significant financial institutions, could lead to distortions in competition in a manner adverse to large private-sector institutions such as BNPP.

A substantial increase in new provisions or a shortfall in the level of previously recorded provisions could adversely affect BNPP's results of operations and financial condition.

In connection with its lending activities, BNPP regularly establishes provisions for loan losses, which are recorded in its profit and loss account under "cost of risk". BNPP's overall level of provisions is based on its assessment of prior loss experience, the volume and type of lending being conducted, industry standards, past due loans, economic conditions and other factors related to the recoverability of various loans. Although

BNPP seeks to establish an appropriate level of provisions, its lending businesses may have to increase their provisions for loan losses substantially in the future as a result of deteriorating economic conditions or other causes. Any significant increase in provisions for loan losses or a significant change in BNPP's estimate of the risk of loss inherent in its portfolio of non-impaired loans, as well as the occurrence of loan losses in excess of the related provisions, could have a material adverse effect on BNPP's results of operations and financial condition.

BNPP also establishes provisions for contingencies and charges including in particular provisions for litigations. Any loss arising from a risk that has not already been provisioned or that is greater than the amount of the provision would have a negative impact on BNPP's results of operation and, potentially, its financial condition.

BNPP's risk management policies, procedures and methods may leave it exposed to unidentified or unanticipated risks, which could lead to material losses.

BNPP has devoted significant resources to developing its risk management policies, procedures and assessment methods and intends to continue to do so in the future. Nonetheless, BNPP's risk management techniques and strategies may not be fully effective in mitigating its risk exposure in all economic and market environments or against all types of risk, particularly risks that BNPP may have failed to identify or anticipate. BNPP's ability to assess the creditworthiness of its customers or to estimate the values of its assets may be impaired if, as a result of market turmoil such as that experienced in recent years, the models and approaches it uses become less predictive of future behaviour, valuations, assumptions or estimates. Some of BNPP's qualitative tools and metrics for managing risk are based on its use of observed historical market behaviour. BNPP applies statistical and other tools to these observations to arrive at quantifications of its risk exposures. The process BNPP uses to estimate losses inherent in its credit exposure or estimate the value of certain assets requires difficult, subjective, and complex judgments, including forecasts of economic conditions and how these economic predictions might impair the ability of its borrowers to repay their loans or impact the value of assets, which may, during periods of market disruption, be incapable of accurate estimation and, in turn, impact the reliability of the process. These tools and metrics may fail to predict future risk exposures, e.g., if BNPP does not anticipate or correctly evaluate certain factors in its statistical models, or upon the occurrence of an event deemed extremely unlikely by the tools and metrics. This would limit BNPP's ability to manage its risks. BNPP's losses could therefore be significantly greater than the historical measures indicate. In addition, BNPP's quantified modelling does not take all risks into account. Its more qualitative approach to managing certain risks could prove insufficient, exposing it to material unanticipated losses.

BNPP's hedging strategies may not prevent losses.

If any of the variety of instruments and strategies that BNPP uses to hedge its exposure to various types of risk in its businesses is not effective, BNPP may incur losses. Many of its strategies are based on historical trading patterns and correlations. For example, if BNPP holds a long position in an asset, it may hedge that position by taking a short position in another asset where the short position has historically moved in a direction that would offset a change in the value of the long position. However, the hedge may only be partial, or the strategies used may not protect against all future risks or may not be fully effective in mitigating BNPP's risk exposure in all market environments or against all types of risk in the future. Unexpected market developments may also reduce the effectiveness of BNPP's hedging strategies. In addition, the manner in which gains and losses resulting from certain ineffective hedges are recorded may result in additional volatility in BNPP's reported earnings.

Adjustments to the carrying value of BNPP's securities and derivatives portfolios and BNPP's own debt could have an impact on its net income and shareholders' equity.

The carrying value of BNPP's securities and derivatives portfolios and certain other assets, as well as its own debt, in its balance sheet is adjusted as of each financial statement date. Most of the adjustments are made on the basis of changes in fair value of its assets or its debt during an accounting period, with the changes recorded either in the income statement or directly in shareholders' equity. Changes that are recorded in the

income statement, to the extent not offset by opposite changes in the value of other assets, affect its consolidated revenues and, as a result, its net income. All fair value adjustments affect shareholders' equity and, as a result, its capital adequacy ratios. The fact that fair value adjustments are recorded in one accounting period does not mean that further adjustments will not be needed in subsequent periods.

The expected changes in accounting principles relating to financial instruments may have an impact on BNPP's balance sheet and regulatory capital ratios and result in additional costs.

In July 2014, the International Accounting Standards Board published International Financial Reporting Standard 9 ("**IFRS 9**") "Financial Instruments", which is set to replace IAS 39 as from 1 January 2018 after its adoption by the European Union. The standard amends and complements the rules on the classification and measurement of financial instruments. It includes a new impairment model based on expected credit losses ("**ECL**"), while the current model is based on provisions for incurred losses, and new rules on general hedge accounting. The new approach based on ECL could result in substantial additional impairment charges for BNPP and add volatility to its regulatory capital ratios, and the costs incurred by BNPP relating to the implementation of such norms may have a negative impact on its results of operations.

BNPP's competitive position could be harmed if its reputation is damaged.

Considering the highly competitive environment in the financial services industry, a reputation for financial strength and integrity is critical to BNPP's ability to attract and retain customers. BNPP's reputation could be harmed if it fails to adequately promote and market its products and services. BNPP's reputation could also be damaged if, as it increases its client base and the scale of its businesses, BNPP's comprehensive procedures and controls dealing with conflicts of interest fail, or appear to fail, to address conflicts of interest properly. At the same time, BNPP's reputation could be damaged by employee misconduct, fraud or misconduct by market participants to which BNPP is exposed, a decline in, a restatement of, or corrections to its financial results, as well as any adverse legal or regulatory action such as the settlement BNPP entered into in with the U.S. authorities for violations of U.S. laws and regulations regarding economic sanctions. Such risks to reputation have recently increased as a result of the growing use of social networks within the economic sphere. The loss of business that could result from damage to the Bank's reputation could have an adverse effect on its results of operations and financial position.

An interruption in or a breach of BNPP's information systems may result in material losses of client or customer information, damage to BNPP's reputation and lead to financial losses.

As with most other banks, BNPP relies heavily on communications and information systems to conduct its business. This dependency has increased with the spread of mobile and online banking services, and the development of cloud computing. Any failure or interruption or breach in security of these systems could result in failures or interruptions in BNPP's customer relationship management, general ledger, deposit, servicing and/or loan organisation systems. BNPP cannot provide assurances that such failures or interruptions will not occur or, if they do occur, that they will be adequately addressed. An increasing number of companies (including financial institutions) have in recent years experienced intrusion attempts or even breaches of their information technology security, some of which have involved sophisticated and highly targeted attacks on their computer networks. Because the techniques used to obtain unauthorised access, disable or degrade service, steal confidential data or sabotage information systems have become more sophisticated, change frequently and often are not recognised until launched against a target, BNPP may be unable to anticipate these techniques or to implement in a timely manner effective and efficient countermeasures. Any failures of or interruptions in BNPP's information systems and any subsequent disclosure of confidential information related to any client, counterpart or employee of BNPP (or any other person) or any intrusion or attack against BNPP's communication system could have an adverse effect on BNPP's reputation, financial condition and results of operations.

*Unforeseen external events may disrupt BNPP's operations and cause substantial losses and additional costs.* 

Unforeseen events such as an adverse change in the political, military or diplomatic environments, political and social unrest, severe natural disasters, a pandemic, terrorist attacks, military conflicts or other states of emergency could affect the demand for the products and services offered by BNPP, or lead to an abrupt interruption of BNPP's operations, in France or abroad, and could cause substantial losses that may not necessarily be covered by an insurance policy. Such losses can relate to property, financial assets, trading positions and key employees. Such unforeseen events could also lead to temporary or longer-term business interruption, additional costs (such as relocation of employees affected) and increase BNPP's costs (particularly insurance premiums)."

#### AMENDMENTS TO THE FORM OF FINAL TERMS

In relation to the amendments to Item 37 (Additional U.S. Federal income tax considerations) in the Form of Final Terms set out in this section (which was added to the Base Prospectus by virtue of the Second Supplement): (i) text which, by virtue of this Fourth Supplement, is deleted therefrom is shown with a line drawn through the middle of the deleted text, and (ii) text which, by virtue of this Fourth Supplement, is added thereto is shown underlined.

Item 37 (*Additional U.S. Federal income tax considerations*) in the Form of Final Terms on pages 94 to 125 of the Base Prospectus is amended as follows:

[37. Additional U.S. Federal income tax considerations:

[insert details]/[Not applicable]/[The Securities are [not] Specified Securities for the purposes of Section 871(m) of the U.S. Internal Revenue Code of 1986.] [Additional information regarding the application of Section 871(m) to the Securities will be available at [give name(s) and addresses.] [The Issuer will arrange for withholding under Section 871(m) to be imposed on any dividend equivalent payment at a rate of 30%.]]

(The Securities will not be Specified Securities if they (i) are issued prior to 1 January 20178 and provide a return that differs significantly from the return on an investment in the underlying or (ii) do not reference any U.S. equity or any index that contains any component U.S. equity or otherwise provide direct or indirect exposure to U.S. equities. If the Securities are issued on or after 1 January 20178 and reference a U.S. equity or an index that contains a component U.S. equity or otherwise provide direct or indirect exposure to U.S. equities, further analysis would be required. If the Securities are Specified Securities, include the "Additional information" sentence and provide the appropriate contact information.)]

#### AMENDMENTS TO THE HIRING INCENTIVES TO RESTORE EMPLOYMENT ACT SECTION

In relation to the amendments to the section entitled "Hiring Incentives to Restore Employment Act" set out in this section: (i) text which, by the virtue of this Fourth Supplement, is added thereto, is shown underlined and (ii) text which, by the virtue of this Fourth Supplement, is deleted therefrom, is shown with a line through the middle of the deleted text.

The "Hiring Incentives to Restore Employment Act" section on page 391 of the Base Prospectus is amended as follows:

The U.S. Hiring Incentives to Restore Employment Act introduced Section 871(m) of the U.S. Internal Revenue Code of 1986 (the "Code") which treats a "dividend equivalent" payment as a dividend from sources within the United States. Under Section 871(m), such payments generally would be subject to a 30% per cent. U.S. withholding tax that may be reduced by an applicable tax treaty, eligible for credit against other U.S. tax liabilities or refunded, provided that the beneficial owner timely claims a credit or refund from the IRS.U.S. Internal Revenue Service (the "IRS"). A "dividend equivalent" payment is (i) a substitute dividend payment made pursuant to a securities lending or a sale-repurchase transaction that (directly or indirectly) is contingent upon, or determined by reference to, the payment of a dividend from sources within the United States, (ii) a payment made pursuant to a "specified notional principal contract" that (directly or indirectly) is contingent upon, or determined by reference to, the payment of a dividend from sources within the United States, and (iii) any other payment determined by the IRS to be substantially similar to a payment described in (i) and (ii). Recently published final U.S. Treasury regulations issued under Section 871(m) (together with any amendments or official guidance relating thereto, the Section 871(m) Regulations) will, when effective, require withholding on certain non-U.S. holders of the Securities with respect to amounts treated as attributable to dividends from certain U.S. securities. Under the Section 871(m) Regulations, only a Security that has an expected economic return sufficiently similar to that of the underlying U.S. security, as determined on the Security's issue date based on tests set forth in the Section 871(m) Regulations, will be subject to the Section 871(m) withholding regime (making such Security a Specified Security). The Section 871(m) Regulations provide certain exceptions to this withholding requirement, in particular for instruments linked to certain broad-based indices.

Withholding in respect of dividend equivalents will generally be required when cash payments are made on a Specified Security or upon the date of maturity, lapse or other disposition by the non-U.S. holder of the Specified Security.— If the underlying U.S. security or securities are expected to pay dividends during the term of the Specified Security, withholding generally will still be required even if the Specified Security does not provide for payments explicitly linked to dividends. If the Issuer or any withholding agent determines that withholding is required, neither the Issuer nor any withholding agent will be required to pay any additional amounts with respect to amounts so withheld.

The Section 871(m) Regulations generally apply to Specified Securities issued beginning on or after 1 January 2017. If the terms of a Security are subject to a "significant modification" such that(as defined for U.S. tax purposes), the Security is generally would be treated as retired and reissued, it on the date of such modification for purposes of determining, based on economic conditions in effect at that time, whether such Security is a Specified Security. Similarly, if additional Securities of the same series are issued (or deemed issued for U.S. tax purposes, such as certain sales of Securities out of inventory) after the original issue date, the IRS could lose its "treat the issue date for determining whether the existing Securities are Specified Securities as the date of such subsequent sale or issuance. Consequently, a previously grandfathered" status and Security, or otherwise out of scope Security, might become a Specified Security based on economic conditions in effect at that time following such modification or further issuance.

Upon the issuance of a series of Securities, the Issuer will state in the The applicable Final Terms if it will indicate whether the Issuer has determined that they Securities are Specified Securities and will specify contact details for obtaining additional information regarding the application of Section 871(m) to such Securities. If Securities are Specified Securities, in which case a non-U.S. holder of the such Securities should expect to be subject to withholding in respect of any dividend-paying U.S. securities underlying those Securities. The Issuer's determination is binding on non-U.S. holders of the Securities, but it is not binding on the IRS. The Section 871(m) Regulations require complex calculations to be made with respect to Securities linked to U.S. securities and their application to a specific issue of Securities may be uncertain. Prospective investors should consult their tax advisers regarding the potential application of Section 871(m) to the Securities.

If so specified in the Final Terms, the Issuer will arrange for withholding under Section 871(m) to be imposed on any dividend equivalent payment at a rate of 30 per cent.

## AMENDMENTS TO THE GENERAL INFORMATION SECTION

The General Information section on pages 397 to 402 of the Base Prospectus is amended as follows:

(a) the paragraphs under the heading "5. Material Adverse Change" are deleted in their entirety and replaced with the following:

"There has been no material adverse change in the prospects of BNPP or the Group since 31 December 2016 (being the end of the last financial period for which audited financial statements have been published).

There has been no material adverse change in the prospects of BNPP B.V. since 31 December 2015 (being the end of the last financial period for which audited financial statements have been published)."

(b) the paragraphs under the heading "7. Significant Change" are deleted in their entirety and replaced with the following:

"There has been no significant change in the financial or trading position of BNPP or the BNPP Group since 31 December 2016 (being the end of the last financial period for which audited financial statements have been published).

There has been no significant change in the financial or trading position of BNPP B. V. since 31 December 2015 (being the end of the last financial period for which audited financial statements have been published)."

(c) the table under the heading "16. Capitalization of BNPP and the BNP Paribas Group" is deleted in its entirety and replaced with the following:

TABLE OF CAPITALIZATION AND MEDIUM-TO-LONG TERM INDEBTEDNESS		
Millions of Euros	BNP PARIBAS GROUP	BNP PARIBAS GROUP
	31 December 2015	31 December 2016
	(audited)	(unaudited)
Medium - and Long-Term Debt		
of which unexpired term to maturity is more than one year		
Debt securities at fair value through profit or lost	34,889	36,215
Other debt securities	65,756	58,205
Subordinated debt	12,070	12,341
Total Medium - and Long-Term Debt	112,715	106,761

Shareholders' Equity and Equivalents		
Issued Capital	2,493	2,494
Additional paid-in capital	24,404	24,454
Preferred shares and equivalent instruments	7,855	8,430
Retained earnings	51,906	55,754
Unrealised or deferred gains and losses attributable to shareholders	6,736	6,169
Undated participating subordinated notes	222	222
Undated Subordinated FRNs	1,811	1,789
Total Shareholders' Equity and Equivalents	95,427	99,312
Minority Interest	3,719	4,431
Total Capitalization and Medium to		

(d) by the insertion of a new sub-section immediately beneath the sub-section "17. Yield" as follows:

"18. Declaration concerning the unaudited results of BNP Paribas for the periods ending 31 December 2016

The statutory auditors have audited the financial statements of BNP Paribas for the years ended 31 December 2015 and 31 December 2016. The French statutory auditors carry out their engagements in accordance with professional standards applicable in France.

In relation to the press release published by BNP Paribas on 7 February 2017 on its 2016 annual results and fourth quarter 2016 results, in application of the paragraph 8.2 of the ANNEX XI to the COMMISSION REGULATION (EC)  $N^{\circ}$  809/2004, BNPP has made the following statements:

- (a) BNP Paribas approves this information;
- (b) the statutory auditors have agreed that this information is substantially consistent with the final figures to be published in the next annual audited financial statements;
- (c) this financial information has not been audited."

## RESPONSIBILITY STATEMENT

Each of BNPP B.V. (in respect of itself) and BNPP (in respect of itself and BNPP B.V.) accepts responsibility for the information contained in this Fourth Supplement. To the best of the knowledge of each of BNPP B.V. and BNPP (who have taken all reasonable care to ensure that such is the case), the information contained herein is in accordance with the facts and does not omit anything likely to affect the import of such information.

Information contained in this Fourth Supplement which is sourced from a third party has been accurately reproduced and, as far as the Issuer is aware and is able to ascertain from information published by the relevant third party, no facts have been omitted which would render the reproduced information inaccurate or misleading. The Issuer has also identified the source(s) of such information.